**ARTEP 34-398-30-MTP** 

# MISSION TRAINING PLAN FOR THE GENERAL SUPPORT MILITARY INTELLIGENCE COMPANY (HEAVY)

# **DECEMBER 2002**

# HEADQUARTERS DEPARTMENT OF THE ARMY

DISTRIBUTION RESTRICTION: Approved for public release; distribution is unlimited.

This publication is available on the General Dennis J. Reimer Training and Doctrine Digital Library at <u>www.adtdl.army.mil</u> Army Training and Evaluation Program No. 34-398-30-Mission Training Plan Headquarters Department of the Army Washington, DC, 23 December 2002

# MISSION TRAINING PLAN FOR THE GENERAL SUPPORT MILITARY INTELLIGENCE COMPANY (HEAVY)

# Contents

#### Page

PREFACE		iii
CHAPTER 1	UNIT TRAINING	1-1
	1-1. General	1-1
	1-2. Supporting Material.	1-1
	1-3. Contents.	1-2
	1-4. Mission and Tasks	1-2
	1-5. Principles of Training	1-3
	1-6. Training Strategy.	1-3
	1-7. Conducting Training.	1-4
	1-8. Force Protection (Safety)	1-4
	1-9. Environmental Protection.	1-8
	1-10. Evaluation	1-10
	1-11. Feedback	1-11
CHAPTER 2	TRAINING MATRIXES	
	2-1. General	2-1
	2-2. Mission to Collective Tasks Listing	
	2-3. Supporting References to Collective Tasks Listing	
	2-4. Individual Task to Collective Task Listing	2-24

DISTRIBUTION RESTRICTION: Approved for public release; distribution is unlimited.

<sup>\*</sup>This MTP together with ARTEP 34-114-30-MTP, 9 Dec 02, ARTEP 34-117-30-MTP, 9 Dec 02, ARTEP 34-143-30-MTP, 30 Dec 02, ARTEP 34-144-30-MTP, 3 Dec 02, ARTEP 34-355-MTP, 23 Dec 02, ARTEP 34-357-30-MTP, 23 Dec 02, ARTEP 34-358-30-MTP, 13 Dec 02, ARTEP 34-387-30-MTP, 13 Dec 02, ARTEP 34-388-30-MTP, 23 Dec 02, ARTEP 34-393-30-MTP, 16 Dec 02, ARTEP 34-396-30-MTP, 23 Dec 02, ARTEP 34-397-30-MTP, 23 Dec 02, ARTEP 34-399-10-MTP, 23 Dec 02 and ARTEP 34-414-30-MTP, 2 Dec 02 supersede ARTEP 34-113-11-MTP (Volume I), 29 Sep 95 and ARTEP 34-113-12-MTP (Volume II), 29 Sep 95.

CHAPTER 3	MISSION OUTLINES/TRAINING PLANS	3-1
	3-1. General	3-1
	3-2. Long-Range Planning	3-1
	3-3. Short-Range Planning	3-5
	3-4. Near-Term Planning	
	3-5. Developing Training Exercises.	
	3-6. Mission Outline	3-8
CHAPTER 4	TRAINING EXERCISE	4-1
	4-1. General	4-1
	4-2. Situational Training Exercise.	4-1
CHAPTER 5	TRAINING AND EVALUATION OUTLINES	5-1
	5-1. Introduction.	5-1
	5-2. Structure.	5-1
	5-3. Format	5-1
	5-4. Use	5-3
CHAPTER 6	EXTERNAL EVALUATION	6-1
	6-1. General.	6-1
	6-2. Preparing the Evaluation	6-1
	6-3. Selecting and Training the Observer Controllers (OC).	6-3
	6-4. Selecting and Training the OPFOR.	
	6-5. Conducting the Evaluation.	
	6-6. Recording External Evaluation Information	
	6-7. After Action Reviews.	
APPENDIX A	COMBINED ARMS TRAINING STRATEGIES	A-1
	1. Unit Training Strategies	A-1
	2. Using the Combined Arms Training Strategy Matrices.	A-1
APPENDIX B	BATTLEFIELD OPERATING SYSTEMS	B-1
	B-1. Intelligence	B-1
	B-2. Maneuver	B-1
	B-3. Fire Support	B-1
	B-4. Mobility, Countermobility, and Survivability	В-2
	B-5. Air Defense	B-2
	B-6. Combat Service Support	B-2
	B-7. Command and Control (C2)	В-3
GLOSSARY		Blossary-1
REFERENCES	Ref	erences-1
QUESTIONNA	REQuest	ionnaire-1

# PREFACE

1. The Mission Training Plan (MTP) provides the active and reserve component training manager with a descriptive, performance-oriented training program to assist leaders in training their units. Standards for training may be made more difficult, but may not be lowered. The ARTEP is in accordance with the United States (US) Army training and tactical doctrine. The ARTEP contains those tasks, which support the Military Intelligence (MI) unit missions outlined in emerging doctrinal manuals. Unit leaders must use their higher headquarters Mission Essential Task List (METL) and training guidance to identify which tasks in the ARTEP that must be emphasized. Task standards in the ARTEP are the Army's standards for executing those tasks.

2. FM 3.0, Operations, provides us with the Army's keystone fighting doctrine. Army operations doctrine builds on the collective knowledge and wisdom gained through recent combat operations, Stability Operations, Support Operations, numerous exercises and the deliberate process of informed reasoning throughout the Army. It is rooted in time-tested principles and fundamentals, while accommodating new technologies and diverse threats to national security.

3. FM 34-1, Intelligence and Electronic Warfare Operations, is the Army's capstone manual for MI doctrine. As the Army moved to incorporate new technologies for diverse threats, the MI Branch conducted a detailed assessment of its own that resulted in an approved MI Force Design Update. This update resulted in major changes in MI that are addressed in FM 34-1 and incorporated into this MTP.

4. This MTP is designed specifically for the General Support (GS) Military Intelligence Company (Heavy) in support of a Heavy Division. This MTP replaces the collective tasks found in ARTEP 34-113-11-MTP and ARTEP 34-113-12-MTP dated 29 September 1995 for this type of unit.

5. Although the collective tasks contained in this manual are generic in nature, the MI Branch Concept and all new emerging systems and organizations are reflected in the appropriate places. As tactics, techniques, and procedures are developed for emerging systems, they will be included into future editions of this document and additional ARTEPs.

6. MI commanders are encouraged to use this as a guide to develop their training programs. Units affected by this document may not be exactly alike in composition or in the way they carry out their missions. The commander must modify the training and evaluation outlines (T&EOs) to fit the training requirements of their units.

7. Unless this publication states otherwise, masculine nouns and pronouns do not refer exclusively to men.

8. The proponent for this publication is the United States Army Intelligence Center & Fort Huachuca (USAIC&FH). Submit changes/suggestions for improving this publication on DA Form 2028 (Recommended Changes to Publications and Blank Forms) to Commander, USAIC&FH, ATTN: ATZS-FDR-TA, Fort Huachuca, AZ 85613-6000.

# CHAPTER 1

# Unit Training

1-1. <u>General</u>. This mission training plan (MTP) provides the commander and leaders with guidance on how to train the key missions of the unit. The specific details of the unit's training program depends on the following factors:

- a. Unit's mission-essential task list (METL).
- b. Chain of command training directives and guidance.
- c. Training priorities of the unit.
- d. Availability of training resources and areas.

1-2. <u>Supporting Material</u>. This MTP describes a critical mission-oriented training program that is part of the next higher echelon's training program. This relationship is illustrated in Figure 1-1. The unit's training program consists of:

a. ARTEP 34-395-MTP for the MI Battalion (Heavy). This Army training and evaluation program (ARTEP) indicates the relationship of the company's training program to the battalion's training program.

b. Soldier training publications (STPs) for the appropriate military occupational specialty (MOS) and skill levels (SLs).

c. Officer Foundation Standards (OFS) manual for platoon leaders.

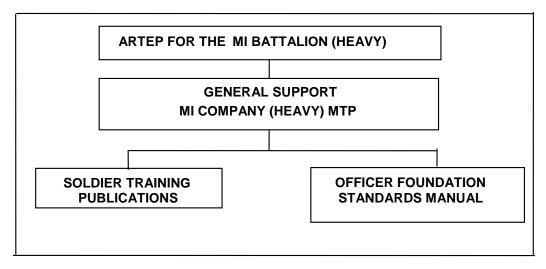


Figure 1-1. MTP echelon relationship.

1-3. <u>Contents</u>. This MTP is organized into six chapters and two appendices:

a. Chapter 1, Unit Training, provides the explanation and organization of this MTP. This chapter explains how to use this MTP in establishing an effective training program.

b. Chapter 2, Training Matrix, shows the relationship between missions and collective tasks.

c. Chapter 3, Mission Outline, presents a graphic portrayal of the relationship between missions and their subordinate tasks.

d. Chapter 4, Training Exercises, consists of a field training exercise (FTX) and supporting situational training exercises (STXs). They provide training information and a preconstructed scenario. Also, they can serve as a part of an internal or external evaluation. These exercises may be modified to suit the training needs of the unit.

e. Chapter 5, Training and Evaluation Outlines (T&EO), provides the training and evaluation criteria for all the tasks the unit must master to effectively perform its mission. Each task is a training and evaluation outline that identifies task steps, performance measures, and individual and leader tasks. Each T&EO is part of a mission and, in various combinations, composes training exercises in Chapter 4.

f. Chapter 6, External Evaluation, provides instructions for the planning, preparation, and execution of an external evaluation.

g. Appendix A, Combined Arms Training Strategy, provides user information, a description of the training strategy, and a task template.

h. Appendix B, Battlefield Operating Systems (BOS), provides a description of each of the Army's BOS systems.

# 1-4. <u>Mission and Tasks</u>

a. This MTP concerns specified missions found in the table of organization and equipment (TOE) and implied missions that this unit must perform in order to accomplish the specified missions. The critical missions are the focus for this unit. The commander may supplement these missions with his own. The following is a listing of the missions for this unit:

- (1) Deploy/Redeploy.
- (2) Protect the Force.
- (3) Communicate.
- (4) Move.
- (5) Maintain/Sustain/Resupply.
- (6) Survive.
- (7) Provide Intelligence Support.

b. Each of these missions may be trained individually or jointly with other missions. Training is based on the criteria described in the T&EOs. Several T&EOs can be trained as a STX. Various combinations of STXs can be used to develop a FTX for the unit to practice its entire mission responsibility. Several STXs can be developed into an external evaluation designed by the next higher echelon to evaluate the unit's ability to perform multiple missions under stress in a realistic environment.

c. Section tasks are trained in much the same way as described above. Leader tasks that support the unit's missions are trained through STP and OFS training, battle simulations, and execution of this unit's missions.

d. Individual tasks that support unit tasks are mastered by training to standards in the appropriate STP.

1-5. <u>Principles of Training</u>. This MTP is based on the training principles found in FM 25-100, <u>Training the Force</u>. For further information, see Paragraph 1-7 below.

1-6. <u>Training Strategy</u>. The training program developed and executed by a unit to train to standards in its critical missions is a component of the Army's Combined Arms Training Strategy (CATS). The purpose of the CATS is to provide direction and guidance on how the Total Army trains and identifies the resources required to support that training. CATS provides the tools that enable the Army to focus and manage training in an integrated manner. Central to the CATS is a series of proponent generated unit and institutional strategies that describe the training and training resources required to train to standard.

a. The unit training strategies central to CATS provide the commander with a descriptive "menu" for training reflecting that while there is an optimal way to train to standard, it is unlikely that all units in the Army have the exact mix of resources required to execute an optimal training strategy.

b. This unit's training strategy is composed of three separate training strategies. When integrated with the training tasks found in the MTP, they form a comprehensive and focused training strategy that allows the unit to train to standard. The elements of this unit's training strategy are--

(1) Combined Arms Training Strategy. CATS is intended to provide a set of recommended training frequencies for key training events in a unit and depict those resources that are required to support the training events.

(2) Soldier strategy. The soldier strategy provides an annual plan for training and maintaining skills at the individual level and lists the resources required to train a soldier.

c. A critical element in the unit training strategy is the identification of critical training gates. Critical training gates are defined as training events that must be conducted to standard before moving on to a more difficult or resource intensive training event or task. Training gates follow the crawl, walk, run training methodology. For instance, if the unit training strategy calls for conducting a FTX and a STX has been identified as a critical training gate for the FTX, the training tasks contained in the STX must be trained to standard prior to conducting the FTX. Standards for all tasks must be clearly defined so that the trainer can assess the preparedness of his soldiers, or unit(s), to move on to more complex training events. The provision for critical

training gates recognizes that the unit's METL and the commander's assessment of his unit's training status will determine the selection and timing of the collective training exercises in a specific unit's training strategy.

d. When developing the unit's training plan, the commander identifies the training tasks from the MTP required to train his METL.

1-7. <u>Conducting Training</u>. This MTP is designed to facilitate the planning, preparation, and conduct of unit training as explained in the FM 25-100, <u>Training the Force</u>, and FM 25-101, <u>Battle Focused Training</u>.

a. The commander assigns the missions and tasks for training based on his METL and the training guidance from the next higher headquarters. Trainers must plan and execute training in support of this guidance.

b. The commander reviews the mission outline in Chapter 3 to determine whether the FTX and STXs provided will support or can be modified to support the senior commander's guidance. If they do not support the guidance or need to be modified, refer to the matrix in Chapter 2. The matrix provides a listing of collective tasks that must be mastered to perform the mission.

c. The commander prioritizes the tasks that need training. He never has time to train everything. He must orient on the greatest challenges and most difficult sustainment skills.

d. The commander integrates training tasks into the training schedule by--

(1) Listing the tasks in the priority and frequency they need to be trained.

(2) Determining the amount of time required and how multiechelon training can be used for the best results.

(3) Determining where the training can take place.

(4) Determining who is responsible for what. The leader of the element being trained must always be involved.

(5) Organizing his requirements into blocks of time and training vehicles.

e. The commander must approve the list of tasks to be trained and schedule them on the unit-training schedule.

f. The commander must determine the equipment and supplies needed to conduct the training.

g. The commander must keep subordinate leaders informed and oversee their training. The standards must be rigidly enforced.

1-8. Force Protection (Safety)

a. Safety is a component of force protection. Commanders, leaders, and soldiers use risk assessment and management to tie force protection into the mission. Risk

management assigns responsibility, institutionalizes the commander's review of operational safety, and leads to decision making at a level of command appropriate to the risk. The objective of safety is to help units protect combat power through accident prevention, which enables units to win fast and decisively with minimum losses. Safety is an integral part of all combat operations and begins with readiness. Readiness determines a unit's ability to perform its METL to standard. Readiness standards addressed during METL assessment are:

- (1) Soldiers with the self-discipline to consistently perform tasks to standard.
- (2) Leaders who are ready, willing, and able to enforce standards.
- (3) Training that provides skills needed for performance to standard.
- (4) Standards and procedures for task preference that are clear and

practical.

(5) Support for task preference, including equipment, personnel, maintenance, facilities, and service.

b. Risk management is a tool that addresses the root causes (readiness shortcomings) of accidents. It assists commanders and leaders in not only identifying what the next accident is going to be, but it also helps identify who will have the next accident. Risk management is a way to put more realism into training without paying the price in deaths, injuries, or damaged equipment.

c. Safety demands total chain of command involvement in planning, preparing, executing, and evaluating training. The chain of command responsibilities include--

- (1) Commanders, who must--
  - (a) Seek optimum, not adequate, performance.
  - (b) Specify the risk acceptable to accomplish the mission.
  - (c) Select risk reductions provided by staff.
  - (d) Accept or reject residual risk, based on the benefit to be derived.
- (e) Train and motivate leaders at all levels to effectively use risk management concepts.
  - (2) Staff, who must--

(a) Assist the commander in assessing risks and develop risk reduction options for training.

(b) Integrate risk controls in plans, orders, METL standards, and performance measures.

(c) Eliminate unnecessary safety restrictions that diminishes training effectiveness.

(d) Assess safety performance during training; evaluate safety performance during after action reviews (AARs).

(3) Subordinate leaders, who must--

(a) Apply consistently effective risk management concepts and methods to operations they lead.

(b) Report risk issues beyond their control or authority to their

superiors.

- (4) Individual soldiers, who must--
  - (a) Report unsafe conditions, act, and correct the situation when

possible.

- (b) Establish a buddy system to keep a safety watch on one another.
- (c) Take responsibility for personal safety.
- (d) Work as a team member.
- (e) Modify own risk behavior.

d. Risk management is a five-step cyclic process that is easily integrated into the decision making process outlined in FM 101-5. The five steps are--

(1) Identify Hazards. Identify the most probable hazards for the missions.

(2) Assess Hazards. Analyze each hazard to determine the probability of its causing an accident and the probable effect of the accident. Identify control options to eliminate or reduce the hazard. The Army Standard Risk Assessment Matrix (Figure 1-2) is a tool for assessing hazards.

			HAZ	ARD P	ROBAI	BILITY	
			FREQUENT	PROBABLE	OCCASIONAL	REMOTE	MPROBABLE
			Α	В	С	D	Е
E	CATASTROPHIC	Ι	EXTRE HIG				
F	CRITICAL	Π		ŀ	ligh		
E C	MARGINAL			ME	DIUM		-
Т	NEGLIGIBLE	IV				LOW	V

#### Effect

 Entert

 Catastrophic
 Death or permanent total disability, system loss, major property damage.

 Critical
 Permanent partial disability, temporary total disability in excess of 3 months, major system damage, significant property damage

 Marginal
 Minor injury, lost workday accident, compensable injury or illness, minor system damage, minor property damage

 First aid or minor supportive medical treatment, minor system impairment

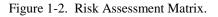
# Probability

Tobability	
Frequent	Individual soldier/itemtemOccurs often in career/equipment service life.
	All soldiers exposed or item inventoryContinuously experienced.
Probable	Individual soldier/itemelitemOccurs several times in career/equipment service life.
	All soldiers exposed or item inventoryOccurs frequently.
Occasional	Individual soldier/itemDecurs sometime in career/equipment service life.
	All soldiers exposed or item inventoryOccurs sporadically, or several times in inventory service life
Remote	Individual soldier/itemPossible to occur in career/equipment service life.
	All soldiers exposed or item inventoryRemote chance of occurrence; expected to occur sometime in inventory service life.
Improbable	Individual soldier/itemeliperation can assume will not occur in career/equipment service life.
·	All soldiers exposed or item inventoryPossible, but improbable; occurs only very rarely.
Risk Levels	
, ,	Loss of ability to accomplish mission.
High	Significantly degrades mission capabilities in terms of required mission standards.

 High
 Significantly degrades mission capabilities in terms of required mission standards

 Medium
 Degrades mission capabilities in terms of required mission.

 Low.
 Little or no impact on mission accomplishment.



(3) Make Risk Decisions. Weigh the risk against the benefits of performing the operations. Accept no unnecessary risks and make any residual decisions at the proper level of command.

(4) Implement Controls. Integrate specific controls into operational plans (OPLANs), operation orders (OPORDs), standing operating procedures (SOPs) and rehearsals. Communicate controls to the individual soldier.

(5) Supervise. Determine the effectiveness of controls in reducing the probability and effect of identified hazards to include follow up and after action review. Develop the lessons learned.

e. Fratricide is a component of force protection and is closely related to safety. Fratricide is the employment of weapons, with the intent to kill the enemy or destroy his equipment, that results in unforeseen and unintentional death, injury, or damage to friendly personnel or equipment. Fratricide is by definition an accident. Risk assessment and management is the mechanism with which incidence of fratricide can be controlled.

f. The primary causes of fratricide are--

(1) Direct Fire Control Plan Failures. These occur when units fail to develop defensive and, particularly, offensive fire control plans.

(2) Land Navigation Failures. These result when units stray out of sector, report wrong locations, and become disoriented.

(3) Combat Identification Failures. These failures include gunners or pilots being unable to distinguish thermal and optical signatures near the maximum range of their sighting systems and units in proximity mistaking each other for the enemy under limited visibility conditions.

(4) Inadequate Control Measures. Units fail to disseminate the minimum maneuver and fire support control measures necessary to tie control measures to recognizable terrain or events.

(5) Reporting Communication Failures. Units at all levels face problems in generating timely, accurate, and complete reports as locations and tactical situations change.

(6) Weapons Error. Lapses in individual discipline lead to gunnery errors, accidental discharges, mistakes with explosives and hand grenades, and similar incidents.

(7) Battlefield Hazards. Unexploded ordnance, unmarked or unrecorded minefields, family of scatterable mines (FASCAM), and booby traps litter the battlefield. Failure to mark, remove, record or anticipate these hazards increases the risk of friendly casualties.

g. Fratricide results in unacceptable losses and increases the risk of mission failure. Fratricide undermines the unit's ability to survive and function. Units experiencing fratricide observe these consequences:

- (1) Loss of confidence in the unit leadership.
- (2) Increasing self-doubt among leaders.
- (3) Hesitation to use supporting combat systems.
- (4) Over supervision of units.
- (5) Hesitation to conduct night operations.
- (6) Loss of aggressiveness during fire and maneuver.
- (7) Loss of initiative.
- (8) Disrupted operations.
- (9) General degradation of cohesiveness, morale, and combat power.

1-9. <u>Environmental Protection</u>. Protection of natural resources has continued to become an ever-increasing concern to the Army. It is the responsibility of all unit leaders to decrease, and if possible, eliminate damage to the environment when conducting training. Environmental risk

management parallels safety risk management and is based on the same philosophy as safety risk management. Environmental risk management consists of the following steps:

a. Identify Hazards. Identify potential sources for environmental degradation during analysis of mission, enemy, terrain, troops, time available, and civilian (METT-TC) factors. This requires identification of environmental hazards. An environmental hazard is a condition with the potential for polluting air, soil, or water and or destroying cultural and historical artifacts.

b. Assess the Hazard. Analyze potential severity of environmental degradation using environmental risk assessment matrixes (Figure 1-3). Severity of environmental degradation is considered when determining the potential effect an operation will have on the environment. The <u>risk impact value</u> is defined as an indicator of the severity of environmental degradation. Quantify the risk to the environment resulting from the operation as extremely high, high, medium, or low, using the environmental risk assessment matrixes.

c. Make Environmental Risk Decisions. Make decisions and develop measures to reduce high environmental risks.

d. Brief Chain of Command. Brief chain of command (to include installation environmental office, if applicable) on proposed plans and pertinent high-risk environmental matrixes. Risk decisions are made at a level of command that corresponds to the degree of risk.

e. Implement Controls. Implement environmental protection measures by integrating them into plans, orders, SOPs, training performance standards, and rehearsals.

f. Supervise. Supervise and enforce environmental protection standards.

Environmental area					Ratir	ng:	
Unit Operation	S	Risk	Impact				
Movement of heavy	vehicle/systems	5	4	3	2	1	0
Movement of person vehicles/systems	nel and light	5	4	3	2	1	0
Assembly area activ	ties	5	4	3	2	1	0
Field maintenance o	f equipment	5	4	3	2	1	0
Garrison maintenand		5	4	3	2	1	0
	Environmenta	al Risk Ass	essment	Workshe	et		
		Movement of heavy vehicles/systems	Movement of personnel and light systems	Assembly area activities	Field maintenance of equipment	Garrison maintenance of equipment	Risk rating
Air pollution							
Archeological and hi	storical sites						
Hazardous material/	waste						
Noise pollution							
Threatened/endange	ered species						
Water pollution							
Wetland protection							
Overall rating							
	Overall Enviror	nmental Ri	sk Assess	sment Fo	orm		
Category	Range		invironmo amage	ental	Dec	ision ma	aker
Low	0-58		ittle or no	one	App	ropriate	level
Medium	59-117	Ν	1inor			ropriate	
High	118-149	S	ignifican	t		sion Cm	
Extremely High 150-175 Severe MACOM Cmdr			ndr				

Figure 1-3. Environmental Risk Assessment Matrix

1-10. <u>Evaluation</u>. The T&EOs in Chapter 5 describe standards that must be met for each task.

a. Evaluations can be internal or external. Internal evaluations are conducted at all levels, and they must be inherent in all training. External evaluations are usually more formal and are normally conducted by a headquarters two levels above the unit being evaluated. (See Chapter 6, External Evaluation.)

b. A critical weakness in training is the failure to evaluate each task every time it is executed. The ARTEP concept is based on simultaneous training and evaluation. Too often, leaders do not practice continuous evaluation. Often, soldiers or small units are trained to perform a task to standard; then later, when they execute that task as part of a training exercise, they execute it poorly or incorrectly and are not corrected. For this program to work, trainers and leaders must continually evaluate training as it is being executed.

c. Leaders should emphasize direct, on-the-spot evaluations. Correcting poor performance during individual or small group training is easy to do. In higher-level exercises, it is usually not feasible to do this with outside evaluators, but the opportunity for correction should not be overlooked. Plan AARs at frequent logical intervals during the exercises (usually after the completion of a major subordinate task). This is a proven technique that allows you to correct performance shortcomings while they are still fresh in everyone's mind and prevents reinforcement of bad habits.

d. FM 25-101 provides detailed instructions for conducting an AAR and detailed guidance on coaching and critiquing during training.

1-11. <u>Feedback</u>. Recommendations for improvement of this MTP are requested. Feedback will help to ensure that this MTP answers the training needs of units in the field. There is a questionnaire at the end of this MTP to make it easier to send recommendations and comments.

# **CHAPTER 2**

# **Training Matrixes**

2-1. <u>General</u>. The training Listing assists the commander in planning the training of his unit's personnel.

2-2. <u>Mission to Collective Tasks Listing</u>. This listing (Figure 2-2), identifies the missions and their supporting collective tasks. The tasks are listed under the appropriate BOS, which are indicated by an **X** in the listing. The BOS used in this listing are defined in TRADOC Pam 11-9. A specific mission is trained by identifying collective tasks in the vertical column for the mission. Based on the proficiency of the unit, training is focused on operational weaknesses.

The mission identification table listed below (Figure 2-1) provides mission identification for the unit.

Mission Identification Table
Mission Title • COMMAND & CONTROL
COMMUNICATE
• DEPLOY/REDEPLOY
Generic Mission     MOVE
PROTECT THE FORCE
PROVIDE INTELLIGENCE SUPPORT
<ul> <li>SUSTAIN/MAINTAIN/RESUPPLY</li> </ul>

Figure 2-1. Mission Identification Table.

# **MISSION: COMMAND & CONTROL**

#### Collective Task(s) Establish and Operate a Single Channel Voice Radio Net with Single Channel Ground and (11-2-C302.34-0001) Airborne Radio System (SINCGARS) System Implementation Program (SIP) Execute General Support (GS) MI Company (HEAVY) Operations (34-2-9009) (34-3-9000) Execute Collection and Jamming (C&J) Platoon Operations (34-3-9015) Execute Electronic Warfare (EW) Platoon Operations Monitor Platoon Operational Status (34 - 3 - 0001)(17-2-3808.34-0002) Operate the Company Command Post (17-3-0065.34-0001) Conduct Troop-Leading Procedures

#### **MISSION: COMMUNICATE**

Establish and Operate a Single Channel Voice Radio Net with Single
Channel Ground and Airborne Radio System (SINCGARS) System
Implementation Program (SIP)
Prepare Vehicles and Equipment for Redeployment

(11-5-0104.34-0001)	Install/Operate/Maintain Frequency Modulated Radio Retransmission Station
(11-5-0201.34-0001)	Operate/Maintain/Troubleshoot Platform with Appliqué, Precision
	Lightweight GPS Receiver (PLGR) and SINCGARS System
	Improvement Program (SIP)
(11-3-1102.34-0001)	Install/Operate/Maintain a Single Channel Ground and Airborne Radio
	System (SINCGARS) Frequency Hopping (FH) Net
(11-3-C302.34-0001)	Establish and Operate a Single Channel Voice Radio Net
(11-5-0102.34-0001)	Install/Operate/Maintain a Single Channel Voice Radio Station (FM)

# MISSION: DEPLOY/REDEPLOY

Collective Task(s)
(34-5-0802)
(34-5-0816)
(34-5-0817)
(63-2-8001.34-0001)
(63-2-8002.34-0001)
(63-2-8003.34-0001)
(63-2-8004.34-0001)
(63-2-8005.34-0001)
(63-2-8006.34-0001)
(63-2-8007.34-0001)
(63-2-8008.34-0001)
(63-2-8009.34-0001)
(63-2-8010.34-0001)
(63-2-8011.34-0001)
(63-2-8012.34-0001)
(63-2-8013.34-0001)
(63-2-8014.34-0001)
(63-2-8015.34-0001)
(63-2-8016.34-0001)
(63-2-8017.34-0001)
(63-2-8018.34-0001)
(63-2-8019.34-0001)
(63-2-8020.34-0001)
(63-2-8021.34-0001)
(63-2-8022.34-0001)
(63-2-8023.34-0001)
(63-2-8024.34-0001)
(63-2-8025.34-0001)
(63-2-8026.34-0001)
(63-2-8027.34-0001)
(63-2-8028.34-0001)
(63-2-8029.34-0001)
(71-3-C231.34-0001)
· /

# **MISSION:** Generic Mission

#### Collective Task(s) (34-3-0001)

(34-3-0001)
(34-5-0800)
(34-5-0806)
(07-3-C227.34-0001)
(07-3-C228.34-0001)
(07-3-C229.34-0001)
(63-2-8001.34-0001)
(63-2-8002.34-0001)

Establish a Low-Level Voice Intercept Collection Site	
Conduct Low-Level Voice Intercept Team Water Insertion Operation	ns
Conduct Low-Level Voice Intercept Team Air Insertion Operations	
Perform Deployment Alert Activities	
Perform Personnel and Administrative Predeployment Activities	
Perform Predeployment Training Activities	
Perform Predeployment Supply Activities	
Perform Predeployment Maintenance Activities	
Prepare Vehicles and Equipment for Deployment	
Prepare Unit for Nontactical Move	
Conduct Nontactical Road March	
Perform Sea Port of Embarkation Activities for Deployment	
Perform Aerial Port of Embarkation Activities for Deployment	
Perform Aerial Port of Debarkation Activities for Deployment	
Perform Seaport of Debarkation Activities for Deployment	
Prepare Equipment Reception Team for Tactical Road March	
Perform Redeployment Personnel and Administrative Actions	
Perform Redeployment Training Activities	
Perform Redeployment Supply Activities	
Perform Redeployment Maintenance Activities	
Prepare Vehicles and Equipment for Redeployment	
Perform Sea Port of Embarkation Activities for Redeployment	
Perform Aerial Port of Embarkation Activities for Redeployment	
Perform Aerial Port of Debarkation Activities for Redeployment	
Perform Home Station Activities	
Perform Sea Port of Debarkation Activities for Redeployment	
Perform Demobilization Station Activities	
Conduct Integration Activities	
Conduct Staging Activities	
Plan Unit Mobilization in a Peacetime Environment	
Plan Unit Deployment Activities Upon Receipt of a Warning Order	
Plan Unit Redeployment	

Perform Risk Management Procedures

Monitor Platoon Operational Status
Establish an Electronic Support (ES) or Electronic Attack (EA) Site
Perform Limited Analysis of Reported Information
Perform a Tactical Road March
Occupy Assembly Area
Perform Passage of Lines
Perform Deployment Alert Activities
Perform Personnel and Administrative Predeployment Activities

(63-2-8003.34-0001)	Perform Predeployment Training Activities
(63-2-8005.34-0001)	Perform Predeployment Maintenance Activities
(63-2-8006.34-0001)	Prepare Vehicles and Equipment for Deployment
(63-2-8007.34-0001)	Prepare Unit for Nontactical Move
(63-2-8008.34-0001)	Conduct Nontactical Road March
(63-2-8012.34-0001)	Perform Seaport of Debarkation Activities for Deployment
(63-2-8013.34-0001)	Prepare Equipment Reception Team for Tactical Road March
(63-2-8014.34-0001)	Perform Redeployment Personnel and Administrative Actions
· · · · · · · · · · · · · · · · · · ·	
(63-2-8015.34-0001)	Perform Redeployment Training Activities
(63-2-8025.34-0001)	Conduct Integration Activities
(63-2-8026.34-0001)	Conduct Staging Activities
(03-2-C310.34-0001)	Conduct a Chemical Survey
(03-2-C312.34-0001)	Conduct Thorough Decontamination Operations
(05-3-0301.34-0001)	Construct Wire Entanglements
(05-3-C230.34-0001)	Construct a Protective Obstacle
(05-5-0302.34-0001)	Prepare Crew Served Weapons Fighting Positions
(07-2-C314.34-0001)	Establish Company Defensive Position
(07-3-C212.34-0001)	Defend Unit Position
(07-3-C219.34-0001)	Establish Unit Defense
(11-5-0104.34-0001)	Install/Operate/Maintain Frequency Modulated Radio Retransmission
X Z	Station
(19-3-3105.34-0001)	Process Captured Documents and Equipment
(44-3-C220.34-0001)	Use Passive Air Defense Measures
(44-3-C221.34-0001)	Take Active Combined Arms Air Defense Measures Against Hostile
	Aerial Platforms
(08-2-0003.34-0001)	Treat Casualties
(08-2-C316.34-0001)	Transport Casualties
(08-2-R303.34-0001)	Conduct Battlefield Stress Reduction and Prevention Procedures
(08-2-R315.34-0001)	Perform Field Sanitation Functions
(12-3-C215.34-0001)	Combat Battlefield Stress
(12-3-C216.34-0001)	Maintain Platoon Strength
(55-2-C325.34-0001)	Receive External Sling Load Resupply
(71-3-C231.34-0001)	Perform Risk Management Procedures
(11-3-1102.34-0001)	Install/Operate/Maintain a Single Channel Ground and Airborne Radio
(11-5-1102.54-0001)	System (SINCGARS) Frequency Hopping (FH) Net
(11-3-C302.34-0001)	Establish and Operate a Single Channel Voice Radio Net
,	
(11-5-0102.34-0001)	Install/Operate/Maintain a Single Channel Voice Radio Station (FM)
(55-2-C324.34-0001)	Conduct a Convoy
(71-3-C232.34-0001)	Maintain Operations Security
(07-3-C211.34-0001)	Move Tactically
(34-5-0802)	Establish a Low-Level Voice Intercept Collection Site
(11-5-0201.34-0001)	Operate/Maintain/Troubleshoot Platform with Appliqué, Precision
	Lightweight GPS Receiver (PLGR) and SINCGARS System
	Improvement Program (SIP)
(10-2-C320.34-0001)	Provide Company Supply Support

#### **MISSION: MOVE**

Collective Task(s)	
$(17 - 3 - 1021 \cdot 34 - 0001)$	

(07-3-C211.34-0001) (07-3-C227.34-0001) (07-3-C228.34-0001) (07-3-C229.34-0001) (63-2-8007.34-0001) (63-2-8008.34-0001) (55-2-C324.34-0001)

Execute Actions on Contact
Move Tactically
Perform a Tactical Road March
Occupy Assembly Area
Perform Passage of Lines
Prepare Unit for Nontactical Move
Conduct Nontactical Road March
Conduct a Convoy

# MISSION: PROTECT THE FORCE

Collective Task(s)	
(17-3-1021.34-0001)	Execute Actions on Contact
(03-2-C310.34-0001)	Conduct a Chemical Survey
(03-2-C312.34-0001)	Conduct Thorough Decontamination Operations
(03-3-C201.34-0001)	Prepare for Operations Under Nuclear, Biological, and Chemical
	Conditions
(03-3-C202.34-0001)	Prepare for a Chemical Attack
(03-3-C203.34-0001)	Respond to a Chemical Attack
(03-3-C205.34-0001)	Prepare for a Friendly Nuclear Strike
(03-3-C206.34-0001)	Prepare for Nuclear Attack
(03-3-C208.34-0001)	Cross a Radiologically Contaminated Area
(03-3-C209.34-0001)	React to Smoke Operations
(03-3-C222.34-0001)	Respond to the Residual Effects of a Nuclear Attack
(03-3-C223.34-0001)	Respond to the Initial Effects of a Nuclear Attack
(03-3-C224.34-0001)	Conduct Operational Decontamination
(03-3-C225.34-0001)	Conduct Chemical Reconnaissance
(03-3-C226.34-0001)	Cross a Chemically Contaminated Area
(05-2-C301.34-0001)	Camouflage Vehicles and Equipment
(05-3-0210.34-0001)	Disable Critical Equipment/Material
(05-3-0301.34-0001)	Construct Wire Entanglements
(05-3-C230.34-0001)	Construct a Protective Obstacle
(05-5-0302.34-0001)	Prepare Crew Served Weapons Fighting Positions
(07-2-C314.34-0001)	Establish Company Defensive Position
(07-3-C212.34-0001)	Defend Unit Position
(07-3-C219.34-0001)	Establish Unit Defense
(19-3-3105.34-0001)	Process Captured Documents and Equipment
(19-3-3106.34-0001)	Handle Enemy Prisoners of War
(44-3-C220.34-0001)	Use Passive Air Defense Measures
(44-3-C221.34-0001)	Take Active Combined Arms Air Defense Measures Against Hostile
	Aerial Platforms
(08-2-0003.34-0001)	Treat Casualties
(08-2-C316.34-0001)	Transport Casualties
(08-2-R303.34-0001)	Conduct Battlefield Stress Reduction and Prevention Procedures
(08-2-R315.34-0001)	Perform Field Sanitation Functions
(12-3-C215.34-0001)	Combat Battlefield Stress
(71-3-C231.34-0001)	Perform Risk Management Procedures
(55-2-C324.34-0001)	Conduct a Convoy
(71-3-C232.34-0001)	Maintain Operations Security

### MISSION: PROVIDE INTELLIGENCE SUPPORT

Collective Task(s)	
(34-2-9009)	Execute General Support (GS) MI Company (HEAVY) Operations
(34-3-9000)	Execute Collection and Jamming (C&J) Platoon Operations
(34-3-9015)	Execute Electronic Warfare (EW) Platoon Operations
(34-5-0800)	Establish an Electronic Support (ES) or Electronic Attack (EA) Site
(34-5-0801)	Conduct Voice Communications Intercept or Radio Direction Finding (RDF) Using AN/TRQ-32A(V)2
(34-5-0803)	Conduct Voice Communications Intercept or Radio Direction Finding (RDF) Using the AN/PRD-12
(34-5-0805)	Conduct HF OR VHF Electronic Attack (EA) Operations Using AN/TLQ- 17A(V)3
(34-5-1600)	Perform Direction Finding (DF) Operations with the AN/TSQ-138 Trailblazer
(34-5-0806)	Perform Limited Analysis of Reported Information

(34-5-0802) (19-3-3105.34-0001) Establish a Low-Level Voice Intercept Collection Site Process Captured Documents and Equipment

### MISSION: PROVIDE SECURITY

Collective Task(s)	
(05-3-0301.34-0001)	Construct Wire Entanglements
(05-3-C230.34-0001)	Construct a Protective Obstacle
(05-5-0302.34-0001)	Prepare Crew Served Weapons Fighting Positions
(71-3-C232.34-0001)	Maintain Operations Security

#### MISSION: SUSTAIN/MAINTAIN/RESUPPLY

Collective Task(s)	
(17-2-2000.34-0001)	Conduct Assembly Area Activities
(34-3-0001)	Monitor Platoon Operational Status
(63-2-8004.34-0001)	Perform Predeployment Supply Activities
(63-2-8005.34-0001)	Perform Predeployment Maintenance Activities
(63-2-8006.34-0001)	Prepare Vehicles and Equipment for Deployment
(63-2-8007.34-0001)	Prepare Unit for Nontactical Move
(63-2-8010.34-0001)	Perform Aerial Port of Embarkation Activities for Deployment
(63-2-8016.34-0001)	Perform Redeployment Supply Activities
(63-2-8017.34-0001)	Perform Redeployment Maintenance Activities
(63-2-8018.34-0001)	Prepare Vehicles and Equipment for Redeployment
(07-3-C212.34-0001)	Defend Unit Position
(08-2-R315.34-0001)	Perform Field Sanitation Functions
(10-2-C318.34-0001)	Perform Unit Graves Registration (GRREG) Operations
(10-2-C319.34-0001)	Receive Airdrop Resupply
(10-2-C320.34-0001)	Provide Company Supply Support
(12-2-C321.34-0001)	Maintain Company Strength
(12-2-C338.34-0001)	Maintain Troop Morale and Combat Capability
(12-3-C216.34-0001)	Maintain Platoon Strength
(17-3-1030.34-0001)	Rearm/Resupply
(43-2-C336.34-0001)	Conduct Company-Level Maintenance Operations [For Unit without a
	Maintenance Element]
(55-2-C325.34-0001)	Receive External Sling Load Resupply
(55-2-C324.34-0001)	Conduct a Convoy

Figure 2-2. Collective Task to Missions.

2-3. <u>Supporting References to Collective Tasks Listing</u>. This listing (Figure 2-3), identifies references that provide additional information on each of the Collective Tasks.

#### **BOS: Develop Intelligence**

Collective Task: 34-2-9009	Execute General Support (GS) MI Company (HEAVY) Operations
<b>Reference(s)</b> FM 34-1	INTELLIGENCE AND ELECTRONIC WARFARE OPERATIONS
FM 34-10-15	TROJAN AN/FSQ-144(V)
FM 34-10-3	TRAILBLAZER OPERATIONS

Collective Task: 34-3-9000	Execute Collection and Jamming (C&J) Platoon Operations	
<b>Reference(s)</b> FM 34-13	MILITARY INTELLIGENCE (MI) BATTALION, COMBAT ELECTRONIC WARFARE INTELLIGENCE (CEWI) (DIV) LEADER'S HANDBOOK FOR PLATOONS AND TEAMS	
FM 34-3	Intelligence Analysis and Synthesis	
FM 34-40-3	TACTICAL SIGNALS INTELLIGENCE (SIGINT) ANALYSIS OPERATIONS	
FM 34-40-7	COMMUNICATIONS JAMMING HANDBOOK	
FM 34-40-9	DIRECTION FINDING OPERATIONS	
FM 34-8	COMBAT COMMANDER'S HANDBOOK ON INTELLIGENCE	
FM 34-80	BRIGADE AND BATTALION INTELLIGENCE AND ELECTRONIC WARFARE OPERATIONS	
Collective Task: 34-3-9015	Execute Electronic Warfare (EW) Platoon Operations	
<b>Reference(s)</b> FM 34-13	MILITARY INTELLIGENCE (MI) BATTALION, COMBAT ELECTRONIC WARFARE INTELLIGENCE (CEWI) (DIV) LEADER'S HANDBOOK FOR PLATOONS AND TEAMS	
FM 34-3	Intelligence Analysis and Synthesis	
FM 34-40-3	TACTICAL SIGNALS INTELLIGENCE (SIGINT) ANALYSIS OPERATIONS	
FM 34-40-7	COMMUNICATIONS JAMMING HANDBOOK	
FM 34-40-9	DIRECTION FINDING OPERATIONS	
FM 34-8	COMBAT COMMANDER'S HANDBOOK ON INTELLIGENCE	
FM 34-80	BRIGADE AND BATTALION INTELLIGENCE AND ELECTRONIC WARFARE OPERATIONS	
Collective Task: 34-3-0001	Monitor Platoon Operational Status	
<b>Reference(s)</b> FM 34-80	BRIGADE AND BATTALION INTELLIGENCE AND ELECTRONIC WARFARE OPERATIONS	
Collective Task: 34-5-0800	Establish an Electronic Support (ES) or Electronic Attack (EA) Site	
<b>Reference(s)</b> FM 34-10	Division Intelligence and Electronic Warfare Operations	
FM 34-10-2	INTELLIGENCE AND ELECTRONIC WARFARE (IEW) EQUIPMENT HANDBOOK	
FM 34-13	MILITARY INTELLIGENCE (MI) BATTALION, COMBAT ELECTRONIC WARFARE INTELLIGENCE (CEWI) (DIV) LEADER'S HANDBOOK FOR PLATOONS AND TEAMS	
FM 34-40-3	TACTICAL SIGNALS INTELLIGENCE (SIGINT) ANALYSIS OPERATIONS	

FM 34-40-7 CON	IMUNICATIONS JAMMING HANDBOOK
----------------	-------------------------------

- FM 34-40-9 DIRECTION FINDING OPERATIONS
- FM 34-8 COMBAT COMMANDER'S HANDBOOK ON INTELLIGENCE

Collective Task: 34-5-0801 Conduct Voice Communications Intercept or Radio Direction Finding (RDF) Using AN/TRQ-32A(V)2

Reference(s) FM 34-1	INTELLIGENCE AND ELECTRONIC WARFARE OPERATIONS
FM 34-10	Division Intelligence and Electronic Warfare Operations
FM 34-10-2	INTELLIGENCE AND ELECTRONIC WARFARE (IEW) EQUIPMENT HANDBOOK
FM 34-2	COLLECTION MANAGEMENT AND SYNCHRONIZATION PLANNING
FM 34-40-9	DIRECTION FINDING OPERATIONS

Collective Task: 34-5-0803 Conduct Voice Communications Intercept or Radio Direction Finding (RDF) Using the AN/PRD-12

	<b>Reference(s)</b> FM 34-10	Division Intelligence and Electronic Warfare Operations
	FM 34-10-2	INTELLIGENCE AND ELECTRONIC WARFARE (IEW) EQUIPMENT HANDBOOK
	FM 34-13	MILITARY INTELLIGENCE (MI) BATTALION, COMBAT ELECTRONIC WARFARE INTELLIGENCE (CEWI) (DIV) LEADER'S HANDBOOK FOR PLATOONS AND TEAMS
	FM 34-2	COLLECTION MANAGEMENT AND SYNCHRONIZATION PLANNING
	FM 34-40-3	TACTICAL SIGNALS INTELLIGENCE (SIGINT) ANALYSIS OPERATIONS
	FM 34-40-9	DIRECTION FINDING OPERATIONS
	FM 34-80	BRIGADE AND BATTALION INTELLIGENCE AND ELECTRONIC WARFARE OPERATIONS
Collect	ive Task: 34-5-0805	Conduct HF OR VHF Electronic Attack (EA) Operations Using AN/TLQ-17A(V)3
	<b>Reference(s)</b> FM 34-10-2	INTELLIGENCE AND ELECTRONIC WARFARE (IEW) EQUIPMENT HANDBOOK
	FM 34-2	COLLECTION MANAGEMENT AND SYNCHRONIZATION PLANNING
	FM 34-40-3	TACTICAL SIGNALS INTELLIGENCE (SIGINT) ANALYSIS OPERATIONS
	FM 34-40-7	COMMUNICATIONS JAMMING HANDBOOK
	FM 34-40-9	DIRECTION FINDING OPERATIONS
	FM 34-80	BRIGADE AND BATTALION INTELLIGENCE AND ELECTRONIC WARFARE OPERATIONS

Collective Task: 34-5-1600	Perform Direction Finding (DF) Operations with the AN/TSQ-138 Trailblazer
<b>Reference(s)</b> ARTEP 34-398-10-DRII	LLCREW DRILLS FOR THE AN/TSQ-138, TRAILBLAZER, SPECIAL PURPOSE DETECTION SYSTEM
FM 34-10	Division Intelligence and Electronic Warfare Operations
FM 34-40-9	DIRECTION FINDING OPERATIONS
Collective Task: 34-5-0806	Perform Limited Analysis of Reported Information
<b>Reference(s)</b> FM 34-3	Intelligence Analysis and Synthesis
FM 34-40-3	TACTICAL SIGNALS INTELLIGENCE (SIGINT) ANALYSIS OPERATIONS
FM 34-40-9	DIRECTION FINDING OPERATIONS

# **BOS: Deploy/Conduct Maneuver**

Collective Task: 17-3-1021.34-0001 Execute Actions on Contact

#### Reference(s) FM 17-95

CAVALRY OPERATIONS

Collective Task: 07-3-C211.34-0001	Move Tactically

Reference(s)	
FM 7-10	THE INFANTRY RIFLE COMPANY
FM 7-20	THE INFANTRY BATTALION
FM 7-7	THE MECHANIZED INFANTRY PLATOON AND SQUAD (APC)
STP 7-11B24-SM-TG	SOLDIER'S MANUAL, SKILL LEVELS 1/2/3/4 AND TRAINERS GUIDE, CMF11, INFANTRY

Collective Task: 07-3-C227.34-0001 Perform a Tactical Road March

Reference(s) FM 21-18	FOOT MARCHES
FM 7-10	THE INFANTRY RIFLE COMPANY
FM 7-70	LIGHT INFANTRY PLATOON/SQUAD
FM 7-8	INFANTRY RIFLE PLATOON AND SQUAD (HOW TO FIGHT)

Collective Task: 07-3-C228.34-0001 Occupy Assembly Area

Reference(s) FM 20-3	CAMOUFLAGE
FM 7-10	THE INFANTRY RIFLE COMPANY
FM 71-1	TANK AND MECHANIZED INFANRY COMPANY TEAM

FM 7-7	THE MECHANIZED INFANTRY PLATOON AND SQUAD (APC)
FM 7-8	INFANTRY RIFLE PLATOON AND SQUAD (HOW TO FIGHT)
Collective Task: 07-3-C229.34-	0001 Perform Passage of Lines
<b>Reference(s)</b> FM 7-10	THE INFANTRY RIFLE COMPANY
FM 7-7	THE MECHANIZED INFANTRY PLATOON AND SQUAD (APC)
FM 7-70	LIGHT INFANTRY PLATOON/SQUAD
FM 7-8	INFANTRY RIFLE PLATOON AND SQUAD (HOW TO FIGHT)
Collective Task: 34-5-0802	Establish a Low-Level Voice Intercept Collection Site
<b>Reference(s)</b> FM 34-10	Division Intelligence and Electronic Warfare Operations
FM 34-10-2	INTELLIGENCE AND ELECTRONIC WARFARE (IEW) EQUIPMENT HANDBOOK
FM 34-13	MILITARY INTELLIGENCE (MI) BATTALION, COMBAT ELECTRONIC WARFARE INTELLIGENCE (CEWI) (DIV) LEADER'S HANDBOOK FOR PLATOONS AND TEAMS
FM 34-40-3	TACTICAL SIGNALS INTELLIGENCE (SIGINT) ANALYSIS OPERATIONS
FM 34-40-9	DIRECTION FINDING OPERATIONS
Collective Task: 34-5-0816	Conduct Low-Level Voice Intercept Team Water Insertion Operations
<b>Reference(s)</b> FM 100-25	DOCTRINE FOR ARMY SPECIAL OPERATIONS FORCES (SF, RANGER, CA, PSYOP, ARSOA)
FM 100-55	Reconnaissance Operations
FM 34-36	SPECIAL OPERATIONS FORCE INTELLIGENCE AND ELECTRONIC WARFARE OPERATIONS
Collective Task: 34-5-0817	Conduct Low-Level Voice Intercept Team Air Insertion Operations
<b>Reference(s)</b> FM 100-25	DOCTRINE FOR ARMY SPECIAL OPERATIONS FORCES (SF, RANGER, CA, PSYOP, ARSOA)
FM 100-55	Reconnaissance Operations
FM 34-36	SPECIAL OPERATIONS FORCE INTELLIGENCE AND ELECTRONIC WARFARE OPERATIONS
Collective Task: 63-2-8001.34-0	0001 Perform Deployment Alert Activities
Reference(s) FM 100-17	MOBILIZATION, DEPLOYMENT, REDEPLOYMENT, DEMOBILIZATION

HANDBOOK REF 97-1 UNIT MOVEMENT OFFICER HANDBOOK Collective Task: 63-2-8002.34-0001 Perform Personnel and Administrative Predeployment Activities Reference(s) FM 100-17 MOBILIZATION, DEPLOYMENT, REDEPLOYMENT, DEMOBILIZATION Collective Task: 63-2-8003.34-0001 Perform Predeployment Training Activities Reference(s) FM 100-17 MOBILIZATION, DEPLOYMENT, REDEPLOYMENT, DEMOBILIZATION Collective Task: 63-2-8004.34-0001 Perform Predeployment Supply Activities Reference(s) FM 100-17 MOBILIZATION, DEPLOYMENT, REDEPLOYMENT, DEMOBILIZATION Collective Task: 63-2-8005.34-0001 Perform Predeployment Maintenance Activities Reference(s) FM 100-17 MOBILIZATION, DEPLOYMENT, REDEPLOYMENT, DEMOBILIZATION Collective Task: 63-2-8006.34-0001 Prepare Vehicles and Equipment for Deployment Reference(s) FM 100-17 MOBILIZATION, DEPLOYMENT, REDEPLOYMENT, DEMOBILIZATION HANDBOOK REF 97-1 UNIT MOVEMENT OFFICER HANDBOOK Collective Task: 63-2-8007.34-0001 Prepare Unit for Nontactical Move Reference(s) FM 55-10 MOVEMENT CONTROL ARMY MOTOR TRANSPORT UNITS AND OPERATIONS FM 55-30 HANDBOOK REF 97-1 UNIT MOVEMENT OFFICER HANDBOOK Collective Task: 63-2-8008.34-0001 Conduct Nontactical Road March Reference(s) FM 55-10 MOVEMENT CONTROL FM 55-30 ARMY MOTOR TRANSPORT UNITS AND OPERATIONS HANDBOOK REF 97-1 UNIT MOVEMENT OFFICER HANDBOOK Collective Task: 63-2-8009.34-0001 Perform Sea Port of Embarkation Activities for Deployment Reference(s) FM 100-17 MOBILIZATION, DEPLOYMENT, REDEPLOYMENT, DEMOBILIZATION FM 55-50 ARMY WATER TRANSPORT OPERATIONS HANDBOOK REF 97-1 UNIT MOVEMENT OFFICER HANDBOOK Collective Task: 63-2-8010.34-0001 Perform Aerial Port of Embarkation Activities for Deployment

Reference(s)

- FM 100-17 MOBILIZATION, DEPLOYMENT, REDEPLOYMENT, DEMOBILIZATION
- FM 55-10 MOVEMENT CONTROL
- FM 55-12 MOVEMENT OF UNIT IN AIR FORCE AIRCRAFT
- FM 55-9 UNIT AIR MOVEMENT PLANNING

HANDBOOK REF 97-1 UNIT MOVEMENT OFFICER HANDBOOK

Collective Task: 63-2-8011.34-0001 Perform Aerial Port of Debarkation Activities for Deployment

Reference(s) FM 100-17	MOBILIZATION, DEPLOYMENT, REDEPLOYMENT, DEMOBILIZATION
FM 55-10	MOVEMENT CONTROL
FM 55-12	MOVEMENT OF UNIT IN AIR FORCE AIRCRAFT
FM 55-9	UNIT AIR MOVEMENT PLANNING
HANDBOOK REF 97-1	UNIT MOVEMENT OFFICER HANDBOOK

Collective Task: 63-2-8012.34-0001 Perform Seaport of Debarkation Activities for Deployment

# Reference(s)

FM 100-17	MOBILIZATION, DEPLOYMENT, REDEPLOYMENT, DEMOBILIZATION
FM 55-50	ARMY WATER TRANSPORT OPERATIONS
HANDBOOK REF 97-1	UNIT MOVEMENT OFFICER HANDBOOK

Collective Task: 63-2-8013.34-0001 Prepare Equipment Reception Team for Tactical Road March

Reference(s) FM 100-14	RISK MANAGEMENT
FM 55-10	MOVEMENT CONTROL
FM 63-2-2	COMBAT SERVICE SUPPORT OPERATIONS
HANDBOOK REF 97-1	UNIT MOVEMENT OFFICER HANDBOOK

Collective Task: 63-2-8014.34-0001 Perform Redeployment Personnel and Administrative Actions

#### Reference(s)

FM 100-17 MOBILIZATION, DEPLOYMENT, REDEPLOYMENT, DEMOBILIZATION

HANDBOOK REF 97-1 UNIT MOVEMENT OFFICER HANDBOOK

Collective Task: 63-2-8015.34-0001 Perform Redeployment Training Activities

Reference(s) FM 100-17

MOBILIZATION, DEPLOYMENT, REDEPLOYMENT, DEMOBILIZATION

HANDBOOK REF 97-1 UNIT MOVEMENT OFFICER HANDBOOK

Collective Task: 63-2-8016.34-0001 Perform Redeployment Supply Activities

# Reference(s)

FM 100-17 MOBILIZATION, DEPLOYMENT, REDEPLOYMENT, DEMOBILIZATION

HANDBOOK REF 97-1 UNIT MOVEMENT OFFICER HANDBOOK

Collective Task: 63-2-8017.34-0001 Perform Redeployment Maintenance Activities

#### Reference(s)

FM 100-17 MOBILIZATION, DEPLOYMENT, REDEPLOYMENT, DEMOBILIZATION

HANDBOOK REF 97-1 UNIT MOVEMENT OFFICER HANDBOOK

Collective Task: 63-2-8018.34-0001 Prepare Vehicles and Equipment for Redeployment

#### Reference(s)

FM 100-17 MOBILIZATION, DEPLOYMENT, REDEPLOYMENT, DEMOBILIZATION

HANDBOOK REF 97-1 UNIT MOVEMENT OFFICER HANDBOOK

Collective Task: 63-2-8019.34-0001 Perform Sea Port of Embarkation Activities for Redeployment

#### Reference(s)

FM 100-17 MOBILIZATION, DEPLOYMENT, REDEPLOYMENT, DEMOBILIZATION

FM 55-1 TRANSPORTATION OPERATIONS

FM 55-10 MOVEMENT CONTROL

FM 55-50 ARMY WATER TRANSPORT OPERATIONS

HANDBOOK REF 97-1 UNIT MOVEMENT OFFICER HANDBOOK

Collective Task: 63-2-8020.34-0001 Perform Aerial Port of Embarkation Activities for Redeployment

# Reference(s)

FM 100-17	MOBILIZATION, DEPLOYMENT, REDEPLOYMENT, DEMOBILIZATION
FM 55-1	TRANSPORTATION OPERATIONS
FM 55-10	MOVEMENT CONTROL
FM 55-60	ARMY TERMINAL OPERATIONS
FM 55-9	UNIT AIR MOVEMENT PLANNING

HANDBOOK REF 97-1 UNIT MOVEMENT OFFICER HANDBOOK

Collective Task: 63-2-8021.34-0001 Perform Aerial Port of Debarkation Activities for Redeployment

<b>Reference(s)</b> FM 55-1	TRANSPORTATION OPERATIONS
FM 55-10	MOVEMENT CONTROL
FM 55-60	ARMY TERMINAL OPERATIONS
FM 55-9	UNIT AIR MOVEMENT PLANNING
HANDBOOK REF 97-1	UNIT MOVEMENT OFFICER HANDBOOK

Collectiv	ve Task: 63-2-8022.34-00	01 Perform Home Station Activities
	<b>Reference(s)</b> DA PAM 360-525	FAMILY ASSISTANCE HANDBOOK FOR MOBILIZATION
	FM 100-17	MOBILIZATION, DEPLOYMENT, REDEPLOYMENT, DEMOBILIZATION
Collectiv	ve Task: 63-2-8023.34-00	01 Perform Sea Port of Debarkation Activities for Redeployment
	Reference(s) FM 100-17	MOBILIZATION, DEPLOYMENT, REDEPLOYMENT, DEMOBILIZATION
	FM 55-1	TRANSPORTATION OPERATIONS
	FM 55-10	MOVEMENT CONTROL
	FM 55-50	ARMY WATER TRANSPORT OPERATIONS
	HANDBOOK REF 97-1	UNIT MOVEMENT OFFICER HANDBOOK
Collectiv	ve Task: 63-2-8024.34-00	01 Perform Demobilization Station Activities
	Reference(s) FM 100-17	MOBILIZATION, DEPLOYMENT, REDEPLOYMENT, DEMOBILIZATION
Collectiv	<b>ve Task:</b> 63-2-8025.34-00	01 Conduct Integration Activities
	Reference(s) FM 100-17-3	RECEPTION, STAGING, ONWARD MOVEMENT, AND INTEGRATION
• • •		
Collectiv	ve Task: 63-2-8026.34-00	01 Conduct Staging Activities
	<b>ve Task:</b> 63-2-8026.34-00 <b>Reference(s)</b> FM 100-17-3	01 Conduct Staging Activities RECEPTION, STAGING, ONWARD MOVEMENT, AND INTEGRATION
	Reference(s) FM 100-17-3	
	Reference(s) FM 100-17-3	RECEPTION, STAGING, ONWARD MOVEMENT, AND INTEGRATION
Collectiv	Reference(s) FM 100-17-3 HANDBOOK REF 97-1	RECEPTION, STAGING, ONWARD MOVEMENT, AND INTEGRATION
Collectiv	<b>Reference(s)</b> FM 100-17-3 HANDBOOK REF 97-1 ve Task: 63-2-8027.34-00 <b>Reference(s)</b>	RECEPTION, STAGING, ONWARD MOVEMENT, AND INTEGRATION UNIT MOVEMENT OFFICER HANDBOOK 01 Plan Unit Mobilization in a Peacetime Environment
Collectiv	<b>Reference(s)</b> FM 100-17-3 HANDBOOK REF 97-1 <b>ve Task:</b> 63-2-8027.34-00 <b>Reference(s)</b> FM 100-17 FM 100-23	RECEPTION, STAGING, ONWARD MOVEMENT, AND INTEGRATION UNIT MOVEMENT OFFICER HANDBOOK 01 Plan Unit Mobilization in a Peacetime Environment MOBILIZATION, DEPLOYMENT, REDEPLOYMENT, DEMOBILIZATION
Collectiv	<b>Reference(s)</b> FM 100-17-3 HANDBOOK REF 97-1 <b>ve Task:</b> 63-2-8027.34-00 <b>Reference(s)</b> FM 100-17 FM 100-23	RECEPTION, STAGING, ONWARD MOVEMENT, AND INTEGRATION UNIT MOVEMENT OFFICER HANDBOOK 01 Plan Unit Mobilization in a Peacetime Environment MOBILIZATION, DEPLOYMENT, REDEPLOYMENT, DEMOBILIZATION PEACE OPERATIONS UNIT MOVEMENT OFFICER HANDBOOK
Collectiv	Reference(s) FM 100-17-3 HANDBOOK REF 97-1 ve Task: 63-2-8027.34-00 Reference(s) FM 100-17 FM 100-23 HANDBOOK REF 97-1	RECEPTION, STAGING, ONWARD MOVEMENT, AND INTEGRATION UNIT MOVEMENT OFFICER HANDBOOK 01 Plan Unit Mobilization in a Peacetime Environment MOBILIZATION, DEPLOYMENT, REDEPLOYMENT, DEMOBILIZATION PEACE OPERATIONS UNIT MOVEMENT OFFICER HANDBOOK
Collectiv	Reference(s) FM 100-17-3 HANDBOOK REF 97-1 ve Task: 63-2-8027.34-00 Reference(s) FM 100-17 FM 100-23 HANDBOOK REF 97-1 ve Task: 63-2-8028.34-00 Reference(s)	RECEPTION, STAGING, ONWARD MOVEMENT, AND INTEGRATION UNIT MOVEMENT OFFICER HANDBOOK 01 Plan Unit Mobilization in a Peacetime Environment MOBILIZATION, DEPLOYMENT, REDEPLOYMENT, DEMOBILIZATION PEACE OPERATIONS UNIT MOVEMENT OFFICER HANDBOOK 01 Plan Unit Deployment Activities Upon Receipt of a Warning Order
Collectiv	Reference(s) FM 100-17-3 HANDBOOK REF 97-1 ve Task: 63-2-8027.34-00 Reference(s) FM 100-17 FM 100-23 HANDBOOK REF 97-1 ve Task: 63-2-8028.34-00 Reference(s) FM 100-17	RECEPTION, STAGING, ONWARD MOVEMENT, AND INTEGRATION UNIT MOVEMENT OFFICER HANDBOOK 01 Plan Unit Mobilization in a Peacetime Environment MOBILIZATION, DEPLOYMENT, REDEPLOYMENT, DEMOBILIZATION PEACE OPERATIONS UNIT MOVEMENT OFFICER HANDBOOK 01 Plan Unit Deployment Activities Upon Receipt of a Warning Order MOBILIZATION, DEPLOYMENT, REDEPLOYMENT, DEMOBILIZATION
Collectiv	Reference(s) FM 100-17-3 HANDBOOK REF 97-1 ve Task: 63-2-8027.34-00 Reference(s) FM 100-17 FM 100-23 HANDBOOK REF 97-1 ve Task: 63-2-8028.34-00 Reference(s) FM 100-17 FM 55-10	RECEPTION, STAGING, ONWARD MOVEMENT, AND INTEGRATION UNIT MOVEMENT OFFICER HANDBOOK 01 Plan Unit Mobilization in a Peacetime Environment MOBILIZATION, DEPLOYMENT, REDEPLOYMENT, DEMOBILIZATION PEACE OPERATIONS UNIT MOVEMENT OFFICER HANDBOOK 01 Plan Unit Deployment Activities Upon Receipt of a Warning Order MOBILIZATION, DEPLOYMENT, REDEPLOYMENT, DEMOBILIZATION MOVEMENT CONTROL

Collect	ive Task: 63-2-8029.34-0	01 Plan Unit Redeployment
	<b>Reference(s)</b> FM 100-17	MOBILIZATION, DEPLOYMENT, REDEPLOYMENT, DEMOBILIZATION
	FM 55-1	TRANSPORTATION OPERATIONS
	FM 55-10	MOVEMENT CONTROL
	HANDBOOK REF 97-1	UNIT MOVEMENT OFFICER HANDBOOK
BOS: Pr	otect the Force	
Collective Task: 03-2-C310.34-000		0001 Conduct a Chemical Survey
	Reference(s) FM 3-19	NBC RECONNAISSANCE
	FM 3-3	CHEMICAL AND BIOLOGICAL CONTAMINATION AVOIDANCE
Collective Task: 03-2-C312.34-0001		001 Conduct Thorough Decontamination Operations
	Reference(s) FM 3-100	NBC OPERATIONS
	FM 3-3	CHEMICAL AND BIOLOGICAL CONTAMINATION AVOIDANCE
	FM 3-4	NBC PROTECTION
	FM 3-5	NBC DECONTAMINATION
Collective Task: 03-3-C201.34-000 Conditions		Prepare for Operations Under Nuclear, Biological, and Chemical
	Reference(s) FM 3-100	NBC OPERATIONS
	FM 3-3	CHEMICAL AND BIOLOGICAL CONTAMINATION AVOIDANCE
	FM 3-4	NBC PROTECTION
Collective Task: 03-3-C202.34-0001 Prepare for a Chemical Attack		
	Reference(s) FM 3-100	NBC OPERATIONS
	FM 3-4	NBC PROTECTION
Collect	ive Task: 03-3-C203.34-0	001 Respond to a Chemical Attack
	Reference(s) FM 3-100	NBC OPERATIONS
	FM 3-3	CHEMICAL AND BIOLOGICAL CONTAMINATION AVOIDANCE
	FM 3-4	NBC PROTECTION

	FM 3-5	NBC DECONTAMINATION	
Collecti	Collective Task: 03-3-C205.34-0		Prepare for a Friendly Nuclear Strike
	Reference(s) FM 3-3	CHEMIC	CAL AND BIOLOGICAL CONTAMINATION AVOIDANCE
	FM 3-4	NBC PR	OTECTION
Collective Task: 03-3-C206.34-0		001	Prepare for Nuclear Attack
	Reference(s) FM 3-100	NBC OP	ERATIONS
	FM 3-3	CHEMIC	CAL AND BIOLOGICAL CONTAMINATION AVOIDANCE
	FM 3-4	NBC PR	OTECTION
Collecti	ve Task: 03-3-C208.34-0	001	Cross a Radiologically Contaminated Area
Reference(s) FM 3-100		NBC OP	ERATIONS
	FM 3-3	CHEMIC	CAL AND BIOLOGICAL CONTAMINATION AVOIDANCE
	FM 3-4	NBC PR	OTECTION
Collective Task: 03-3-C209.34-0001		001	React to Smoke Operations
	Reference(s) FM 3-50	SMOKE	OPERATIONS
	FM 3-50-1	SMOKE	UNIT OPERATIONS (FM TBP)
Collecti	FM 3-50-1 <b>ve Task:</b> 03-3-C222.34-0		UNIT OPERATIONS (FM TBP) Respond to the Residual Effects of a Nuclear Attack
Collecti		001	
Collecti	ve Task: 03-3-C222.34-0 Reference(s)	001 NBC OP	Respond to the Residual Effects of a Nuclear Attack
Collecti	ve Task: 03-3-C222.34-0 Reference(s) FM 3-100	001 NBC OP CHEMIC	Respond to the Residual Effects of a Nuclear Attack
	ve Task: 03-3-C222.34-0 Reference(s) FM 3-100 FM 3-3	001 NBC OP CHEMIC NBC PR	Respond to the Residual Effects of a Nuclear Attack ERATIONS CAL AND BIOLOGICAL CONTAMINATION AVOIDANCE
	ve Task: 03-3-C222.34-0 Reference(s) FM 3-100 FM 3-3 FM 3-4	001 NBC OP CHEMIC NBC PR 001	Respond to the Residual Effects of a Nuclear Attack PERATIONS CAL AND BIOLOGICAL CONTAMINATION AVOIDANCE OTECTION
	ve Task: 03-3-C222.34-0 Reference(s) FM 3-100 FM 3-3 FM 3-4 ve Task: 03-3-C223.34-0 Reference(s)	001 NBC OP CHEMIC NBC PR 001 NBC OP	Respond to the Residual Effects of a Nuclear Attack ERATIONS CAL AND BIOLOGICAL CONTAMINATION AVOIDANCE OTECTION Respond to the Initial Effects of a Nuclear Attack
	ve Task: 03-3-C222.34-0 Reference(s) FM 3-100 FM 3-3 FM 3-4 ve Task: 03-3-C223.34-0 Reference(s) FM 3-100	001 NBC OP CHEMIC NBC PR 001 NBC OP CHEMIC	Respond to the Residual Effects of a Nuclear Attack ERATIONS CAL AND BIOLOGICAL CONTAMINATION AVOIDANCE OTECTION Respond to the Initial Effects of a Nuclear Attack
Collecti	ve Task: 03-3-C222.34-0 Reference(s) FM 3-100 FM 3-3 FM 3-4 ve Task: 03-3-C223.34-0 Reference(s) FM 3-100 FM 3-3	001 NBC OP CHEMIC NBC PR 001 NBC OP CHEMIC NBC PR	Respond to the Residual Effects of a Nuclear Attack ERATIONS CAL AND BIOLOGICAL CONTAMINATION AVOIDANCE OTECTION Respond to the Initial Effects of a Nuclear Attack ERATIONS CAL AND BIOLOGICAL CONTAMINATION AVOIDANCE
Collecti	ve Task: 03-3-C222.34-0 Reference(s) FM 3-100 FM 3-3 FM 3-4 ve Task: 03-3-C223.34-0 Reference(s) FM 3-100 FM 3-3 FM 3-4	001 NBC OP CHEMIC NBC PR 001 NBC OP CHEMIC NBC PR 001	Respond to the Residual Effects of a Nuclear Attack ERATIONS CAL AND BIOLOGICAL CONTAMINATION AVOIDANCE OTECTION Respond to the Initial Effects of a Nuclear Attack ERATIONS CAL AND BIOLOGICAL CONTAMINATION AVOIDANCE OTECTION

STP 21-1-SMCT SOLDIER'S MANUAL OF COMMON TASKS (SMCT) SKILL LEVEL 1

STP 3-54B2-4-SM-TG-PROP SOLDIER'S MANUAL CHEMICAL OPERATIONS SPECIALIST MOS 54B SKILL LEVEL 2

STP 3-54B2-SM SOLDIER'S MANUAL CHEMICAL OPERATIONS SPECIALIST MOS 54B SKILL LEVEL 2

Collective Task: 03-3-C225.34-0001 Conduct Chemical Reconnaissance

	Reference(s) ARM PH-32	NBC REFERENCE GUIDE	
	FM 3-100	NBC OPERATIONS	
	FM 3-19	NBC RECONNAISSANCE	
	FM 3-3	CHEMICAL AND BIOLOGICAL CONTAMINATION AVOIDANCE	
	FM 3-5	NBC DECONTAMINATION	
Collective Task: 03-3-C226.34-00		001 Cross a Chemically Contaminated Area	
	<b>Reference(s)</b> FM 3-3	CHEMICAL AND BIOLOGICAL CONTAMINATION AVOIDANCE	
Collective Task: 05-2-C301.34-00		001 Camouflage Vehicles and Equipment	
	<b>Reference(s)</b> FM 20-3	CAMOUFLAGE	
Collective Task: 05-3-0210.34-0001		001 Disable Critical Equipment/Material	
	Reference(s) GTA 5-2-XX-10	DESTROY EQUIPMENT TO PREVENT ENEMY USE	
Collective Task: 05-3-0301.34-0001		001 Construct Wire Entanglements	
	Reference(s) 5660-00-921-5561	CONCERTINA TAPE	
	FM 5-100	ENGINEER OPERATIONS	
	FM 5-102	COUNTERMOBILITY	
	FM 5-34	ENGINEER FIELD DATA	
Collective Task: 05-3-C230.34-0001 Construct a Protective Obstacle			
	Reference(s) FM 17-15	TANK PLATOON	
	FM 5-100	ENGINEER OPERATIONS	
	FM 5-102	COUNTERMOBILITY	
	FM 5-34	ENGINEER FIELD DATA	
Collective Task: 05-5-0302.34-0001		001 Prepare Crew Served Weapons Fighting Positions	

	<b>Reference(s)</b> FM 23-67	MACHINE GUN, 7.62-MM M60
	FM 7-20	THE INFANTRY BATTALION
	FM 7-7	THE MECHANIZED INFANTRY PLATOON AND SQUAD (APC)
Collective Task: 07-2-C314.34-0001		0001 Establish Company Defensive Position
	Reference(s) FM 7-10	THE INFANTRY RIFLE COMPANY
	FM 7-8	INFANTRY RIFLE PLATOON AND SQUAD (HOW TO FIGHT)
Collective Task: 07-3-C212.34-0001		D001 Defend Unit Position
	<b>Reference(s)</b> FM 7-7	THE MECHANIZED INFANTRY PLATOON AND SQUAD (APC)
	FM 7-70	LIGHT INFANTRY PLATOON/SQUAD
	FM 7-8	INFANTRY RIFLE PLATOON AND SQUAD (HOW TO FIGHT)
Collective Task: 07-3-C219.34-0001		0001 Establish Unit Defense
	Reference(s) FM 7-7	THE MECHANIZED INFANTRY PLATOON AND SQUAD (APC)
	FM 7-70	LIGHT INFANTRY PLATOON/SQUAD
	FM 7-8	INFANTRY RIFLE PLATOON AND SQUAD (HOW TO FIGHT)
Collect	tive Task: 11-5-0104.34-0 Station	0001 Install/Operate/Maintain Frequency Modulated Radio Retransmission
	Reference(s) FM 11-32	COMBAT NET RADIO OPERATIONS
	FM 20-3	CAMOUFLAGE
	FM 24-18	TACTICAL SINGLE-CHANNEL RADIO COMMUNICATIONS TECHNIQUES
	FM 24-19	RADIO OPERATOR'S HANDBOOK
	FM 24-33	COMMUNICATIONS TECHNIQUES: ELECTRONIC COUNTER- COUNTERMEASURES
	FM 24-35	COMMUNICATION-ELECTRONICS OPERATIONS INSTRUCTIONS (CEOI)
	FM 24-35-1	SIGNAL SUPPLEMENTAL INSTRUCTIONS
	FM 3-4	NBC PROTECTION
	FM 3-5	NBC DECONTAMINATION
	TM 11-5820-401-10-1	OPERATOR'S MANUAL FOR RADIO SETSAN/VRC-49

#### TM 11-5820-401-12 OPERATOR'S AND UNIT MAINTENANCE MANUAL FOR CONTROL RADIO C-22299/VRC AND HANDSET H-250/U

Collective Task: 11-5-0201.34-0001 Operate/Maintain/Troubleshoot Platform with Appliqué, Precision Lightweight GPS Receiver (PLGR) and SINCGARS System Improvement Program (SIP)

Reference(s) FM 11-50	COMBAT COMMUNICATIONS WITHIN THE DIVISION (HEAVY AND LIGHT)
FM 20-3	CAMOUFLAGE
FM 24-19	RADIO OPERATOR'S HANDBOOK
FM 24-35	COMMUNICATION-ELECTRONICS OPERATIONS INSTRUCTIONS (CEOI)
FM 24-35-1	SIGNAL SUPPLEMENTAL INSTRUCTIONS
FM 25-100	TRAINING THE FORCE
FM 3-4	NBC PROTECTION
FM 3-5	NBC DECONTAMINATION

Collective Task: 19-3-3105.34-0001 Process Captured Documents and Equipment

Reference(s) AR 380-20	THE ARMY COUNTERINTELLIGENCE PROGRAM
STANAG 2084	HANDLING AND REPORTING OF CAPTURED ENEMY EQUIPMENT AND DOCUMENTS
STP 34-97B14-SM-TG	SOLDIER'S MANUAL AND TRAINER'S GUIDE MOS 97B COUNTERINTELLIGENCE ASSISTANT/AGENT SKILL LEVEL 1/2/3/4

Collective Task: 19-3-3106.34-0001 Handle Enemy Prisoners of War

#### Reference(s)

AR 380-20	THE ARMY COUNTERINTELLIGENCE PROGRAM

AR 301-20 US ARIVIT COUNTERINTELLIGENCE ACTIVITE	AR 381-20	US ARMY COUNTERINTELLIGENCE ACTVITIES
--	-----------	---------------------------------------

- STP 34-97B14-SM-TG SOLDIER'S MANUAL AND TRAINER'S GUIDE MOS 97B COUNTERINTELLIGENCE ASSISTANT/AGENT SKILL LEVEL 1/2/3/4
- STP 34-97E1-SM SOLDIER'S MANUAL MOS 97E INTERROGATOR SKILL LEVEL 1
- STP 34-97E24-SM-TG SOLDIER'S MANUAL AND TRAINER'S GUIDE MOS 97E INTERROGATOR SKILL LEVELS 2/3/4

#### Collective Task: 44-3-C220.34-0001 Use Passive Air Defense Measures

Reference(s) FM 101-5-1	OPERATIONAL TERMS AND GRAPHICS
FM 20-3	CAMOUFLAGE
FM 44-30	VISUAL AIRCRAFT RECOGNITION
FM 44-8	COMBINED ARMS FOR AIR DEFENSE

# FM 55-30 ARMY MOTOR TRANSPORT UNITS AND OPERATIONS

Collective Task: 44-3-C221.34-0001 Take Active Combined Arms Air Defense Measures Against Hostile Aerial Platforms

Reference(s) FM 44-30	VISUAL AIRCRAFT RECOGNITION
FM 44-8	COMBINED ARMS FOR AIR DEFENSE

# **BOS: Perform CSS and Sustainment**

Collective Task: 08-2-0003.34-0001 Treat Casualties			
Reference(s) AR 350-41	TRAINING IN UNITS		
AR 600-8-1	ARMY CASUALTY OPERATIONS/ ASSISTANCE/ INSURANCE		
FM 21-11	FIRST AID FOR SOLDIERS		
FM 3-4	NBC PROTECTION		
FM 3-5	NBC DECONTAMINATION		
STP 21-1-SMCT	SOLDIER'S MANUAL OF COMMON TASKS (SMCT) SKILL LEVEL 1		
STP 21-24-SMCT	SOLDIER'S MANUAL OF COMMON TASKS (SMCT) SKILL LEVEL 2-4		
Collective Task: 08-2-C316.34-0001 Transport Casualties			
<b>Reference(s)</b> 051-E-0006	ENFORCE COMPANY COMPLIANCE WITH HOST-NATION, FEDERAL, STATE, AND LOCAL ENVIRONMENTAL LAWS AND REGULATIONS		
AR 385-10	THE ARMY SAFETY PROGRAM		
AR 600-8-1	ARMY CASUALTY OPERATIONS/ ASSISTANCE/ INSURANCE		
FM 100-5	OPERATIONS		
FM 12-6	PERSONNEL DOCTRINE		
FM 20-400	MILITARY ENVIRONMENTAL PROTECTION		
FM 21-11	FIRST AID FOR SOLDIERS		
FM 3-4	NBC PROTECTION		
FM 3-5	NBC DECONTAMINATION		
FM 57-38	PATHFINDER OPERATIONS		
FM 8-10	HEALTH SERVICE SUPPORT IN A THEATER OF OPERATIONS		
Collective Task: 08-2-R303.34-0001 Conduct Battlefield Stress Reduction and Prevention Procedures			

<b>Reference(s)</b> 158-M-1385	IMPLEMENT MEASURES TO REDUCE OPERATIONAL STRESS
DA PAM 600-63-10	STRESS MANAGEMENT MODULE FOR "FIT TO WIN" PROGRAM
FM 22-51	LEADERS' MANUAL FOR COMBAT STRESS CONTROL
FM 26-2	MANAGEMENT OF STRESS IN ARMY OPERATIONS
FM 3-4	NBC PROTECTION
FM 3-5	NBC DECONTAMINATION

Collective Task: 08-2-R315.34-0001 Perform Field Sanitation Functions

Reference(s) AR 385-10	THE ARMY SAFETY PROGRAM
AR 40-5	PREVENTIVE MEDICINE
FM 21-10	FIELD HYGIENE AND SANITATION
FM 21-10-1	UNIT FIELD SANITATION TEAM
FM 3-4	NBC PROTECTION
FM 3-5	NBC DECONTAMINATION

Collective Task: 10-2-C318.34-0001 Perform Unit Graves Registration (GRREG) Operations

Reference(s) FM 10-63	HANDLING OF DECEASED PERSONNEL IN THEATERS OF OPERATIONS
FM 10-63-1	GRAVES REGISTRATION HANDBOOK
FM 3-4	NBC PROTECTION
FM 3-5	NBC DECONTAMINATION

Collective Task: 10-2-C319.34-0001 Receive Airdrop Resupply

Collect	ive Task: 10-2-C320.34-0	001 Provide Company Supply Support
	FM 10-500-7	AIRDROP DERIGGING AND RECOVERY PROCEDURES
	FM 10-500-1	AIRDROP SUPPORT OPERATIONS IN A THEATER OF OPERATIONS
	FM 10-27	GENERAL SUPPLY IN THEATERS OF OPERATIONS
	<b>Reference(s)</b> FM 100-27	US ARMY/US AIR FORCE FOR JOINT AIRBORNE AND TACTICAL AIRLIFT OPERATIONS

AR 710-2	INVENTORY MANAGEMENT SUPPLY POLICY BELOW THE WHOLESALE LEVEL
DA PAM 710-2-1	USING UNIT SUPPLY SYSTEM (MANUAL PROCEDURES)

	FM 3-4	NBC PROTECTION		
	FM 34-35	ARMORED CAVALRY REGIMENT AND SEPERATE BRIGADE INTELLIGENCE AND ELECTRONIC WARFARE OPERATIONS		
	FM 3-5	NBC DECONTAMINATION		
Collec	tive Task: 12-2-C321.34-	0001 Maintain Company Strength		
	Reference(s) FM 101-5	STAFF ORGANIZATION AND OPERATIONS		
	FM 12-15	WARTIME CASUALTY REPORTING		
	FM 12-6	PERSONNEL DOCTRINE		
	TC 12-16	PAC NONCOMMISSIONED OFFICER'S GUIDE		
Collec	tive Task: 12-2-C338.34-	0001 Maintain Troop Morale and Combat Capability		
	Reference(s) FM 21-20	PHYSICAL FITNESS TRAINING		
	FM 22-9	SOLDIER PERFORMANCE IN CONTINUOUS OPERATIONS		
	FM 26-2	MANAGEMENT OF STRESS IN ARMY OPERATIONS		
Collective Task: 12-3-C215.34-0001 Combat Battlefield Stress				
	<b>Reference(s)</b> FM 22-9	SOLDIER PERFORMANCE IN CONTINUOUS OPERATIONS		
	FM 26-2 MANAGEMENT OF STRESS IN ARMY OPERATIONS			
Collec	tive Task: 12-3-C216.34-	0001 Maintain Platoon Strength		
	<b>Reference(s)</b> FM 12-15	WARTIME CASUALTY REPORTING		
		WARTIME CASUALTY REPORTING PERSONNEL DOCTRINE		
	FM 12-15			
	FM 12-15 FM 12-6	PERSONNEL DOCTRINE		
	FM 12-15 FM 12-6 FM 3-3	PERSONNEL DOCTRINE CHEMICAL AND BIOLOGICAL CONTAMINATION AVOIDANCE		
Collec	FM 12-15 FM 12-6 FM 3-3 FM 3-5	PERSONNEL DOCTRINE CHEMICAL AND BIOLOGICAL CONTAMINATION AVOIDANCE NBC DECONTAMINATION PAC NONCOMMISSIONED OFFICER'S GUIDE 0001 Conduct Company-Level Maintenance Operations [For Unit without a		
Collec	FM 12-15 FM 12-6 FM 3-3 FM 3-5 TC 12-16 tive Task: 43-2-C336.34-	PERSONNEL DOCTRINE CHEMICAL AND BIOLOGICAL CONTAMINATION AVOIDANCE NBC DECONTAMINATION PAC NONCOMMISSIONED OFFICER'S GUIDE 0001 Conduct Company-Level Maintenance Operations [For Unit without a		
Collec	FM 12-15 FM 12-6 FM 3-3 FM 3-5 TC 12-16 tive Task: 43-2-C336.34- Maintenance E Reference(s)	PERSONNEL DOCTRINE CHEMICAL AND BIOLOGICAL CONTAMINATION AVOIDANCE NBC DECONTAMINATION PAC NONCOMMISSIONED OFFICER'S GUIDE 0001 Conduct Company-Level Maintenance Operations [For Unit without a Element]		
Collec	FM 12-15 FM 12-6 FM 3-3 FM 3-5 TC 12-16 tive Task: 43-2-C336.34- Maintenance E Reference(s) AR 220-1	PERSONNEL DOCTRINE CHEMICAL AND BIOLOGICAL CONTAMINATION AVOIDANCE NBC DECONTAMINATION PAC NONCOMMISSIONED OFFICER'S GUIDE 0001 Conduct Company-Level Maintenance Operations [For Unit without a clement] UNIT STATUS REPORTING		

FM 3-4	NBC PROTECTION
FM 3-5	NBC DECONTAMINATION
FM 43-5	UNIT MAINTENANCE OPERATIONS
STP 21-24-SMCT	SOLDIER'S MANUAL OF COMMON TASKS (SMCT) SKILL LEVEL 2-4
STP 21-II-MQS	MILITARY QUALIFICATION STANDARDS (MQS) II MANUAL OF COMMON TASKS FOR LIEUTENANTS AND CAPTAINS

Collective Task: 55-2-C325.34-0001 Receive External Sling Load Resupply

<b>Reference(s)</b> 101-Y-0003		SUPERVISE SUPPLY OPERATIONS AT THE COMPANY LEVEL	
	DA PAM 710-2-1	USING	UNIT SUPPLY SYSTEM (MANUAL PROCEDURES)
	FM 10-15	BASIC [	DOCTRINE MANUAL FOR SUPPLY AND STORAGE
	FM 10-27	GENER	AL SUPPLY IN THEATERS OF OPERATIONS
	FM 10-27-4	ORGAN	IZATIONAL SUPPLY FOR UNIT LEADERS
	FM 10-60	SUBSIS OPERA	TANCE SUPPLY AND MANAGEMENT IN THEATERS OF TIONS
	SUPPLY UPDATE	UNIT SU	JPPLY UPDATE
	SUPPLY UPDATE SB 70	)8-48	UNIT SUPPLY UPDATE SB 708-48
	UPDATE 13	UNIT SU	JPPLY UPDATE
	UPDATE 2-14	UNIT SU	JPPLY UPDATE 2-14
Collecti	ve Task: 71-3-C231.34-0	001	Perform Risk Management Procedures
	<b>Reference(s)</b> 154-R-6667	SUPER'	VISE THE IMPLEMENTATION OF THE RISK MANAGEMENT

	PROCESS AT COMPANY LEVEL
AR 385-10	THE ARMY SAFETY PROGRAM
FM 100-14	RISK MANAGEMENT

# **BOS: Exercise Command and Control**

Collective Task: 11-2-C302.34-0001 Establish and Operate a Single Channel Voice Radio Net with Single Channel Ground and Airborne Radio System (SINCGARS) System Implementation Program (SIP)

Reference(s) FM 20-3	CAMOUFLAGE
FM 24-1	SIGNAL SUPPORT IN THE AIRLAND BATTLE
FM 24-18	TACTICAL SINGLE-CHANNEL RADIO COMMUNICATIONS TECHNIQUES

FM 24-33	COMMUNICATIONS TECHNIQUES: ELECTRONIC COUNTER-
	COUNTERMEASURES

- FM 24-35 COMMUNICATION-ELECTRONICS OPERATIONS INSTRUCTIONS (CEOI)
- FM 24-35-1 SIGNAL SUPPLEMENTAL INSTRUCTIONS
- FM 3-4 NBC PROTECTION
- FM 3-5 NBC DECONTAMINATION
- Collective Task: 11-3-1102.34-0001 Install/Operate/Maintain a Single Channel Ground and Airborne Radio System (SINCGARS) Frequency Hopping (FH) Net

Reference(s) FM 20-3	CAMOUFLAGE
FM 24-18	TACTICAL SINGLE-CHANNEL RADIO COMMUNICATIONS TECHNIQUES
FM 24-19	RADIO OPERATOR'S HANDBOOK
FM 24-33	COMMUNICATIONS TECHNIQUES: ELECTRONIC COUNTER- COUNTERMEASURES
FM 24-35	COMMUNICATION-ELECTRONICS OPERATIONS INSTRUCTIONS (CEOI)
FM 24-35-1	SIGNAL SUPPLEMENTAL INSTRUCTIONS
FM 3-4	NBC PROTECTION
FM 3-5	NBC DECONTAMINATION

Collective Task: 11-3-C302.34-0001 Establish and Operate a Single Channel Voice Radio Net

Reference(s) FM 24-1	SIGNAL SUPPORT IN THE AIRLAND BATTLE
FM 24-18	TACTICAL SINGLE-CHANNEL RADIO COMMUNICATIONS TECHNIQUES
FM 24-19	RADIO OPERATOR'S HANDBOOK
FM 24-33	COMMUNICATIONS TECHNIQUES: ELECTRONIC COUNTER- COUNTERMEASURES

Collective Task: 11-5-0102.34-0	0001 Install/Operate/Maintain a Single Channel Voice Radio Station (FM)
Reference(s) FM 20-3	CAMOUFLAGE
FM 24-18	TACTICAL SINGLE-CHANNEL RADIO COMMUNICATIONS TECHNIQUES
FM 24-19	RADIO OPERATOR'S HANDBOOK
FM 24-33	COMMUNICATIONS TECHNIQUES: ELECTRONIC COUNTER- COUNTERMEASURES

FM 24-35 COMMUNICATION-ELECTRONICS OPERATIONS INSTRUCTIONS (CEOI)

	FM 24-35-1	SIGNAL SUPPLEMENTAL INSTRUCTIONS
	FM 3-4	NBC PROTECTION
	FM 3-5	NBC DECONTAMINATION
Collect	tive Task: 17-2-3808.34-0	0002 Operate the Company Command Post
	Reference(s) FM 100-1	THE ARMY
	FM 100-34	Command and Control
	FM 100-34-1	Tactics, Techniques, and Procedures for Command Post Operations
	FM 100-5	OPERATIONS
	FM 34-35	ARMORED CAVALRY REGIMENT AND SEPERATE BRIGADE INTELLIGENCE AND ELECTRONIC WARFARE OPERATIONS
Collective Task: 55-2-C324.34-0001 Conduct a Convoy		0001 Conduct a Convoy
	<b>Reference(s)</b> FM 55-30	ARMY MOTOR TRANSPORT UNITS AND OPERATIONS
	FM 9-16	EXPLOSIVE ORDNANCE RECONNAISSANCE
Collect	tive Task: 71-3-C232.34-(	0001 Maintain Operations Security
	Reference(s) AR 380-5	DEPARTMENT OF THE ARMY INFORMATION SECURITY PROGRAM
	AR 530-1	OPERATIONS SECURITY
	FM 19-30	PHYSICAL SECURITY
	FM 20-3	CAMOUFLAGE
	FM 24-18	TACTICAL SINGLE-CHANNEL RADIO COMMUNICATIONS TECHNIQUES
	FM 34-60	COUNTERINTELLIGENCE
	FM 34-62	COUNTER SIGNAL INTELLIGENCE OPERATIONS
	TM 11-5810-256-OP-2	OPERATING PROCEDURES FOR COMMUNICATIONS SECURITY EQUIPMENT TSEC/KY-57 IN WHEEL VEHICLES
	TM 11-5810-256-OP-5	OPERATING PROCEDURES FOR COMMUNICATIONS SECURITY EQUIPMENT TSEC/KY-57 IN RETRANS
	Fiç	gure 2-3. Collective Task to Supporting References.

2-4. Individual Task to Collective Task Listing. This listing (Figure 2-4), identifies the relationship that exists between the Collective Tasks in this publication and the Individual Tasks that support them.

## 03-2-C310.34-0001Conduct a Chemical Survey

Individual Task(s)	
031-503-1013(SL1)	DECONTAMINATE YOURSELF AND INDIVIDUAL EQUIPMENT USING CHEMICAL DECONTAMINATING KITS
031-503-1015(SL1)	PROTECT YOURSELF FROM NBC INJURY/CONTAMINATION WITH THE APPROPRIATE MISSION-ORIENTED PROTECTIVE POSTURE (MOPP) GEAR
031-503-1035(SL1)	PROTECT YOURSELF FROM CHEMICAL/BIOLOGICAL CONTAMINATION USING YOUR ASSIGNED PROTECTIVE MASK
031-503-1037(SL1)	DETECT CHEMICAL AGENTS USING M8 OR M9 DETECTOR PAPER
071-326-0503(SL1)	Move Over, Through, or Around Obstacles (Except Minefields)

# Enlisted MOS: COM Skill Level: 2

Individual Task(s)	
031-503-1023(SL2)	PROTECT YOURSELF FROM NBC INJURY/CONTAMINATION WHEN
	CHANGING MISSION-ORIENTED PROTECTIVE POSTURE (MOPP) GEAR
031-503-2001(SL2)	IDENTIFY CHEMICAL AGENTS USING M256-SERIES CHEMICAL AGENT
	DETECTOR KIT
031-503-3002(SL2)	CONDUCT UNMASKING PROCEDURES
031-503-3004(SL2)	SUPERVISE THE CROSSING OF A CONTAMINATED AREA
031-503-3008(SL2)	IMPLEMENT MISSION-ORIENTED PROTECTIVE POSTURE
031-506-2061(SL2)	CONDUCT A MASK FIT TEST
850-001-2000(SL2)	Employ Accident Prevention Measures and Risk Mgt Process

#### Enlisted MOS: COM Skill Level: 3

Individual Task(s) 850-001-3001(SL3) Control Mission Safety Hazard

## Enlisted MOS: COM Skill Level: 4

Individual Task(s) 850-001-4001(SL4) Integrate Risk Mgt Into Platoon

# 03-2-C312.34-0001Conduct Thorough Decontamination Operations

# Enlisted MOS: COM Skill Level: 1

Individual Task(s)	
031-503-1013(SL1)	DECONTAMINATE YOURSELF AND INDIVIDUAL EQUIPMENT USING
	CHEMICAL DECONTAMINATING KITS
031-503-1015(SL1)	PROTECT YOURSELF FROM NBC INJURY/CONTAMINATION WITH THE
	APPROPRIATE MISSION-ORIENTED PROTECTIVE POSTURE (MOPP) GEAR
031-503-1019(SL1)	REACT TO CHEMICAL OR BIOLOGICAL HAZARD OR ATTACK
031-503-1035(SL1)	PROTECT YOURSELF FROM CHEMICAL/BIOLOGICAL CONTAMINATION
	USING YOUR ASSIGNED PROTECTIVE MASK
031-503-1036(SL1)	MAINTAIN YOUR ASSIGNED PROTECTIVE MASK
031-503-1037(SL1)	DETECT CHEMICAL AGENTS USING M8 OR M9 DETECTOR PAPER

Individual Task(s)	
031-503-1023(SL2)	PROTECT YOURSELF FROM NBC INJURY/CONTAMINATION WHEN CHANGING MISSION-ORIENTED PROTECTIVE POSTURE (MOPP) GEAR
031-503-2001(SL2)	IDENTIFY CHEMICAL AGENTS USING M256-SERIES CHEMICAL AGENT DETECTOR KIT
031-503-3002(SL2)	CONDUCT UNMASKING PROCEDURES
031-503-3010(SL2)	SUPERVISE EMPLOYMENT OF NUCLEAR, BIOLOGICAL, OR CHEMICAL MARKERS
031-506-1053(SL2)	REPORT NBC INFORMATION USING NBC 4 REPORT
850-001-2000(SL2)	Employ Accident Prevention Measures and Risk Mgt Process

Individual Task(s)	
850-001-3001(SL3)	Control Mission Safety Hazard

# Enlisted MOS: COM Skill Level: 4

Individual Task(s)	
850-001-4001(SL4)	Integrate Risk Mgt Into Platoon

# 03-3-C201.34-0001Prepare for Operations Under Nuclear, Biological, and Chemical Conditions

# Enlisted MOS: COM Skill Level: 1

Individual Task(s)	
031-503-1015(SL1)	PROTECT YOURSELF FROM NBC INJURY/CONTAMINATION WITH THE APPROPRIATE MISSION-ORIENTED PROTECTIVE POSTURE (MOPP) GEAR
031-503-1035(SL1)	PROTECT YOURSELF FROM CHEMICAL/BIOLOGICAL CONTAMINATION USING YOUR ASSIGNED PROTECTIVE MASK
031-503-1036(SL1)	MAINTAIN YOUR ASSIGNED PROTECTIVE MASK
031-503-1037(SL1)	DETECT CHEMICAL AGENTS USING M8 OR M9 DETECTOR PAPER

# Enlisted MOS: COM Skill Level: 2

Individual Task(s)	
031-503-1023(SL2)	PROTECT YOURSELF FROM NBC INJURY/CONTAMINATION WHEN
	CHANGING MISSION-ORIENTED PROTECTIVE POSTURE (MOPP) GEAR
031-503-3004(SL2)	SUPERVISE THE CROSSING OF A CONTAMINATED AREA
031-503-3008(SL2)	IMPLEMENT MISSION-ORIENTED PROTECTIVE POSTURE
031-503-3010(SL2)	SUPERVISE EMPLOYMENT OF NUCLEAR, BIOLOGICAL, OR CHEMICAL
	MARKERS
031-503-4002(SL2)	SUPERVISE UNIT PREPARATION FOR NBC ATTACK
850-001-2000(SL2)	Employ Accident Prevention Measures and Risk Mgt Process

# Enlisted MOS: COM Skill Level: 3

Individual Task(s)	
850-001-3001(SL3)	Control Mission Safety Hazard

Individual Task(s) 850-001-4001(SL4) Integrate Risk Mgt Into Platoon

# 03-3-C202.34-0001Prepare for a Chemical Attack

#### Enlisted MOS: COM Skill Level: 1

Individual Task(s)	
031-503-1015(SL1)	PROTECT YOURSELF FROM NBC INJURY/CONTAMINATION WITH THE
	APPROPRIATE MISSION-ORIENTED PROTECTIVE POSTURE (MOPP) GEAR
031-503-1019(SL1)	REACT TO CHEMICAL OR BIOLOGICAL HAZARD OR ATTACK
031-503-1035(SL1)	PROTECT YOURSELF FROM CHEMICAL/BIOLOGICAL CONTAMINATION
	USING YOUR ASSIGNED PROTECTIVE MASK
031-503-1037(SL1)	DETECT CHEMICAL AGENTS USING M8 OR M9 DETECTOR PAPER

# Enlisted MOS: COM Skill Level: 2

Individual Task(s)	
031-503-1023(SL2)	PROTECT YOURSELF FROM NBC INJURY/CONTAMINATION WHEN CHANGING MISSION-ORIENTED PROTECTIVE POSTURE (MOPP) GEAR
031-503-2001(SL2)	IDENTIFY CHEMICAL AGENTS USING M256-SERIES CHEMICAL AGENT DETECTOR KIT
031-503-3008(SL2)	IMPLEMENT MISSION-ORIENTED PROTECTIVE POSTURE
031-503-3010(SL2)	SUPERVISE EMPLOYMENT OF NUCLEAR, BIOLOGICAL, OR CHEMICAL MARKERS
031-503-4002(SL2)	SUPERVISE UNIT PREPARATION FOR NBC ATTACK
850-001-2000(SL2)	Employ Accident Prevention Measures and Risk Mgt Process

# Enlisted MOS: COM Skill Level: 3

Individual Task(s) 850-001-3001(SL3) Control Mission Safety Hazard

## Enlisted MOS: COM Skill Level: 4

Individual Task(s) 850-001-4001(SL4) Integrate Risk Mgt Into Platoon

# 03-3-C203.34-0001Respond to a Chemical Attack

Individual Task(s)	
031-503-1013(SL1)	DECONTAMINATE YOURSELF AND INDIVIDUAL EQUIPMENT USING
	CHEMICAL DECONTAMINATING KITS
031-503-1015(SL1)	PROTECT YOURSELF FROM NBC INJURY/CONTAMINATION WITH THE
	APPROPRIATE MISSION-ORIENTED PROTECTIVE POSTURE (MOPP) GEAR
031-503-1019(SL1)	REACT TO CHEMICAL OR BIOLOGICAL HAZARD OR ATTACK
031-503-1035(SL1)	PROTECT YOURSELF FROM CHEMICAL/BIOLOGICAL CONTAMINATION
	USING YOUR ASSIGNED PROTECTIVE MASK

031-503-1037(SL1)	DETECT CHEMICAL AGENTS USING M8 OR M9 DETECTOR PAPER
081-831-1000(SL1)	EVALUATE A CASUALTY
081-831-1044(SL1)	PERFORM FIRST AID FOR NERVE AGENT INJURY
081-831-1046(SL1)	TRANSPORT A CASUALTY

Individual Task(s)	
031-503-2001(SL2)	IDENTIFY CHEMICAL AGENTS USING M256-SERIES CHEMICAL AGENT DETECTOR KIT
031-503-3002(SL2)	CONDUCT UNMASKING PROCEDURES
031-503-3004(SL2)	SUPERVISE THE CROSSING OF A CONTAMINATED AREA
031-503-3005(SL2)	SUBMIT NBC 1 REPORT
031-503-3008(SL2)	IMPLEMENT MISSION-ORIENTED PROTECTIVE POSTURE
031-503-3010(SL2)	SUPERVISE EMPLOYMENT OF NUCLEAR, BIOLOGICAL, OR CHEMICAL MARKERS
081-831-0101(SL2)	REQUEST MEDICAL EVACUATION
081-831-1054(SL2)	EVACUATE CASUALTIES
805C-PAD-2060(SL2	Report Casualties
850-001-2000(SL2)	Employ Accident Prevention Measures and Risk Mgt Process

# Enlisted MOS: COM Skill Level: 3

Individual Task(s)	
850-001-3001(SL3)	Control Mission Safety Hazard

### Enlisted MOS: COM Skill Level: 4

Individual Task(s) 850-001-4001(SL4) Integrate Risk Mgt Into Platoon

# 03-3-C205.34-0001Prepare for a Friendly Nuclear Strike

#### Enlisted MOS: COM Skill Level: 1

Individual Task(s)	
031-503-1015(SL1)	PROTECT YOURSELF FROM NBC INJURY/CONTAMINATION WITH THE
	APPROPRIATE MISSION-ORIENTED PROTECTIVE POSTURE (MOPP) GEAR
031-503-1018(SL1)	REACT TO NUCLEAR HAZARD OR ATTACK

# Enlisted MOS: COM Skill Level: 2

PROTECT YOURSELF FROM NBC INJURY/CONTAMINATION WHEN
CHANGING MISSION-ORIENTED PROTECTIVE POSTURE (MOPP) GEAR
SUPERVISE EMPLOYMENT OF NUCLEAR, BIOLOGICAL, OR CHEMICAL
MARKERS
SUPERVISE UNIT PREPARATION FOR NBC ATTACK
Employ Accident Prevention Measures and Risk Mgt Process

Individual Task(s)	
031-503-3006	SUPERVISE RADIATION MONITORING
850-001-3001(SL3)	Control Mission Safety Hazard

Individual Task(s) 850-001-4001(SL4) Integrate Risk Mgt Into Platoon

#### 03-3-C206.34-0001Prepare for Nuclear Attack

# Enlisted MOS: COM Skill Level: 1

Individual Task(s)	
031-503-1015(SL1)	PROTECT YOURSELF FROM NBC INJURY/CONTAMINATION WITH THE APPROPRIATE MISSION-ORIENTED PROTECTIVE POSTURE (MOPP) GEAR
031-503-1018(SL1)	REACT TO NUCLEAR HAZARD OR ATTACK
071-326-0513(SL1)	Select Temporary Fighting Positions
081-831-1007(SL1)	PERFORM FIRST AID FOR BURNS

## Enlisted MOS: COM Skill Level: 2

PROTECT YOURSELF FROM NBC INJURY/CONTAMINATION WHEN
CHANGING MISSION-ORIENTED PROTECTIVE POSTURE (MOPP) GEAR
MEASURE RADIATION DOSE RATE AND TOTAL DOSE
SUBMIT NBC 1 REPORT
SUPERVISE EMPLOYMENT OF NUCLEAR, BIOLOGICAL, OR CHEMICAL MARKERS
SUPERVISE UNIT PREPARATION FOR NBC ATTACK
REPORT NBC INFORMATION USING NBC 4 REPORT
Employ Accident Prevention Measures and Risk Mgt Process

#### Enlisted MOS: COM Skill Level: 3

Individual Task(s) 850-001-3001(SL3) Control Mission Safety Hazard

# Enlisted MOS: COM Skill Level: 4

Individual Task(s) 850-001-4001(SL4) Integrate Risk Mgt Into Platoon

# 03-3-C208.34-0001Cross a Radiologically Contaminated Area

Individual Task(s)	
031-503-1015(SL1)	PROTECT YOURSELF FROM NBC INJURY/CONTAMINATION WITH THE
	APPROPRIATE MISSION-ORIENTED PROTECTIVE POSTURE (MOPP) GEAR
031-503-1018(SL1)	REACT TO NUCLEAR HAZARD OR ATTACK

071-326-0503(SL1)	Move Over, Through, or Around Obstacles (Except Minefields)
071-329-1006(SL1)	Navigate from One Point on the Ground to Another Point While Dismounted
071-329-1030(SL1)	Navigate from One Point on the Ground to Another Point While Mounted

Individual Task(s)	
031-503-1023(SL2)	PROTECT YOURSELF FROM NBC INJURY/CONTAMINATION WHEN
	CHANGING MISSION-ORIENTED PROTECTIVE POSTURE (MOPP) GEAR
031-503-2023(SL2)	MEASURE RADIATION DOSE RATE AND TOTAL DOSE
031-503-3004(SL2)	SUPERVISE THE CROSSING OF A CONTAMINATED AREA
031-503-3010(SL2)	SUPERVISE EMPLOYMENT OF NUCLEAR, BIOLOGICAL, OR CHEMICAL
	MARKERS
805C-PAD-2060(SL2	Report Casualties
850-001-2000(SL2)	Employ Accident Prevention Measures and Risk Mgt Process

# Enlisted MOS: COM Skill Level: 3

Individual Task(s) 850-001-3001(SL3) Control Mission Safety Hazard

#### Enlisted MOS: COM Skill Level: 4

Individual Task(s)	
850-001-4001(SL4)	Integrate Risk Mgt Into Platoon

# 03-3-C209.34-0001React to Smoke Operations

### Enlisted MOS: COM Skill Level: 1

Individual Task(s)	
071-326-0503(SL1)	Move Over, Through, or Around Obstacles (Except Minefields)
071-326-0510(SL1)	React to Indirect Fire While Dismounted
071-326-3002(SL1)	React to Indirect Fire While Mounted

# Enlisted MOS: COM Skill Level: 2

Individual Task(s)	
850-001-2000(SL2)	Employ Accident Prevention Measures and Risk Mgt Process

# Enlisted MOS: COM Skill Level: 3

Individual Task(s) 850-001-3001(SL3) Control Mission Safety Hazard

Individual Task(s)	
850-001-4001(SL4)	Integrate Risk Mgt Into Platoon

# 03-3-C222.34-0001Respond to the Residual Effects of a Nuclear Attack

## Enlisted MOS: COM Skill Level: 1

Individual Task(s)	
031-503-1015(SL1)	PROTECT YOURSELF FROM NBC INJURY/CONTAMINATION WITH THE
	APPROPRIATE MISSION-ORIENTED PROTECTIVE POSTURE (MOPP) GEAR
031-503-1018(SL1)	REACT TO NUCLEAR HAZARD OR ATTACK
081-831-1005(SL1)	PERFORM FIRST AID TO PREVENT OR CONTROL SHOCK
081-831-1007(SL1)	PERFORM FIRST AID FOR BURNS

## Enlisted MOS: COM Skill Level: 2

Individual Task(s)	
031-503-2023(SL2)	MEASURE RADIATION DOSE RATE AND TOTAL DOSE
031-503-4002(SL2)	SUPERVISE UNIT PREPARATION FOR NBC ATTACK
031-506-1053(SL2)	REPORT NBC INFORMATION USING NBC 4 REPORT
805C-PAD-2060(SL2	Report Casualties
805C-PAD-2461(SL2	Maintain Accountability of Personnel (Status Report)
850-001-2000(SL2)	Employ Accident Prevention Measures and Risk Mgt Process

## Enlisted MOS: COM Skill Level: 3

Individual Task(s)	
031-503-3006	SUPERVISE RADIATION MONITORING
850-001-3001(SL3)	Control Mission Safety Hazard

#### Enlisted MOS: COM Skill Level: 4

Individual Task(s)	
031-503-4003	CONTROL UNIT RADIATION EXPOSURE
850-001-4001(SL4)	Integrate Risk Mgt Into Platoon

# 03-3-C223.34-0001Respond to the Initial Effects of a Nuclear Attack

Individual Task(s)	
031-503-1013(SL1)	DECONTAMINATE YOURSELF AND INDIVIDUAL EQUIPMENT USING CHEMICAL DECONTAMINATING KITS
031-503-1015(SL1)	PROTECT YOURSELF FROM NBC INJURY/CONTAMINATION WITH THE APPROPRIATE MISSION-ORIENTED PROTECTIVE POSTURE (MOPP) GEAR
031-503-1018(SL1)	REACT TO NUCLEAR HAZARD OR ATTACK
081-831-1000(SL1)	EVALUATE A CASUALTY
081-831-1005(SL1)	PERFORM FIRST AID TO PREVENT OR CONTROL SHOCK
081-831-1007(SL1)	PERFORM FIRST AID FOR BURNS
081-831-1016PUT ON A	FIELD OR PRESSURE DRESSING
081-831-1017PUT ON A	TOURNIQUET
081-831-1025(SL1)	PERFORM FIRST AID FOR AN OPEN ABDOMINAL WOUND
081-831-1033(SL1)	PERFORM FIRST AID FOR AN OPEN HEAD WOUND
081-831-1034(SL1)	PERFORM FIRST AID FOR A SUSPECTED FRACTURE
081-831-1042(SL1)	PERFORM MOUTH-TO-MOUTH RESUSCITATION

# 081-831-1046(SL1) TRANSPORT A CASUALTY

# Enlisted MOS: COM Skill Level: 2

Individual Task(s)         031-503-1023(SL2)         PROTECT YOURSELF FROM NBC INJURY/CONTAMINATION WHEN         CHANGING MISSION OPENTED PROTECTIVE POSTURE (MORP) OF	D
CHANGING MISSION-ORIENTED PROTECTIVE POSTURE (MOPP) GEA 031-503-2023(SL2) MEASURE RADIATION DOSE RATE AND TOTAL DOSE	٩K
031-503-3005(SL2) SUBMIT NBC 1 REPORT	
031-503-3008(SL2) IMPLEMENT MISSION-ORIENTED PROTECTIVE POSTURE	
031-503-3010(SL2) SUPERVISE EMPLOYMENT OF NUCLEAR, BIOLOGICAL, OR CHEMIC MARKERS	AL
031-503-4002(SL2) SUPERVISE UNIT PREPARATION FOR NBC ATTACK	
081-831-0101(SL2) REQUEST MEDICAL EVACUATION	
081-831-1054(SL2) EVACUATE CASUALTIES	
091-CLT-4029(SL2) Supervise Preventive Maintenance Checks and Services (PMCS)	
101-92Y-0006(SL2) Inspect equipment for accountability, cleanliness, and serviceability	
805C-PAD-2060(SL2 Report Casualties	
805C-PAD-2461(SL2 Maintain Accountability of Personnel (Status Report)	
850-001-2000(SL2) Employ Accident Prevention Measures and Risk Mgt Process	

# Enlisted MOS: COM Skill Level: 3

Individual Task(s)	
031-503-3006	SUPERVISE RADIATION MONITORING
850-001-3001(SL3)	Control Mission Safety Hazard

# Enlisted MOS: COM Skill Level: 4

Individual Task(s)	
031-503-4003	CONTROL UNIT RADIATION EXPOSURE
091-CLT-3009(SL4)	Supervise Maintenance Operations
850-001-4001(SL4)	Integrate Risk Mgt Into Platoon

## 03-3-C224.34-0001Conduct Operational Decontamination

Individual Task(s)	
031-503-1013(SL1)	DECONTAMINATE YOURSELF AND INDIVIDUAL EQUIPMENT USING CHEMICAL DECONTAMINATING KITS
031-503-1015(SL1)	PROTECT YOURSELF FROM NBC INJURY/CONTAMINATION WITH THE APPROPRIATE MISSION-ORIENTED PROTECTIVE POSTURE (MOPP) GEAR
031-503-1024REPLACE	E CANISTER ON YOUR M40-SERIES PROTECTIVE MASK
031-503-1034DECONT	AMINATE YOUR INDIVIDUAL EQUIPMENT USING THE M295 INDIVIDUAL
	EQUIPMENT DECONTAMINATION KIT (IEDK)
031-503-1035(SL1)	PROTECT YOURSELF FROM CHEMICAL/BIOLOGICAL CONTAMINATION
	USING YOUR ASSIGNED PROTECTIVE MASK
031-503-1036(SL1)	MAINTAIN YOUR ASSIGNED PROTECTIVE MASK
031-503-1037(SL1)	DETECT CHEMICAL AGENTS USING M8 OR M9 DETECTOR PAPER
071-329-1000IDENTIFY	Y TOPOGRAPHIC SYMBOLS ON A MILITARY MAP
071-329-1001IDENTIFY	Y TERRAIN FEATURES ON A MAP

071-329-1008MEASURE DISTANCE ON A MAP

081-831-1044(SL1) PERFORM FIRST AID FOR NERVE AGENT INJURY

113-571-1022PERFORM VOICE COMMUNICATIONS

113-600-2001(SL1) Communicate Via a Tactical Telephone

113-637-2001(SL1) Communicate via a Tactical Radio

# Enlisted MOS: COM Skill Level: 2

PROTECT YOURSELF FROM NBC INJURY/CONTAMINATION WHEN CHANGING MISSION-ORIENTED PROTECTIVE POSTURE (MOPP) GEAR
IDENTIFY CHEMICAL AGENTS USING M256-SERIES CHEMICAL AGENT DETECTOR KIT
CONDUCT UNMASKING PROCEDURES
IMPLEMENT MISSION-ORIENTED PROTECTIVE POSTURE
SUPERVISE EMPLOYMENT OF NUCLEAR, BIOLOGICAL, OR CHEMICAL MARKERS
REPORT NBC INFORMATION USING NBC 4 REPORT
NE THE ELEVATION OF A POINT ON THE GROUND USING A MAP
Supervise Preventive Maintenance Checks and Services (PMCS)
Inspect equipment for accountability, cleanliness, and serviceability
UTOMATED SIGNAL OPERATION INSTRUCTION (SOI)
Employ Accident Prevention Measures and Risk Mgt Process

#### Enlisted MOS: COM Skill Level: 3

Individual Task(s)031-503-3006SUPERVISE RADIATION MONITORING031-507-3003SUPERVISE HASTY DECONTAMINATION850-001-3001(SL3)Control Mission Safety Hazard

### Enlisted MOS: COM Skill Level: 4

Individual Task(s)	
091-CLT-3009(SL4)	Supervise Maintenance Operations
850-001-4001(SL4)	Integrate Risk Mgt Into Platoon

#### 03-3-C225.34-0001Conduct Chemical Reconnaissance

Individual Task(s)	
031-503-1013(SL1)	DECONTAMINATE YOURSELF AND INDIVIDUAL EQUIPMENT USING CHEMICAL DECONTAMINATING KITS
031-503-1015(SL1)	PROTECT YOURSELF FROM NBC INJURY/CONTAMINATION WITH THE APPROPRIATE MISSION-ORIENTED PROTECTIVE POSTURE (MOPP) GEAR
031-503-1019(SL1)	REACT TO CHEMICAL OR BIOLOGICAL HAZARD OR ATTACK
031-503-1035(SL1)	PROTECT YOURSELF FROM CHEMICAL/BIOLOGICAL CONTAMINATION USING YOUR ASSIGNED PROTECTIVE MASK
031-503-1036(SL1)	MAINTAIN YOUR ASSIGNED PROTECTIVE MASK
031-503-1037(SL1)	DETECT CHEMICAL AGENTS USING M8 OR M9 DETECTOR PAPER
071-326-0503(SL1)	Move Over, Through, or Around Obstacles (Except Minefields)

Individual Task(s)	
031-503-1023(SL2)	PROTECT YOURSELF FROM NBC INJURY/CONTAMINATION WHEN
	CHANGING MISSION-ORIENTED PROTECTIVE POSTURE (MOPP) GEAR
031-503-2001(SL2)	IDENTIFY CHEMICAL AGENTS USING M256-SERIES CHEMICAL AGENT
	DETECTOR KIT
031-503-3002(SL2)	CONDUCT UNMASKING PROCEDURES
031-503-3004(SL2)	SUPERVISE THE CROSSING OF A CONTAMINATED AREA
031-503-3008(SL2)	IMPLEMENT MISSION-ORIENTED PROTECTIVE POSTURE
031-503-3010(SL2)	SUPERVISE EMPLOYMENT OF NUCLEAR, BIOLOGICAL, OR CHEMICAL
	MARKERS
031-506-1053(SL2)	REPORT NBC INFORMATION USING NBC 4 REPORT
850-001-2000(SL2)	Employ Accident Prevention Measures and Risk Mgt Process

# Enlisted MOS: COM Skill Level: 3

Individual Task(s)	
850-001-3001(SL3)	Control Mission Safety Hazard

# Enlisted MOS: COM Skill Level: 4

Individual Task(s)	
850-001-4001(SL4)	Integrate Risk Mgt Into Platoon

# 03-3-C226.34-0001Cross a Chemically Contaminated Area

# Enlisted MOS: COM Skill Level: 1

Individual Task(s)	
031-503-1013(SL1)	DECONTAMINATE YOURSELF AND INDIVIDUAL EQUIPMENT USING CHEMICAL DECONTAMINATING KITS
031-503-1015(SL1)	PROTECT YOURSELF FROM NBC INJURY/CONTAMINATION WITH THE APPROPRIATE MISSION-ORIENTED PROTECTIVE POSTURE (MOPP) GEAR
031-503-1019(SL1)	REACT TO CHEMICAL OR BIOLOGICAL HAZARD OR ATTACK
031-503-1035(SL1)	PROTECT YOURSELF FROM CHEMICAL/BIOLOGICAL CONTAMINATION USING YOUR ASSIGNED PROTECTIVE MASK
031-503-1036(SL1)	MAINTAIN YOUR ASSIGNED PROTECTIVE MASK
031-503-1037(SL1)	DETECT CHEMICAL AGENTS USING M8 OR M9 DETECTOR PAPER
071-326-0503(SL1)	Move Over, Through, or Around Obstacles (Except Minefields)
071-329-1006(SL1)	Navigate from One Point on the Ground to Another Point While Dismounted
071-329-1030(SL1)	Navigate from One Point on the Ground to Another Point While Mounted
081-831-1000(SL1)	EVALUATE A CASUALTY
081-831-1044(SL1)	PERFORM FIRST AID FOR NERVE AGENT INJURY

PROTECT YOURSELF FROM NBC INJURY/CONTAMINATION WHEN
CHANGING MISSION-ORIENTED PROTECTIVE POSTURE (MOPP) GEAR

031-503-2001(SL2)	IDENTIFY CHEMICAL AGENTS USING M256-SERIES CHEMICAL AGENT DETECTOR KIT
031-503-3002(SL2)	CONDUCT UNMASKING PROCEDURES
031-503-3004(SL2)	SUPERVISE THE CROSSING OF A CONTAMINATED AREA
031-503-3008(SL2)	IMPLEMENT MISSION-ORIENTED PROTECTIVE POSTURE
031-503-3010(SL2)	SUPERVISE EMPLOYMENT OF NUCLEAR, BIOLOGICAL, OR CHEMICAL MARKERS
031-506-1053(SL2)	REPORT NBC INFORMATION USING NBC 4 REPORT
081-831-1054(SL2)	EVACUATE CASUALTIES
805C-PAD-2060(SL2	Report Casualties
850-001-2000(SL2)	Employ Accident Prevention Measures and Risk Mgt Process

Individual Task(s)	
031-503-3004	SUPERVISE THE CROSSING OF A CONTAMINATED AREA
850-001-3001(SL3)	Control Mission Safety Hazard

## Enlisted MOS: COM Skill Level: 4

Individual Task(s)	
850-001-4001(SL4)	Integrate Risk Mgt Into Platoon

## Officer MOS: COM Skill Level: Pre-Commissioned

Individual Task(s)	
04-3303.01-0034	Navigate Using a Map and Compass

## 05-2-C301.34-0001Camouflage Vehicles and Equipment

#### Enlisted MOS: COM Skill Level: 1

Individual Task(s)	
052-191-1361(SL1)	CAMOUFLAGE YOURSELF AND YOUR INDIVIDUAL EQUIPMENT
052-191-1362(SL1)	CAMOUFLAGE EQUIPMENT
071-331-0815(SL1)	Practice Noise, Light, and Litter Discipline
301-371-1050(SL1)	IMPLEMENT OPERATIONS SECURITY (OPSEC) MEASURES

### Enlisted MOS: COM Skill Level: 2

Individual Task(s)	
850-001-2000(SL2)	Employ Accident Prevention Measures and Risk Mgt Process

# Enlisted MOS: COM Skill Level: 3

Individual Task(s) 850-001-3001(SL3) Control Mission Safety Hazard

### Enlisted MOS: COM Skill Level: 4

Individual Task(s)

850-001-4001(SL4) Integrate Risk Mgt Into Platoon

## 05-3-0210.34-0001 Disable Critical Equipment/Material

# Enlisted MOS: COM Skill Level: 1

Individual Task(s)	
301-371-1050(SL1)	IMPLEMENT OPERATIONS SECURITY (OPSEC) MEASURES
301-371-1052(SL1)	PROTECT CLASSIFIED INFORMATION AND MATERIAL

# Enlisted MOS: COM Skill Level: 2

Individual Task(s)	
850-001-2000(SL2)	Employ Accident Prevention Measures and Risk Mgt Process

# Enlisted MOS: COM Skill Level: 3

Individual Task(s)	
805C-PAD-3591(SL3	Protect Classified Information and Materials
850-001-3001(SL3)	Control Mission Safety Hazard

# Enlisted MOS: COM Skill Level: 4

Individual Task(s)	
850-001-4001(SL4)	Integrate Risk Mgt Into Platoon

## 05-3-0301.34-0001 Construct Wire Entanglements

# Enlisted MOS: COM Skill Level: 2

Individual Task(s) 850-001-2000(SL2) Employ Accident Prevention Measures and Risk Mgt Process

#### Enlisted MOS: COM Skill Level: 3

Individual Task(s)	
052-195-3066(SL3)	DIRECT CONSTRUCTION OF NONEXPLOSIVE OBSTACLES
850-001-3001(SL3)	Control Mission Safety Hazard

# Enlisted MOS: COM Skill Level: 4

Individual Task(s)	
159-200-2020(SL4)	Integrate threat capabilities into mission planning.
850-001-4001(SL4)	Integrate Risk Mgt Into Platoon

## Officer MOS: COM Skill Level: Pre-Commissioned

Individual Task(s)	
01-1940.00-1001	Supervise Construction of Obstacles

# 05-3-C230.34-0001Construct a Protective Obstacle

# Enlisted MOS: COM Skill Level: 1

Individual Task(s)	
071-008-0007(SL1)	Engage Targets with an M16A1 or M16A2 Rifle Using an AN/PAS-13 Series Thermal Sight
071-010-0006(SL1)	Engage Targets with an M249 Machine Gun
071-315-2308(SL1)	Engage Targets with an M16A1 or M16A2 Rifle Using a Night Vision Sight AN/PVS-4
071-325-4425(SL1)	Employ an M18A1 Claymore Mine
071-326-5703(SL1)	Construct Individual Fighting Positions
071-331-0804(SL1)	Perform Surveillance Without the Aid of Electronic Devices
071-331-0852CLEAR A FIELD OF FIRE	
071-710-0006(SL1)	Plan Use of Night Vision Devices

#### Enlisted MOS: COM Skill Level: 2

Individual Task(s)	
071-326-5704(SL2)	Supervise Construction of a Fighting Position
071-326-5705(SL2)	Establish an Observation Post
071-430-0002(SL2)	Conduct a Defense by a Squad
850-001-2000(SL2)	Employ Accident Prevention Measures and Risk Mgt Process

## Enlisted MOS: COM Skill Level: 3

DIRECT CONSTRUCTION OF NONEXPLOSIVE OBSTACLES
Control Organic Fires
Control Mission Safety Hazard

# Enlisted MOS: COM Skill Level: 4

Individual Task(s)	
071-430-0006(SL4)	Conduct a Defense by a Platoon
159-200-2020(SL4)	Integrate threat capabilities into mission planning.
850-001-4001(SL4)	Integrate Risk Mgt Into Platoon

# Officer MOS: COM Skill Level: Pre-Commissioned

Individual Task(s)	
01-1940.00-1001	Supervise Construction of Obstacles

## 05-5-0302.34-0001 Prepare Crew Served Weapons Fighting Positions

Individual Task(s)	
052-191-1361(SL1)	CAMOUFLAGE YOURSELF AND YOUR INDIVIDUAL EQUIPMENT
071-022-0015(SL1)	Prepare a Range Card for a Caliber .50 M2 Machine Gun
071-312-3007(SL1)	Prepare a Range Card for an M60 Machine Gun

071-312-4032(SL1) Prepare a Range Card for an M249 Machine Gun 071-331-0852CLEAR A FIELD OF FIRE

## Enlisted MOS: COM Skill Level: 2

Individual Task(s)	
071-326-5704(SL2)	Supervise Construction of a Fighting Position
071-430-0002(SL2)	Conduct a Defense by a Squad
850-001-2000(SL2)	Employ Accident Prevention Measures and Risk Mgt Process

# Enlisted MOS: COM Skill Level: 3

Individual Task(s)	
850-001-3001(SL3)	Control Mission Safety Hazard

## Enlisted MOS: COM Skill Level: 4

Individual Task(s)	
071-430-0006(SL4)	Conduct a Defense by a Platoon
159-200-2020(SL4)	Integrate threat capabilities into mission planning.
850-001-4001(SL4)	Integrate Risk Mgt Into Platoon

# 07-2-C314.34-0001Establish Company Defensive Position

Individual Task(s)	
071-008-0007(SL1)	Engage Targets with an M16A1 or M16A2 Rifle Using an AN/PAS-13 Series Thermal Sight
071-010-0006(SL1)	Engage Targets with an M249 Machine Gun
071-022-0015(SL1)	Prepare a Range Card for a Caliber .50 M2 Machine Gun
071-100-0003(SL1)	Engage Targets with an M4 or M4A1 Carbine
071-311-2130(SL1)	Engage Targets with an M203 Grenade Launcher
071-312-3007(SL1)	Prepare a Range Card for an M60 Machine Gun
071-312-3031(SL1)	Engage Targets with an M60 Machine Gun
071-312-4032(SL1)	Prepare a Range Card for an M249 Machine Gun
071-315-2308(SL1)	Engage Targets with an M16A1 or M16A2 Rifle Using a Night Vision Sight AN/PVS-4
071-325-4407(SL1)	Employ Hand Grenades
071-325-4425(SL1)	Employ an M18A1 Claymore Mine
071-326-0510(SL1)	React to Indirect Fire While Dismounted
071-326-3002(SL1)	React to Indirect Fire While Mounted
071-326-5703(SL1)	Construct Individual Fighting Positions
071-331-0804(SL1)	Perform Surveillance Without the Aid of Electronic Devices
071-331-0815(SL1)	Practice Noise, Light, and Litter Discipline
071-710-0006(SL1)	Plan Use of Night Vision Devices
081-831-1000(SL1)	EVALUATE A CASUALTY
081-831-1005(SL1)	PERFORM FIRST AID TO PREVENT OR CONTROL SHOCK
081-831-1025(SL1)	PERFORM FIRST AID FOR AN OPEN ABDOMINAL WOUND
081-831-1026(SL1)	PERFORM FIRST AID FOR AN OPEN CHEST WOUND
081-831-1032(SL1)	PERFORM FIRST AID FOR BLEEDING OF AN EXTREMITY
081-831-1033(SL1)	PERFORM FIRST AID FOR AN OPEN HEAD WOUND

081-831-1034(SL1)	PERFORM FIRST AID FOR A SUSPECTED FRACTURE
081-831-1042(SL1)	PERFORM MOUTH-TO-MOUTH RESUSCITATION
081-831-1046(SL1)	TRANSPORT A CASUALTY

Individual Task(s)	
061-283-6003(SL2)	ADJUST INDIRECT FIRE
071-326-5704(SL2)	Supervise Construction of a Fighting Position
071-326-5705(SL2)	Establish an Observation Post
071-430-0002(SL2)	Conduct a Defense by a Squad
081-831-0101(SL2)	REQUEST MEDICAL EVACUATION
081-831-1054(SL2)	EVACUATE CASUALTIES
441-091-2000(SL2)	Defend Against Air Attack (Active)
805C-PAD-2060(SL2	Report Casualties
805C-PAD-2461(SL2	Maintain Accountability of Personnel (Status Report)
850-001-2000(SL2)	Employ Accident Prevention Measures and Risk Mgt Process

# Enlisted MOS: COM Skill Level: 3

Individual Task(s)	
052-195-3066(SL3)	DIRECT CONSTRUCTION OF NONEXPLOSIVE OBSTACLES
071-410-0019(SL3)	Control Organic Fires
071-430-0003(SL3)	Consolidate a Squad Following Enemy Contact While in the Defense
071-430-0004(SL3)	Reorganize a Squad Following Enemy Contact While in the Defense
101-92Y-0002(SL3)	Plan Tactical Re-Supply Operations
441-091-3000(SL3)	Supervise the Implementation of Air Defense Measures
850-001-3001(SL3)	Control Mission Safety Hazard

# Enlisted MOS: COM Skill Level: 4

Individual Task(s) 071-326-5775(SL4) 071-430-0006(SL4)	Coordinate with an Adjacent Platoon Conduct a Defense by a Platoon
071-430-0007(SL4)	Consolidate a Platoon Following Enemy Contact While in the Defense
071-430-0008(SL4)	Reorganize a Platoon Following Enemy Contact While in the Defense
159-200-2020(SL4)	Integrate threat capabilities into mission planning.
191-379-5402(SL4)	PREPARE A PATROL DISTRIBUTION PLAN
191-380-0109(SL4)	PLAN PATROL ACTIVITIES
850-001-4001(SL4)	Integrate Risk Mgt Into Platoon

# Officer MOS: COM Skill Level: Pre-Commissioned

Individual Task(s)	
01-3301.02-0011	Defend a Company Position
04-3302.01-0003	Conduct a Reconnaissance
04-3306.01-0008	Analyze Terrain

# 07-3-C211.34-0001Move Tactically

Individual Task(s)	
071-326-0502(SL1)	Move Under Direct Fire
071-326-0503(SL1)	Move Over, Through, or Around Obstacles (Except Minefields)
071-326-0510(SL1)	React to Indirect Fire While Dismounted
071-326-3002(SL1)	React to Indirect Fire While Mounted
071-329-1006(SL1)	Navigate from One Point on the Ground to Another Point While Dismounted
071-329-1030(SL1)	Navigate from One Point on the Ground to Another Point While Mounted

Individual Task(s)	
071-326-0515	SELECT A MOVEMENT ROUTE USING A MAP
850-001-2000(SL2)	Employ Accident Prevention Measures and Risk Mgt Process

### Enlisted MOS: COM Skill Level: 3

Individual Task(s)	
850-001-3001(SL3)	Control Mission Safety Hazard

## Enlisted MOS: COM Skill Level: 4

Individual Task(s)	
071-326-5630	CONDUCT MOVEMENT TECHNIQUES BY A PLATOON
191-380-0109(SL4)	PLAN PATROL ACTIVITIES
850-001-4001(SL4)	Integrate Risk Mgt Into Platoon

# Officer MOS: COM Skill Level: Pre-Commissioned

Individual Task(s) 04-3306.01-0001 Control Movement Techniques

# 07-3-C212.34-0001Defend Unit Position

Individual Task(s)	
071-008-0007(SL1)	Engage Targets with an M16A1 or M16A2 Rifle Using an AN/PAS-13 Series Thermal Sight
071-010-0006(SL1)	Engage Targets with an M249 Machine Gun
071-022-0015(SL1)	Prepare a Range Card for a Caliber .50 M2 Machine Gun
071-100-0003(SL1)	Engage Targets with an M4 or M4A1 Carbine
071-311-2130(SL1)	Engage Targets with an M203 Grenade Launcher
071-312-4032(SL1)	Prepare a Range Card for an M249 Machine Gun
071-313-3454(SL1)	Engage Targets with a Caliber .50 M2 Machine Gun
071-315-2308(SL1)	Engage Targets with an M16A1 or M16A2 Rifle Using a Night Vision Sight AN/PVS-4
071-325-4407(SL1)	Employ Hand Grenades
071-325-4425(SL1)	Employ an M18A1 Claymore Mine
071-326-0510(SL1)	React to Indirect Fire While Dismounted
071-326-0511(SL1)	React to Flares
071-326-3002(SL1)	React to Indirect Fire While Mounted

071-326-5703(SL1)	Construct Individual Fighting Positions
071-410-0002(SL1)	React to Direct Fire While Mounted

Individual Task(s) 061-283-6003(SL2) 071-326-5502(SL2) 071-326-5505(SL2) 071-326-5704(SL2) 071-326-5705(SL2) 071-430-0002(SL2)	ADJUST INDIRECT FIRE Issue a Fragmentary Order Issue an Oral Operation Order Supervise Construction of a Fighting Position Establish an Observation Post Conduct a Defense by a Squad Baport Cocyultica
( )	
805C-PAD-2060(SL2	Report Casualties
850-001-2000(SL2)	Employ Accident Prevention Measures and Risk Mgt Process

#### Enlisted MOS: COM Skill Level: 3

Individual Task(s)	
071-430-0003(SL3)	Consolidate a Squad Following Enemy Contact While in the Defense
071-430-0004(SL3)	Reorganize a Squad Following Enemy Contact While in the Defense
850-001-3001(SL3)	Control Mission Safety Hazard

# Enlisted MOS: COM Skill Level: 4

Individual Task(s)	
071-326-5775(SL4)	Coordinate with an Adjacent Platoon
071-430-0006(SL4)	Conduct a Defense by a Platoon
071-430-0007(SL4)	Consolidate a Platoon Following Enemy Contact While in the Defense
071-430-0008(SL4)	Reorganize a Platoon Following Enemy Contact While in the Defense
850-001-4001(SL4)	Integrate Risk Mgt Into Platoon

#### 07-3-C219.34-0001Establish Unit Defense

#### Enlisted MOS: COM Skill Level: 1

Individual Task(s)	
052-191-1361(SL1)	CAMOUFLAGE YOURSELF AND YOUR INDIVIDUAL EQUIPMENT
052-191-1362(SL1)	CAMOUFLAGE EQUIPMENT
071-022-0015(SL1)	Prepare a Range Card for a Caliber .50 M2 Machine Gun
071-030-0002(SL1)	Prepare a Range Card for an MK19 Machine Gun
071-312-4032(SL1)	Prepare a Range Card for an M249 Machine Gun
071-325-4407(SL1)	Employ Hand Grenades
071-325-4425(SL1)	Employ an M18A1 Claymore Mine
071-326-0513(SL1)	Select Temporary Fighting Positions
071-326-5703(SL1)	Construct Individual Fighting Positions
071-331-0804(SL1)	Perform Surveillance Without the Aid of Electronic Devices
071-710-0006(SL1)	Plan Use of Night Vision Devices
113-600-2001(SL1)	Communicate Via a Tactical Telephone

Individual Task(s)	
061-283-6003(SL2)	ADJUST INDIRECT FIRE
071-326-5704(SL2)	Supervise Construction of a Fighting Position
071-326-5705(SL2)	Establish an Observation Post
071-430-0002(SL2)	Conduct a Defense by a Squad
850-001-2000(SL2)	Employ Accident Prevention Measures and Risk Mgt Process

Individual Task(s)	
052-195-3066(SL3)	DIRECT CONSTRUCTION OF NONEXPLOSIVE OBSTACLES
071-720-0015(SL3)	Conduct an Area Reconnaissance by a Platoon
850-001-3001(SL3)	Control Mission Safety Hazard

# Enlisted MOS: COM Skill Level: 4

Individual Task(s)	
071-326-5775(SL4)	Coordinate with an Adjacent Platoon
071-430-0006(SL4)	Conduct a Defense by a Platoon
159-200-2020(SL4)	Integrate threat capabilities into mission planning.
191-380-0109(SL4)	PLAN PATROL ACTIVITIES
850-001-4001(SL4)	Integrate Risk Mgt Into Platoon

## 07-3-C227.34-0001Perform a Tactical Road March

#### Enlisted MOS: COM Skill Level: 1

Individual Task(s)	
071-326-0510(SL1)	React to Indirect Fire While Dismounted
071-326-3002(SL1)	React to Indirect Fire While Mounted
071-329-1006(SL1)	Navigate from One Point on the Ground to Another Point While Dismounted
071-329-1030(SL1)	Navigate from One Point on the Ground to Another Point While Mounted
113-637-2001(SL1)	Communicate via a Tactical Radio
551-88M-0005(SL1)	Operate a Vehicle in a Convoy

#### Enlisted MOS: COM Skill Level: 2

Individual Task(s)	
071-326-0608(SL2)	Use Visual Signaling Techniques
071-329-1019(SL2)	Use a Map Overlay
191-379-4407(SL2)	PLAN CONVOY SECURITY OPERATIONS
850-001-2000(SL2)	Employ Accident Prevention Measures and Risk Mgt Process

Individual Task(s)	
071-326-3013(SL3)	CONDUCT A TACTICAL ROAD MARCH
071-326-5805(SL3)	Conduct a Route Reconnaissance Mission
551-88M-0001(SL3)	Lead a Convoy Serial/March Unit
850-001-3001(SL3)	Control Mission Safety Hazard

Individual Task(s) 850-001-4001(SL4) Integrate Risk Mgt Into Platoon

## 07-3-C228.34-0001Occupy Assembly Area

# Enlisted MOS: COM Skill Level: 1

Individual Task(s)	
052-191-1361(SL1)	CAMOUFLAGE YOURSELF AND YOUR INDIVIDUAL EQUIPMENT
052-191-1362(SL1)	CAMOUFLAGE EQUIPMENT
052-192-1135(SL1)	LOCATE MINES BY PROBING
071-022-0015(SL1)	Prepare a Range Card for a Caliber .50 M2 Machine Gun
071-030-0002(SL1)	Prepare a Range Card for an MK19 Machine Gun
071-312-4032(SL1)	Prepare a Range Card for an M249 Machine Gun
071-326-0503(SL1)	Move Over, Through, or Around Obstacles (Except Minefields)
071-326-0513(SL1)	Select Temporary Fighting Positions
071-326-5703(SL1)	Construct Individual Fighting Positions
071-329-1006(SL1)	Navigate from One Point on the Ground to Another Point While Dismounted
071-329-1030(SL1)	Navigate from One Point on the Ground to Another Point While Mounted
071-331-0815(SL1)	Practice Noise, Light, and Litter Discipline
071-710-0006(SL1)	Plan Use of Night Vision Devices
113-600-2001(SL1)	Communicate Via a Tactical Telephone
113-637-2001(SL1)	Communicate via a Tactical Radio

# Enlisted MOS: COM Skill Level: 2

Individual Task(s)	
031-503-3008(SL2)	IMPLEMENT MISSION-ORIENTED PROTECTIVE POSTURE
071-326-5704(SL2)	Supervise Construction of a Fighting Position
071-326-5705(SL2)	Establish an Observation Post
071-430-0002(SL2)	Conduct a Defense by a Squad
805C-PAD-2461(SL2	Maintain Accountability of Personnel (Status Report)
850-001-2000(SL2)	Employ Accident Prevention Measures and Risk Mgt Process

# Enlisted MOS: COM Skill Level: 3

Individual Task(s)	
071-410-0012(SL3)	Conduct Occupation of an Assembly Area
850-001-3001(SL3)	Control Mission Safety Hazard

# Enlisted MOS: COM Skill Level: 4

Individual Task(s)	
071-326-5775(SL4)	Coordinate with an Adjacent Platoon
071-430-0006(SL4)	Conduct a Defense by a Platoon
850-001-4001(SL4)	Integrate Risk Mgt Into Platoon

#### 07-3-C229.34-0001Perform Passage of Lines

Individual Task(s)	
071-329-1006(SL1)	Navigate from One Point on the Ground to Another Point While Dismounted
071-329-1030(SL1)	Navigate from One Point on the Ground to Another Point While Mounted
113-637-2001(SL1)	Communicate via a Tactical Radio
301-371-1000(SL1)	REPORT INTELLIGENCE INFORMATION
301-371-1052(SL1)	PROTECT CLASSIFIED INFORMATION AND MATERIAL

# Enlisted MOS: COM Skill Level: 2

Individual Task(s)	
071-326-5502(SL2)	Issue a Fragmentary Order
071-326-5505(SL2)	Issue an Oral Operation Order
551-88N-0002(SL2)	Prepare for Unit Movement
850-001-2000(SL2)	Employ Accident Prevention Measures and Risk Mgt Process

# Enlisted MOS: COM Skill Level: 3

Individual Task(s)	
071-326-3013(SL3)	CONDUCT A TACTICAL ROAD MARCH
071-326-5805(SL3)	Conduct a Route Reconnaissance Mission
551-88N-0004(SL3)	Coordinate Unit Movement
850-001-3001(SL3)	Control Mission Safety Hazard

## Enlisted MOS: COM Skill Level: 4

Individual Task(s)	
071-326-5775(SL4)	Coordinate with an Adjacent Platoon
551-88N-0003(SL4)	Plan Unit Move
850-001-4001(SL4)	Integrate Risk Mgt Into Platoon

#### 08-2-0003.34-0001 Treat Casualties

EVALUATE A CASUALTY
PERFORM FIRST AID TO CLEAR AN OBJECT STUCK IN THE THROAT OF A
CONSCIOUS CASUALTY
PERFORM FIRST AID TO PREVENT OR CONTROL SHOCK
PERFORM FIRST AID FOR BURNS
PERFORM FIRST AID FOR HEAT INJURIES
PERFORM FIRST AID FOR AN OPEN ABDOMINAL WOUND
PERFORM FIRST AID FOR AN OPEN CHEST WOUND
PERFORM FIRST AID FOR BLEEDING OF AN EXTREMITY
PERFORM FIRST AID FOR AN OPEN HEAD WOUND
PERFORM FIRST AID FOR A SUSPECTED FRACTURE
PERFORM MOUTH-TO-MOUTH RESUSCITATION
PERFORM FIRST AID FOR NERVE AGENT INJURY

081-831-1045(SL1)	PERFORM FIRST AID FOR COLD INJURIES
081-831-1046(SL1)	TRANSPORT A CASUALTY

Individual Task(s)	
081-831-0101(SL2)	REQUEST MEDICAL EVACUATION
081-831-1054(SL2)	EVACUATE CASUALTIES
805C-PAD-2060(SL2	Report Casualties
850-001-2000(SL2)	Employ Accident Prevention Measures and Risk Mgt Process

## Enlisted MOS: COM Skill Level: 3

Individual Task(s)	
850-001-3001(SL3)	Control Mission Safety Hazard

## Enlisted MOS: COM Skill Level: 4

Individual Task(s) 850-001-4001(SL4) Integrate Risk Mgt Into Platoon

# 08-2-C316.34-0001Transport Casualties

#### Enlisted MOS: COM Skill Level: 1

Individual Task(s)	
031-503-1015(SL1)	PROTECT YOURSELF FROM NBC INJURY/CONTAMINATION WITH THE
	APPROPRIATE MISSION-ORIENTED PROTECTIVE POSTURE (MOPP) GEAR
031-503-1035(SL1)	PROTECT YOURSELF FROM CHEMICAL/BIOLOGICAL CONTAMINATION
	USING YOUR ASSIGNED PROTECTIVE MASK
081-831-1000(SL1)	EVALUATE A CASUALTY
081-831-1046(SL1)	TRANSPORT A CASUALTY

### Enlisted MOS: COM Skill Level: 2

PROTECT YOURSELF FROM NBC INJURY/CONTAMINATION WHEN
CHANGING MISSION-ORIENTED PROTECTIVE POSTURE (MOPP) GEAR
IMPLEMENT MISSION-ORIENTED PROTECTIVE POSTURE
REQUEST MEDICAL EVACUATION
EVACUATE CASUALTIES
Escort EPW/CI to Rear Areas
Defend Against Air Attack (Active)
Report Casualties
Employ Accident Prevention Measures and Risk Mgt Process

Individual Task(s)	
441-091-3000(SL3)	Supervise the Implementation of Air Defense Measures
850-001-3001(SL3)	Control Mission Safety Hazard

Individual Task(s) 850-001-4001(SL4) Integrate Risk Mgt Into Platoon

### 08-2-R303.34-0001Conduct Battlefield Stress Reduction and Prevention Procedures

# Enlisted MOS: COM Skill Level: 2

Individual Task(s)	
071-326-5502(SL2)	Issue a Fragmentary Order
071-326-5503(SL2)	Issue a Warning Order
071-326-5505(SL2)	Issue an Oral Operation Order
850-001-2000(SL2)	Employ Accident Prevention Measures and Risk Mgt Process

## Enlisted MOS: COM Skill Level: 3

Individual Task(s) 850-001-3001(SL3) Control Mission Safety Hazard

## Enlisted MOS: COM Skill Level: 4

Individual Task(s)	
805C-PAD-4595(SL4	Supervise Cross-leveling of Personnel
850-001-4001(SL4)	Integrate Risk Mgt Into Platoon

#### Officer MOS: COM Skill Level: Pre-Commissioned

Individual Task(s)	
S3-9001.18-0001	Manage Organizational Stress
S3-9001.18-0002	Minimize Combat Stress

#### 08-2-R315.34-0001Perform Field Sanitation Functions

#### Enlisted MOS: COM Skill Level: 1

Individual Task(s)	
081-831-1008(SL1)	PERFORM FIRST AID FOR HEAT INJURIES
081-831-1045(SL1)	PERFORM FIRST AID FOR COLD INJURIES
081-831-1053(SL1)	PRACTICE INDIVIDUAL PREVENTIVE MEDICINE COUNTERMEASURES

## Enlisted MOS: COM Skill Level: 2

Individual Task(s)	
081-831-9000(SL2)	IMPLEMENT PREVENTIVE MEDICINE MEASURES (PMM)
850-001-2000(SL2)	Employ Accident Prevention Measures and Risk Mgt Process

# Enlisted MOS: COM Skill Level: 3

Individual Task(s)

850-001-3001(SL3) Control Mission Safety Hazard

## Enlisted MOS: COM Skill Level: 4

Individual Task(s)	
081-831-0102	SUPERVISE UNIT PREVENTIVE MEDICINE AND FIELD SANITATION PROCEDURES
081-831-1047(SL4)	SUPERVISE THE IMPLEMENTATION OF PREVENTIVE MEDICINE POLICIES
081-831-1055(SL4)	ENSURE UNIT COMBAT LIFESAVER REQUIREMENTS ARE MET
850-001-4001(SL4)	Integrate Risk Mgt Into Platoon

# Officer MOS: COM Skill Level: Pre-Commissioned

Individual Task(s)	
03-8310.00-3021	Protect Yourself Against Biting Insects
03-8310.00-3022	Protect Yourself Against Diarrhea and Dysentery
03-8310.00-3023	Practice Personal Hygiene to Maintain Fitness
04-3304.01-0002	Conduct Inspection
04-8310.00-3017	Protect Yourself Against Cold
04-8310.00-3018	Give First Aid for Frostbite
04-8310.00-3019	Protect Yourself Against Heat
04-8310.00-3020	Give First Aid for Heat Injuries
04-8310.00-3017 04-8310.00-3018 04-8310.00-3019	Protect Yourself Against Cold Give First Aid for Frostbite Protect Yourself Against Heat

# 10-2-C318.34-0001Perform Unit Graves Registration (GRREG) Operations

# Enlisted MOS: COM Skill Level: 1

Individual Task(s)	
071-329-1006(SL1)	Navigate from One Point on the Ground to Another Point While Dismounted
071-329-1030(SL1)	Navigate from One Point on the Ground to Another Point While Mounted
101-515-1997(SL1)	Inter Isolated Remains (after receiving authorization)
101-515-1998(SL1)	Evacuate Isolated Remains
101-515-1999(SL1)	Recover Isolated Remains

# Enlisted MOS: COM Skill Level: 2

Individual Task(s)	
071-329-1019(SL2)	Use a Map Overlay
091-CLT-4029(SL2)	Supervise Preventive Maintenance Checks and Services (PMCS)
850-001-2000(SL2)	Employ Accident Prevention Measures and Risk Mgt Process

# Enlisted MOS: COM Skill Level: 3

Individual Task(s) 850-001-3001(SL3) Control Mission Safety Hazard

Individual Task(s)	
850-001-4001(SL4)	Integrate Risk Mgt Into Platoon

#### 10-2-C319.34-0001Receive Airdrop Resupply

#### Enlisted MOS: COM Skill Level: 1

Individual Task(s) 113-637-2001(SL1) Communicate via a Tactical Radio

# Enlisted MOS: COM Skill Level: 2

Individual Task(s)850-001-2000(SL2)Employ Accident Prevention Measures and Risk Mgt Process

## Enlisted MOS: COM Skill Level: 3

Individual Task(s)	
101-92Y-0002(SL3)	Plan Tactical Re-Supply Operations
850-001-3001(SL3)	Control Mission Safety Hazard

#### Enlisted MOS: COM Skill Level: 4

Individual Task(s)	
101-92Y-0001(SL4)	Supervise Supply Activities
151-357-0001(SL4)	Supervise CSS Functions During Platoon Operations
850-001-4001(SL4)	Integrate Risk Mgt Into Platoon

## 10-2-C320.34-0001Provide Company Supply Support

## Enlisted MOS: COM Skill Level: 2

Individual Task(s)	
101-92Y-0003(SL2)	Enforce Compliance with Supply Discipline Procedures
101-92Y-0004(SL2)	Enforce Property Accountability Policies
101-92Y-0005(SL2)	Enforce Compliance with Property Accountability Policies
850-001-2000(SL2)	Employ Accident Prevention Measures and Risk Mgt Process

# Enlisted MOS: COM Skill Level: 3

Individual Task(s)	
101-92Y-0002(SL3)	Plan Tactical Re-Supply Operations
850-001-3001(SL3)	Control Mission Safety Hazard

# Enlisted MOS: COM Skill Level: 4

Individual Task(s)	
101-92Y-0001(SL4)	Supervise Supply Activities
151-357-0001(SL4)	Supervise CSS Functions During Platoon Operations
850-001-4001(SL4)	Integrate Risk Mgt Into Platoon

#### Officer MOS: COM Skill Level: Pre-Commissioned

Individual Task(s)	
03-5101.00-0281	Direct the Preparation and Maintenance of Unit Supply Records
03-5101.00-0282	Direct the Storage of Unit Supplies, Weapons, Equipment, and Ammunition
03-5101.00-0284	Inspect Unit Supply Records
\$3-5101.00-0225	Discuss Command Supply Discipline Program
\$3-5101.00-0269	The US Army Supply System

#### 11-2-C302.34-0001Establish and Operate a Single Channel Voice Radio Net with Single Channel Ground and Airborne Radio System (SINCGARS) System Implementation Program (SIP)

## Enlisted MOS: 31C Skill Level: 1

Individual Task(s) 113-573-4003ENCODE AND DECODE MESSAGE USING KTC 600(\*) TACTICAL OPERATIONS CODE

#### 11-3-1102.34-0001 Install/Operate/Maintain a Single Channel Ground and Airborne Radio System (SINCGARS) Frequency Hopping (FH) Net

# Enlisted MOS: COM Skill Level: 1

Individual Task(s) 113-571-1022PERFORM VOICE COMMUNICATIONS 113-637-2001(SL1) Communicate via a Tactical Radio

# Enlisted MOS: COM Skill Level: 2

Individual Task(s)	
113-573-8006	USE AN AUTOMATED SIGNAL OPERATION INSTRUCTION (SOI)
850-001-2000(SL2)	Employ Accident Prevention Measures and Risk Mgt Process

# Enlisted MOS: COM Skill Level: 3

Individual Task(s) 850-001-3001(SL3) Control Mission Safety Hazard

### Enlisted MOS: COM Skill Level: 4

Individual Task(s) 850-001-4001(SL4) Integrate Risk Mgt Into Platoon

### Officer MOS: COM Skill Level: Pre-Commissioned

Individual Task(s)	
01-5700.01-0001	Communicate on a Tactical Radio
01-5700.01-0002	Determine Call Signs, Frequencies, and Item Numbers
01-5700.01-0003	Employ a Numeral Cipher Authentication System
01-5767.02-0001	Conduct Electronic Counter-Counter Measures

#### 11-3-C302.34-0001Establish and Operate a Single Channel Voice Radio Net

### Enlisted MOS: 96R Skill Level: 1

Individual Task(s)

113-573-4003ENCODE AND DECODE MESSAGE USING KTC 600(\*) TACTICAL OPERATIONS CODE 113-573-4006USE THE KTC 1400(\*) NUMERAL CIPHER/AUTHENTICATION SYSTEM

## Enlisted MOS: COM Skill Level: 1

Individual Task(s) 113-637-2001(SL1) Communicate via a Tactical Radio

## Enlisted MOS: COM Skill Level: 2

Individual Task(s)	
113-573-8006	USE AN AUTOMATED SIGNAL OPERATION INSTRUCTION (SOI)
850-001-2000(SL2)	Employ Accident Prevention Measures and Risk Mgt Process

## Enlisted MOS: COM Skill Level: 3

Individual Task(s)	
850-001-3001(SL3)	Control Mission Safety Hazard

#### Enlisted MOS: COM Skill Level: 4

Individual Task(s)	
850-001-4001(SL4)	Integrate Risk Mgt Into Platoon

## Officer MOS: COM Skill Level: Pre-Commissioned

Individual Task(s)	
01-5700.01-0001	Communicate on a Tactical Radio
01-5700.01-0002	Determine Call Signs, Frequencies, and Item Numbers
01-5700.01-0003	Employ a Numeral Cipher Authentication System

#### 11-5-0102.34-0001 Install/Operate/Maintain a Single Channel Voice Radio Station (FM)

#### Enlisted MOS: 96R Skill Level: 1

Individual Task(s) 113-573-4003ENCODE AND DECODE MESSAGE USING KTC 600(\*) TACTICAL OPERATIONS CODE 113-573-4006USE THE KTC 1400(\*) NUMERAL CIPHER/AUTHENTICATION SYSTEM

#### Enlisted MOS: COM Skill Level: 1

Individual Task(s) 113-637-2001(SL1) Communicate via a Tactical Radio

# Enlisted MOS: COM Skill Level: 2

Individual Task(s)

113-573-8006	USE AN AUTOMATED SIGNAL OPERATION INSTRUCTION (SOI)
850-001-2000(SL2)	Employ Accident Prevention Measures and Risk Mgt Process

Individual Task(s) 850-001-3001(SL3) Control Mission Safety Hazard

## Enlisted MOS: COM Skill Level: 4

Individual Task(s) 850-001-4001(SL4) Integrate Risk Mgt Into Platoon

#### Officer MOS: COM Skill Level: Pre-Commissioned

Individual Task(s)	
01-5700.01-0001	Communicate on a Tactical Radio
01-5700.01-0002	Determine Call Signs, Frequencies, and Item Numbers
01-5700.01-0003	Employ a Numeral Cipher Authentication System

#### 11-5-0104.34-0001 Install/Operate/Maintain Frequency Modulated Radio Retransmission Station

#### Enlisted MOS: COM Skill Level: 1

Individual Task(s) 113-571-1022PERFORM VOICE COMMUNICATIONS 113-637-2001(SL1) Communicate via a Tactical Radio

#### Enlisted MOS: COM Skill Level: 2

Individual Task(s)	
113-573-8006	USE AN AUTOMATED SIGNAL OPERATION INSTRUCTION (SOI)
850-001-2000(SL2)	Employ Accident Prevention Measures and Risk Mgt Process

#### Enlisted MOS: COM Skill Level: 3

Individual Task(s) 850-001-3001(SL3) Control Mission Safety Hazard

#### Enlisted MOS: COM Skill Level: 4

Individual Task(s) 850-001-4001(SL4) Integrate Risk Mgt Into Platoon

## 11-5-0201.34-0001 Operate/Maintain/Troubleshoot Platform with Appliqué, Precision Lightweight GPS Receiver (PLGR) and SINCGARS System Improvement Program (SIP)

# Enlisted MOS: COM Skill Level: 1

Individual Task(s)

071-329-1006(SL1)	Navigate from One Point on the Ground to Another Point While Dismounted
071-329-1030(SL1)	Navigate from One Point on the Ground to Another Point While Mounted

Individual Task(s)	
091-CLT-4029(SL2)	Supervise Preventive Maintenance Checks and Services (PMCS)
850-001-2000(SL2)	Employ Accident Prevention Measures and Risk Mgt Process

# Enlisted MOS: COM Skill Level: 3

Individual Task(s) 850-001-3001(SL3) Control Mission Safety Hazard

#### Enlisted MOS: COM Skill Level: 4

Individual Task(s) 850-001-4001(SL4) Integrate Risk Mgt Into Platoon

#### 12-2-C321.34-0001Maintain Company Strength

### Enlisted MOS: COM Skill Level: 2

Individual Task(s)	
805C-PAD-2461(SL2	Maintain Accountability of Personnel (Status Report)
850-001-2000(SL2)	Employ Accident Prevention Measures and Risk Mgt Process

## Enlisted MOS: COM Skill Level: 3

Individual Task(s) 850-001-3001(SL3) Control Mission Safety Hazard

# Enlisted MOS: COM Skill Level: 4

Individual Task(s)	
805C-PAD-4595(SL4	Supervise Cross-leveling of Personnel
850-001-4001(SL4)	Integrate Risk Mgt Into Platoon

## Officer MOS: COM Skill Level: Pre-Commissioned

Individual Task(s)	
01-9001.17-0003	Build a Cohesive Unit or Organization
01-9001.19-0002	Take Charge of a Company, Staff Section, or Equivalent Sized Organization
03-0170.01-1005	Perform Wartime Strength Accounting at Unit Level
03-9001.11-0002	Establish a Positive Command Climate
03-9001.12-0003	Communicate Effectively as a Commander or Staff Officer
03-9001.14-0002	Motivate Subordinates to Accomplish Unit Missions

#### 12-2-C338.34-0001Maintain Troop Morale and Combat Capability

Individual Task(s)	
181-101-2023(SL2)	Enforce the Uniform Code of Military Justice (UCMJ)
805C-PAD-2044(SL2	Recommend Individual for Award and/or Decoration
850-001-2000(SL2)	Employ Accident Prevention Measures and Risk Mgt Process

## Enlisted MOS: COM Skill Level: 3

Individual Task(s)	
850-001-3001(SL3)	Control Mission Safety Hazard

## Enlisted MOS: COM Skill Level: 4

Individual Task(s)	
805C-PAD-1245(SL4	Support Unit And Family Readiness Through The Army Family Team Building (AFTB)
	Program
805C-PAD-4595(SL4	Supervise Cross-leveling of Personnel
850-001-4001(SL4)	Integrate Risk Mgt Into Platoon

## Officer MOS: COM Skill Level: Pre-Commissioned

Individual Task(s)	
01-9001.17-0003	Build a Cohesive Unit or Organization
01-9001.19-0002	Take Charge of a Company, Staff Section, or Equivalent Sized Organization
01-9007.01-0250	Brief to Inform, Persuade, or Direct
01-9080.10-3001	Administer Military Justice at Company Level
03-0001.00-0028	Develop a Physical Fitness Program at the Company or Battalion Level
03-0150.00-1003	Recommend Enlisted Personnel for Reduction for Inefficiency or Misconduct
03-9001.11-0002	Establish a Positive Command Climate
03-9001.12-0003	Communicate Effectively as a Commander or Staff Officer
03-9001.14-0002	Motivate Subordinates to Accomplish Unit Missions
03-9001.15-0002	Conduct Subordinate Counseling
03-9001.15-0003	Develop a Unit Counseling Program
03-9003.02-0001	Manage Accident Risk in Unit Operations
03-9003.03-0001	Supervise the Management of Accident Risk in Unit Operations
S1-0150.00-1001	Monitor the Suspension of Favorable Personnel Actions - FLAG
S3-0150.00-1002	Process Administrative Discharges
S3-9001.18-0002	Minimize Combat Stress

#### 12-3-C215.34-0001Combat Battlefield Stress

## Enlisted MOS: COM Skill Level: 1

Individual Task(s)	
081-831-1000(SL1)	EVALUATE A CASUALTY
081-831-1053(SL1)	PRACTICE INDIVIDUAL PREVENTIVE MEDICINE COUNTERMEASURES

## Enlisted MOS: COM Skill Level: 2

Individual Task(s)

071-326-5502(SL2)	Issue a Fragmentary Order
071-326-5503(SL2)	Issue a Warning Order
071-326-5505(SL2)	Issue an Oral Operation Order
081-831-1054(SL2)	EVACUATE CASUALTIES
081-831-9000(SL2)	IMPLEMENT PREVENTIVE MEDICINE MEASURES (PMM)
850-001-2000(SL2)	Employ Accident Prevention Measures and Risk Mgt Process

Individual Task(s)	
850-001-3001(SL3)	Control Mission Safety Hazard

## Enlisted MOS: COM Skill Level: 4

Individual Task(s)	
081-831-1047(SL4)	SUPERVISE THE IMPLEMENTATION OF PREVENTIVE MEDICINE POLICIES
805C-PAD-4595(SL4	Supervise Cross-leveling of Personnel
850-001-4001(SL4)	Integrate Risk Mgt Into Platoon

## Officer MOS: COM Skill Level: Pre-Commissioned

Individual Task(s)	
04-5030.00-2018	Check Soldiers Sleeping in Mission-Oriented Protective Posture 4
S3-9001.18-0001	Manage Organizational Stress
\$3-9001.18-0002	Minimize Combat Stress

## 12-3-C216.34-0001Maintain Platoon Strength

# Enlisted MOS: COM Skill Level: 1

Individual Task(s)	
081-831-1000(SL1)	EVALUATE A CASUALTY
081-831-1003(SL1)	PERFORM FIRST AID TO CLEAR AN OBJECT STUCK IN THE THROAT OF A CONSCIOUS CASUALTY
081-831-1005(SL1)	PERFORM FIRST AID TO PREVENT OR CONTROL SHOCK
081-831-1007(SL1)	PERFORM FIRST AID FOR BURNS
081-831-1025(SL1)	PERFORM FIRST AID FOR AN OPEN ABDOMINAL WOUND
081-831-1026(SL1)	PERFORM FIRST AID FOR AN OPEN CHEST WOUND
081-831-1032(SL1)	PERFORM FIRST AID FOR BLEEDING OF AN EXTREMITY
081-831-1033(SL1)	PERFORM FIRST AID FOR AN OPEN HEAD WOUND
081-831-1034(SL1)	PERFORM FIRST AID FOR A SUSPECTED FRACTURE
081-831-1042(SL1)	PERFORM MOUTH-TO-MOUTH RESUSCITATION
081-831-1044(SL1)	PERFORM FIRST AID FOR NERVE AGENT INJURY
081-831-1046(SL1)	TRANSPORT A CASUALTY

Individual Task(s)	
081-831-0101(SL2)	REQUEST MEDICAL EVACUATION
081-831-1054(SL2)	EVACUATE CASUALTIES
805C-PAD-2060(SL2	Report Casualties

805C-PAD-2461(SL2	Maintain Accountability of Personnel (Status Report)
850-001-2000(SL2)	Employ Accident Prevention Measures and Risk Mgt Process

Individual Task(s)	
850-001-3001(SL3)	Control Mission Safety Hazard

# Enlisted MOS: COM Skill Level: 4

Individual Task(s)	
071-430-0007(SL4)	Consolidate a Platoon Following Enemy Contact While in the Defense
071-430-0008(SL4)	Reorganize a Platoon Following Enemy Contact While in the Defense
805C-PAD-4595(SL4	Supervise Cross-leveling of Personnel
850-001-4001(SL4)	Integrate Risk Mgt Into Platoon

### Officer MOS: COM Skill Level: Pre-Commissioned

Individual Task(s)	
01-9001.17-0002	Develop a Cohesive Platoon Sized Organization
01-9007.01-0250	Brief to Inform, Persuade, or Direct
03-9007.01-0020	Give Briefings

### 17-2-2000.34-0001 Conduct Assembly Area Activities

#### Enlisted MOS: COM Skill Level: 1

Individual Task(s)	
031-503-1037(SL1)	DETECT CHEMICAL AGENTS USING M8 OR M9 DETECTOR PAPER
052-191-1361(SL1)	CAMOUFLAGE YOURSELF AND YOUR INDIVIDUAL EQUIPMENT
052-191-1362(SL1)	CAMOUFLAGE EQUIPMENT
071-022-0015(SL1)	Prepare a Range Card for a Caliber .50 M2 Machine Gun
071-312-4032(SL1)	Prepare a Range Card for an M249 Machine Gun
071-325-4425(SL1)	Employ an M18A1 Claymore Mine
071-326-0513(SL1)	Select Temporary Fighting Positions
071-326-5703(SL1)	Construct Individual Fighting Positions
071-329-1006(SL1)	Navigate from One Point on the Ground to Another Point While Dismounted
071-329-1030(SL1)	Navigate from One Point on the Ground to Another Point While Mounted
071-331-0815(SL1)	Practice Noise, Light, and Litter Discipline
071-710-0006(SL1)	Plan Use of Night Vision Devices
081-831-1053(SL1)	PRACTICE INDIVIDUAL PREVENTIVE MEDICINE COUNTERMEASURES
113-600-2001(SL1)	Communicate Via a Tactical Telephone
113-637-2001(SL1)	Communicate via a Tactical Radio

Individual Task(s)	
071-326-5704(SL2)	Supervise Construction of a Fighting Position
071-326-5705(SL2)	Establish an Observation Post
071-329-1019(SL2)	Use a Map Overlay
081-831-9000(SL2)	IMPLEMENT PREVENTIVE MEDICINE MEASURES (PMM)

091-CLT-4029(SL2)	Supervise Preventive Maintenance Checks and Services (PMCS)
850-001-2000(SL2)	Employ Accident Prevention Measures and Risk Mgt Process

Individual Task(s)	
052-195-3066(SL3)	DIRECT CONSTRUCTION OF NONEXPLOSIVE OBSTACLES
071-326-5805(SL3)	Conduct a Route Reconnaissance Mission
071-410-0012(SL3)	Conduct Occupation of an Assembly Area
101-92Y-0002(SL3)	Plan Tactical Re-Supply Operations
441-091-3000(SL3)	Supervise the Implementation of Air Defense Measures
850-001-3001(SL3)	Control Mission Safety Hazard

## Enlisted MOS: COM Skill Level: 4

Individual Task(s)	
071-326-5775(SL4)	Coordinate with an Adjacent Platoon
081-831-1047(SL4)	SUPERVISE THE IMPLEMENTATION OF PREVENTIVE MEDICINE POLICIES
101-92Y-0001(SL4)	Supervise Supply Activities
101-CLT-0198(SL4)	Supervise Tactical Feeding Operation
151-357-0001(SL4)	Supervise CSS Functions During Platoon Operations
805C-PAD-4595(SL4	Supervise Cross-leveling of Personnel
850-001-4001(SL4)	Integrate Risk Mgt Into Platoon

### 17-2-3808.34-0002 Operate the Company Command Post

# Enlisted MOS: COM Skill Level: 1

Individual Task(s)	
031-503-1018(SL1)	REACT TO NUCLEAR HAZARD OR ATTACK
031-503-1019(SL1)	REACT TO CHEMICAL OR BIOLOGICAL HAZARD OR ATTACK
071-329-1006(SL1)	Navigate from One Point on the Ground to Another Point While Dismounted
071-329-1030(SL1)	Navigate from One Point on the Ground to Another Point While Mounted
301-371-1000(SL1)	REPORT INTELLIGENCE INFORMATION
301-371-1050(SL1)	IMPLEMENT OPERATIONS SECURITY (OPSEC) MEASURES

# Enlisted MOS: COM Skill Level: 2

Individual Task(s)		
031-503-3005(SL2)	SUBMIT NBC 1 REPORT	
031-503-3008(SL2)	IMPLEMENT MISSION-ORIENTED PROTECTIVE POSTURE	
031-503-4002(SL2)	SUPERVISE UNIT PREPARATION FOR NBC ATTACK	
031-506-1053(SL2)	REPORT NBC INFORMATION USING NBC 4 REPORT	
071-326-0515SELECT A MOVEMENT ROUTE USING A MAP		
071-329-1019(SL2)	Use a Map Overlay	
441-091-1040VISUALLY IDENTIFY THREAT AIRCRAFT		
805C-PAD-2060(SL2	Report Casualties	
850-001-2000(SL2)	Employ Accident Prevention Measures and Risk Mgt Process	

Individual Task(s) CONDUCT A TACTICAL ROAD MARCH 071-326-3013(SL3) 071-326-5805(SL3) Conduct a Route Reconnaissance Mission 071-331-0820ANALYZE TERRAIN 071-332-5000(SL3) Prepare an Operation Overlay 071-332-5021(SL3) Prepare a Situation Map 441-091-3000(SL3) Supervise the Implementation of Air Defense Measures 551-721-3352DIRECT CONVOY DEFENSE OPERATIONS 551-88M-0001(SL3) Lead a Convoy Serial/March Unit 850-001-3001(SL3) Control Mission Safety Hazard

# Enlisted MOS: COM Skill Level: 4

Individual Task(s)		
052-196-3065	PREPARE A ROUTE RECONNAISSANCE OVERLAY	
551-721-3359PREPARE A STRIP MAP		
551-721-4326(SL4)	PERFORM DUTIES AS CONVOY COMMANDER	
850-001-4001(SL4)	Integrate Risk Mgt Into Platoon	

#### Officer MOS: COM Skill Level: Pre-Commissioned

Individual Task(s)	
01-5700.02-0001	Enforce Platoon and Company Communications Security Measures
01-9017.02-0002	Conduct a Battle Analysis
03-0170.01-1005	Perform Wartime Strength Accounting at Unit Level
03-9001.13-0001	Solve Problems Using the Military Problem Solving Process
03-9001.14-0002	Motivate Subordinates to Accomplish Unit Missions
04-5030.00-2006	Supervise Unit Response to a Chemical or Biological Attack
04-5030.00-2007	Supervise Unit Response to Nuclear Attack or Radiological Hazard
O4-3303.02-0040	Navigate with a Compass and Map
S1-9011.07-0001	Describe the Brigade Fight
S1-9060.00-3000	Conduct Company and Battalion Operations According to the Laws of War

### 17-3-0065.34-0001 Conduct Troop-Leading Procedures

#### Enlisted MOS: COM Skill Level: 2

Individual Task(s)	
850-001-2000(SL2)	Employ Accident Prevention Measures and Risk Mgt Process

# Enlisted MOS: COM Skill Level: 3

Individual Task(s) 850-001-3001(SL3) Control Mission Safety Hazard

# Enlisted MOS: COM Skill Level: 4

Individual Task(s) 850-001-4001(SL4) Integrate Risk Mgt Into Platoon

Individual Task(s)	
01-5700.02-0001	Enforce Platoon and Company Communications Security Measures
01-7200.75-0100	Conduct Convoy Operations
01-7300.75-0500	Plan Convoy Operations
01-9001.17-0002	Develop a Cohesive Platoon Sized Organization
01-9001.19-0001	Take Charge of a Platoon or Equivalent Organization
01-9017.02-0002	Conduct a Battle Analysis
03-0170.01-1005	Perform Wartime Strength Accounting at Unit Level
03-9001.11-0002	Establish a Positive Command Climate
03-9001.12-0002	Communicate Effectively
03-9001.14-0002	Motivate Subordinates to Accomplish Unit Missions
03-9001.16-0002	Develop Subordinate Leaders in a Platoon or Equivalent Sized Organization
03-9003.02-0001	Manage Accident Risk in Unit Operations
03-9003.03-0001	Supervise the Management of Accident Risk in Unit Operations
04-3303.02-0014	Prepare Platoon or Company Combat Orders
04-3303.02-0037	Navigate While Mounted
04-5030.00-2006	Supervise Unit Response to a Chemical or Biological Attack
04-5030.00-2007	Supervise Unit Response to Nuclear Attack or Radiological Hazard
04-5030.00-2008	Prepare and Submit Nuclear, Biological, or Chemical 1 Report
04-5030.00-2013	Implement Mission-Oriented Protective Posture Based on Threat or Direction
04-5030.00-2017	Prepare for Nuclear, Biological, or Chemical Attack
O4-3303.02-0040	Navigate with a Compass and Map
S1-9011.07-0001	Describe the Brigade Fight
\$3-9001.18-0002	Minimize Combat Stress
S3-9060.00-1000	Conduct Small Unit Combat Operations According to the Law of War

### 17-3-1021.34-0001 Execute Actions on Contact

## Enlisted MOS: COM Skill Level: 1

Individual Task(s)	
071-008-0007(SL1)	Engage Targets with an M16A1 or M16A2 Rifle Using an AN/PAS-13 Series Thermal Sight
071-010-0006(SL1)	Engage Targets with an M249 Machine Gun
071-030-0004(SL1)	Engage Targets with an MK19 Machine Gun
071-100-0003(SL1)	Engage Targets with an M4 or M4A1 Carbine
071-311-2130(SL1)	Engage Targets with an M203 Grenade Launcher
071-315-2308(SL1)	Engage Targets with an M16A1 or M16A2 Rifle Using a Night Vision Sight AN/PVS-4
071-325-4407(SL1)	Employ Hand Grenades
071-326-0502(SL1)	Move Under Direct Fire
071-326-0511(SL1)	React to Flares
071-326-0513(SL1)	Select Temporary Fighting Positions
071-329-1006(SL1)	Navigate from One Point on the Ground to Another Point While Dismounted
071-329-1030(SL1)	Navigate from One Point on the Ground to Another Point While Mounted
071-410-0002(SL1)	React to Direct Fire While Mounted
071-710-0006(SL1)	Plan Use of Night Vision Devices

# Enlisted MOS: COM Skill Level: 2

Individual Task(s)

071-326-5502(SL2)	Issue a Fragmentary Order
071-430-0002(SL2)	Conduct a Defense by a Squad
850-001-2000(SL2)	Employ Accident Prevention Measures and Risk Mgt Process

Individual Task(s)	
071-410-0019(SL3)	Control Organic Fires
071-430-0003(SL3)	Consolidate a Squad Following Enemy Contact While in the Defense
071-430-0004(SL3)	Reorganize a Squad Following Enemy Contact While in the Defense
071-720-0015(SL3)	Conduct an Area Reconnaissance by a Platoon
850-001-3001(SL3)	Control Mission Safety Hazard

## Enlisted MOS: COM Skill Level: 4

Individual Task(s)	
071-326-5775(SL4)	Coordinate with an Adjacent Platoon
071-430-0006(SL4)	Conduct a Defense by a Platoon
071-430-0007(SL4)	Consolidate a Platoon Following Enemy Contact While in the Defense
071-430-0008(SL4)	Reorganize a Platoon Following Enemy Contact While in the Defense
850-001-4001(SL4)	Integrate Risk Mgt Into Platoon

### Officer MOS: COM Skill Level: Pre-Commissioned

Individual Task(s)	
01-9017.02-0002	Conduct a Battle Analysis
03-0170.01-1005	Perform Wartime Strength Accounting at Unit Level
04-3303.02-0014	Prepare Platoon or Company Combat Orders

#### 17-3-1030.34-0001 Rearm/Resupply

### Enlisted MOS: COM Skill Level: 1

Individual Task(s)	
071-329-1006(SL1)	Navigate from One Point on the Ground to Another Point While Dismounted
071-329-1030(SL1)	Navigate from One Point on the Ground to Another Point While Mounted
113-637-2001(SL1)	Communicate via a Tactical Radio

# Enlisted MOS: COM Skill Level: 2

Individual Task(s)	
850-001-2000(SL2)	Employ Accident Prevention Measures and Risk Mgt Process

#### Enlisted MOS: COM Skill Level: 3

Individual Task(s)	
101-92Y-0002(SL3)	Plan Tactical Re-Supply Operations
551-88M-0001(SL3)	Lead a Convoy Serial/March Unit
850-001-3001(SL3)	Control Mission Safety Hazard

Individual Task(s)	
101-92Y-0001(SL4)	Supervise Supply Activities
151-357-0001(SL4)	Supervise CSS Functions During Platoon Operations
805C-PAD-4595(SL4	Supervise Cross-leveling of Personnel
850-001-4001(SL4)	Integrate Risk Mgt Into Platoon

#### Officer MOS: COM Skill Level: Pre-Commissioned

Individual Task(s)	
01-5700.02-0001	Enforce Platoon and Company Communications Security Measures
01-9001.19-0001	Take Charge of a Platoon or Equivalent Organization
03-0170.01-1005	Perform Wartime Strength Accounting at Unit Level
04-3303.02-0014	Prepare Platoon or Company Combat Orders
04-3303.02-0037	Navigate While Mounted

#### 19-3-3105.34-0001 Process Captured Documents and Equipment

#### Enlisted MOS: COM Skill Level: 1

Individual Task(s)	
301-371-1000(SL1)	REPORT INTELLIGENCE INFORMATION

#### Enlisted MOS: COM Skill Level: 2

Individual Task(s)	
301-371-1200(SL2)	PROCESS CAPTURED MATERIEL
850-001-2000(SL2)	Employ Accident Prevention Measures and Risk Mgt Process

#### Enlisted MOS: COM Skill Level: 3

Individual Task(s) 850-001-3001(SL3) Control Mission Safety Hazard

#### Enlisted MOS: COM Skill Level: 4

Individual Task(s) 850-001-4001(SL4) Integrate Risk Mgt Into Platoon

### 19-3-3106.34-0001 Handle Enemy Prisoners of War

## Enlisted MOS: COM Skill Level: 1

Individual Task(s)181-105-1001(SL1)Comply with the Law of War and the Geneva and Hague Conventions

Individual Task(s)	
181-105-2001(SL2)	Enforce the Law of War and the Geneva and Hague Conventions

181-105-2002(SL2)	Conduct Combat Operations According to the Law of War
191-376-4102(SL2)	Escort EPW/CI to Rear Areas
191-379-4405(SL2)	PLAN MOVEMENT OF EPW/CI
850-001-2000(SL2)	Employ Accident Prevention Measures and Risk Mgt Process

Individual Task(s)	
191-378-6079(SL3)	SUPERVISE THE ESCORT OF EPWCI TO COLLECTING POINT/HOLDING AREA ENCLOSURE
850-001-3001(SL3)	Control Mission Safety Hazard

# Enlisted MOS: COM Skill Level: 4

Individual Task(s)	
850-001-4001(SL4)	Integrate Risk Mgt Into Platoon

#### Officer MOS: COM Skill Level: Pre-Commissioned

Individual Task(s)	
S1-9060.00-3000	Conduct Company and Battalion Operations According to the Laws of War
S3-9060.00-1000	Conduct Small Unit Combat Operations According to the Law of War

### 34-2-9009 Execute General Support (GS) MI Company (HEAVY) Operations

### Enlisted MOS: COM Skill Level: 1

Individual Task(s)	
113-637-2001(SL1)	Communicate via a Tactical Radio
301-371-1000(SL1)	REPORT INTELLIGENCE INFORMATION
301-371-1052(SL1)	PROTECT CLASSIFIED INFORMATION AND MATERIAL

### Enlisted MOS: COM Skill Level: 2

Individual Task(s)	
071-326-5502(SL2)	Issue a Fragmentary Order
071-326-5503(SL2)	Issue a Warning Order
071-326-5505(SL2)	Issue an Oral Operation Order
071-326-5705(SL2)	Establish an Observation Post
071-329-1019(SL2)	Use a Map Overlay
181-105-2002(SL2)	Conduct Combat Operations According to the Law of War
301-371-1200(SL2)	PROCESS CAPTURED MATERIEL
805C-PAD-2461(SL2	Maintain Accountability of Personnel (Status Report)
850-001-2000(SL2)	Employ Accident Prevention Measures and Risk Mgt Process

Individual Task(s)	
071-332-5000(SL3)	Prepare an Operation Overlay
071-332-5021(SL3)	Prepare a Situation Map
071-410-0012(SL3)	Conduct Occupation of an Assembly Area

101-92Y-0002(SL3)	Plan Tactical Re-Supply Operations
301-371-1150(SL3)	IDENTIFY INTELLIGENCE AND ELECTRONIC WARFARE (IEW) ASSETS
441-091-3000(SL3)	Supervise the Implementation of Air Defense Measures
850-001-3001(SL3)	Control Mission Safety Hazard

Individual Task(s)	
081-831-1047(SL4)	SUPERVISE THE IMPLEMENTATION OF PREVENTIVE MEDICINE POLICIES
091-CLT-3009(SL4)	Supervise Maintenance Operations
101-92Y-0001(SL4)	Supervise Supply Activities
101-CLT-0198(SL4)	Supervise Tactical Feeding Operation
151-357-0002(SL4)	Coordinate Combat Service Support (CSS) Operations
159-200-2020(SL4)	Integrate threat capabilities into mission planning.
805C-PAD-4595(SL4	Supervise Cross-leveling of Personnel
850-001-4001(SL4)	Integrate Risk Mgt Into Platoon

# Officer MOS: COM Skill Level: Pre-Commissioned

Individual Task(s)	
01-0401.20-0001	Direct Unit Air Defense
01-1940.00-1001	Supervise Construction of Obstacles
01-3301.02-0011	Defend a Company Position
01-4965.90-0001	Supervise Unit Maintenance Operations
01-9001.17-0003	Build a Cohesive Unit or Organization
01-9001.19-0002	Take Charge of a Company, Staff Section, or Equivalent Sized Organization
01-9007.01-0250	Brief to Inform, Persuade, or Direct
01-9017.02-0002	Conduct a Battle Analysis
03-0170.01-1005	Perform Wartime Strength Accounting at Unit Level
03-4995.90-0010	Direct Vehicle and Equipment Recovery Operations
03-5105.00-0002	Direct Field Feeding Operations
03-8310.00-9000	Supervise Unit Preventive Medicine and Field Sanitation Procedures
03-9001.10-0004	Apply the Ethical Decision-Making Process as a Commander or Staff Officer
03-9001.11-0002	Establish a Positive Command Climate
03-9001.12-0003	Communicate Effectively as a Commander or Staff Officer
03-9001.13-0001	Solve Problems Using the Military Problem Solving Process
03-9001.14-0002	Motivate Subordinates to Accomplish Unit Missions
03-9003.02-0001	Manage Accident Risk in Unit Operations
03-9003.03-0001	Supervise the Management of Accident Risk in Unit Operations
04-3303.02-0014	Prepare Platoon or Company Combat Orders
04-3303.02-0037	Navigate While Mounted
04-5030.00-2013	Implement Mission-Oriented Protective Posture Based on Threat or Direction
S1-9011.07-0001	Describe the Brigade Fight
S3-9001.18-0002	Minimize Combat Stress
S3-9060.00-1000	Conduct Small Unit Combat Operations According to the Law of War

# 34-3-0001 Monitor Platoon Operational Status

# Enlisted MOS: COM Skill Level: 1

Individual Task(s)

113-637-2001(SL1)	Communicate via a Tactical Radio
301-371-1000(SL1)	REPORT INTELLIGENCE INFORMATION
301-371-1052(SL1)	PROTECT CLASSIFIED INFORMATION AND MATERIAL

Individual Task(s)	
181-105-2002(SL2)	Conduct Combat Operations According to the Law of War
805C-PAD-2461(SL2	Maintain Accountability of Personnel (Status Report)
850-001-2000(SL2)	Employ Accident Prevention Measures and Risk Mgt Process

# Enlisted MOS: COM Skill Level: 3

Individual Task(s)	
071-332-5000(SL3)	Prepare an Operation Overlay
071-332-5021(SL3)	Prepare a Situation Map
101-92Y-0002(SL3)	Plan Tactical Re-Supply Operations
441-091-3000(SL3)	Supervise the Implementation of Air Defense Measures
850-001-3001(SL3)	Control Mission Safety Hazard

### Enlisted MOS: COM Skill Level: 4

Individual Task(s)	
101-92Y-0001(SL4)	Supervise Supply Activities
101-CLT-0198(SL4)	Supervise Tactical Feeding Operation
151-357-0001(SL4)	Supervise CSS Functions During Platoon Operations
805C-PAD-4595(SL4	Supervise Cross-leveling of Personnel
850-001-4001(SL4)	Integrate Risk Mgt Into Platoon

Individual Task(s)	
01-9001.17-0003	Build a Cohesive Unit or Organization
01-9001.19-0002	Take Charge of a Company, Staff Section, or Equivalent Sized Organization
01-9007.01-0250	Brief to Inform, Persuade, or Direct
01-9017.02-0002	Conduct a Battle Analysis
03-5105.00-0002	Direct Field Feeding Operations
03-8310.00-9000	Supervise Unit Preventive Medicine and Field Sanitation Procedures
03-9001.10-0004	Apply the Ethical Decision-Making Process as a Commander or Staff Officer
03-9001.12-0003	Communicate Effectively as a Commander or Staff Officer
03-9001.13-0001	Solve Problems Using the Military Problem Solving Process
03-9001.14-0002	Motivate Subordinates to Accomplish Unit Missions
03-9003.02-0001	Manage Accident Risk in Unit Operations
04-3303.02-0014	Prepare Platoon or Company Combat Orders
04-3303.02-0037	Navigate While Mounted
04-5030.00-2013	Implement Mission-Oriented Protective Posture Based on Threat or Direction
04-5030.00-2017	Prepare for Nuclear, Biological, or Chemical Attack
S1-9011.07-0001	Describe the Brigade Fight
S3-9001.18-0002	Minimize Combat Stress
S3-9060.00-1000	Conduct Small Unit Combat Operations According to the Law of War

# 34-3-9000 Execute Collection and Jamming (C&J) Platoon Operations

# Enlisted MOS: COM Skill Level: 1

Individual Task(s)	
113-637-2001(SL1)	Communicate via a Tactical Radio
301-371-1000(SL1)	REPORT INTELLIGENCE INFORMATION
301-371-1052(SL1)	PROTECT CLASSIFIED INFORMATION AND MATERIAL

# Enlisted MOS: COM Skill Level: 2

Individual Task(s)	
181-105-2002(SL2)	Conduct Combat Operations According to the Law of War
805C-PAD-2461(SL2	Maintain Accountability of Personnel (Status Report)
850-001-2000(SL2)	Employ Accident Prevention Measures and Risk Mgt Process

### Enlisted MOS: COM Skill Level: 3

Individual Task(s)	
071-332-5000(SL3) Prepare an Operation Overlay	
071-332-5021(SL3) Prepare a Situation Map	
101-92Y-0002(SL3) Plan Tactical Re-Supply Operations	
441-091-3000(SL3) Supervise the Implementation of Air Defense Measure	es
850-001-3001(SL3) Control Mission Safety Hazard	

## Enlisted MOS: COM Skill Level: 4

Individual Task(s)	
101-92Y-0001(SL4)	Supervise Supply Activities
101-CLT-0198(SL4)	Supervise Tactical Feeding Operation
151-357-0001(SL4)	Supervise CSS Functions During Platoon Operations
805C-PAD-4595(SL4	Supervise Cross-leveling of Personnel
850-001-4001(SL4)	Integrate Risk Mgt Into Platoon

Individual Task(s)	
01-9001.17-0003	Build a Cohesive Unit or Organization
01-9001.19-0002	Take Charge of a Company, Staff Section, or Equivalent Sized Organization
01-9007.01-0250	Brief to Inform, Persuade, or Direct
01-9017.02-0002	Conduct a Battle Analysis
03-5105.00-0002	Direct Field Feeding Operations
03-8310.00-9000	Supervise Unit Preventive Medicine and Field Sanitation Procedures
03-9001.10-0004	Apply the Ethical Decision-Making Process as a Commander or Staff Officer
03-9001.12-0003	Communicate Effectively as a Commander or Staff Officer
03-9001.13-0001	Solve Problems Using the Military Problem Solving Process
03-9001.14-0002	Motivate Subordinates to Accomplish Unit Missions
03-9003.02-0001	Manage Accident Risk in Unit Operations
04-3303.02-0014	Prepare Platoon or Company Combat Orders
04-3303.02-0037	Navigate While Mounted
04-5030.00-2013	Implement Mission-Oriented Protective Posture Based on Threat or Direction
04-5030.00-2017	Prepare for Nuclear, Biological, or Chemical Attack

S1-9011.07-0001	Describe the Brigade Fight
\$3-9001.18-0002	Minimize Combat Stress
S3-9060.00-1000	Conduct Small Unit Combat Operations According to the Law of War

# 34-3-9015 Execute Electronic Warfare (EW) Platoon Operations

#### Enlisted MOS: COM Skill Level: 1

Individual Task(s)	
113-637-2001(SL1)	Communicate via a Tactical Radio
301-371-1000(SL1)	REPORT INTELLIGENCE INFORMATION
301-371-1052(SL1)	PROTECT CLASSIFIED INFORMATION AND MATERIAL

# Enlisted MOS: COM Skill Level: 2

Individual Task(s)	
181-105-2002(SL2)	Conduct Combat Operations According to the Law of War
805C-PAD-2461(SL2	Maintain Accountability of Personnel (Status Report)
850-001-2000(SL2)	Employ Accident Prevention Measures and Risk Mgt Process

# Enlisted MOS: COM Skill Level: 3

Individual Task(s)	
071-332-5000(SL3)	Prepare an Operation Overlay
071-332-5021(SL3)	Prepare a Situation Map
101-92Y-0002(SL3)	Plan Tactical Re-Supply Operations
441-091-3000(SL3)	Supervise the Implementation of Air Defense Measures
850-001-3001(SL3)	Control Mission Safety Hazard

# Enlisted MOS: COM Skill Level: 4

Individual Task(s)	
101-92Y-0001(SL4)	Supervise Supply Activities
101-CLT-0198(SL4)	Supervise Tactical Feeding Operation
151-357-0001(SL4)	Supervise CSS Functions During Platoon Operations
805C-PAD-4595(SL4	Supervise Cross-leveling of Personnel
850-001-4001(SL4)	Integrate Risk Mgt Into Platoon

Individual Task(s)	
01-9001.17-0003	Build a Cohesive Unit or Organization
01-9001.19-0002	Take Charge of a Company, Staff Section, or Equivalent Sized Organization
01-9007.01-0250	Brief to Inform, Persuade, or Direct
01-9017.02-0002	Conduct a Battle Analysis
03-5105.00-0002	Direct Field Feeding Operations
03-8310.00-9000	Supervise Unit Preventive Medicine and Field Sanitation Procedures
03-9001.10-0004	Apply the Ethical Decision-Making Process as a Commander or Staff Officer
03-9001.12-0003	Communicate Effectively as a Commander or Staff Officer
03-9001.13-0001	Solve Problems Using the Military Problem Solving Process
03-9001.14-0002	Motivate Subordinates to Accomplish Unit Missions

Manage Accident Risk in Unit Operations
Prepare Platoon or Company Combat Orders
Navigate While Mounted
Implement Mission-Oriented Protective Posture Based on Threat or Direction
Prepare for Nuclear, Biological, or Chemical Attack
Describe the Brigade Fight
Minimize Combat Stress
Conduct Small Unit Combat Operations According to the Law of War

# 34-5-0800 Establish an Electronic Support (ES) or Electronic Attack (EA) Site

# Enlisted MOS: COM Skill Level: 1

Individual Task(s)	
071-326-0513(SL1)	Select Temporary Fighting Positions
071-326-5703(SL1)	Construct Individual Fighting Positions
071-329-1006(SL1)	Navigate from One Point on the Ground to Another Point While Dismounted
071-329-1030(SL1)	Navigate from One Point on the Ground to Another Point While Mounted
071-331-0815(SL1)	Practice Noise, Light, and Litter Discipline
071-331-1004(SL1)	Perform Duty as a Guard
113-571-1023(SL1)	Prepare a Written Message in USMTF Format
113-600-2001(SL1)	Communicate Via a Tactical Telephone
113-637-2001(SL1)	Communicate via a Tactical Radio
191-376-4114(SL1)	Control Entry to and Exit From a Restricted Area

# Enlisted MOS: COM Skill Level: 2

Individual Task(s)	
071-326-0608(SL2)	Use Visual Signaling Techniques
071-326-5705(SL2)	Establish an Observation Post
071-329-1019(SL2)	Use a Map Overlay
071-430-0002(SL2)	Conduct a Defense by a Squad
091-CLT-4029(SL2)	Supervise Preventive Maintenance Checks and Services (PMCS)
441-091-2000(SL2)	Defend Against Air Attack (Active)
805C-PAD-2461(SL2	Maintain Accountability of Personnel (Status Report)
805C-PAD-2472(SL2	Prepare a Duty Roster

#### Enlisted MOS: COM Skill Level: 3

Individual Task(s)	
071-326-5805(SL3)	Conduct a Route Reconnaissance Mission
071-332-5000(SL3)	Prepare an Operation Overlay
071-332-5021(SL3)	Prepare a Situation Map
071-410-0012(SL3)	Conduct Occupation of an Assembly Area
071-720-0015(SL3)	Conduct an Area Reconnaissance by a Platoon
551-88N-0004(SL3)	Coordinate Unit Movement

Individual Task(s)	
071-326-5775(SL4)	Coordinate with an Adjacent Platoon

071-430-0006(SL4)	Conduct a Defense by a Platoon
805C-PAD-1001(SL4	Prepare a Standing Operating Procedure (SOP)

# 34-5-0801 Conduct Voice Communications Intercept or Radio Direction Finding (RDF) Using AN/TRQ-32A(V)2

### Enlisted MOS: COM Skill Level: 1

Individual Task(s)	
113-600-2001(SL1)	Communicate Via a Tactical Telephone
113-637-2001(SL1)	Communicate via a Tactical Radio
301-371-1000(SL1)	REPORT INTELLIGENCE INFORMATION
301-371-1050(SL1)	IMPLEMENT OPERATIONS SECURITY (OPSEC) MEASURES
301-371-1052(SL1)	PROTECT CLASSIFIED INFORMATION AND MATERIAL

### Enlisted MOS: COM Skill Level: 2

Individual Task(s) 071-329-1019(SL2) Use a Map Overlay

# Enlisted MOS: COM Skill Level: 3

Individual Task(s)	
071-332-5000(SL3)	Prepare an Operation Overlay
071-332-5021(SL3)	Prepare a Situation Map
301-371-1150(SL3)	IDENTIFY INTELLIGENCE AND ELECTRONIC WARFARE (IEW) ASSETS
805C-PAD-3591(SL3	Protect Classified Information and Materials
805C-PAD-3594(SL3	Store Classified Information and Materials

# Enlisted MOS: COM Skill Level: 4

Individual Task(s) 071-326-5775(SL4) Coordinate with an Adjacent Platoon

#### 34-5-0802 Establish a Low-Level Voice Intercept Collection Site

Individual Task(s)	
052-191-1361(SL1)	CAMOUFLAGE YOURSELF AND YOUR INDIVIDUAL EQUIPMENT
052-191-1362(SL1)	CAMOUFLAGE EQUIPMENT
071-326-0513(SL1)	Select Temporary Fighting Positions
071-326-5703(SL1)	Construct Individual Fighting Positions
071-329-1006(SL1)	Navigate from One Point on the Ground to Another Point While Dismounted
071-329-1030(SL1)	Navigate from One Point on the Ground to Another Point While Mounted
071-331-0815(SL1)	Practice Noise, Light, and Litter Discipline
071-331-1004(SL1)	Perform Duty as a Guard
113-571-1023(SL1)	Prepare a Written Message in USMTF Format
113-600-2001(SL1)	Communicate Via a Tactical Telephone
113-637-2001(SL1)	Communicate via a Tactical Radio
191-376-4114(SL1)	Control Entry to and Exit From a Restricted Area

301-371-1000(SL1)	REPORT INTELLIGENCE INFORMATION
301-371-1050(SL1)	IMPLEMENT OPERATIONS SECURITY (OPSEC) MEASURES
301-371-1052(SL1)	PROTECT CLASSIFIED INFORMATION AND MATERIAL

Individual Task(s)	
071-326-0608(SL2)	Use Visual Signaling Techniques
071-326-5502(SL2)	Issue a Fragmentary Order
071-326-5503(SL2)	Issue a Warning Order
071-326-5705(SL2)	Establish an Observation Post
071-329-1019(SL2)	Use a Map Overlay
071-430-0002(SL2)	Conduct a Defense by a Squad
091-CLT-4029(SL2)	Supervise Preventive Maintenance Checks and Services (PMCS)
101-92Y-0006(SL2)	Inspect equipment for accountability, cleanliness, and serviceability
805C-PAD-2060(SL2	Report Casualties
805C-PAD-2461(SL2	Maintain Accountability of Personnel (Status Report)
805C-PAD-2472(SL2	Prepare a Duty Roster

#### Enlisted MOS: COM Skill Level: 3

Individual Task(s)	
071-326-5805(SL3)	Conduct a Route Reconnaissance Mission
071-332-5000(SL3)	Prepare an Operation Overlay
071-332-5021(SL3)	Prepare a Situation Map
071-410-0012(SL3)	Conduct Occupation of an Assembly Area
071-720-0015(SL3)	Conduct an Area Reconnaissance by a Platoon
301-371-1150(SL3)	IDENTIFY INTELLIGENCE AND ELECTRONIC WARFARE (IEW) ASSETS
805C-PAD-3591(SL3	Protect Classified Information and Materials
805C-PAD-3594(SL3	Store Classified Information and Materials

#### Enlisted MOS: COM Skill Level: 4

Individual Task(s)	
071-326-5775(SL4)	Coordinate with an Adjacent Platoon
071-430-0006(SL4)	Conduct a Defense by a Platoon
805C-PAD-1001(SL4	Prepare a Standing Operating Procedure (SOP)

### 34-5-0803 Conduct Voice Communications Intercept or Radio Direction Finding (RDF) Using the AN/PRD-12

### Enlisted MOS: COM Skill Level: 1

Individual Task(s)	
113-571-1023(SL1)	Prepare a Written Message in USMTF Format
113-600-2001(SL1)	Communicate Via a Tactical Telephone
113-637-2001(SL1)	Communicate via a Tactical Radio
301-371-1000(SL1)	REPORT INTELLIGENCE INFORMATION
301-371-1050(SL1)	IMPLEMENT OPERATIONS SECURITY (OPSEC) MEASURES
301-371-1052(SL1)	PROTECT CLASSIFIED INFORMATION AND MATERIAL

Individual Task(s)	
301-371-1150(SL3)	IDENTIFY INTELLIGENCE AND ELECTRONIC WARFARE (IEW) ASSETS
805C-PAD-3591(SL3	Protect Classified Information and Materials
805C-PAD-3594(SL3	Store Classified Information and Materials

Individual Task(s)	
071-326-5775(SL4)	Coordinate with an Adjacent Platoon
805C-PAD-1001(SL4	Prepare a Standing Operating Procedure (SOP)

#### 34-5-0805 Conduct HF OR VHF Electronic Attack (EA) Operations Using AN/TLQ-17A(V)3

#### Enlisted MOS: COM Skill Level: 1

Individual Task(s)	
113-571-1023(SL1)	Prepare a Written Message in USMTF Format
113-600-2001(SL1)	Communicate Via a Tactical Telephone
113-637-2001(SL1)	Communicate via a Tactical Radio
301-371-1000(SL1)	REPORT INTELLIGENCE INFORMATION
301-371-1050(SL1)	IMPLEMENT OPERATIONS SECURITY (OPSEC) MEASURES
301-371-1052(SL1)	PROTECT CLASSIFIED INFORMATION AND MATERIAL

#### Enlisted MOS: COM Skill Level: 3

Individual Task(s)	
301-371-1150(SL3)	IDENTIFY INTELLIGENCE AND ELECTRONIC WARFARE (IEW) ASSETS
805C-PAD-3591(SL3	Protect Classified Information and Materials
805C-PAD-3594(SL3	Store Classified Information and Materials

#### Enlisted MOS: COM Skill Level: 4

Individual Task(s)	
071-326-5775(SL4)	Coordinate with an Adjacent Platoon

### Officer MOS: COM Skill Level: Pre-Commissioned

Individual Task(s)	
01-5767.02-0001	Conduct Electronic Counter-Counter Measures
01-5831.02-0003	Read a Message
01-5831.10-0004	Write a Message

# 34-5-0806 Perform Limited Analysis of Reported Information

Individual Task(s)	
113-571-1023(SL1)	Prepare a Written Message in USMTF Format
113-600-2001(SL1)	Communicate Via a Tactical Telephone

113-637-2001(SL1)	Communicate via a Tactical Radio
301-371-1000(SL1)	REPORT INTELLIGENCE INFORMATION
301-371-1050(SL1)	IMPLEMENT OPERATIONS SECURITY (OPSEC) MEASURES
301-371-1052(SL1)	PROTECT CLASSIFIED INFORMATION AND MATERIAL

SETS

#### 34-5-0816 Conduct Low-Level Voice Intercept Team Water Insertion Operations

#### Enlisted MOS: COM Skill Level: 1

Individual Task(s)	
071-326-0513(SL1)	Select Temporary Fighting Positions
071-326-5703(SL1)	Construct Individual Fighting Positions
071-329-1006(SL1)	Navigate from One Point on the Ground to Another Point While Dismounted
071-331-0815(SL1)	Practice Noise, Light, and Litter Discipline
301-371-1050(SL1)	IMPLEMENT OPERATIONS SECURITY (OPSEC) MEASURES

#### Enlisted MOS: COM Skill Level: 2

Individual Task(s)	
091-CLT-4029(SL2)	Supervise Preventive Maintenance Checks and Services (PMCS)
101-92Y-0006(SL2)	Inspect equipment for accountability, cleanliness, and serviceability
805C-PAD-2461(SL2	Maintain Accountability of Personnel (Status Report)

### Enlisted MOS: COM Skill Level: 3

Individual Task(s) 850-001-3001(SL3) Control Mission Safety Hazard

### 34-5-0817 Conduct Low-Level Voice Intercept Team Air Insertion Operations

## Enlisted MOS: COM Skill Level: 1

Individual Task(s)	
071-326-0513(SL1)	Select Temporary Fighting Positions
071-326-5703(SL1)	Construct Individual Fighting Positions
071-331-0815(SL1)	Practice Noise, Light, and Litter Discipline
301-371-1050(SL1)	IMPLEMENT OPERATIONS SECURITY (OPSEC) MEASURES

Individual Task(s)	
071-326-5704(SL2)	Supervise Construction of a Fighting Position
091-CLT-4029(SL2)	Supervise Preventive Maintenance Checks and Services (PMCS)

101-92Y-0006(SL2) Inspect equipment for accountability, cleanliness, and serviceability

### Enlisted MOS: COM Skill Level: 3

Individual Task(s)	
850-001-3001(SL3)	Control Mission Safety Hazard

# 34-5-1600 Perform Direction Finding (DF) Operations with the AN/TSQ-138 Trailblazer

#### Enlisted MOS: COM Skill Level: 1

Individual Task(s)	
301-371-1000(SL1)	REPORT INTELLIGENCE INFORMATION
301-371-1050(SL1)	IMPLEMENT OPERATIONS SECURITY (OPSEC) MEASURES

#### 43-2-C336.34-0001Conduct Company-Level Maintenance Operations [For Unit without a Maintenance Element]

#### Enlisted MOS: COM Skill Level: 2

Individual Task(s)	
091-CLT-4029(SL2)	Supervise Preventive Maintenance Checks and Services (PMCS)
850-001-2000(SL2)	Employ Accident Prevention Measures and Risk Mgt Process

### Enlisted MOS: COM Skill Level: 3

Individual Task(s)	
850-001-3001(SL3)	Control Mission Safety Hazard

### Enlisted MOS: COM Skill Level: 4

Individual Task(s)	
091-CLT-3009(SL4)	Supervise Maintenance Operations
850-001-4001(SL4)	Integrate Risk Mgt Into Platoon

#### Officer MOS: COM Skill Level: Pre-Commissioned

Individual Task(s)	
01-4965.90-0001	Supervise Unit Maintenance Operations
03-4651.90-0001	Supervise Training and Licensing of Unit Equipment Operators
03-4966.90-0010	Supervise Preventive Maintenance Checks and Services
03-4976.90-0501	Prepare a Materiel Condition Status Report
03-4995.90-0010	Direct Vehicle and Equipment Recovery Operations
03-9003.02-0001	Manage Accident Risk in Unit Operations
03-9003.03-0001	Supervise the Management of Accident Risk in Unit Operations

#### 44-3-C220.34-0001Use Passive Air Defense Measures

Individual Task(s)	
052-191-1361(SL1)	CAMOUFLAGE YOURSELF AND YOUR INDIVIDUAL EQUIPMENT
052-191-1362(SL1)	CAMOUFLAGE EQUIPMENT
071-326-5703(SL1)	Construct Individual Fighting Positions
071-331-0804(SL1)	Perform Surveillance Without the Aid of Electronic Devices
071-331-0815(SL1)	Practice Noise, Light, and Litter Discipline
113-637-2001(SL1)	Communicate via a Tactical Radio

Individual Task(s)	
071-326-5704(SL2)	Supervise Construction of a Fighting Position
071-326-5705(SL2)	Establish an Observation Post
850-001-2000(SL2)	Employ Accident Prevention Measures and Risk Mgt Process

### Enlisted MOS: COM Skill Level: 3

Individual Task(s)	
071-326-3013(SL3)	CONDUCT A TACTICAL ROAD MARCH
850-001-3001(SL3)	Control Mission Safety Hazard

# Enlisted MOS: COM Skill Level: 4

Individual Task(s)	
850-001-4001(SL4)	Integrate Risk Mgt Into Platoon

#### Officer MOS: COM Skill Level: Pre-Commissioned

Individual Task(s)	
01-9001.19-0001	Take Charge of a Platoon or Equivalent Organization
03-9003.02-0001	Manage Accident Risk in Unit Operations
03-9003.03-0001	Supervise the Management of Accident Risk in Unit Operations
04-3303.02-0014	Prepare Platoon or Company Combat Orders

### 44-3-C221.34-0001Take Active Combined Arms Air Defense Measures Against Hostile Aerial Platforms

Individual Task(s)	
071-008-0007(SL1)	Engage Targets with an M16A1 or M16A2 Rifle Using an AN/PAS-13 Series Thermal Sight
071-010-0006(SL1)	Engage Targets with an M249 Machine Gun
071-022-0003(SL1)	Load a Caliber .50 M2 Machine Gun
071-100-0003(SL1)	Engage Targets with an M4 or M4A1 Carbine
071-100-0006(SL1)	Load an M4 or M4A1 Carbine
071-312-4027(SL1)	Load an M249 Machine Gun
071-313-3454(SL1)	Engage Targets with a Caliber .50 M2 Machine Gun
071-315-2308(SL1)	Engage Targets with an M16A1 or M16A2 Rifle Using a Night Vision Sight AN/PVS-4
071-326-0513(SL1)	Select Temporary Fighting Positions
071-331-0804(SL1)	Perform Surveillance Without the Aid of Electronic Devices
113-637-2001(SL1)	Communicate via a Tactical Radio

Individual Task(s)	
441-091-2000(SL2)	Defend Against Air Attack (Active)
805C-PAD-2060(SL2	Report Casualties
850-001-2000(SL2)	Employ Accident Prevention Measures and Risk Mgt Process

# Enlisted MOS: COM Skill Level: 3

Individual Task(s)	
071-326-3013(SL3)	CONDUCT A TACTICAL ROAD MARCH
071-410-0019(SL3)	Control Organic Fires
850-001-3001(SL3)	Control Mission Safety Hazard

#### Enlisted MOS: COM Skill Level: 4

Individual Task(s)	
850-001-4001(SL4)	Integrate Risk Mgt Into Platoon

### Officer MOS: COM Skill Level: Pre-Commissioned

Individual Task(s)	
01-9001.19-0001	Take Charge of a Platoon or Equivalent Organization
03-9003.02-0001	Manage Accident Risk in Unit Operations
03-9003.03-0001	Supervise the Management of Accident Risk in Unit Operations
04-3303.02-0014	Prepare Platoon or Company Combat Orders

### 55-2-C324.34-0001Conduct a Convoy

#### Enlisted MOS: COM Skill Level: 1

Individual Task(s)	
071-329-1030(SL1)	Navigate from One Point on the Ground to Another Point While Mounted
071-710-0006(SL1)	Plan Use of Night Vision Devices
113-637-2001(SL1)	Communicate via a Tactical Radio
551-88M-0005(SL1)	Operate a Vehicle in a Convoy

### Enlisted MOS: COM Skill Level: 2

Individual Task(s)	
031-503-3008(SL2)	IMPLEMENT MISSION-ORIENTED PROTECTIVE POSTURE
071-326-5502(SL2)	Issue a Fragmentary Order
071-326-5503(SL2)	Issue a Warning Order
071-326-5505(SL2)	Issue an Oral Operation Order
091-CLT-4029(SL2)	Supervise Preventive Maintenance Checks and Services (PMCS)
850-001-2000(SL2)	Employ Accident Prevention Measures and Risk Mgt Process

# Enlisted MOS: COM Skill Level: 3

Individual Task(s)

071-326-5805(SL3)	Conduct a Route Reconnaissance Mission
441-091-3000(SL3)	Supervise the Implementation of Air Defense Measures
551-88M-0001(SL3)	Lead a Convoy Serial/March Unit
850-001-3001(SL3)	Control Mission Safety Hazard

Individual Task(s)	
151-357-0001(SL4)	Supervise CSS Functions During Platoon Operations
551-721-4326(SL4)	PERFORM DUTIES AS CONVOY COMMANDER
850-001-4001(SL4)	Integrate Risk Mgt Into Platoon

### Officer MOS: COM Skill Level: Pre-Commissioned

Individual Task(s)	
01-7200.75-0100	Conduct Convoy Operations
01-7300.75-0500	Plan Convoy Operations
01-9001.19-0002	Take Charge of a Company, Staff Section, or Equivalent Sized Organization
03-4651.90-0001	Supervise Training and Licensing of Unit Equipment Operators
03-4966.90-0010	Supervise Preventive Maintenance Checks and Services
03-4995.90-0010	Direct Vehicle and Equipment Recovery Operations
03-9003.02-0001	Manage Accident Risk in Unit Operations
03-9003.03-0001	Supervise the Management of Accident Risk in Unit Operations
04-5030.00-2013	Implement Mission-Oriented Protective Posture Based on Threat or Direction
O4-3303.02-0040	Navigate with a Compass and Map

## 55-2-C325.34-0001Receive External Sling Load Resupply

# Enlisted MOS: COM Skill Level: 2

Individual Task(s)850-001-2000(SL2)Employ Accident Prevention Measures and Risk Mgt Process

### Enlisted MOS: COM Skill Level: 3

Individual Task(s)	
101-92Y-0002(SL3)	Plan Tactical Re-Supply Operations
850-001-3001(SL3)	Control Mission Safety Hazard

#### Enlisted MOS: COM Skill Level: 4

Individual Task(s)	
101-92Y-0001(SL4)	Supervise Supply Activities
151-357-0001(SL4)	Supervise CSS Functions During Platoon Operations
850-001-4001(SL4)	Integrate Risk Mgt Into Platoon

Individual Task(s)	
01-9001.19-0002	Take Charge of a Company, Staff Section, or Equivalent Sized Organization
03-9003.02-0001	Manage Accident Risk in Unit Operations

```
03-9003.03-0001 Supervise the Management of Accident Risk in Unit Operations
```

### 63-2-8001.34-0001 Perform Deployment Alert Activities

# Enlisted MOS: COM Skill Level: 1

Individual Task(s)	
071-331-1004(SL1)	Perform Duty as a Guard
301-371-1050(SL1)	IMPLEMENT OPERATIONS SECURITY (OPSEC) MEASURES

#### Enlisted MOS: COM Skill Level: 2

Individual Task(s)	
101-92Y-0006(SL2)	Inspect equipment for accountability, cleanliness, and serviceability
805C-PAD-2461(SL2	Maintain Accountability of Personnel (Status Report)
850-001-2000(SL2)	Employ Accident Prevention Measures and Risk Mgt Process

# Enlisted MOS: COM Skill Level: 3

Individual Task(s)	
850-001-3001(SL3)	Control Mission Safety Hazard

#### Enlisted MOS: COM Skill Level: 4

Individual Task(s)	
805C-PAD-1245(SL4	Support Unit And Family Readiness Through The Army Family Team Building (AFTB)
	Program
805C-PAD-4357(SL4	Manage Subordinate Soldier's Deployment Requirements
850-001-4001(SL4)	Integrate Risk Mgt Into Platoon

#### 63-2-8002.34-0001 Perform Personnel and Administrative Predeployment Activities

### Enlisted MOS: COM Skill Level: 2

Individual Task(s)	
850-001-2000(SL2)	Employ Accident Prevention Measures and Risk Mgt Process

#### Enlisted MOS: COM Skill Level: 3

Individual Task(s) 850-001-3001(SL3) Control Mission Safety Hazard

Individual Task(s)	
805C-PAD-1245(SL4	Support Unit And Family Readiness Through The Army Family Team Building (AFTB) Program
805C-PAD-4357(SL4	Manage Subordinate Soldier's Deployment Requirements
850-001-4001(SL4)	Integrate Risk Mgt Into Platoon

#### 63-2-8003.34-0001 Perform Predeployment Training Activities

#### Enlisted MOS: COM Skill Level: 2

Individual Task(s)850-001-2000(SL2)Employ Accident Prevention Measures and Risk Mgt Process

### Enlisted MOS: COM Skill Level: 3

Individual Task(s) 850-001-3001(SL3) Control Mission Safety Hazard

### Enlisted MOS: COM Skill Level: 4

Individual Task(s) 850-001-4001(SL4) Integrate Risk Mgt Into Platoon

#### 63-2-8004.34-0001 Perform Predeployment Supply Activities

### Enlisted MOS: COM Skill Level: 2

Individual Task(s) 850-001-2000(SL2) Employ Accident Prevention Measures and Risk Mgt Process

#### Enlisted MOS: COM Skill Level: 3

Individual Task(s) 850-001-3001(SL3) Control Mission Safety Hazard

#### Enlisted MOS: COM Skill Level: 4

Individual Task(s) 850-001-4001(SL4) Integrate Risk Mgt Into Platoon

### 63-2-8005.34-0001 Perform Predeployment Maintenance Activities

### Enlisted MOS: COM Skill Level: 2

Individual Task(s)	
091-CLT-4029(SL2)	Supervise Preventive Maintenance Checks and Services (PMCS)
850-001-2000(SL2)	Employ Accident Prevention Measures and Risk Mgt Process

## Enlisted MOS: COM Skill Level: 3

Individual Task(s) 850-001-3001(SL3) Control Mission Safety Hazard

Individual Task(s)	
091-CLT-3009(SL4)	Supervise Maintenance Operations
850-001-4001(SL4)	Integrate Risk Mgt Into Platoon

### 63-2-8006.34-0001 Prepare Vehicles and Equipment for Deployment

#### Enlisted MOS: COM Skill Level: 2

Individual Task(s)	
551-88N-0002(SL2)	Prepare for Unit Movement
850-001-2000(SL2)	Employ Accident Prevention Measures and Risk Mgt Process

### Enlisted MOS: COM Skill Level: 3

Individual Task(s)	
551-88N-0004(SL3)	Coordinate Unit Movement
850-001-3001(SL3)	Control Mission Safety Hazard

#### Enlisted MOS: COM Skill Level: 4

Individual Task(s)	
551-88N-0003(SL4)	Plan Unit Move
850-001-4001(SL4)	Integrate Risk Mgt Into Platoon

#### 63-2-8007.34-0001 Prepare Unit for Nontactical Move

#### Enlisted MOS: COM Skill Level: 1

Individual Task(s)	
071-329-1030(SL1)	Navigate from One Point on the Ground to Another Point While Mounted
551-88M-0005(SL1)	Operate a Vehicle in a Convoy

### Enlisted MOS: COM Skill Level: 2

Individual Task(s)	
091-CLT-4029(SL2)	Supervise Preventive Maintenance Checks and Services (PMCS)
101-92Y-0006(SL2)	Inspect equipment for accountability, cleanliness, and serviceability
191-379-4407(SL2)	PLAN CONVOY SECURITY OPERATIONS
191-379-4412(SL2)	PLAN STRAGGLER CONTROL OPERATIONS
551-88N-0002(SL2)	Prepare for Unit Movement
850-001-2000(SL2)	Employ Accident Prevention Measures and Risk Mgt Process

#### Enlisted MOS: COM Skill Level: 3

Individual Task(s)	
551-88M-0001(SL3)	Lead a Convoy Serial/March Unit
551-88N-0004(SL3)	Coordinate Unit Movement
850-001-3001(SL3)	Control Mission Safety Hazard

Individual Task(s)	
091-CLT-3009(SL4)	Supervise Maintenance Operations
551-721-4326(SL4)	PERFORM DUTIES AS CONVOY COMMANDER
551-88N-0003(SL4)	Plan Unit Move
850-001-4001(SL4)	Integrate Risk Mgt Into Platoon

#### 63-2-8008.34-0001 Conduct Nontactical Road March

#### Enlisted MOS: COM Skill Level: 1

Individual Task(s)	
071-329-1030(SL1)	Navigate from One Point on the Ground to Another Point While Mounted
113-637-2001(SL1)	Communicate via a Tactical Radio
551-88M-0005(SL1)	Operate a Vehicle in a Convoy

### Enlisted MOS: COM Skill Level: 2

Individual Task(s)	
091-CLT-4029(SL2)	Supervise Preventive Maintenance Checks and Services (PMCS)
191-376-4110(SL2)	Provide In-Transit Security
191-379-4407(SL2)	PLAN CONVOY SECURITY OPERATIONS
191-379-4412(SL2)	PLAN STRAGGLER CONTROL OPERATIONS
850-001-2000(SL2)	Employ Accident Prevention Measures and Risk Mgt Process

#### Enlisted MOS: COM Skill Level: 3

Individual Task(s)	
551-88M-0001(SL3)	Lead a Convoy Serial/March Unit
850-001-3001(SL3)	Control Mission Safety Hazard

### Enlisted MOS: COM Skill Level: 4

Individual Task(s)	
091-CLT-3009(SL4)	Supervise Maintenance Operations
551-721-4326(SL4)	PERFORM DUTIES AS CONVOY COMMANDER
850-001-4001(SL4)	Integrate Risk Mgt Into Platoon

### 63-2-8009.34-0001 Perform Sea Port of Embarkation Activities for Deployment

# Enlisted MOS: COM Skill Level: 2

Individual Task(s)	
101-92Y-0006(SL2)	Inspect equipment for accountability, cleanliness, and serviceability
551-88N-0002(SL2)	Prepare for Unit Movement
850-001-2000(SL2)	Employ Accident Prevention Measures and Risk Mgt Process

# Enlisted MOS: COM Skill Level: 3

Individual Task(s)

551-88N-0004(SL3)	Coordinate Unit Movement
850-001-3001(SL3)	Control Mission Safety Hazard

Individual Task(s) 850-001-4001(SL4) Integrate Risk Mgt Into Platoon

### 63-2-8010.34-0001 Perform Aerial Port of Embarkation Activities for Deployment

## Enlisted MOS: COM Skill Level: 2

Individual Task(s)	
101-92Y-0006(SL2)	Inspect equipment for accountability, cleanliness, and serviceability
551-88N-0002(SL2)	Prepare for Unit Movement
850-001-2000(SL2)	Employ Accident Prevention Measures and Risk Mgt Process

# Enlisted MOS: COM Skill Level: 3

Individual Task(s)	
551-88N-0004(SL3)	Coordinate Unit Movement
850-001-3001(SL3)	Control Mission Safety Hazard

#### Enlisted MOS: COM Skill Level: 4

Individual Task(s)	
551-88N-0003(SL4)	Plan Unit Move
850-001-4001(SL4)	Integrate Risk Mgt Into Platoon

#### 63-2-8011.34-0001 Perform Aerial Port of Debarkation Activities for Deployment

## Enlisted MOS: COM Skill Level: 2

Individual Task(s)	
101-92Y-0006(SL2)	Inspect equipment for accountability, cleanliness, and serviceability
551-88N-0002(SL2)	Prepare for Unit Movement
850-001-2000(SL2)	Employ Accident Prevention Measures and Risk Mgt Process

#### Enlisted MOS: COM Skill Level: 3

Individual Task(s)	
551-88N-0004(SL3)	Coordinate Unit Movement
850-001-3001(SL3)	Control Mission Safety Hazard

Individual Task(s)	
850-001-4001(SL4)	Integrate Risk Mgt Into Platoon

#### ARTEP 34-398-30-MTP

### 63-2-8012.34-0001 Perform Seaport of Debarkation Activities for Deployment

#### Enlisted MOS: COM Skill Level: 2

Individual Task(s)	
101-92Y-0006(SL2)	Inspect equipment for accountability, cleanliness, and serviceability
551-88N-0002(SL2)	Prepare for Unit Movement

#### Enlisted MOS: COM Skill Level: 3

Individual Task(s)	
551-88N-0004(SL3)	Coordinate Unit Movement

#### 63-2-8013.34-0001 Prepare Equipment Reception Team for Tactical Road March

# Enlisted MOS: COM Skill Level: 2

Individual Task(s)	
551-88N-0002(SL2)	Prepare for Unit Movement
850-001-2000(SL2)	Employ Accident Prevention Measures and Risk Mgt Process

#### Enlisted MOS: COM Skill Level: 3

Individual Task(s)	
551-88N-0004(SL3)	Coordinate Unit Movement

### 63-2-8014.34-0001 Perform Redeployment Personnel and Administrative Actions

### Enlisted MOS: COM Skill Level: 2

Individual Task(s)	
805C-PAD-2044(SL2	Recommend Individual for Award and/or Decoration
805C-PAD-2461(SL2	Maintain Accountability of Personnel (Status Report)

#### 63-2-8015.34-0001 Perform Redeployment Training Activities

#### Enlisted MOS: COM Skill Level: 2

Individual Task(s) 805C-PAD-2461(SL2 Maintain Accountability of Personnel (Status Report)

### Enlisted MOS: COM Skill Level: 4

Individual Task(s) 805C-PAD-1245(SL4

SL4 Support Unit And Family Readiness Through The Army Family Team Building (AFTB) Program

### 63-2-8016.34-0001 Perform Redeployment Supply Activities

Individual Task(s)	
091-CLT-4029(SL2)	Supervise Preventive Maintenance Checks and Services (PMCS)

### Enlisted MOS: COM Skill Level: 4

Individual Task(s)	
091-CLT-3009(SL4)	Supervise Maintenance Operations
101-92Y-0001(SL4)	Supervise Supply Activities

### 63-2-8017.34-0001 Perform Redeployment Maintenance Activities

### Enlisted MOS: COM Skill Level: 2

Individual Task(s)	
091-CLT-4029(SL2)	Supervise Preventive Maintenance Checks and Services (PMCS)
850-001-2000(SL2)	Employ Accident Prevention Measures and Risk Mgt Process

## Enlisted MOS: COM Skill Level: 4

Individual Task(s)	
091-CLT-3009(SL4)	Supervise Maintenance Operations

#### 63-2-8018.34-0001 Prepare Vehicles and Equipment for Redeployment

#### Enlisted MOS: COM Skill Level: 2

Individual Task(s)	
091-CLT-4029(SL2)	Supervise Preventive Maintenance Checks and Services (PMCS)
101-92Y-0006(SL2)	Inspect equipment for accountability, cleanliness, and serviceability
850-001-2000(SL2)	Employ Accident Prevention Measures and Risk Mgt Process

#### Enlisted MOS: COM Skill Level: 4

Individual Task(s)	
091-CLT-3009(SL4)	Supervise Maintenance Operations

# 63-2-8019.34-0001 Perform Sea Port of Embarkation Activities for Redeployment

Individual Task(s)	
091-CLT-4029(SL2)	Supervise Preventive Maintenance Checks and Services (PMCS)
101-92Y-0004(SL2)	Enforce Property Accountability Policies
101-92Y-0005(SL2)	Enforce Compliance with Property Accountability Policies
101-92Y-0006(SL2)	Inspect equipment for accountability, cleanliness, and serviceability
850-001-2000(SL2)	Employ Accident Prevention Measures and Risk Mgt Process
850-001-2000(SL2)	Employ Accident Prevention Measures and Risk Mgt Process

Individual Task(s)	
850-001-3001(SL3)	Control Mission Safety Hazard

### Enlisted MOS: COM Skill Level: 4

Individual Task(s)	
091-CLT-3009(SL4)	Supervise Maintenance Operations
850-001-4001(SL4)	Integrate Risk Mgt Into Platoon

#### 63-2-8020.34-0001 Perform Aerial Port of Embarkation Activities for Redeployment

### Enlisted MOS: COM Skill Level: 2

Individual Task(s)	
091-CLT-4029(SL2)	Supervise Preventive Maintenance Checks and Services (PMCS)
850-001-2000(SL2)	Employ Accident Prevention Measures and Risk Mgt Process

# Enlisted MOS: COM Skill Level: 3

Individual Task(s)	
551-88N-0004(SL3)	Coordinate Unit Movement
850-001-3001(SL3)	Control Mission Safety Hazard

## Enlisted MOS: COM Skill Level: 4

Individual Task(s)	
091-CLT-3009(SL4)	Supervise Maintenance Operations
850-001-4001(SL4)	Integrate Risk Mgt Into Platoon

### 63-2-8021.34-0001 Perform Aerial Port of Debarkation Activities for Redeployment

#### Enlisted MOS: COM Skill Level: 2

Individual Task(s)	
101-92Y-0006(SL2)	Inspect equipment for accountability, cleanliness, and serviceability
551-88N-0002(SL2)	Prepare for Unit Movement
850-001-2000(SL2)	Employ Accident Prevention Measures and Risk Mgt Process

### Enlisted MOS: COM Skill Level: 3

Individual Task(s)	
551-88N-0004(SL3)	Coordinate Unit Movement
850-001-3001(SL3)	Control Mission Safety Hazard

# Enlisted MOS: COM Skill Level: 4

Individual Task(s)

850-001-4001(SL4) Integrate Risk Mgt Into Platoon

#### 63-2-8022.34-0001 Perform Home Station Activities

# Enlisted MOS: COM Skill Level: 2

Individual Task(s)	
091-CLT-4029(SL2)	Supervise Preventive Maintenance Checks and Services (PMCS)
101-92Y-0004(SL2)	Enforce Property Accountability Policies
101-92Y-0005(SL2)	Enforce Compliance with Property Accountability Policies
101-92Y-0006(SL2)	Inspect equipment for accountability, cleanliness, and serviceability

#### 63-2-8023.34-0001 Perform Sea Port of Debarkation Activities for Redeployment

# Enlisted MOS: COM Skill Level: 2

Individual Task(s)	
101-92Y-0006(SL2)	Inspect equipment for accountability, cleanliness, and serviceability
551-88N-0002(SL2)	Prepare for Unit Movement
850-001-2000(SL2)	Employ Accident Prevention Measures and Risk Mgt Process

#### Enlisted MOS: COM Skill Level: 3

Individual Task(s)	
551-88N-0004(SL3)	Coordinate Unit Movement
850-001-3001(SL3)	Control Mission Safety Hazard

## Enlisted MOS: COM Skill Level: 4

Individual Task(s) 850-001-4001(SL4) Integrate Risk Mgt Into Platoon

#### 63-2-8024.34-0001 Perform Demobilization Station Activities

# Enlisted MOS: COM Skill Level: 2

Individual Task(s)	
101-92Y-0004(SL2)	Enforce Property Accountability Policies
101-92Y-0006(SL2)	Inspect equipment for accountability, cleanliness, and serviceability
551-88N-0002(SL2)	Prepare for Unit Movement
805C-PAD-2461(SL2	Maintain Accountability of Personnel (Status Report)

# Enlisted MOS: COM Skill Level: 3

Individual Task(s) 551-88N-0004(SL3) Coordinate Unit Movement

Individual Task(s) 551-88N-0003(SL4) Plan Unit Move

#### 63-2-8025.34-0001 Conduct Integration Activities

### Enlisted MOS: COM Skill Level: 1

Individual Task(s) 113-637-2001(SL1) Communicate via a Tactical Radio

### Enlisted MOS: COM Skill Level: 2

Individual Task(s) 805C-PAD-2461(SL2 Maintain Accountability of Personnel (Status Report)

#### Enlisted MOS: COM Skill Level: 4

Individual Task(s)	
151-357-0002(SL4)	Coordinate Combat Service Support (CSS) Operations
159-200-2020(SL4)	Integrate threat capabilities into mission planning.

#### 63-2-8026.34-0001 Conduct Staging Activities

#### Enlisted MOS: COM Skill Level: 1

Individual Task(s) 071-331-0815(SL1) Practice Noise, Light, and Litter Discipline

### Enlisted MOS: COM Skill Level: 2

Individual Task(s) 805C-PAD-2461(SL2 Maintain Accountability of Personnel (Status Report)

#### 63-2-8027.34-0001 Plan Unit Mobilization in a Peacetime Environment

#### Enlisted MOS: COM Skill Level: 2

Individual Task(s)	
551-88N-0002(SL2)	Prepare for Unit Movement
850-001-2000(SL2)	Employ Accident Prevention Measures and Risk Mgt Process

#### Enlisted MOS: COM Skill Level: 3

Individual Task(s) 551-88N-0004(SL3) Coordinate Unit Movement

# Enlisted MOS: COM Skill Level: 4

Individual Task(s)

551-88N-0003(SL4)	Plan Unit Move
850-001-4001(SL4)	Integrate Risk Mgt Into Platoon

### 63-2-8028.34-0001 Plan Unit Deployment Activities Upon Receipt of a Warning Order

### Enlisted MOS: COM Skill Level: 2

Individual Task(s)	
101-92Y-0006(SL2)	Inspect equipment for accountability, cleanliness, and serviceability
551-88N-0002(SL2)	Prepare for Unit Movement
850-001-2000(SL2)	Employ Accident Prevention Measures and Risk Mgt Process

## Enlisted MOS: COM Skill Level: 3

Individual Task(s) 551-88N-0004(SL3) Coordinate Unit Movement

# Enlisted MOS: COM Skill Level: 4

Individual Task(s)	
101-92Y-0001(SL4)	Supervise Supply Activities
551-88N-0003(SL4)	Plan Unit Move
850-001-4001(SL4)	Integrate Risk Mgt Into Platoon

#### 63-2-8029.34-0001 Plan Unit Redeployment

#### Enlisted MOS: COM Skill Level: 2

Individual Task(s)850-001-2000(SL2)Employ Accident Prevention Measures and Risk Mgt Process

### Enlisted MOS: COM Skill Level: 3

Individual Task(s)	
551-88N-0004(SL3)	Coordinate Unit Movement
850-001-3001(SL3)	Control Mission Safety Hazard

### Enlisted MOS: COM Skill Level: 4

Individual Task(s)	
551-88N-0003(SL4)	Plan Unit Move
850-001-4001(SL4)	Integrate Risk Mgt Into Platoon

### 71-3-C231.34-0001Perform Risk Management Procedures

Individual Task(s)	
850-001-2000(SL2)	Employ Accident Prevention Measures and Risk Mgt Process

Individual Task(s) 850-001-3001(SL3) Control Mission Safety Hazard

# Enlisted MOS: COM Skill Level: 4

Individual Task(s) 850-001-4001(SL4) Integrate Risk Mgt Into Platoon

# 71-3-C232.34-0001Maintain Operations Security

## Enlisted MOS: COM Skill Level: 1

Individual Task(s)	
052-191-1361(SL1)	CAMOUFLAGE YOURSELF AND YOUR INDIVIDUAL EQUIPMENT
052-191-1362(SL1)	CAMOUFLAGE EQUIPMENT
071-331-0815(SL1)	Practice Noise, Light, and Litter Discipline
113-637-2001(SL1)	Communicate via a Tactical Radio
301-371-1050(SL1)	IMPLEMENT OPERATIONS SECURITY (OPSEC) MEASURES

### Enlisted MOS: COM Skill Level: 3

Individual Task(s)	
052-195-3066(SL3)	DIRECT CONSTRUCTION OF NONEXPLOSIVE OBSTACLES
551-88M-0001(SL3)	Lead a Convoy Serial/March Unit

# Enlisted MOS: COM Skill Level: 4

Individual Task(s)	
551-721-4326(SL4)	PERFORM DUTIES AS CONVOY COMMANDER

Figure 2-4. Individual Task to Collective Task.

# **CHAPTER 3**

# **Mission Outlines / Training Plans**

3-1. <u>General.</u> The mission outline illustrates the relationships between the missions and their supporting tasks. The outline provides the trainer a diagram of the unit mission, example FTX and STXs, and the collective tasks that comprise them.

3-2. Long-range planning. Long-range planning allows commanders to provide timely input to the Army's various training resource systems and to provide a general direction for the training programs. The long-range plan consists of a calendar covering the planning period and the commander's formal guidance. To develop a long-range plan, the commander must first develop the unit's METL and conduct a training assessment. These two actions are the two principal inputs at the beginning of the planning process. FM 25-100 and other FM 25-Series manuals provide guidance on developing a unit's METL.

a. Develop Unit METL. The first step in developing a METL is analyzing all specified and implied missions and other guidance. Next, the unit's wartime mission is restated. After analyzing the unit's missions and external directives, a list of tasks is identified that must be accomplished if the unit is to successfully accomplish its wartime mission. Subordinate commanders and key NCOs participate in selecting the tasks. The task list is developed using the missions contained in Chapter 2 of the MTP; missions assigned to the company by contingency plans; and missions directed by higher headquarters' guidance. The commander reviews the task list and selects tasks essential to the unit's wartime mission. The selected tasks are forwarded to the next higher headquarters for approval. The tasks selected are the unit's METL, Figure 3-1.

(1) INT	ELLIGENCE.
1.	
(2) MA	NEUVER.
1.	Perform advance and quartering party activities.
2.	Establish company command post.
3.	Coordinate movement of subordinate elements.
4.	Supervise establishment of subordinate elements and company headquarters.
5.	Establish logistics operations centers and administrative areas.
(3) MO	BILITY AND SURVIVABILITY.
1.	Supervise operations security program.
2.	Supervise nuclear, biological, and chemical defense operations.
(4) CON	ABAT SERVICE SUPPORT.
1.	Coordinate internal logistics.
2.	Combat battlefield stress.
3.	Perform risk management procedures.
4.	Provide personnel service support.
5.	Provide administrative service support.
	Conduct command religious support program.
(5) CON	IMAND AND CONTROL.
1.	Conduct mission analysis.
2.	Conduct intelligence preparation of the battlefield.
3.	
4.	9 II (
5.	
6.	Develop logistics estimate.
7.	
8.	Develop supporting commander's operations estimate. Conduct hasty risk management
	(general assessment to support estimate).
9.	Prepare OPLAN/OPORD and annexes. Conduct deliberate risk management (detailed
	assessment to support OPLAN/OPORD).
	Develop road movement order.
	Develop occupation plan.
	Plan battalion area tactical operations.
	Plan rear area operations.
	Establish communications.
	Maintain communications.
	Provide command and control.
	Operate base cluster operations.
	Direct response to threat actions.
19.	Direct area damage control operations.

Figure 3-1. Example Battalion METL.

b. Establish Training Objectives. After the METL is identified, the commander establishes training objectives. The training objectives are conditions and standards which describe the situation or environment and ultimate outcome criteria the unit must meet to successfully perform the tasks. Training objectives and standards for METL can be obtained from the MTP, STP, higher headquarters command guidance and local SOP.

c. Conduct Training Assessment. The training assessment is the commander's continuous comparison of the unit's current proficiency with the proficiency required to fight and win on the battlefield. The commander, his staff and subordinate commanders assess the organization's current proficiency on mission essential tasks against the

required standard. The commander then indicates the current proficiency by rating each task as "T" (Trained), "P" (Practice Needed), "U" (Untrained), or "?" (Unknown). The outcome of the training assessment identifies the unit's training requirements, Figure 3-2.

		CURRENT TRAINING STATUS BATTLEFIELD OPERATING SYSTEMS								TRA ININ G STR ATE GY	
	Intel	Maneuver	Fire Support	Mob & Surv	Air Defense	CSS	C2		Ov	erall	
Mission Essential Tasks											
Supervise operations security program	Р	Т	Р	Р	Т	U	U			Р	
Coordinate internal logistics	Р	Т	Т	Р	U	Т	Т		,	Т	
Conduct mission analysis	U	Р	Т	Т	Т	Р	Т		,	Т	
Conduct intelligence preparation of the battlefield	?	U	?	?	?	?	?			?	
Legend: T	- Trained	Trained P - Practice Needed U - Untrained ? - Status Unknown									

Figure 3-2. Sample Commander's Training Assessment.

d. Develop Training Strategy and Commander's Guidance. The training strategy is developed using the outcome from the training assessment. With the training strategy, the commander and his staff establish training priorities by determining the minimum frequency each mission essential task will be trained during the upcoming planning period. It includes the commander's guidance which incorporates the commander's training vision. To develop unit goals, the commander must:

(1) Review higher commander's goals.

(2) Spell out in real-world terms what his unit will do to comply with the goals of higher commanders.

(3) List in broad terms his own goals for the unit. Figure 3-3 provides a sample of battalion goals.

Attain and sustain proficiency in all MTP missions.

Maintain a 90 percent OR rate.

Attain and sustain a 100 percent crew qualification.

Figure 3-3. Example Company Goals.

e. Establish Training Priorities. Priorities are established for training METL tasks by basing the priorities on training status, the criticality of the task and the relative training emphasis the task should receive. Figure 3-4 provides a sample training priority list.

TASK	SOURCE	TRAINING PRIORITY
Conduct Mission Analysis	MTP	2
Formulate Feasible Courses of	MTP	3
Action		
Develop Intelligence Estimate	MTP	4
Develop Personnel Estimate	MTP	5
Command and Control	MTP	1

Figure 3-4. Example Training Priority

f. Prepare long-range Planning Calendar. The long-range planning calendar is the coordinating tool for long-range planning. It is structured by long-range training events to identify time periods available for training mission essential tasks. The longrange planning calendar projects training events and activities of the unit for the upcoming 12 to 18 months. To prepare a long-range calendar, follow the steps outlined below:

(1) Select training events and activities to train the missions. At company level, the commander must project events that will enable him to achieve his goals.

(2) Assign time for subordinate platoons to train. Platoon leaders must be allowed to develop their training programs in support of the company-training program.

(3) Examine various training alternatives to make optimum use of the training support available to the unit. Available training resources must be compared against higher headquarters directed training, battalion directed training events, and subordinate level projected training events.

(4) Obtain approval of long-range plans from petroleum group.

(5) Issue guidance. Training guidance is issued to the staff and subordinate units with the long-range training calendar. This training guidance supplements the long-range training calendar and generally includes:

- (a) Training policies.
- (b) Types of mandatory training.
- (c) Training resource guidance.

- (d) Quotas for centralized training (schools).
- (e) Training goals.

3-3. <u>Short-range planning</u>. A short-range plan is prepared to address the immediate future (3 months). Short-range planning develops specific training objectives based on the goals and guidance prepared during long-range planning. The short-range plan adds more detail and may modify the long-range plan based on current assessments. Prepare the short-range plan as described below:

a. Review the training program, current unit proficiency, resources, and training environment.

(1) Review the training program described in the long-range planning process. This review determines if assessments made during long-range planning are still valid.

(2) Review previous short-range planning calendars for training accomplished, training preempted and lessons learned.

(3) Review current unit proficiency to update priorities.

(4) Review resources to determine if it is still possible to execute the program described on the long-range planning calendar.

(5) Review training environment again in this phase of planning because it takes on added importance as training events and activities approach. Factors that affect the training environment and that collectively impact on the training program are:

- (a) Personnel assigned.
- (b) Personnel turbulence.
- (c) Morale.
- (d) Education programs.
- (e) Mandatory training.
- (f) Visits, inspections, and tests.
- (g) Supplies and equipment.
- (h) Non-mission related activities.
- (i) Other programs.

b. Develop a detailed plan of action for short-range training plans. Prepare the detailed plan of action as described below:

(1) Examine events scheduled on the long-range training plan to determine if they are still valid.

(2) Transfer valid events to a short-range training/planning calendar.

(3) Determine desired outcomes for scheduled events.

(4) Analyze missions to determine related individual, leader, and collective tasks.

(5) Determine if there are any weaknesses. Select tasks to correct these identified weaknesses and to sustain selected individual, leader and unit strengths, as necessary.

(6) Select the specific training objectives for missions and tasks to be trained. The T&EOs in Chapter 5 provide the commander with the training objectives.

(7) Prepare a short-range training planning calendar or 3 monthly schedules. The short-range training planning calendar provides a detailed plan of action for the specified period.

(8) Review short-range plans with higher HQ.

(9) Issue guidance. This guidance specifically addresses how training will be accomplished.

3-4. <u>Near-term planning</u>. The final phase of planning is the execution of training. Using the short-range plan, prepare weekly training schedules.

a. Review the training program, unit proficiency, resources, and training environment. As in long-range and short-range planning, this review determines if previous assessments are still valid.

b. Finalize plans based upon the review of the training program. Determine the best sequence for training tasks, and complete the final coordination of the training events and activities.

c. Prepare trainers, O/Cs, OPFOR, and support personnel to know what is being trained, why it is being trained, and what their role in the training will be.

3-5. <u>Developing training exercises.</u> This section provides general procedures for the company leadership to use for FTX preparation and for the company supporting STXs.

Exercise plans are normally prepared during preparation of the short-range plan. Prepare the exercises as described below:

a. Selection of Missions and Tasks for Training. This was accomplished during the development of the long-range plan and refined during the development of the short-range plan.

b. Site Selection. Confirm selection of a training area.

c. Scenario Development. After missions and tasks are selected, prepare a detailed scenario for the exercise.

(1) List the missions, tasks, and events in the preferred sequence of occurrence.

(2) Identify events necessary for the control of the exercise. These events would normally include issuance of orders, AARs, and any other administrative or logistics action necessary to conduct the exercise.

(3) Prepare the exercise overlays which show the sequence of actions and terrain to be used for each event.

(4) Determine the estimated time for each event using the overlay and scenario. The total time is determined to ensure that the scenario can be completed in the time allocated for the exercise.

d. Selection of O/Cs and OPFOR. O/Cs and OPFOR are normally required for every FTX and STX when MILES is used. It is difficult for a company to provide these from its own resources. When O/Cs and OPFOR must be provided from within the company, unit leaders may have to serve as the O/Cs for their units and the OPFOR may be selected from personnel within the unit; non essential for attainment of the exercise objectives. Ideally, higher headquarters should provide O/Cs and OPFOR.

e. Preparation of the Control Plan. Control plans are developed to coordinate the actions of the training units, OPFOR, and O/Cs. The scenario is used and a detailed control plan is prepared. The control plan consist of:

(1) Detailed schedules of OPFOR actions.

(2) Detailed instructions for the OPFOR.

(3) Detailed schedule of unit activities.

(4) OPORDs and FRAGOs for friendly units. Normally, friendly unit actions are controlled through the issuance of OPORDs and FRAGOs.

f. Preparation of the Evaluation Plan. All training is evaluated, either internally or externally. The evaluation plan identifies the tasks to be evaluated, by whom, and at what time. The evaluation will consist of:

- (1) Specific instructions for the O/Cs.
- (2) A sequential list of T&EOs to be evaluated by each O/C.
- (3) Detailed time schedules for evaluation and AARs.

3-6. <u>Mission Outline</u>. Since unit training is mission oriented, the mission outline shows how task training contributes to the ability of the unit to perform its missions. The mission outline, Figure 3-5, provides the commander with a visual outline of a unit mission in the format that facilitates the planning and management of training.

# GENERAL SUPPORT MILITARY INTELLIGENCE COMPANY MISSION OUTLINE <u>PROVIDE INTELLIGENCE SUPPORT</u>

# FTX <u>CONDUCT COMPANY OPERATIONS</u> 34-2-E0001

### STX <u>PROVIDE INTELLIGENCE</u> 34-2-E0009

#### STX DEPLOY/REDEPLOY 34-2-E0010

Process Captured Documents and Equipment 19-3-3105.34-0001

Perform Direction Finding (DF) Operations with the AN/TSQ-138 Trailblazer 34-5-1600

> Execute Collection and Jamming (C&J) Platoon Operations 34-3-9000

Establish an Electronic Support (ES) or Electronic Attack (EA) Site 34-5-0800

Monitor Platoon Operational Status 34-3-0001

Conduct Voice Communications Intercept or Radio Direction Finding (RDF) using the AN/PRD-12 34-5-0803

Conduct HF or VHF Electronic Attack (EA) Operations Using the AN/TLQ-17A(V)3 34-5-0805 Perform Deployment Alert Activities 63-2-8001.34-0001

Perform Personnel and Administrative Predeployment Activities 63-2-8002.34-0001

Perform Predeployment Training Activities 63-2-8003.34-0001

Prepare Vehicles and Equipment for Deployment 63-2-8006.34-0001

Prepare Unit for Nontactical Move 63-2-8007.34-0001

Conduct Nontactical Road March 63-2-8008.34-0001

Perform Sea Port of Embarkation Activities for Deployment 63-2-8009.34-001 STX PROTECT THE FORCE 34-2-E0011

Conduct a Chemical Survey 03-2-C310.34-0001

Conduct Thorough Decontamination Operations 03-2-C312.34-0001

Use Passive Air Defense Measures 44-3-C220.34-0001

Conduct Operational Decontamination 03-3-C224.34-0001

al Prepare For Operations Under NBC Conditions 03-3-C201.34-0001

> Prepare For a Chemical Attack 03-3-C202.34-0001

> Take Active Combined Arms Air Defense Measures Against Hostile Aerial Platforms 44-3-C221.34-0001

Perform Limited Analysis of Reported Information 34-5-0806 Perform Aerial Port of Embarkation Activities for Deployment 63-2-8010.34-0001

Perform Aerial Port of Debarkation Activities for Deployment 63-2-8011.34-0001

Perform Seaport of Debarkation Activities for Deployment 63-2-8012.34-0001

Prepare Equipment Reception Team for Tactical Road March 63-2-8013.34-0001

Perform Redeployment Personnel and Administrative Actions 63-2-8014.34-0001

Perform Redeployment Training Activities 63-2-8015.34-0001

Perform Redeployment Supply Activities 63-2-8016.34-0001

> Perform Redeployment Maintenance Activities 63-2-8017.34-0001

Prepare Vehicles and Equipment for Redeployment 63-2-8018.34-0001

Perform Sea Port of Embarkation Activities for Redeployment 63-2-8019.34-0001

Perform Aerial Port of Embarkation Activities for Redeployment 63-2-8020.34-0001 Prepare For a Nuclear Attack 03-3-C206.34-0001

Respond To a Chemical Attack 03-3-C203.34-0001

Prepare For a Friendly Nuclear Strike 03-3-C205.34-0001

> Cross a Radiologically Contaminated Area 03-3-C208.34-0001

React to Smoke Operations 03-3-C209.34-0001

Respond to the Initial Effects of a Nuclear Attack 03-3-C223.34-0001

Respond to the Residual Effects of a Nuclear Attack 03-3-C222.34-0001

> Cross a Chemically Contaminated Area 03-3-C226.34-0001

Construct Wire Entanglements 05-3-0301.34-0001

Construct a Protective Obstacle 05-3-C230.34-0001

Conduct Chemical Reconnaissance 03-3-C225.34-0001 Perform Aerial Port of Debarkation Activities for Redeployment 63-2-8021.34-0001

Perform Home Station Activities 63-2-8022.34-0001

Perform Sea Port of Debarkation Activities for Redeployment 63-2-8023.34-0001

Perform Demobilization Station Activities 63-2-8024.34-0001

Conduct Low-Level Voice Intercept Team Air Insertion Operations 34-5-0817

Conduct Staging Activities 63-2-8026.34-0001

Plan Unit Mobilization in a Peacetime Environment 63-2-8027.34-0001

Plan Unit Deployment Activities Upon Receipt of a Warning Order 63-2-8028.34-0001

Plan Unit Redeployment 63-2-8029.34-0001

Establish a Low-Level Voice Intercept Collection Site 34-5-0802

Conduct Low-Level Voice Intercept Team Water Insertion Operations 34-5-0816

Figure 3-5. Provide Intelligence Support Mission Outline (continued)

Camouflage Vehicles and Equipment 05-2-C301.34-0001

> Disable Critical Equipment/Material 05-3-0210.34-0001

Prepare Crew Served Weapons Fighting Positions 05-5-0302.34-0001

STX
<b>COMMUNICATE</b>
34-2-E0012

Establish and Operate a
Single-Channel Voice Radio
Net
11-3-C302.34-0001

Install/Operate/Maintain a Single-Channel Voice Radio Station 11-5-0102.34-0001

Install/Operate/Maintain a Single Channel Ground and Airborne Radio System (SINCGARS) Frequency Hopping (FH) Net 11-3-1102.34-0001

Install/Operate/Maintain Frequency Modulated Radio Retransmission Station 11-5-0104.34-0001

Operate/Maintain/ Troubleshoot Platform with Appliqué, Precision, Lightweight GPS Receiver (PLGR) and SINCGARS System Improvement Program 11-5-0201.34-0001

Perform Passage of Lines

07-3-C229.34-0001

STX

MOVE

34-2-E0013

Move Tactically

07-3-C211.34-0001

Perform a Tactical Road March

07-3-C227.34-0001

Occupy Assembly Area

07-3-C228.34-0001

Conduct a Convoy 55-2-C324.34-0001

STX SUSTAIN/MAINTAIN/ <u>RESUPPLY</u> 34-2-E0014

Perform Field Sanitation Functions 08-2-R315.34-0001

Perform Unit Graves Registration (GRREG) Operations 10-2-C318.34-0001

Receive Airdrop Resupply 10-2-C319.34-0001

Provide Company Supply Support 10-2-C320.34-0001

> Maintain Company Strength 12-2-C321.34-0001

Maintain Troop Morale and Combat Capability 12-2-C338.34-0001

Maintain Platoon Strength 12-3-C216.34-0001

Manage Unit Maintenance Operations 43-2-C323.34-0001

Figure 3-5. Provide Intelligence Support Mission Outline (continued)

# STX <u>COMMAND AND</u> <u>CONTROL</u> 34-2-E0015

Execute General Support (GS) MI Company (HEAVY) Operations 34-2-9009

> Execute Collection and Jamming (C&J) Platoon Operations 34-3-9000

Execute Electronic Warfare (EW) Platoon Operations 34-3-9015

Establish Company Defensive Position 07-2-C314.34-0001

Defend Unit Position 07-3-C212.34-0001

Establish Unit Defense 07-3-C219.34-0001

Conduct Troop-Leading Procedures 17-3-0065.34-0001

Maintain Operations Security 71-3-C232.34-0001 Conduct Company Level Maintenance Operations (for Unit without a Maintenance Element) 43-2-C336.34-0001

Receive External Sling Load Resupply 55-2-C325.34-0001

Treat Casualties 08-2-0003.34-0001

Transport Casualties 08-2-C316.34-0001

Conduct Battlefield Stress Reduction and Prevention Procedures 08-2-R303.34-0001

Combat Battlefield Stress 12-3-C215.34-0001

Rearm/Resupply 17-3-1030.34-0001

Handle Enemy Prisoners of War 19-3-3106.34-0001

Perform Predeployment Supply Activities 63-2-8004.34-0001

Perform Predeployment Maintenance Activities 63-2-8005.34-0001

Perform Risk Management Procedures 71-3-C231.34-0001

Figure 3-5. Provide Intelligence Support Mission Outline (continued)

## **CHAPTER 4**

## Training Exercise

4-1. <u>General</u>. Training exercises are used to train and practice the performance of collective tasks. This MTP contains a sample Situational Training Exercise (STX). It is designed to assist in developing, sustaining, and evaluating the unit's mission proficiency. Table 4-1 lists an example STX by title, exercise number, and page number.

TITLE	EXERCISE NUMBER	PAGE
Move	STX 34-3-E0013	4-1

Table 4-1. Situational Training Exercise

4-2 <u>Situational Training Exercise</u>. STXs are short, scenario driven, mission-oriented, tactical exercises that train a group of closely related collective tasks. The STX provides the information for training the tasks that make up the critical wartime mission. The STX does the following important functions:

a. Provides repetitive training on the missions.

b. Allows training to focus on identified weaknesses.

c. Allows the unit to practice the collective tasks before conducting a higher echelon FTX.

d. Saves time by providing a majority of the information needed to develop a vehicle for training.

## Military Intelligence Company STX 34-3-E0013 Move

1. Objective. This example STX trains individual, collective, and leader tasks in the unit. It is used for internal and external evaluations.

2. Interface. This STX supports the company FTX 34-2-E0001, Conduct Platoon Operations

3. Training.

a. Guidance. The Trainer should review the individual, collective, and leader tasks performed during the STX. Then determine which tasks may require initial or refresher training.

(1) Individual training. Individual training should be soldier's manual tasks required to support this STX. The Individual-to-Collective Task Matrix in Chapter 2 should be used as a source for these individual tasks. Training should be hands-on and performance-oriented. During training, leaders assess soldiers' proficiency by evaluating task performance against the soldiers' manual standards, and provide feedback to the soldier. The individual training and evaluation program includes things such as common task tests and commander's evaluations

(2) Collective training. Collective training should be on the collective tasks required for the STX. Battle/crew drills and STXs are key tools for squad and platoon collective training. As with individual tasks, drills should be trained to standard with feedback provided as required. Collective tasks that could support this STX and mission, as well as other missions, are in the Mission-to-Collective Tasks Matrix in Chapter 2 and the Provide Intelligence Support outline in Chapter 3.

(3) Leader training. Leader training should be on the leader tasks required for the exercise as well as the individual tasks. One or all of the following methods trains leader tasks in the same manner as stated in paragraph 3(1) or:

(a) Classroom discussion on how to plan the exercise and implement unit SOPs. (FM 25-4, Chapter 2)

(b) Map reconnaissance that assists in terrain analysis and war-gaming. (Use map of the area where the STX will be conducted).

(c) Terrain board or sand table exercises that permit simulations or miniatures to be used to gain three-dimensional perspective in war-gaming and/or rehearsing the exercise. (Model the terrain board or sand table to match the terrain where the exercise will be conducted).

(d) Tactical exercises without troops allow leaders to train on the ground, practicing land navigation movement, reporting, and other leader actions. (FM 25-4, pages 40 through 44).

(e) Simulations and war-gaming teach leaders as part of a continuing officer and noncommissioned officer development program.

(f) Training extension courses present information and demonstrate how tasks are performed to standard using audiovisual equipment. (DA Pam 350-100)

b. Training tips. Tips for training and general instructions on how to prepare and accomplish the STX are:

(1) Know the requirements for infiltration (FM 7-70, paragraph 3-5), tactical movement (FM 7-70, paragraph 3-2), and consolidation and reorganization (FM 7-70, paragraphs 5-10 and 8-14).

(2) Conduct a leader's reconnaissance of the training area with squad leaders to ensure that you do not make time consuming mistakes.

(3) Review the standards for the T&EOs that support this exercise

(4) The exercise may be conducted with blank ammunition, without ammunition, or live fire. The use of ammunition is encouraged to add more realism to the exercise.

(5) The exercise may be conducted with or without MILES. MILES provides better feedback and should be used if available.

(6) The exercise can be conducted under all environmental conditions, both day and night, with or without NBC. This scenario involves an active NBC environment.

4. General Situation.

a. Contact with the enemy has been reestablished. Initial reports indicate that they are at 65 to 70 percent strength and have not been reinforced. Their defensive positions are not well established. They have the capability for indirect fire and CAS. The enemy has used chemicals and will probably do so again. A move is ordered to assist elsewhere. The unit is acting as part of a larger force and has indirect fire available. Figure 4-1 illustrates the graphic scenario of task performance in this exercise.

b. This exercise begins with the receipt of a company FRAGO and ends after consolidation and reorganization. An AAR should be held after completing the reorganization. A final AR should be conducted once all evaluation notes are compiled. If necessary, run portions of the exercise again until you are satisfied with your unit's performance. Table 4-2 provides a recommended sequence of T&EOs and time for each portion of the STX.

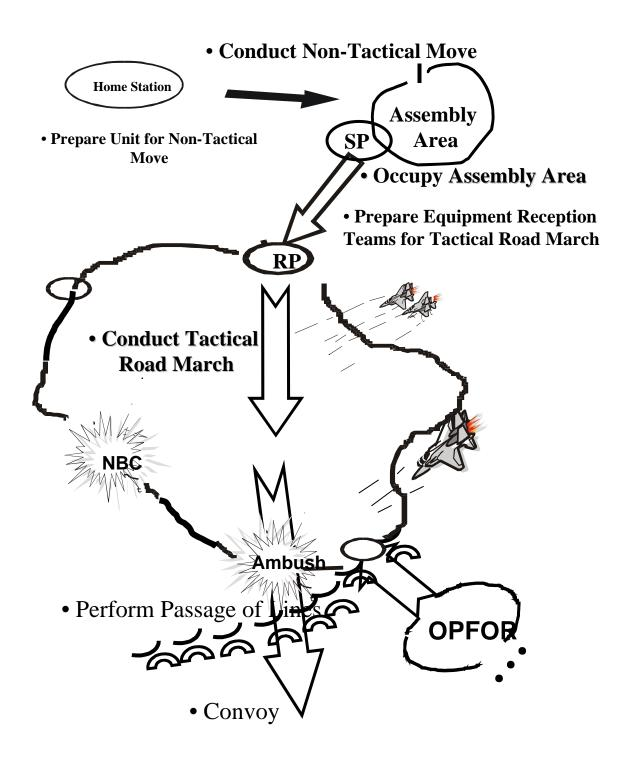


Figure 4-1. General FTX Scenario

SEQUENCE	EVENT	ESTIMATED TIME
drr1	Administrative Preparations	Pre FTX
2	Perform Risk Management	24 hrs.
3	Receive FRAGO	30 min
4	Conduct Mission Analysis	30 min.
5	Prepare Equipment	1 hr.
6	Occupy Assembly Area	30 min.
7	Issue Movement Order	20 min.
8	Intermediate AAR	30 min.
9	Conduct Non-Tactical Move	1 hr.
10	Intermediate AAR	1 hr.
11	Conduct Tactical Move	1 hr.
*12	React to Ambush	1 hr.
13	Final AAR	2 hrs.

\*Indicates these tasks are performed simultaneously with other tasks.

<u>NOTES</u>: Events are trained to standards, not time limitations. The time required to train an event varies based on METT-TC factors and the proficiency of the platoon. Additional time is required if large portions of the exercise are conducted at night, under limited visibility, or under MOPP conditions.

Table 4-2. Sequence of Events and Time for STX

5. Instructions for this STX are as follows:

a. This STX should be initially trained and rehearsed slowly, on open terrain, during good visibility, and with frequent explanations and critiques by leaders. This simple execution, combined with a thorough prebrief and chalk talks, constitutes the "crawl" stage of STX training. The "walk" phase of this STX entails conducting the training at closer to normal rates, on more difficult terrain, and with stops for explanation and critiques only when problems occur (except for planned AARs). The STX is executed under conditions as close to those expected in combat as possible for the "run" phase. The run phase used should be full operational security, camouflage, realistic time frames, distances, challenging terrain, an aggressive OPFOR, NBC environment, and movement distances. This exercise is conducted at full speed after conducting building block training (individual training, drills) to reach the run level of execution.

b. The T&EO standards for this exercise are in Chapter 5. These standards must be met to obtain the maximum benefits from the training.

c. This exercise should be conducted on a recurring basis to sustain proficiency. However, since many of the T&EOs in this STX will be trained in other STXs, practice may occur through integration rather than retraining the STX.

6. Support Requirements.

a. Ideally, the OPFOR replicates enemy forces in size and strength to realistically portray threat activities. (See Chapter 6).

b. At least one evaluator should be assigned to control OPFOR activities. The evaluator evaluates OPFOR actions, ensures realism, stresses safety, and assesses loss and damage.

c. OPFOR units should look and fight like the potential enemy. This assists soldiers in understanding threat tactics, doctrine and weapons systems. (See Chapter 6)

d. Minimum trainers/observer controllers: The company commander or platoon leader who will be the trainer and primary evaluator can conduct this exercise. At least one other observer controller is required with the OPFOR. Another platoon being trained or evaluated should be used as the platoon making the main attacks. This platoon will need an additional trainer or observer controller.

## **CHAPTER 5**

#### **Training and Evaluation Outlines**

5-1. <u>Introduction</u>. This chapter contains the training and evaluation outlines for the unit. T&EOs are the foundation of the MTP and the collective training of the units. T&EOs are training objectives (task, conditions, and standards) for the collective tasks which support critical wartime operations. The unit must master designated collective tasks to perform its critical wartime operations. T&EOs may be trained separately, in an STX, in an FTX, or in live-fire exercises. For collective live-fire standards, the trainer needs to refer to the applicable gunnery manual for the appropriate course of fire. Those standards and courses of fire need to be integrated into the training exercise.

5-2. <u>Structure</u>. The T&EOs in this chapter are listed in Table 5-1. The Mission-to-Collective Task Matrix in Chapter 2 lists the T&EOs required to train the critical wartime missions according to their specific BOS.

5-3. <u>Format</u>. The T&EOs are prepared for every collective task that supports critical wartime operation accomplishment. Each T&EO contains the following items:

a. Element. This identifies the unit or unit element(s) that performs the task.

b. Task. This is a description of the action to be performed by the unit, and provides the task number.

c. References. These are in parenthesis following the task number. The reference which contains the most information (primary reference) about the task is listed first and underlined. If there is only one reference do not underline the reference.

d. Iteration. Used to identify how many times the task is performed and evaluated during training. The "M" identifies when the task is performed in MOPP4.

e. Commander/Leader Assessment. This is used by the unit leadership to assess the proficiency of the unit in performing the task to standard. Assessments are subjective in nature and use all available evaluation data and submit leader input to develop an assessment of the organization's overall capability to accomplish the task. Use the following ratings:

(1) T - Trained. The unit is trained and has demonstrated its proficiency in accomplishing the task to wartime standards.

(2) P - Needs practice. The unit needs to practice the task. Performance has demonstrated that the unit does not achieve standard without some difficulty or has failed to perform some task steps to standard.

(3) U - Untrained. The unit cannot demonstrate an ability to achieve wartime proficiency.

f. Condition. A statement of the situation or environment in which the unit is to do the collective task.

g. Task standard.

(1) The task standard states the performance criteria that a unit must achieve to successfully execute the task. This overall standard should be the focus of training. It should be understood by every soldier.

(2) The trainer or evaluator determines the unit's training status using performance observation measurements (where applicable) and his judgment. The unit must be evaluated in the context of the METT-T conditions. These conditions should be as similar as possible for all evaluated elements. This will establish a common base line for unit performance.

h. Task Steps and Performance Measures. This is a listing of actions that is required to complete the task. These actions are stated in terms of observable performance for evaluating training proficiency. The task steps are arranged sequentially along with supporting individual tasks and their reference. Leader tasks within each T&EO are indicated by an asterisk (\*). Under each task step are listed the performance measures that must be accomplished to correctly perform the task step. If the unit fails to correctly perform one of these task steps to standard, it has failed to achieve the overall task standard.

i. GO/NO-GO column. This column is provided for annotating the platoon's performance of the task steps. Evaluate each performance measure for a task step and place an "X" in the appropriate column. A major portion of the performance measures must be marked a "GO" for the task step to be successfully performed.

j. Task performance/evaluation summary block. This block provides the trainer a means of recording the total number of task steps and performance measures evaluated and those evaluated as "GO". It also provides the evaluator a means to rate the units demonstrated performance as a "GO" or "NO-GO". It also provides the leader with a historical record for five training iterations.

k. Supporting Individual Tasks. This is a listing of all supporting individual tasks required to correctly perform the task. Listed are the reference, tasks number, and task title.

I. OPFOR standards. These standards specify overall OPFOR performance for each collective task. These standards ensure that OPFOR soldiers accomplish meaningful training and force the training unit to perform its task to standard or "lose" to the OPFOR. The OPFOR standards specify <u>what</u> must be accomplished -- not <u>how</u> it must be accomplished. The OPFOR must always attain its task standards, using tactics consistent with the type of enemy they are portraying.

5-4. <u>Use</u>. The T&EOs can be used to train or evaluate a single task. Several T&EOs can be used to train or evaluate a group of tasks such as an STX or FTX.

## **Develop Intelligence**

Develop intelligence	
Execute General Support (GS) MI Company (HEAVY) Operations (34-2-9009)	
Execute Collection and Jamming (C&J) Platoon Operations (34-3-9000)	
Execute Electronic Warfare (EW) Platoon Operations (34-3-9015)	5-16
Monitor Platoon Operational Status (34-3-0001)	5-20
Establish an Electronic Support (ES) or Electronic Attack (EA) Site (34-5-0800)	
Conduct Voice Communications Intercept or Radio Direction Finding (RDF) Using AN/TRQ-	
32A(V)2 (34-5-0801)	5-27
Conduct Voice Communications Intercept or Radio Direction Finding (RDF) Using the	
	F 20
AN/PRD-12 (34-5-0803)	5-30
Conduct HF OR VHF Electronic Attack (EA) Operations Using AN/TLQ-17A(V)3 (34-5-	
0805)	
Perform Direction Finding (DF) Operations with the AN/TSQ-138 Trailblazer (34-5-1600)	
Perform Limited Analysis of Reported Information (34-5-0806)	5-40
Deploy/Conduct Manauver	
Deploy/Conduct Maneuver	F 40
Execute Actions on Contact (17-3-1021.34-0001)	5-43
Move Tactically (07-3-C211.34-0001)	
Perform a Tactical Road March (07-3-C227.34-0001)	
Occupy Assembly Area (07-3-C228.34-0001)	
Perform Passage of Lines (07-3-C229.34-0001)	5-64
Establish a Low-Level Voice Intercept Collection Site (34-5-0802)	5-69
Conduct Low-Level Voice Intercept Team Water Insertion Operations (34-5-0816)	5-74
Conduct Low-Level Voice Intercept Team Air Insertion Operations (34-5-0817)	
Perform Deployment Alert Activities (63-2-8001.34-0001)	
Perform Personnel and Administrative Predeployment Activities (63-2-8002.34-0001)	
Perform Predeployment Training Activities (63-2-8003.34-0001)	
Perform Predeployment Supply Activities (63-2-8004.34-0001)	
Perform Predeployment Maintenance Activities (63-2-8005.34-0001)	
Prepare Vehicles and Equipment for Deployment (63-2-8006.34-0001)	
Prepare Unit for Nontactical Move (63-2-8007.34-0001)	
Conduct Nontactical Road March (63-2-8008.34-0001)	
Perform Sea Port of Embarkation Activities for Deployment (63-2-8009.34-0001)	
Perform Aerial Port of Embarkation Activities for Deployment (63-2-8010.34-0001)	5-108
Perform Aerial Port of Debarkation Activities for Deployment (63-2-8011.34-0001)	5-111
Perform Seaport of Debarkation Activities for Deployment (63-2-8012.34-0001)	5-114
Prepare Equipment Reception Team for Tactical Road March (63-2-8013.34-0001)	
Perform Redeployment Personnel and Administrative Actions (63-2-8014.34-0001)	
Perform Redeployment Training Activities (63-2-8015.34-0001)	
Perform Redeployment Supply Activities (63-2-8016.34-0001)	
Perform Redeployment Maintenance Activities (63-2-8017.34-0001)	5 123
Periori Redeployment Maintenance Activities (05-2-6017.34-0001)	
Prepare Vehicles and Equipment for Redeployment (63-2-8018.34-0001)	
Perform Sea Port of Embarkation Activities for Redeployment (63-2-8019.34-0001)	
Perform Aerial Port of Embarkation Activities for Redeployment (63-2-8020.34-0001)	
Perform Aerial Port of Debarkation Activities for Redeployment (63-2-8021.34-0001)	
Perform Home Station Activities (63-2-8022.34-0001)	5-147
Perform Sea Port of Debarkation Activities for Redeployment (63-2-8023.34-0001)	5-150
Perform Demobilization Station Activities (63-2-8024.34-0001)	5-153
Conduct Integration Activities (63-2-8025.34-0001)	

Conduct Staging Activities (63-2-8026.34-0001)	
Plan Unit Mobilization in a Peacetime Environment (63-2-8027.34-0001)	
Plan Unit Deployment Activities Upon Receipt of a Warning Order (63-2-8028.34-0001)	
Plan Unit Redeployment (63-2-8029.34-0001)	
Protoct the Earce	
Protect the Force Conduct a Chemical Survey (03-2-C310.34-0001)	E 171
Conduct a Chemical Survey (05-2-0310.34-0001) Conduct Thorough Decontamination Operations (03-2-C312.34-0001)	
Prepare for Operations Under Nuclear, Biological, and Chemical Conditions (03-3-C201.34-	
	5-181
Prepare for a Chemical Attack (03-3-C202.34-0001)	5-185
Respond to a Chemical Attack (03-3-C203.34-0001)	
Prepare for a Friendly Nuclear Strike (03-3-C205.34-0001)	
Prepare for Nuclear Attack (03-3-C206.34-0001)	
Cross a Radiologically Contaminated Area (03-3-C208.34-0001)	
React to Smoke Operations (03-3-C209.34-0001)	
Respond to the Residual Effects of a Nuclear Attack (03-3-C222.34-0001)	
Respond to the Initial Effects of a Nuclear Attack (03-3-C223.34-0001)	
Conduct Operational Decontamination (03-3-C224.34-0001)	5-212
Conduct Chemical Reconnaissance (03-3-C225.34-0001)	5-218
Cross a Chemically Contaminated Area (03-3-C226.34-0001)	5-223
Camouflage Vehicles and Equipment (05-2-C301.34-0001)	5-227
Disable Critical Equipment/Material (05-3-0210.34-0001)	5-231
Construct Wire Entanglements (05-3-0301.34-0001)	5-234
Construct a Protective Obstacle (05-3-C230.34-0001)	
Prepare Crew Served Weapons Fighting Positions (05-5-0302.34-0001)	
Establish Company Defensive Position (07-2-C314.34-0001)	
Defend Unit Position (07-3-C212.34-0001)	
Establish Unit Defense (07-3-C219.34-0001)	5-258
Install/Operate/Maintain Frequency Modulated Radio Retransmission Station (11-5- 0104.34-0001)	E 264
Operate/Maintain/Troubleshoot Platform with Applique, Precision Lightweight GPS Receiver	
(PLGR) and SINCGARS System Improvement Program (SIP) (11-5-0201.34-0001)	5-268
Process Captured Documents and Equipment (19-3-3105.34-0001)	
Handle Enemy Prisoners of War (19-3-3106.34-0001)	
Use Passive Air Defense Measures (44-3-C220.34-0001)	
Take Active Combined Arms Air Defense Measures Against Hostile Aerial Platforms (44-3-	
C221.34-0001)	5-281
,	
Perform CSS and Sustainment	F 000
Conduct Assembly Area Activities (17-2-2000.34-0001) Treat Casualties (08-2-0003.34-0001)	
Transport Casualties (08-2-0003.34-0001)	0-290 5 209
Conduct Battlefield Stress Reduction and Prevention Procedures (08-2-R303.34-0001)	
Perform Field Sanitation Functions (08-2-R315.34-0001)	
Perform Unit Graves Registration (GRREG) Operations (10-2-C318.34-0001)	
Receive Airdrop Resupply (10-2-C319.34-0001)	
Provide Company Supply Support (10-2-C320.34-0001)	5-317
Maintain Company Strength (12-2-C321.34-0001)	
Maintain Troop Morale and Combat Capability (12-2-C338.34-0001)	
Combat Battlefield Stress (12-3-C215.34-0001)	
Maintain Platoon Strength (12-3-C216.34-0001)	
Rearm/Resupply (17-3-1030.34-0001)	
Conduct Company-Level Maintenance Operations [For Unit without a Maintenance Element]	
(43-2-C336.34-0001)	
Receive External Sling Load Resupply (55-2-C325.34-0001)	
Perform Risk Management Procedures (71-3-C231.34-0001)	5-345

# **Exercise Command and Control**

Establish and Operate a Single Channel Voice Radio Net with Single Channel Ground and	
Airborne Radio System (SINCGARS) System Implementation Program (SIP) (11-2-	
C302.34-0001)	5-347
Install/Operate/Maintain a Single Channel Ground and Airborne Radio System (SINCGARS)	
Frequency Hopping (FH) Net (11-3-1102.34-0001)	5-350
Establish and Operate a Single Channel Voice Radio Net (11-3-C302.34-0001)	5-355
Install/Operate/Maintain a Single Channel Voice Radio Station (FM) (11-5-0102.34-0001)	5-358
Operate the Company Command Post (17-2-3808.34-0002)	5-362
Conduct Troop-Leading Procedures (17-3-0065.34-0001)	5-367
Conduct a Convoy (55-2-C324.34-0001)	5-375
Maintain Operations Security (71-3-C232.34-0001)	5-382
Install/Operate/Maintain a Single Channel Voice Radio Station (FM) (11-5-0102.34-0001) Operate the Company Command Post (17-2-3808.34-0002) Conduct Troop-Leading Procedures (17-3-0065.34-0001) Conduct a Convoy (55-2-C324.34-0001)	5-358 5-362 5-367 5-375

Figure 5-1. List of T&EO's

## **ELEMENT: COMPANY HEADQUARTERS**

TASK:	Execute General Support (GS)	MI Company (HEAVY) Operation	is (34-2-9009)
	(FM 34-1)	(FM 34-10-15)	(FM 34-10-3)

ITERATION:	1	2	3	4	5	М	(Circle)
COMMANDER/LEADER ASSESSM	ENT:		Т	Ρ	U		(Circle)

**CONDITIONS:** The general support military intelligence company is deployed in support of division operations in a joint or combined Force Theater of operations. A battalion operations order or fragmentary order has been issued. A threat exists. Some iterations of this task should be performed in MOPP4.

**TASK STANDARDS:** Successfully deployed assets and provided timely intelligence and electronic warfare support to the division for the duration of the mission or tactical deployment.

TASK STEPS AND PERFORMANCE MEASURES	GO	NO-GO
<ol> <li>Employ general support military intelligence assets in support of division operations.</li> </ol>		
2. Ensure communications are established.		
<ul> <li>* 3. Supervise the deployment of electronic warfare platoon assets in the division sector.</li> </ul>		
* 4. Supervise the deployment of collection and jamming platoon assets in the division sector.		
* 5. Supervise the deployment of human intelligence assets in the division sector.		
6. Coordinate intelligence and electronic warfare support to the division.		
* 7. Commander ensures coordination is conducted with other friendly forces for intelligence and electronic warfare site selection in the division area of operations.		
8. Monitor company operational status.		

TASK PERFORMANCE / EVALUATION SUMMARY BLOCK							
ITERATION	1	2	3	4	5	М	TOTAL
TOTAL TASK STEPS EVALUATED							
TOTAL TASK STEPS "GO"							
TRAINING STATUS "GO"/"NO-GO"							

"\*" indicates a leader task step.

#### SUPPORTING INDIVIDUAL TASKS

Task Number	Task Title	References
01-0401.20-0001	Direct Unit Air Defense	STP 21-II-MQS
		STP 21-I-MQS
01-1940.00-1001	Supervise Construction of Obstacles	STP 21-II-MQS
		STP 21-I-MQS

#### SUPPORTING INDIVIDUAL TASKS

	SOLLOKTING INDIVIDUAL LASKS	
Task Number	Task Title	References
01-3301.02-0011	Defend a Company Position	STP 21-II-MQS
		STP 21-I-MQS
01-4965.90-0001	Supervise Unit Maintenance Operations	STP 21-II-MQS
		STP 21-I-MQS
01-9001.17-0003	Build a Cohesive Unit or Organization	STP 21-II-MQS
	· · · · · · · · · · · · · · · · · · ·	STP 21-I-MQS
01-9001.19-0002	Take Charge of a Company, Staff Section, or	STP 21-II-MQS
01 0001.10 0002	Equivalent Sized Organization	
	Equivalent bized organization	STP 21-I-MQS
01-9007.01-0250	Brief to Inform, Persuade, or Direct	STP 21-II-MQS
01-9007.01-0230	Dher to morn, reistade, or Direct	STP 21-I-MQS
01-9017.02-0002	Conduct a Dattle Analysia	STP 21-II-MQS
01-9017.02-0002	Conduct a Battle Analysis	
00 0470 04 4005	Denferme Wentime Other anth Assessmenting at theit	STP 21-I-MQS
03-0170.01-1005	Perform Wartime Strength Accounting at Unit	STP 21-II-MQS
	Level	
		STP 21-I-MQS
03-4995.90-0010	Direct Vehicle and Equipment Recovery	STP 21-II-MQS
	Operations	
		STP 21-I-MQS
03-5105.00-0002	Direct Field Feeding Operations	STP 21-II-MQS
		STP 21-I-MQS
03-8310.00-9000	Supervise Unit Preventive Medicine and Field	STP 21-II-MQS
	Sanitation Procedures	
		STP 21-I-MQS
03-9001.10-0004	Apply the Ethical Decision-Making Process as	STP 21-II-MQS
	a Commander or Staff Officer	
		STP 21-I-MQS
03-9001.11-0002	Establish a Positive Command Climate	STP 21-II-MQS
		STP 21-I-MQS
03-9001.12-0003	Communicate Effectively as a Commander or	STP 21-II-MQS
	Staff Officer	•··· =· ··· •••
		STP 21-I-MQS
03-9001.13-0001	Solve Problems Using the Military Problem	STP 21-II-MQS
00 0001110 0001	Solving Process	
	Bolving Process	STP 21-I-MQS
03-9001.14-0002	Motivate Subordinates to Accomplish Unit	STP 21-II-MQS
05-3001.14-0002	Missions	
	1013510115	STP 21-I-MQS
03-9003.02-0001	Manage Accident Risk in Unit Operations	STP 21-II-MQS
03-9003.02-0001	Manage Accident Risk in Onit Operations	
02 0002 02 0001	Supervise the Management of Assident Disk	STP 21-I-MQS
03-9003.03-0001	Supervise the Management of Accident Risk	STP 21-II-MQS
	in Unit Operations	
		STP 21-I-MQS
04-3303.02-0014	Prepare Platoon or Company Combat Orders	STP 21-II-MQS
		STP 21-I-MQS
04-3303.02-0037	Navigate While Mounted	STP 21-II-MQS
		STP 21-I-MQS
04-5030.00-2013	Implement Mission-Oriented Protective	STP 21-II-MQS
	Posture Based on Threat or Direction	
		STP 21-I-MQS
071-326-5502(SL2)	Issue a Fragmentary Order	STP 21-24-SMCT
071-326-5503(SL2)	Issue a Warning Order	STP 21-24-SMCT
071-326-5505(SL2)	Issue an Oral Operation Order	STP 21-24-SMCT
. ,	-	

### SUPPORTING INDIVIDUAL TASKS

## Tack Title

Task Number	Task Title	References
071-326-5705(SL2)	Establish an Observation Post	STP 21-24-SMCT
071-329-1019(SL2)	Use a Map Overlay	STP 21-24-SMCT
071-332-5000(SL3)	Prepare an Operation Overlay	STP 21-24-SMCT
071-332-5021(SL3)	Prepare a Situation Map	STP 21-24-SMCT
071-410-0012(SL3)	Conduct Occupation of an Assembly Area	STP 21-24-SMCT
081-831-1047(SL4)	SUPERVISE THE IMPLEMENTATION OF	STP 21-24-SMCT
	PREVENTIVE MEDICINE POLICIES	
091-CLT-3009(SL4)	Supervise Maintenance Operations	STP 21-24-SMCT
101-92Y-0001(SL4)	Supervise Supply Activities	STP 21-24-SMCT
101-92Y-0002(SL3)	Plan Tactical Re-Supply Operations	STP 21-24-SMCT
101-CLT-0198(SL4)	Supervise Tactical Feeding Operation	STP 21-24-SMCT
113-637-2001(SL1)	Communicate via a Tactical Radio	STP 21-1-SMCT
151-357-0002(SL4)	Coordinate Combat Service Support (CSS) Operations	STP 21-24-SMCT
159-200-2020(SL4)	Integrate threat capabilities into mission planning.	STP 21-24-SMCT
181-105-2002(SL2)	Conduct Combat Operations According to the Law of War	STP 21-24-SMCT
301-371-1000(SL1)	REPORT INTELLIGENCE INFORMATION	STP 21-1-SMCT
301-371-1052(SL1)	PROTECT CLASSIFIED INFORMATION AND MATERIAL	STP 21-1-SMCT
301-371-1150(SL3)	IDENTIFY INTELLIGENCE AND ELECTRONIC WARFARE (IEW) ASSETS	STP 21-24-SMCT
301-371-1200(SL2)	PROCESS CAPTURED MATERIEL	STP 21-24-SMCT
441-091-3000(SL3)	Supervise the Implementation of Air Defense Measures	STP 21-24-SMCT
805C-PAD-2461(SL2	Maintain Accountability of Personnel (Status Report)	STP 21-24-SMCT
805C-PAD-4595(SL4	Supervise Cross-leveling of Personnel	STP 21-24-SMCT
850-001-2000(SL2)	Employ Accident Prevention Measures and Risk Mgt Process	STP 21-24-SMCT
850-001-3001(SL3)	Control Mission Safety Hazard	STP 21-24-SMCT
850-001-4001(SL4)	Integrate Risk Mgt Into Platoon	STP 21-24-SMCT
S1-9011.07-0001	Describe the Brigade Fight	STP 21-II-MQS
	6 6	STP 21-I-MQS
S3-9001.18-0002	Minimize Combat Stress	STP 21-II-MQS
		STP 21-I-MQS
S3-9060.00-1000	Conduct Small Unit Combat Operations According to the Law of War	STP 21-II-MQS
		STP 21-I-MQS

### SUPPORTING COLLECTIVE TASKS

Task Number	Task Title	References
34-5-0800	Establish an Electronic Support (ES) or Electronic Attack (EA) Site	ARTEP 34-113-12-MTP
		ARTEP 34-114-30-MTP
		ARTEP 34-144-30-MTP
		ARTEP 34-353-30-MTP
		ARTEP 34-355-MTP
		ARTEP 34-358-30-MTP
		ARTEP 34-388-30-MTP
		ARTEP 34-398-30-MTP

### SUPPORTING COLLECTIVE TASKS

Task Number	Task Title	References
34-5-0801	Conduct Voice Communications Intercept or Radio Direction Finding (RDF) Using	ARTEP 34-398-31-MTP ARTEP 34-113-12-MTP
	AN/TRQ-32A(V)2	ARTEP 34-114-30-MTP
		ARTEP 34-144-30-MTP
		ARTEP 34-353-30-MTP
		ARTEP 34-355-MTP
		ARTEP 34-358-30-MTP
		ARTEP 34-388-30-MTP
		ARTEP 34-398-30-MTP
04 5 0005		ARTEP 34-398-31-MTP
34-5-0805	Conduct HF OR VHF Electronic Attack ( EA) Operations Using AN/TLQ-17A(V)3	ARTEP 34-113-12-MTP
		ARTEP 34-114-30-MTP
		ARTEP 34-144-30-MTP
		ARTEP 34-353-30-MTP
		ARTEP 34-355-MTP
		ARTEP 34-358-30-MTP ARTEP 34-388-30-MTP
		ARTEP 34-388-30-MTP ARTEP 34-398-30-MTP
		ARTEP 34-398-30-MTP ARTEP 34-398-31-MTP
34-5-0806	Perform Limited Analysis of Reported	ARTEP 34-113-11-MTP
	Information	ARTEP 34-113-12-MTP
		ARTEP 34-114-30-MTP
		ARTEP 34-144-30-MTP
		ARTEP 34-353-30-MTP
		ARTEP 34-355-MTP
		ARTEP 34-358-30-MTP
		ARTEP 34-388-30-MTP
		ARTEP 34-398-30-MTP
		ARTEP 34-398-31-MTP
34-5-1600	Perform Direction Finding (DF) Operations with the AN/TSQ-138 Trailblazer	ARTEP 34-113-12-MTP
		ARTEP 34-114-30-MTP
		ARTEP 34-388-30-MTP
		ARTEP 34-398-30-MTP
		ARTEP 34-398-31-MTP

#### **OPFOR TASKS AND STANDARDS**

**TASK:** Conduct Electronic Warfare (34-OPFOR-1012)

**CONDITION:** OPFOR employs collection and direction finding assets (ground and air), to monitor and locate enemy forces.

**STANDARD:** The positions of enemy command, intelligence, and logistics units were located. The locations of the positions were forwarded to OPFOR headquarters. Jamming signals were used against enemy radio receivers. Enemy radio nets were monitored and all information of intelligence value was reported to OPFOR HQ.

TASK: Conduct Aerial Reconnaissance (34-OPFOR-1007)

**CONDITION:** OPFOR HQ requires intelligence on the location and identification of enemy elements. Aircraft is dispatched to take photographs and conduct a visual inspection of enemy area.

**STANDARD:** Located and photographed enemy positions in assigned sectors, to include: support and storage bases and command and control facilities. Visual checks were conducted when possible. The enemy was not engaged. Priority Intelligence Requests and other Information Requirements were reported to OPFOR HQ.

**TASK:** Gather Intelligence (34-OPFOR-1008)

**CONDITION:** OPFOR elements, operating in the rear area, are planning attacks on enemy bases. Information is needed before plans are finalized.

**STANDARD:** All Priority Intelligence Requests and other intelligence requirements were identified. Passed through any outpost, defensive wire, or warning device undetected. Moved to an observation point that offered cover and concealment and was close enough to gather required information. Gathered data which answered intelligence requirements. Withdrew from area undetected. All information of value was reported to OPFOR headquarters.

TASK: Conduct Air Attacks (34-OPFOR-1006)

**CONDITION:** OPFOR elements in the rear area have forwarded the coordinates of enemy facilities/elements. OPFOR aircraft have been dispatched to attack enemy installations or convoys.

**STANDARD:** Support sites, command and control facilities, and/or convoys were located. Attack runs on designated targets were conducted. Enemy equipment, supplies, and vehicles were destroyed and enemy personnel were killed.

**TASK:** Disrupt Enemy Movement and Operations Using Persistent and Non-Persistent Chemical Weapons (34-OPFOR-1001)

**CONDITION:** Conventional artillery weapons or aircraft are available to deliver chemical weapons. Routes and key bases in the rear area have been selected.

**STANDARD:** Chemical agents were delivered into targeted areas. The movement of enemy supplies and equipment to forward areas was delayed by disrupting command and control systems. Enemy movement was successfully channeled into predesignated ambush areas. Enemy supplies and equipment were contaminated. A high rate of casualties were inflicted on enemy forces.

TASK: Attack (34-OPFOR-1010)

**CONDITION:** Enemy rear area support base has been located. PIR's and other intelligence requirements have been obtained by OPFOR patrols. Element has automatic and anti-armor weapons, and light mortars. Element is approximately the size of two platoons.

**STANDARD:** An attack plan was developed. An attack was initiated using a scheme of maneuver that exploited enemy flanks, gaps, and weaknesses. Covered and concealed routes were used to approach enemy areas. Employed indirect fire to support attack. Penetrated enemy defenses. Destroyed equipment and supplies, inflicted casualties, isolated the support base, and blocked reinforcements. The enemy unit was forced to displace.

TASK: Maintain Contact (34-OPFOR-1011)

**CONDITION:** OPFOR element is tactically engaged with enemy base defense forces. Enemy forces are withdrawing under pressure.

**STANDARD:** The enemy forces were engaged decisively. As the enemy withdrew, the unit or force advanced maintaining contact.

TASK: Conduct Raid (34-OPFOR-1009)

**CONDITION:** OPFOR element has occupied an objective rally point and has orders to conduct a raid on a rear area base.

**STANDARD:** Enemy forces were surprised. Assaulted enemy support base and accomplished assigned tasks. Specified equipment and supplies were destroyed. Decisive engagement was avoided. All personnel were withdrawn from the area within the prescribed time. The collected intelligence data satisfied the Priority Intelligence Requirements.

## **ELEMENT:** THREE C&J PLT HQ

TASK: Execute (FM 34- (FM 34- (FM 34-	40-3)	ning (C&J) Platoon ( (FM 34-13) (FM 34-40-9)	Operat	ions	` (F	9000) M 34-3 M 34-8	'		
	ITERATION:		1	2	3	4	5	М	(Circle)
	COMMANDER/L	EADER ASSESSM	ENT:		Т	Р	U		(Circle)

**CONDITIONS:** Given a deployed collection and jamming platoon, as a part of the military intelligence company supporting a brigade or division in a theater of operations. Communications are established, as required, with the military intelligence battalion S3, analysis and control element, and Analytical Control Team for receiving mission taskings and reporting gathered intelligence. Some iterations of this task should be performed in MOPP4.

**TASK STANDARDS:** Successfully deployed assets and provided effective electronic support, electronic attack, and limited analysis and reporting of intelligence gathered as tasked by the ACE for the duration of the tactical mission and/or deployment. Reports are broadcast to the Division ACE and/or BDE ACT as appropriate.

TASK STEPS AND PERFORMANCE MEASURES	GO	NO-GO
<ul> <li>* 1. Plan, coordinate, and supervise electronic support or electronic attack operations.</li> </ul>		
2. Establish a tactical special compartmented information facility.		
3. Establish secure data and voice communications using the TSQ-175.		
4. Direct emplacement of Signal Intelligence and electronic attack teams.		
* 5. Platoon leader effects coordination with other friendly forces for intelligence and electronic warfare site selection and communication in the division or supported brigade area of operation.		
* 6. Supervise limited analysis of reported information.		
* 7. Monitor and report platoon operational status.		

TASK PERFORMANCE / EVALUATION SUMMARY BLOCK							
ITERATION 1 2 3 4 5 M TOTAL							TOTAL
TOTAL TASK STEPS EVALUATED							
TOTAL TASK STEPS "GO"							
TRAINING STATUS "GO"/"NO-GO"							

"\*" indicates a leader task step.

#### SUPPORTING INDIVIDUAL TASKS

Task Number
01-9001.17-0003

**Task Title** Build a Cohesive Unit or Organization

References STP 21-II-MQS STP 21-I-MQS

#### SUPPORTING INDIVIDUAL TASKS

Task Number 01-9001.19-0002	Task Title           Take Charge of a Company, Staff Section, or	References STP 21-II-MQS
	Equivalent Sized Organization	
		STP 21-I-MQS
01-9007.01-0250	Brief to Inform, Persuade, or Direct	STP 21-II-MQS
		STP 21-I-MQS
01-9017.02-0002	Conduct a Battle Analysis	STP 21-II-MQS
		STP 21-I-MQS
03-5105.00-0002	Direct Field Feeding Operations	STP 21-II-MQS
		STP 21-I-MQS
03-8310.00-9000	Supervise Unit Preventive Medicine and Field Sanitation Procedures	STP 21-II-MQS
		STP 21-I-MQS
03-9001.10-0004	Apply the Ethical Decision-Making Process as a Commander or Staff Officer	STP 21-II-MQS
		STP 21-I-MQS
03-9001.12-0003	Communicate Effectively as a Commander or Staff Officer	STP 21-II-MQS
		STP 21-I-MQS
03-9001.13-0001	Solve Problems Using the Military Problem Solving Process	STP 21-II-MQS
		STP 21-I-MQS
03-9001.14-0002	Motivate Subordinates to Accomplish Unit Missions	STP 21-II-MQS
		STP 21-I-MQS
03-9003.02-0001	Manage Accident Risk in Unit Operations	STP 21-II-MQS
		STP 21-I-MQS
04-3303.02-0014	Prepare Platoon or Company Combat Orders	STP 21-II-MQS
		STP 21-I-MQS
04-3303.02-0037	Navigate While Mounted	STP 21-II-MQS
		STP 21-I-MQS
04-5030.00-2013	Implement Mission-Oriented Protective Posture Based on Threat or Direction	STP 21-II-MQS
		STP 21-I-MQS
04-5030.00-2017	Prepare for Nuclear, Biological, or Chemical Attack	STP 21-II-MQS
		STP 21-I-MQS
071-332-5000(SL3)	Prepare an Operation Overlay	STP 21-24-SMCT
071-332-5021(SL3)	Prepare a Situation Map	STP 21-24-SMCT
101-92Y-0001(SL4)	Supervise Supply Activities	STP 21-24-SMCT
101-92Y-0002(SL3)	Plan Tactical Re-Supply Operations	STP 21-24-SMCT
101-CLT-0198(SL4)	Supervise Tactical Feeding Operation	STP 21-24-SMCT
113-637-2001(SL1)	Communicate via a Tactical Radio	STP 21-1-SMCT
151-357-0001(SL4)	Supervise CSS Functions During Platoon Operations	STP 21-24-SMCT
181-105-2002(SL2)	Conduct Combat Operations According to the Law of War	STP 21-24-SMCT
301-371-1000(SL1)	REPORT INTELLIGENCE INFORMATION	STP 21-1-SMCT
301-371-1052(SL1)	PROTECT CLASSIFIED INFORMATION AND MATERIAL	STP 21-1-SMCT
441-091-3000(SL3)	Supervise the Implementation of Air Defense Measures	STP 21-24-SMCT
805C-PAD-2461(SL2	Maintain Accountability of Personnel (Status Report)	STP 21-24-SMCT

#### SUPPORTING INDIVIDUAL TASKS

Task Number	Task Title	References
805C-PAD-4595(SL4	Supervise Cross-leveling of Personnel	STP 21-24-SMCT
850-001-2000(SL2)	Employ Accident Prevention Measures and Risk Mgt Process	STP 21-24-SMCT
850-001-3001(SL3)	Control Mission Safety Hazard	STP 21-24-SMCT
850-001-4001(SL4)	Integrate Risk Mgt Into Platoon	STP 21-24-SMCT
S1-9011.07-0001	Describe the Brigade Fight	STP 21-II-MQS
		STP 21-I-MQS
S3-9001.18-0002	Minimize Combat Stress	STP 21-II-MQS
		STP 21-I-MQS
S3-9060.00-1000	Conduct Small Unit Combat Operations According to the Law of War	STP 21-II-MQS
	-	STP 21-I-MQS

### SUPPORTING COLLECTIVE TASKS: NONE

#### **OPFOR TASKS AND STANDARDS**

TASK: Conduct Electronic Warfare (34-OPFOR-1012)

**CONDITION:** OPFOR employs collection and direction finding assets (ground and air), to monitor and locate enemy forces.

**STANDARD:** The positions of enemy command, intelligence, and logistics units were located. The locations of the positions were forwarded to OPFOR headquarters. Jamming signals were used against enemy radio receivers. Enemy radio nets were monitored and all information of intelligence value was reported to OPFOR HQ.

**TASK:** Disrupt Enemy Movement and Operations Using Tactical Nuclear Weapons (34-OPFOR-1002)

**CONDITION:** Orders have been received to use tactical nuclear weapons in the enemy's rear. Key locations have been identified.

**STANDARD:** Tactical nuclear missiles were delivered on target. Movement of equipment and supplies was disrupted or delayed to forward areas. Enemy equipment and supplies were destroyed. A high rate of nuclear casualties was inflicted among enemy troops.

TASK: Conduct Air Attacks (34-OPFOR-1006)

**CONDITION:** OPFOR elements in the rear area have forwarded the coordinates of enemy facilities/elements. OPFOR aircraft have been dispatched to attack enemy installations or convoys.

**STANDARD:** Support sites, command and control facilities, and/or convoys were located. Attack runs on designated targets were conducted. Enemy equipment, supplies, and vehicles were destroyed and enemy personnel were killed.

**TASK:** Disrupt Enemy Movement and Operations Using Persistent and Non-Persistent Chemical Weapons (34-OPFOR-1001)

**CONDITION:** Conventional artillery weapons or aircraft are available to deliver chemical weapons. Routes and key bases in the rear area have been selected. **STANDARD:** Chemical agents were delivered into targeted areas. The movement of enemy supplies and equipment to forward areas was delayed by disrupting command and control systems. Enemy movement was successfully channeled into predesignated ambush areas. Enemy supplies and equipment were contaminated. A high rate of casualties were inflicted on enemy forces.

**TASK:** Conduct Aerial Reconnaissance (34-OPFOR-1007)

**CONDITION:** OPFOR HQ requires intelligence on the location and identification of enemy elements. Aircraft is dispatched to take photographs and conduct a visual inspection of enemy area.

**STANDARD:** Located and photographed enemy positions in assigned sectors, to include: support and storage bases and command and control facilities. Visual checks were conducted when possible. The enemy was not engaged. Priority Intelligence Requests and other Information Requirements were reported to OPFOR HQ.

**TASK:** Conduct Raid (34-OPFOR-1009)

**CONDITION:** OPFOR element has occupied an objective rally point and has orders to conduct a raid on a rear area base.

**STANDARD:** Enemy forces were surprised. Assaulted enemy support base and accomplished assigned tasks. Specified equipment and supplies were destroyed. Decisive engagement was avoided. All personnel were withdrawn from the area within the prescribed time. The collected intelligence data satisfied the Priority Intelligence Requirements.

### **ELEMENT:** EW PLT HQ

TASK: Execute Electronic Warfare (E)	<i>N</i> ) Platoon Operations	(34-3	-9015)				
( <u>FM 34-40-7</u> )	(FM 34-13)		```	M 34-3	'		
(FM 34-40-3)	(FM 34-40-9)		(F	M 34-8	3)		
(FM 34-80)							
ITERATION:	1	2	3	4	5	М	(Circle)
COMMANDER/LE	ADER ASSESSMENT:		Т	Ρ	U		(Circle)

**CONDITIONS:** Given a deployed electronic warfare platoon, as a part of the general support military intelligence company, supporting a division in a theater of operations. Communications are established, as required, with the military intelligence battalion S3, analysis and control element, and transcription and analysis team for receiving mission taskings and reporting gathered intelligence. Some iterations of this task should be performed in MOPP4.

**TASK STANDARDS:** Successfully deployed assets and provided effective electronic support and limited analysis of intelligence, as tasked by the military intelligence battalion S3 for the duration of the tactical mission and/or deployment.

TASK STEPS AND PERFORMANCE MEASURES	GO	NO-GO
* 1. Plan, coordinate, and supervise electronic warfare operations.		
2. Establish a tactical special compartmented information facility.		
3. Establish communications with the TSQ-175.		
* 4. Direct emplacement of electronic warfare teams.		
* 5. Coordinate intelligence and electronic warfare support to the division.		
* 6. Platoon leader effects coordination with other friendly units for intelligence and electronic warfare site selection in the division area of operation.		
* 7. Supervise limited analysis of reported information.		
* 8. Monitor platoon operational status.		

TASK PERFORMANCE / EVALUATION SUMMARY BLOCK							
ITERATION	1	2	3	4	5	м	TOTAL
TOTAL TASK STEPS EVALUATED							
TOTAL TASK STEPS "GO"							
TRAINING STATUS "GO"/"NO-GO"							

"\*" indicates a leader task step.

#### SUPPORTING INDIVIDUAL TASKS

Task Number	Task Title	References
01-9001.17-0003	Build a Cohesive Unit or Organization	STP 21-II-MQS
	-	STP 21-I-MQS
01-9001.19-0002	Take Charge of a Company, Staff Section, or Equivalent Sized Organization	STP 21-II-MQS

#### SUPPORTING INDIVIDUAL TASKS

	SUFFORTING INDIVIDUAL TASKS	
Task Number	Task Title	References
		STP 21-I-MQS
01-9007.01-0250	Brief to Inform, Persuade, or Direct	STP 21-II-MQS
		STP 21-I-MQS
01-9017.02-0002	Conduct a Battle Analysis	STP 21-II-MQS
00 5405 00 0000	Direct Field Feeding Operations	STP 21-I-MQS
03-5105.00-0002	Direct Field Feeding Operations	STP 21-II-MQS
02 0240 00 0000	Currentian Unit Dreventive Medicine and Field	STP 21-I-MQS
03-8310.00-9000	Supervise Unit Preventive Medicine and Field Sanitation Procedures	STP 21-II-MQS
	Samalion Flocedules	STP 21-I-MQS
03-9001.10-0004	Apply the Ethical Decision-Making Process as	STP 21-II-MQS
	a Commander or Staff Officer	
		STP 21-I-MQS
03-9001.12-0003	Communicate Effectively as a Commander or	STP 21-II-MQS
	Staff Officer	
		STP 21-I-MQS
03-9001.13-0001	Solve Problems Using the Military Problem	STP 21-II-MQS
	Solving Process	
	-	STP 21-I-MQS
03-9001.14-0002	Motivate Subordinates to Accomplish Unit	STP 21-II-MQS
	Missions	
		STP 21-I-MQS
03-9003.02-0001	Manage Accident Risk in Unit Operations	STP 21-II-MQS
		STP 21-I-MQS
04-3303.02-0014	Prepare Platoon or Company Combat Orders	STP 21-II-MQS
04 0000 00 0007	N. S. S. S. MARTIN, N. S. S. S. S.	STP 21-I-MQS
04-3303.02-0037	Navigate While Mounted	STP 21-II-MQS
04-5030.00-2013	Implement Mission Oriented Protective	STP 21-I-MQS STP 21-II-MQS
04-3030.00-2013	Implement Mission-Oriented Protective Posture Based on Threat or Direction	31F 21-11-101Q3
	Fosture based on Threat of Direction	STP 21-I-MQS
04-5030.00-2017	Prepare for Nuclear, Biological, or Chemical	STP 21-II-MQS
04 0000.00 2017	Attack	
		STP 21-I-MQS
071-332-5000(SL3)	Prepare an Operation Overlay	STP 21-24-SMCT
071-332-5021(SL3)	Prepare a Situation Map	STP 21-24-SMCT
101-92Y-0001(SL4)	Supervise Supply Activities	STP 21-24-SMCT
101-92Y-0002(SL3)	Plan Tactical Re-Supply Operations	STP 21-24-SMCT
101-CLT-0198(SL4)	Supervise Tactical Feeding Operation	STP 21-24-SMCT
113-637-2001(SL1)	Communicate via a Tactical Radio	STP 21-1-SMCT
151-357-0001(SL4)	Supervise CSS Functions During Platoon	STP 21-24-SMCT
	Operations	
181-105-2002(SL2)	Conduct Combat Operations According to the	STP 21-24-SMCT
204 274 4000(814)	Law of War	
301-371-1000(SL1)	REPORT INTELLIGENCE INFORMATION	STP 21-1-SMCT
301-371-1052(SL1)	PROTECT CLASSIFIED INFORMATION AND MATERIAL	STP 21-1-SMCT
441-091-3000(SL3)	Supervise the Implementation of Air Defense	STP 21-24-SMCT
TTI-081-3000(SL3)	Measures	01F 21-24-010101
805C-PAD-2461(SL2	Maintain Accountability of Personnel (Status	STP 21-24-SMCT
	Report)	
805C-PAD-4595(SL4	Supervise Cross-leveling of Personnel	STP 21-24-SMCT

### SUPPORTING INDIVIDUAL TASKS

Task Number	Task Title	References
850-001-2000(SL2)	Employ Accident Prevention Measures and Risk Mgt Process	STP 21-24-SMCT
850-001-3001(SL3)	Control Mission Safety Hazard	STP 21-24-SMCT
850-001-4001(SL4)	Integrate Risk Mgt Into Platoon	STP 21-24-SMCT
S1-9011.07-0001	Describe the Brigade Fight	STP 21-II-MQS
		STP 21-I-MQS
S3-9001.18-0002	Minimize Combat Stress	STP 21-II-MQS
		STP 21-I-MQS
S3-9060.00-1000	Conduct Small Unit Combat Operations According to the Law of War	STP 21-II-MQS
		STP 21-I-MQS

#### SUPPORTING COLLECTIVE TASKS: NONE

#### **OPFOR TASKS AND STANDARDS**

**TASK:** Conduct Electronic Warfare (34-OPFOR-1012)

**CONDITION:** OPFOR employs collection and direction finding assets (ground and air), to monitor and locate enemy forces.

**STANDARD:** The positions of enemy command, intelligence, and logistics units were located. The locations of the positions were forwarded to OPFOR headquarters. Jamming signals were used against enemy radio receivers. Enemy radio nets were monitored and all information of intelligence value was reported to OPFOR HQ.

**TASK:** Disrupt Enemy Movement and Operations Using Tactical Nuclear Weapons (34-OPFOR-1002)

**CONDITION:** Orders have been received to use tactical nuclear weapons in the enemy's rear. Key locations have been identified.

**STANDARD:** Tactical nuclear missiles were delivered on target. Movement of equipment and supplies was disrupted or delayed to forward areas. Enemy equipment and supplies were destroyed. A high rate of nuclear casualties was inflicted among enemy troops.

TASK: Conduct Air Attacks (34-OPFOR-1006)

**CONDITION:** OPFOR elements in the rear area have forwarded the coordinates of enemy facilities/elements. OPFOR aircraft have been dispatched to attack enemy installations or convoys.

**STANDARD:** Support sites, command and control facilities, and/or convoys were located. Attack runs on designated targets were conducted. Enemy equipment, supplies, and vehicles were destroyed and enemy personnel were killed.

**TASK:** Disrupt Enemy Movement and Operations Using Persistent and Non-Persistent Chemical Weapons (34-OPFOR-1001)

**CONDITION:** Conventional artillery weapons or aircraft are available to deliver chemical weapons. Routes and key bases in the rear area have been selected. **STANDARD:** Chemical agents were delivered into targeted areas. The movement of enemy supplies and equipment to forward areas was delayed by disrupting command and control systems. Enemy movement was successfully channeled into predesignated ambush areas. Enemy supplies and equipment were contaminated. A high rate of casualties were inflicted on enemy forces.

TASK: Conduct Aerial Reconnaissance (34-OPFOR-1007)

**CONDITION:** OPFOR HQ requires intelligence on the location and identification of enemy elements. Aircraft is dispatched to take photographs and conduct a visual inspection of enemy area.

**STANDARD:** Located and photographed enemy positions in assigned sectors, to include: support and storage bases and command and control facilities. Visual checks were conducted when possible. The enemy was not engaged. Priority Intelligence Requests and other Information Requirements were reported to OPFOR HQ.

**TASK:** Conduct Raid (34-OPFOR-1009)

**CONDITION:** OPFOR element has occupied an objective rally point and has orders to conduct a raid on a rear area base.

**STANDARD:** Enemy forces were surprised. Assaulted enemy support base and accomplished assigned tasks. Specified equipment and supplies were destroyed. Decisive engagement was avoided. All personnel were withdrawn from the area within the prescribed time. The collected intelligence data satisfied the Priority Intelligence Requirements.

#### ELEMENTS: THREE C&J PLT HQ EW PLT HQ EW PLATOON HQ

**TASK:** Monitor Platoon Operational Status (34-3-0001)(FM 34-80)

ITERATION:	1	2	3	4	5	Μ	(Circle)
COMMANDER/LEADER ASSESS	MENT:		т	Р	U		(Circle)

**CONDITIONS:** The MI platoon is either attached to a supported task force, or part of a task organized MI Company supporting a brigade combat team or divisional operations. Some iterations of this task should be performed in MOPP4.

**TASK STANDARDS:** Provided support in accordance with the commander's intent as expressed in the operations order. Platoon leaders ensured unit maintenance was adequate for platoon to perform mission successfully.

TASK STEPS AND PERFORMANCE MEASURES	GO	NO-GO
* 1. Platoon leader ensures maximum support is being provided to combat maneuver battalions.		
NOTE: This is accomplished with assistance from the platoon sergeant even though some degree of operational control over platoon assets is lost because of attachment		
to maneuver elements. a. Receive daily operational status reports from team leaders or through the supported command or S2.		
<ul><li>b. Maintain and monitor personnel and equipment status of teams.</li><li>c. Monitor movement of teams when task organization changes are executed.</li></ul>		
<ul> <li>* 2. Squad leaders request maintenance assistance from the military intelligence battalion and ensure all assigned equipment is operational.</li> <li>a. Request technical assistance when unit has a low material readiness rate or other nonstandard conditions exist.</li> <li>b. Request maintenance assistance from the maintenance platoon of the supported unit when on site repair exceeds teams capability.</li> </ul>		
<ul> <li>* 3. Squad leaders coordinate with supported unit for maintenance support teams for on site repairs of vehicle and communications equipment.</li> <li>a. Request maintenance assistance to identify and resolve maintenance- related difficulties.</li> </ul>		
<ul> <li>b. Contact the supported unit for replacement and supply of all class I through class X supplies.</li> </ul>		
<ul> <li>c. Coordinate with platoon leader/platoon sergeant for evacuation and replacement of equipment as required.</li> </ul>		

TASK PERFORMANCE / EVALUATION SUMMARY BLOCK							
ITERATION 1 2 3 4 5 M TOTAL							TOTAL
TOTAL TASK STEPS EVALUATED							
TOTAL TASK STEPS "GO"							
TRAINING STATUS "GO"/"NO-GO"							

"\*" indicates a leader task step.

# SUPPORTING INDIVIDUAL TASKS

Task Number	Task Title	References
01-9001.17-0003	Build a Cohesive Unit or Organization	STP 21-II-MQS
		STP 21-I-MQS
01-9001.19-0002	Take Charge of a Company, Staff Section, or	STP 21-II-MQS
01-9001.19-0002		31F 21-11-101Q3
	Equivalent Sized Organization	
		STP 21-I-MQS
01-9007.01-0250	Brief to Inform, Persuade, or Direct	STP 21-II-MQS
		STP 21-I-MQS
01-9017.02-0002	Conduct a Battle Analysis	STP 21-II-MQS
0.00.00		STP 21-I-MQS
03-5105.00-0002	Direct Field Feeding Operations	STP 21-II-MQS
03-5105.00-0002	Direct Field Feeding Operations	
		STP 21-I-MQS
03-8310.00-9000	Supervise Unit Preventive Medicine and Field	STP 21-II-MQS
	Sanitation Procedures	
		STP 21-I-MQS
03-9001.10-0004	Apply the Ethical Decision-Making Process as	STP 21-II-MQS
	a Commander or Staff Officer	
		STP 21-I-MQS
~~~~~		
03-9001.12-0003	Communicate Effectively as a Commander or	STP 21-II-MQS
	Staff Officer	
		STP 21-I-MQS
03-9001.13-0001	Solve Problems Using the Military Problem	STP 21-II-MQS
	Solving Process	
	Colving 1 100000	STP 21-I-MQS
00 0004 44 0000	Martineta Ondere Regionality Assessmental Hart	
03-9001.14-0002	Motivate Subordinates to Accomplish Unit	STP 21-II-MQS
	Missions	
		STP 21-I-MQS
03-9003.02-0001	Manage Accident Risk in Unit Operations	STP 21-II-MQS
	C I	STP 21-I-MQS
04-3303.02-0014	Prepare Platoon or Company Combat Orders	STP 21-II-MQS
010000.020011	riopare riacearer company compare oracio	STP 21-I-MQS
04 2202 02 0027	Novigete While Mounted	
04-3303.02-0037	Navigate While Mounted	STP 21-II-MQS
		STP 21-I-MQS
04-5030.00-2013	Implement Mission-Oriented Protective	STP 21-II-MQS
	Posture Based on Threat or Direction	
		STP 21-I-MQS
04-5030.00-2017	Prepare for Nuclear, Biological, or Chemical	STP 21-II-MQS
0.00000000000	Attack	
		STP 21-I-MQS
071 222 5000(81 2)	Property on Operation Overlay	STP 21-24-SMCT
071-332-5000(SL3)	Prepare an Operation Overlay	
071-332-5021(SL3)	Prepare a Situation Map	STP 21-24-SMCT
101-92Y-0001(SL4)	Supervise Supply Activities	STP 21-24-SMCT
101-92Y-0002(SL3)	Plan Tactical Re-Supply Operations	STP 21-24-SMCT
101-CLT-0198(SL4)	Supervise Tactical Feeding Operation	STP 21-24-SMCT
113-637-2001(SL1)	Communicate via a Tactical Radio	STP 21-1-SMCT
151-357-0001(SL4)	Supervise CSS Functions During Platoon	STP 21-24-SMCT
	Operations	
191 105 2022(2) 2)	•	
181-105-2002(SL2)	Conduct Combat Operations According to the	STP 21-24-SMCT
	Law of War	
301-371-1000(SL1)	REPORT INTELLIGENCE INFORMATION	STP 21-1-SMCT
301-371-1052(SL1)	PROTECT CLASSIFIED INFORMATION	STP 21-1-SMCT
	AND MATERIAL	

## SUPPORTING INDIVIDUAL TASKS

Task Number	Task Title	References
441-091-3000(SL3)	Supervise the Implementation of Air Defense Measures	STP 21-24-SMCT
805C-PAD-2461(SL2	Maintain Accountability of Personnel (Status Report)	STP 21-24-SMCT
805C-PAD-4595(SL4	Supervise Cross-leveling of Personnel	STP 21-24-SMCT
850-001-2000(SL2)	Employ Accident Prevention Measures and Risk Mgt Process	STP 21-24-SMCT
850-001-3001(SL3)	Control Mission Safety Hazard	STP 21-24-SMCT
850-001-4001(SL4)	Integrate Risk Mgt Into Platoon	STP 21-24-SMCT
S1-9011.07-0001	Describe the Brigade Fight	STP 21-II-MQS
		STP 21-I-MQS
S3-9001.18-0002	Minimize Combat Stress	STP 21-II-MQS
		STP 21-I-MQS
S3-9060.00-1000	Conduct Small Unit Combat Operations According to the Law of War	STP 21-II-MQS
	-	STP 21-I-MQS

### SUPPORTING COLLECTIVE TASKS: NONE

### **OPFOR TASKS AND STANDARDS**

**TASK:** Conduct Electronic Warfare (34-OPFOR-1012)

**CONDITION:** OPFOR employs collection and direction finding assets (ground and air), to monitor and locate enemy forces.

**STANDARD:** The positions of enemy command, intelligence, and logistics units were located. The locations of the positions were forwarded to OPFOR headquarters. Jamming signals were used against enemy radio receivers. Enemy radio nets were monitored and all information of intelligence value was reported to OPFOR HQ.

TASK: Disrupt Enemy Movement and Operations Using Tactical Nuclear Weapons (34-OPFOR-1002)

**CONDITION:** Orders have been received to use tactical nuclear weapons in the enemy's rear. Key locations have been identified.

**STANDARD:** Tactical nuclear missiles were delivered on target. Movement of equipment and supplies was disrupted or delayed to forward areas. Enemy equipment and supplies were destroyed. A high rate of nuclear casualties was inflicted among enemy troops.

#### ELEMENTS: THREE VOICE COLL TMS THREE HF/VHF ECM TMS FIVE EW TEAMS

TASK: Establish an Electronic Supp	oort (ES) or Electronic Att	ack (E/	A) Site	(34-5	-0800	)	
( <u>FM 34-10</u> )	(FM 34-10-2)		· ·	M 34-1	,		
(FM 34-40-3) (FM 34-8)	(FM 34-40-7)		(F	M 34-4	10-9)		
(							
ITERATION:	1	2	3	4	5	М	(Circle)
COMMANDER/	:	Т	Р	U		(Circle)	

**CONDITIONS:** Team has arrived at the tactical intelligence and electronic warfare-operating site. Hazards such as a nuclear, biological, or chemical environment, limited visibility, night, inclement weather, and opposing force can exist. Some iterations of this task should be performed in MOPP4.

**TASK STANDARDS:** Site was operational within time standards established by the analysis and control team or company command post.

TASK STEPS AND PERFORMANCE MEASURES	GO	NO-GO
<ol> <li>Conduct map reconnaissance of the area of operations.         <ul> <li>a. Locate the general site assigned by the supported unit.</li> <li>b. Locate the target areas.</li> <li>c. Analyze the terrain to determine specific site employment ensuring line-of-site is maintained with target areas.</li> </ul> </li> </ol>		
<ul> <li>* 2. Select specific collection site. The team leader selects primary, alternate, and supplementary sites by conducting ground reconnaissance of the specific location. The following factors should be considered in selecting specific sites: <ul> <li>a. Maximum coverage of the target areas;</li> <li>b. Primary and alternate routes for lateral, forward, and rearward movement;</li> <li>c. Lines of communication (for wire or radio) to the supported unit;</li> <li>d. Availability of cover and concealment;</li> <li>e. Coordination with adjacent units;</li> <li>f. Inform the analysis and control team of final site selection.</li> </ul> </li> </ul>		
<ul> <li>* 3. Establish security.</li> <li>a. Assign fighting positions to protect the site against enemy threat.</li> <li>b. Perform security checks in and around the site.</li> <li>c. Position equipment to take advantage of natural concealment and cover.</li> <li>d. Camouflage equipment to prevent detection by enemy.</li> <li>e. Enforce light, noise, and litter discipline.</li> </ul>		
<ul> <li>4. Establish line of sight with the supported unit.</li> <li>a. Communicate with supported unit.</li> <li>b. Notify friendly forces of team's presence.</li> <li>c. Identify logistical and defense requirements.</li> <li>d. Ascertain status of opposing force operating in the area.</li> </ul>		
<ul> <li>5. Conduct before operations preventive maintenance checks and services on equipment.</li> <li>a. Identify 100 percent of deadline deficiencies.</li> <li>b. Provide operator level maintenance to keep equipment operational.</li> </ul>		
6. Set up equipment.		

TASK STEPS AND PERFORMANCE MEASURES	GO	NO-GO
<ol><li>Notify the platoon operations center and/or analysis and control team when team is operational.</li></ol>		
8. Continue to improve field fortifications and camouflage as time allows.		

TASK PERFORMANCE / EVALUATION SUMMARY BLOCK							
ITERATION	1	2	3	4	5	М	TOTAL
TOTAL TASK STEPS EVALUATED							
TOTAL TASK STEPS "GO"							
TRAINING STATUS "GO"/"NO-GO"							

# SUPPORTING INDIVIDUAL TASKS

	SUPPORTING INDIVIDUAL TASKS	
Task Number	Task Title	References
071-326-0513(SL1)	Select Temporary Fighting Positions	STP 21-1-SMCT
071-326-0608(SL2)	Use Visual Signaling Techniques	STP 21-24-SMCT
071-326-5703(SL1)	Construct Individual Fighting Positions	STP 21-1-SMCT
071-326-5705(SL2)	Establish an Observation Post	STP 21-24-SMCT
071-326-5775(SL4)	Coordinate with an Adjacent Platoon	STP 21-24-SMCT
071-326-5805(SL3)	Conduct a Route Reconnaissance Mission	STP 21-24-SMCT
071-329-1006(SL1)	Navigate from One Point on the Ground to Another Point While Dismounted	STP 21-1-SMCT
071-329-1019(SL2)	Use a Map Overlay	STP 21-24-SMCT
071-329-1030(SL1)	Navigate from One Point on the Ground to Another Point While Mounted	STP 21-1-SMCT
071-331-0815(SL1)	Practice Noise, Light, and Litter Discipline	STP 21-1-SMCT
071-331-1004(SL1)	Perform Duty as a Guard	STP 21-1-SMCT
071-332-5000(SL3)	Prepare an Operation Overlay	STP 21-24-SMCT
071-332-5021(SL3)	Prepare a Situation Map	STP 21-24-SMCT
071-410-0012(SL3)	Conduct Occupation of an Assembly Area	STP 21-24-SMCT
071-430-0002(SL2)	Conduct a Defense by a Squad	STP 21-24-SMCT
071-430-0006(SL4)	Conduct a Defense by a Platoon	STP 21-24-SMCT
071-720-0015(SL3)	Conduct an Area Reconnaissance by a Platoon	STP 21-24-SMCT
091-CLT-4029(SL2)	Supervise Preventive Maintenance Checks and Services (PMCS)	STP 21-24-SMCT
113-571-1023(SL1)	Prepare a Written Message in USMTF Format	STP 21-1-SMCT
113-600-2001(SL1)	Communicate Via a Tactical Telephone	STP 21-1-SMCT
113-637-2001(SL1)	Communicate via a Tactical Radio	STP 21-1-SMCT
191-376-4114(SL1)	Control Entry to and Exit From a Restricted Area	STP 21-1-SMCT
441-091-2000(SL2)	Defend Against Air Attack (Active)	STP 21-24-SMCT
551-88N-0004(SL3)	Coordinate Unit Movement	STP 21-24-SMCT
805C-PAD-1001(SL4	Prepare a Standing Operating Procedure (SOP)	STP 21-24-SMCT
805C-PAD-2461(SL2	Maintain Accountability of Personnel (Status Report)	STP 21-24-SMCT
805C-PAD-2472(SL2	Prepare a Duty Roster	STP 21-24-SMCT

# SUPPORTING COLLECTIVE TASKS: NONE

#### **OPFOR TASKS AND STANDARDS**

TASK: Conduct Raid (34-OPFOR-1009)

**CONDITION:** OPFOR element has occupied an objective rally point and has orders to conduct a raid on a rear area base.

**STANDARD:** Enemy forces were surprised. Assaulted enemy support base and accomplished assigned tasks. Specified equipment and supplies were destroyed. Decisive engagement was avoided. All personnel were withdrawn from the area within the prescribed time. The collected intelligence data satisfied the Priority Intelligence Requirements.

TASK: Attack (34-OPFOR-1010)

**CONDITION:** Enemy rear area support base has been located. PIR's and other intelligence requirements have been obtained by OPFOR patrols. Element has automatic and anti-armor weapons, and light mortars. Element is approximately the size of two platoons.

**STANDARD:** An attack plan was developed. An attack was initiated using a scheme of maneuver that exploited enemy flanks, gaps, and weaknesses. Covered and concealed routes were used to approach enemy areas. Employed indirect fire to support attack. Penetrated enemy defenses. Destroyed equipment and supplies, inflicted casualties, isolated the support base, and blocked reinforcements. The enemy unit was forced to displace.

**TASK:** Disrupt Enemy Movement and Operations Using Persistent and Non-Persistent Chemical Weapons (34-OPFOR-1001)

**CONDITION:** Conventional artillery weapons or aircraft are available to deliver chemical weapons. Routes and key bases in the rear area have been selected.

**STANDARD:** Chemical agents were delivered into targeted areas. The movement of enemy supplies and equipment to forward areas was delayed by disrupting command and control systems. Enemy movement was successfully channeled into predesignated ambush areas. Enemy supplies and equipment were contaminated. A high rate of casualties were inflicted on enemy forces.

**TASK:** Disrupt Enemy Movement and Operations Using Tactical Nuclear Weapons (34-OPFOR-1002)

**CONDITION:** Orders have been received to use tactical nuclear weapons in the enemy's rear. Key locations have been identified.

**STANDARD:** Tactical nuclear missiles were delivered on target. Movement of equipment and supplies was disrupted or delayed to forward areas. Enemy equipment and supplies were destroyed. A high rate of nuclear casualties was inflicted among enemy troops.

TASK: Conduct Hasty Ambush (34-OPFOR-1003)

**CONDITION:** OPFOR element is moving in a concealed area when an enemy element is reported moving along an adjacent route.

**STANDARD:** The ambush site was prepared before the arrival of enemy element. The enemy force was surprised and casualties were inflicted within the designated kill zone. Delayed enemy march element from reaching its specified destination. Withdrew, on order, within two minutes of ambush initiation. Reported results of mission to headquarters.

TASK: Maintain Contact (34-OPFOR-1011)

**CONDITION:** OPFOR element is tactically engaged with enemy base defense forces. Enemy forces are withdrawing under pressure.

**STANDARD:** The enemy forces were engaged decisively. As the enemy withdrew, the unit or force advanced maintaining contact.

TASK: Conduct Deliberate Ambush (34-OPFOR-1004)

**CONDITION:** OPFOR element is operating along an enemy major supply route. Intelligence has reported an enemy convoy approaching the element. Headquarters has ordered complete destruction of the march element. The march element is approximately fifteen minutes from the ambush point. OPFOR element possesses automatic weapons, anti-armor weapons, and command detonated mines.

**STANDARD:** Prepared ambush site before arrival of enemy convoy. Surprised enemy forces. Forced enemy march element to halt in kill zone. Killed, wounded, or captured enemy personnel and destroyed all vehicles and equipment. Consolidated and withdrew from the area on order. Results of the mission were reported to headquarters.

# **ELEMENT:** THREE VOICE COLL TMS

**TASK:** Conduct Voice Communications Intercept or Radio Direction Finding (RDF) Using AN/TRQ-32A(V)2 (34-5-0801)

( <u>FM 34-10</u> ) (FM 34-2)	,	(FM 34-1) (FM 34-40-9)			(F	M 34-1	0-2)		
	ITERATION:		1	2	3	4	5	М	(Circle)
	COMMANDER/L	EADER ASSESS	MENT:		т	Р	U		(Circle)

**CONDITIONS:** Team is operational. Team has been given clear mission tasking. An active signals environment exists. Hazards such as nuclear, biological, or chemical environment, limited visibility, night, inclement weather, and opposing force may exist. Some iterations of this task should be performed in MOPP4.

**TASK STANDARDS:** Combat information, which supports priority intelligence requirements and information requirements, was passed to the platoon operations center in time to influence the supported commander's decision.

TASK STEPS AND PERFORMANCE MEASURES	GO	NO-GO
<ol> <li>Prepare for operations.         <ul> <li>a. Establish radio, data, TIGER, etc. communications with TA Team/ACT.</li> <li>b. Receive/verify receipt of taboo freq list.</li> <li>c. Receive/verify receipt of target freq list.</li> <li>d. Monitor stop buzz frequency.</li> </ul> </li> </ol>		
<ol> <li>Perform electronic support operations.         <ul> <li>a. Program operator terminal to search tasked frequencies or frequency ranges.</li> <li>b. Search spectrum for active target signals.</li> <li>c. Locate active target signals and report on tasked signals.</li> <li>d. Tip off non-tasked target signals to TA Team/Analysis and Control Team (ACT).</li> </ul> </li> </ol>		
<ul> <li>3. Perform radio direction finding operations in coordinated or manual mode.</li> <li>a. Conduct and maintain netted or manual mode RDF operations.</li> <li>b. Log results of netted or manual mode direction finding operations.</li> <li>c. Transmit data to the TA Team/ACT via secure communications immediately after receipt.</li> </ul>		
<ul> <li>4. Identify and record target communications. <ul> <li>a. Identify active target signals to country, service, and general activity upon intercept.</li> <li>b. Hand copy opposing force transmissions to include 100 percent of the reportable information.</li> <li>c. Produce transcriber recording in accordance with tasking.</li> </ul> </li> <li>NOTE: AN/TRQ-32A(V)2 tape recorders will be replaced by digital temporary storage.</li> </ul>		
<ul> <li>5. Identify reportable combat information.</li> <li>a. Identify all critical intelligence information within two minutes of intercept.</li> <li>b. Identify tactical report information within five minutes of intercept.</li> <li>c. Identify intelligence items requiring further exploitation.</li> </ul>		
6. Report critical combat information upon recognition.		

TASK STEPS AND PERFORMANCE MEASURES	GO	NO-GO
<ul> <li>Report all critical intelligence information to the TA Team/ACT within five minutes of identification.</li> </ul>		
<ul> <li>Report all tactical report information to the TA Team/ACT within 15 minutes of identification.</li> </ul>		
c. Send all items requiring further exploitation (hand copy, tapes) to the TA Team/ACT in accordance with the unit's standing operating procedures.		
d. Operators report information to team leader who will then transmit a resource status report to the TA Team/ACT within 10 minutes after any change in mission status.		

TASK PERFORMANCE / EVALUATION SUMMARY BLOCK							
ITERATION	1	2	3	4	5	м	TOTAL
TOTAL TASK STEPS EVALUATED							
TOTAL TASK STEPS "GO"							
TRAINING STATUS "GO"/"NO-GO"							

#### SUPPORTING INDIVIDUAL TASKS

Task Number	Task Title	References
071-326-5775(SL4)	Coordinate with an Adjacent Platoon	STP 21-24-SMCT
071-329-1019(SL2)	Use a Map Overlay	STP 21-24-SMCT
071-332-5000(SL3)	Prepare an Operation Overlay	STP 21-24-SMCT
071-332-5021(SL3)	Prepare a Situation Map	STP 21-24-SMCT
113-600-2001(SL1)	Communicate Via a Tactical Telephone	STP 21-1-SMCT
113-637-2001(SL1)	Communicate via a Tactical Radio	STP 21-1-SMCT
301-371-1000(SL1)	REPORT INTELLIGENCE INFORMATION	STP 21-1-SMCT
301-371-1050(SL1)	IMPLEMENT OPERATIONS SECURITY (OPSEC) MEASURES	STP 21-1-SMCT
301-371-1052(SL1)	PROTECT CLASSIFIED INFORMATION	STP 21-1-SMCT
301-371-1150(SL3)	IDENTIFY INTELLIGENCE AND ELECTRONIC WARFARE (IEW) ASSETS	STP 21-24-SMCT
805C-PAD-3591(SL3	Protect Classified Information and Materials	STP 21-24-SMCT
805C-PAD-3594(SL3	Store Classified Information and Materials	STP 21-24-SMCT

## SUPPORTING COLLECTIVE TASKS: NONE

#### **OPFOR TASKS AND STANDARDS**

**TASK:** Disrupt Enemy Movement and Operations Using Tactical Nuclear Weapons (34-OPFOR-1002)

**CONDITION:** Orders have been received to use tactical nuclear weapons in the enemy's rear. Key locations have been identified.

**STANDARD:** Tactical nuclear missiles were delivered on target. Movement of equipment and supplies was disrupted or delayed to forward areas. Enemy equipment and supplies were destroyed. A high rate of nuclear casualties was inflicted among enemy troops.

**TASK:** Disrupt Enemy Movement and Operations Using Persistent and Non-Persistent Chemical Weapons (34-OPFOR-1001)

**CONDITION:** Conventional artillery weapons or aircraft are available to deliver chemical weapons. Routes and key bases in the rear area have been selected.

**STANDARD:** Chemical agents were delivered into targeted areas. The movement of enemy supplies and equipment to forward areas was delayed by disrupting command and control systems. Enemy movement was successfully channeled into predesignated ambush areas. Enemy supplies and equipment were contaminated. A high rate of casualties were inflicted on enemy forces.

TASK: Conduct Raid (34-OPFOR-1009)

**CONDITION:** OPFOR element has occupied an objective rally point and has orders to conduct a raid on a rear area base.

**STANDARD:** Enemy forces were surprised. Assaulted enemy support base and accomplished assigned tasks. Specified equipment and supplies were destroyed. Decisive engagement was avoided. All personnel were withdrawn from the area within the prescribed time. The collected intelligence data satisfied the Priority Intelligence Requirements.

TASK: Conduct Electronic Warfare (34-OPFOR-1012)

**CONDITION:** OPFOR employs collection and direction finding assets (ground and air), to monitor and locate enemy forces.

**STANDARD:** The positions of enemy command, intelligence, and logistics units were located. The locations of the positions were forwarded to OPFOR headquarters. Jamming signals were used against enemy radio receivers. Enemy radio nets were monitored and all information of intelligence value was reported to OPFOR HQ.

# **ELEMENT:** THREE VOICE COLL TMS

**TASK:** Conduct Voice Communications Intercept or Radio Direction Finding (RDF) Using the AN/PRD-12 (34-5-0803)

( -	( <u>FM 34-40-9</u> (FM 34-13) (FM 34-80)	)	(FM 34-10) (FM 34-2)			,	M 34-1 M 34-4	,		
		ITERATION:		1	2	3	4	5	М	(Circle)
		COMMANDER/LE	EADER ASSESSM	IENT:		т	Р	U		(Circle)

**CONDITIONS:** The team is operational and has been given clear mission tasking. An active targetsignals environment exists. Hazards such as the nuclear, biological and chemical environment, limited visibility, night, inclement weather, and opposing force can exist. Some iterations of this task should be performed in MOPP4.

**TASK STANDARDS:** Combat information, which supports priority intelligence requirements and information requirements, was transmitted to the analysis and control team in time to influence the supported commander's decision.

TASK STEPS AND PERFORMANCE MEASURES	GO	NO-GO
<ol> <li>Prepare for operations.</li> <li>a. Establish radio, data, TIGER, etc. communications with TA Team/ACT.</li> <li>b. Receive/verify receipt of taboo freq list.</li> <li>c. Receive/verify receipt of target freq list.</li> <li>d. Monitor stop buzz frequency.</li> </ol>		
<ol> <li>Perform intercept operations.</li> <li>a. Search spectrum for active target signals.</li> <li>b. Locate active target signals.</li> <li>c. Tip off non-tasked target signals to the TA Team/ACT.</li> </ol>		
<ol> <li>Conduct coordinated RDF operations.</li> <li>a. Establish and maintain netted RDF operations.</li> <li>b. Log results of netted direction finding operations.</li> <li>c. Transmit data to the TA Team via secure communications immediately after receipt.</li> </ol>		
<ul> <li>4. Identify target communications.</li> <li>a. Identify active target signals to country, service, and general activity upon intercept.</li> <li>b. Hand copy 80 percent of the who, what, where, and when of the target transmission.</li> </ul>		
<ol> <li>Identify reportable combat information.</li> <li>a. Identify all critical intelligence information within two minutes of intercept.</li> <li>b. Identify tactical report information within five minutes of intercept.</li> <li>c. Identify intelligence items requiring further exploitation.</li> </ol>		
<ol> <li>Report combat information.         <ul> <li>Report all critical intelligence information to the TA Team/ACT within five minutes after being identified.</li> <li>Report all tactical report information to the TA Team/ACT within 15 minutes after being identified.</li> </ul> </li> </ol>		

TASK STEPS AND PERFORMANCE MEASURES	GO	NO-GO
<ul> <li>c. Send all items requiring further exploitation (hand copy) to the TA Team/ACT in accordance with IAW the unit standing operating procedures.</li> <li>d. Transmit the resource status report to the TA Team/ACT within 10 minutes after any change in mission status.</li> </ul>		

TASK PERFOR							
ITERATION	1	2	3	4	5	М	TOTAL
TOTAL TASK STEPS EVALUATED							
TOTAL TASK STEPS "GO"							
TRAINING STATUS "GO"/"NO-GO"							

#### SUPPORTING INDIVIDUAL TASKS

Task Number	Task Title	References
071-326-5775(SL4)	Coordinate with an Adjacent Platoon	STP 21-24-SMCT
113-571-1023(SL1)	Prepare a Written Message in USMTF Format	STP 21-1-SMCT
113-600-2001(SL1)	Communicate Via a Tactical Telephone	STP 21-1-SMCT
113-637-2001(SL1)	Communicate via a Tactical Radio	STP 21-1-SMCT
301-371-1000(SL1)	REPORT INTELLIGENCE INFORMATION	STP 21-1-SMCT
301-371-1050(SL1)	IMPLEMENT OPERATIONS SECURITY (OPSEC) MEASURES	STP 21-1-SMCT
301-371-1052(SL1)	PROTECT CLASSIFIED INFORMATION AND MATERIAL	STP 21-1-SMCT
301-371-1150(SL3)	IDENTIFY INTELLIGENCE AND ELECTRONIC WARFARE (IEW) ASSETS	STP 21-24-SMCT
805C-PAD-1001(SL4	Prepare a Standing Operating Procedure (SOP)	STP 21-24-SMCT
805C-PAD-3591(SL3	Protect Classified Information and Materials	STP 21-24-SMCT
805C-PAD-3594(SL3	Store Classified Information and Materials	STP 21-24-SMCT

# SUPPORTING COLLECTIVE TASKS: NONE

#### **OPFOR TASKS AND STANDARDS**

**TASK:** Disrupt Enemy Movement and Operations Using Persistent and Non-Persistent Chemical Weapons (34-OPFOR-1001)

**CONDITION:** Conventional artillery weapons or aircraft are available to deliver chemical weapons. Routes and key bases in the rear area have been selected.

**STANDARD:** Chemical agents were delivered into targeted areas. The movement of enemy supplies and equipment to forward areas was delayed by disrupting command and control systems. Enemy movement was successfully channeled into predesignated ambush areas. Enemy supplies and equipment were contaminated. A high rate of casualties were inflicted on enemy forces.

TASK: Disrupt Enemy Movement and Operations Using Tactical Nuclear Weapons (34-OPFOR-1002)

**CONDITION:** Orders have been received to use tactical nuclear weapons in the enemy's rear. Key locations have been identified.

**STANDARD:** Tactical nuclear missiles were delivered on target. Movement of equipment and supplies was disrupted or delayed to forward areas. Enemy equipment and supplies were destroyed. A high rate of nuclear casualties was inflicted among enemy troops.

TASK: Conduct Raid (34-OPFOR-1009)

**CONDITION:** OPFOR element has occupied an objective rally point and has orders to conduct a raid on a rear area base.

**STANDARD:** Enemy forces were surprised. Assaulted enemy support base and accomplished assigned tasks. Specified equipment and supplies were destroyed. Decisive engagement was avoided. All personnel were withdrawn from the area within the prescribed time. The collected intelligence data satisfied the Priority Intelligence Requirements.

TASK: Conduct Electronic Warfare (34-OPFOR-1012)

**CONDITION:** OPFOR employs collection and direction finding assets (ground and air), to monitor and locate enemy forces.

**STANDARD:** The positions of enemy command, intelligence, and logistics units were located. The locations of the positions were forwarded to OPFOR headquarters. Jamming signals were used against enemy radio receivers. Enemy radio nets were monitored and all information of intelligence value was reported to OPFOR HQ.

# **ELEMENT:** THREE HF/VHF ECM TMS

<b>TASK:</b> Conduct HF OR VHF Ele (FM 34-40-7) (FM 34-40-3)	ctronic Attack ( EA) Operatic (FM 34-10-2) (FM 34-40-9)	ons Us	Ŭ (F	/TLQ-1 FM 34-2 FM 34-8	<u>2)</u>	3 (34-	5-0805)
ITERATION:	1	2	3	4	5	М	(Circle)
COMMAND	ER/LEADER ASSESSMENT	:	т	Р	U		(Circle)

**CONDITIONS:** The TLQ-17 team is operational. Team has been given clear mission tasking. An active target signals environment exists. Hazards such as a nuclear, biological, or chemical environment, limited visibility, night, inclement weather, and opposing force can exist. Some iterations of this task should be performed in MOPP4.

**TASK STANDARDS:** Tasked targets were identified and jammed in accordance with the tasking message.

TASK STEPS AND PERFORMANCE MEASURES	GO	NO-GO
<ol> <li>Prepare for operations.         <ul> <li>a. Establish radio, data, TIGER, etc. communications with TA team/ACT.</li> <li>b. Receive/verify receipt of taboo freq list.</li> <li>c. Receive/verify receipt of target frequency list.</li> <li>d. Enter target frequencies in AN/TLQ-17A(V)3.</li> <li>e. Search and monitor for signals in the priority, scan, search, or manual modes.</li> <li>f. Monitor stop buzz frequency.</li> <li>g. Intercept tasked target signals.</li> </ul> </li> </ol>		
<ol> <li>Identify and record incoming signals.</li> <li>a. Identify signals as friendly or enemy.</li> <li>b. Compare intercepted signal against list of high payoff targets.</li> <li>c. Hand copy or record combat information from tasked signals.</li> </ol>		
<ol> <li>Conduct jamming operations.         <ul> <li>Jam IAW mission tasking and electronic warfare annex of the operations order.</li> <li>Jam only parts of the transmission that will confuse and delay the enemy or otherwise degrade target communications.</li> <li>Issue an electronic warfare mission summary using U.S. message text format to the TA Team/ACT.</li> <li>Receive updated mission tasking from the TA Team/ACT.</li> </ul> </li> </ol>		
<ul> <li>4. Identify reportable combat information.</li> <li>a. Identify critical intelligence information within two minutes of intercept.</li> <li>b. Identify tactical report information within five minutes of intercept.</li> <li>c. Identify intelligence items requiring further exploitation.</li> </ul>		
<ol> <li>Report combat information.         <ul> <li>a. Report all critical intelligence information to the TA team/ACT within five minutes after identification as critical.</li> <li>b. Report all tactical report information to the TA team/ACT within 15 minutes of identification.</li> <li>c. Send all items requiring further exploitation (hardcopy) to the TA team/ACT in accordance with the unit standing operating procedures.</li> </ul> </li> </ol>		

TASK STEPS AND PERFORMANCE MEASURES	GO	NO-GO
d. Transmit the resource status report to the TA team/ACT within 10 minutes		
after any change in mission status.		

TASK PERFORMANCE / EVALUATION SUMMARY BLOCK								
ITERATION	1	2	3	4	5	м	TOTAL	
TOTAL TASK STEPS EVALUATED								
TOTAL TASK STEPS "GO"								
TRAINING STATUS "GO"/"NO-GO"								

#### SUPPORTING INDIVIDUAL TASKS

Task Number	Task Title	References
01-5767.02-0001	Conduct Electronic Counter-Counter Measures	STP 21-II-MQS
		STP 21-I-MQS
01-5831.02-0003	Read a Message	STP 21-II-MQS
		STP 21-I-MQS
01-5831.10-0004	Write a Message	STP 21-II-MQS
		STP 21-I-MQS
071-326-5775(SL4)	Coordinate with an Adjacent Platoon	STP 21-24-SMCT
113-571-1023(SL1)	Prepare a Written Message in USMTF Format	STP 21-1-SMCT
113-600-2001(SL1)	Communicate Via a Tactical Telephone	STP 21-1-SMCT
113-637-2001(SL1)	Communicate via a Tactical Radio	STP 21-1-SMCT
301-371-1000(SL1)	REPORT INTELLIGENCE INFORMATION	STP 21-1-SMCT
301-371-1050(SL1)	IMPLEMENT OPERATIONS SECURITY (OPSEC) MEASURES	STP 21-1-SMCT
301-371-1052(SL1)	PROTECT CLASSIFIED INFORMATION AND MATERIAL	STP 21-1-SMCT
301-371-1150(SL3)	IDENTIFY INTELLIGENCE AND ELECTRONIC WARFARE (IEW) ASSETS	STP 21-24-SMCT
805C-PAD-3591(SL3	Protect Classified Information and Materials	STP 21-24-SMCT
805C-PAD-3594(SL3	Store Classified Information and Materials	STP 21-24-SMCT

# SUPPORTING COLLECTIVE TASKS: NONE

#### **OPFOR TASKS AND STANDARDS**

**TASK:** Disrupt Enemy Movement and Operations Using Tactical Nuclear Weapons (34-OPFOR-1002)

**CONDITION:** Orders have been received to use tactical nuclear weapons in the enemy's rear. Key locations have been identified.

**STANDARD:** Tactical nuclear missiles were delivered on target. Movement of equipment and supplies was disrupted or delayed to forward areas. Enemy equipment and supplies were destroyed. A high rate of nuclear casualties was inflicted among enemy troops.

TASK: Conduct Electronic Warfare (34-OPFOR-1012)

**CONDITION:** OPFOR employs collection and direction finding assets (ground and air), to monitor and locate enemy forces.

**STANDARD:** The positions of enemy command, intelligence, and logistics units were located. The locations of the positions were forwarded to OPFOR headquarters. Jamming signals were used against enemy radio receivers. Enemy radio nets were monitored and all information of intelligence value was reported to OPFOR HQ.

TASK: Conduct Raid (34-OPFOR-1009)

**CONDITION:** OPFOR element has occupied an objective rally point and has orders to conduct a raid on a rear area base.

**STANDARD:** Enemy forces were surprised. Assaulted enemy support base and accomplished assigned tasks. Specified equipment and supplies were destroyed. Decisive engagement was avoided. All personnel were withdrawn from the area within the prescribed time. The collected intelligence data satisfied the Priority Intelligence Requirements.

**TASK:** Disrupt Enemy Movement and Operations Using Persistent and Non-Persistent Chemical Weapons (34-OPFOR-1001)

**CONDITION:** Conventional artillery weapons or aircraft are available to deliver chemical weapons. Routes and key bases in the rear area have been selected.

**STANDARD:** Chemical agents were delivered into targeted areas. The movement of enemy supplies and equipment to forward areas was delayed by disrupting command and control systems. Enemy movement was successfully channeled into predesignated ambush areas. Enemy supplies and equipment were contaminated. A high rate of casualties were inflicted on enemy forces.

## **ELEMENT:** FIVE EW TEAMS

<b>TASK:</b> Perform Direction Finding (DF) Operations with t (ARTEP 34-398-10-DRILL) (FM 34-10)	the AN	/TSQ-		ailblaz M 34-4	•	4-5-160	00)
ITERATION:	1	2	3	4	5	М	(Circle)
COMMANDER/LEADER ASSESSM	IENT:		т	Р	U		(Circle)

**CONDITIONS:** Given an operational radio receiving set, AN/TSQ-138, which has been initialized; signal operating instructions and data specifying local, network, reporting, and tasking parameters; and an active signal environment. Some iterations of this task should be performed in MOPP4.

**TASK STANDARDS:** Successfully performed general and directed searches to intercept and monitor high frequency, very high frequency, and ultra high frequency signals; performed direction finding operations; and identified and processed reportable information.

TASK STEPS AND PERFORMANCE MEASURES	GO	NO-GO
<ol> <li>Perform a general search.         <ul> <li>a. Establish a general search plan.</li> <li>b. Edit the general search plan.</li> <li>c. Develop the exclusion frequency list.</li> <li>d. Activate the general search plan.</li> <li>e. Access all general search plan.</li> <li>f. Access general search activity data.</li> <li>f. Access the general search histogram.</li> <li>h. Clear search data from general search or directed search activity files.</li> <li>i. Deactivate the general search plan.</li> </ul> </li> </ol>		
<ul> <li>2. Perform a directed search.</li> <li>a. Establish, and set priorities for, the directed search plan.</li> <li>b. Edit the directed search plan.</li> <li>c. Activate the directed search plan.</li> <li>d. Clear the directed search activity files.</li> <li>e. Access the directed search activity data.</li> <li>f. Deactivate the directed search plan.</li> </ul>		
<ol> <li>Intercept and monitor high frequency, very high frequency, and ultra high frequency signals.</li> <li>a. Intercept and monitor high frequency signals.         <ol> <li>Set RECEIVER 4 switch to ON (up).</li> <li>Adjust the volume.</li> <li>Verify the high frequency function key lights up.</li> <li>Set the receiver control switches.</li> <li>Tune the receiver to mission frequency.</li> <li>Set the proper bandwidth.</li> <li>Monitor intercepted high frequency, and ultra high frequency signals.</li> <li>Set the intercom system control switches.</li> <li>Set the receiver control and display switches.</li> <li>Set the receiver control and display switches.</li> <li>Scan and monitor intercepted signals.</li> <li>Automatically tune very high frequency, and ultra high frequency receiver.</li> </ol> </li> </ol>		
4. Initiate a direction finding request.		

TASK STEPS AND PERFORMANCE MEASURES	GO	NO-GO
<ul><li>a. Obtain a fix on the frequency the intercept receiver is tuned to.</li><li>b. Obtain a fix on a frequency that the intercept receiver is not tuned to.</li><li>c. Observe the response when the fix is completed.</li></ul>		
<ul> <li>5. Access and edit fix and Line of Bearing (LOB) displays.</li> <li>a. Access the fix display.</li> <li>b. Change the scale of the display.</li> <li>c. Change the fix display's direction of view.</li> <li>d. Access LOBs for specific fixes.</li> <li>e. View and identify previous LOB sets.</li> <li>f. Edit LOBs and fixes.</li> </ul>		
<ul> <li>6. Develop, display, and edit gist messages.</li> <li>a. Create and access an unassigned gist file.</li> <li>b. Access an assigned gist file for a specific frequency.</li> <li>c. Develop the gist file.</li> <li>d. Edit the gist file.</li> </ul>		
<ul> <li>7. Purge specified direction-finding data from a file.</li> <li>a. Purge direction-finding data for a specified frequency.</li> <li>b. Purge direction-finding data for a specific frequency range.</li> <li>c. Purge direction-finding data for all frequencies.</li> </ul>		
<ul> <li>8. Conduct radio direction finding operations. <ul> <li>a. Perform a netted fix with other Trailblazer systems or Quickfix.</li> <li>(1) Enter the net control station identification platform. (An additional Trailblazer will be the slave station.</li> <li>(2) Tune receiver B to a given frequency (PSN-1 only).</li> <li>(3) Request a netted fix.</li> <li>(4) Interpret the fix data from the printout.</li> <li>(5) Disable LOBs (platforms), as necessary, to obtain the most accurate fix with the smallest circular error probable.</li> <li>b. Perform a manual fix.</li> <li>(1) Obtain a LOB for a given signal.</li> <li>(2) Request a minimum of one additional LOB from another Trailblazer system with a known universal transverse mercator grid location.</li> <li>(3) Enter the LOB and universal transverse mercator into the SYS CTLR.</li> <li>(4) Request a manual fix.</li> <li>(5) Interpret the fix data from the printout.</li> <li>(6) Disable the LOBs (platforms), as necessary, to obtain the most accurate fix with the smallest circular error probable.</li> </ul> </li> </ul>		
<ul> <li>9. Identify and process all reportable information.</li> <li>a. Process reportable combat information.</li> <li>(1) Recognize all tactical report information and report in accordance with USSID 369 and local requirements.</li> <li>(2) Process and report all tactical report information within the guidelines of USSID 369 and local requirements.</li> <li>(3) Forward all items needing further exploitation to the platoon operations center IAW tasking instructions and the unit tactical standing operating procedures.</li> </ul>		
<ol> <li>Transmit a resource status report to the platoon operations center within 10 minutes of any change in mission status.</li> </ol>		

TASK PERFORMANCE / EVALUATION SUMMARY BLOCK								
ITERATION 1 2 3 4 5 M TOTAL							TOTAL	
TOTAL TASK STEPS EVALUATED								
TOTAL TASK STEPS "GO"								
TRAINING STATUS "GO"/"NO-GO"								

### SUPPORTING INDIVIDUAL TASKS

Task Number	Task Title	References
301-371-1000(SL1)	REPORT INTELLIGENCE INFORMATION	STP 21-1-SMCT
301-371-1050(SL1)	IMPLEMENT OPERATIONS SECURITY (OPSEC) MEASURES	STP 21-1-SMCT

### SUPPORTING COLLECTIVE TASKS: NONE

### **OPFOR TASKS AND STANDARDS**

TASK: Conduct Electronic Warfare (34-OPFOR-1012)

**CONDITION:** OPFOR employs collection and direction finding assets (ground and air), to monitor and locate enemy forces.

**STANDARD:** The positions of enemy command, intelligence, and logistics units were located. The locations of the positions were forwarded to OPFOR headquarters. Jamming signals were used against enemy radio receivers. Enemy radio nets were monitored and all information of intelligence value was reported to OPFOR HQ.

TASK: Conduct Aerial Reconnaissance (34-OPFOR-1007)

**CONDITION:** OPFOR HQ requires intelligence on the location and identification of enemy elements. Aircraft is dispatched to take photographs and conduct a visual inspection of enemy area.

**STANDARD:** Located and photographed enemy positions in assigned sectors, to include: support and storage bases and command and control facilities. Visual checks were conducted when possible. The enemy was not engaged. Priority Intelligence Requests and other Information Requirements were reported to OPFOR HQ.

TASK: Disrupt Enemy Movement and Operations Using Tactical Nuclear Weapons (34-OPFOR-1002)

**CONDITION:** Orders have been received to use tactical nuclear weapons in the enemy's rear. Key locations have been identified.

**STANDARD:** Tactical nuclear missiles were delivered on target. Movement of equipment and supplies was disrupted or delayed to forward areas. Enemy equipment and supplies were destroyed. A high rate of nuclear casualties was inflicted among enemy troops.

TASK: Conduct Raid (34-OPFOR-1009)

**CONDITION:** OPFOR element has occupied an objective rally point and has orders to conduct a raid on a rear area base.

**STANDARD:** Enemy forces were surprised. Assaulted enemy support base and accomplished assigned tasks. Specified equipment and supplies were destroyed. Decisive engagement was avoided. All personnel were withdrawn from the area within the prescribed time. The collected intelligence data satisfied the Priority Intelligence Requirements.

**TASK:** Disrupt Enemy Movement and Operations Using Persistent and Non-Persistent Chemical Weapons (34-OPFOR-1001)

**CONDITION:** Conventional artillery weapons or aircraft are available to deliver chemical weapons. Routes and key bases in the rear area have been selected.

**STANDARD:** Chemical agents were delivered into targeted areas. The movement of enemy supplies and equipment to forward areas was delayed by disrupting command and control systems. Enemy movement was successfully channeled into predesignated ambush areas. Enemy supplies and equipment were contaminated. A high rate of casualties were inflicted on enemy forces.

# **ELEMENT:** THREE TRANS/ANAL TMS

TASK:	Perform Limited Analys	sis of Reported Information	(34-	5-080	6)				
	( <u>FM 34-3</u> )	(FM 34-40-3)			(F	M 34-4	l0-9)		
	ITERATIO	N:	1	2	3	4	5	М	(Circle)
	COMMAN	DER/LEADER ASSESSME	NT:		Т	Р	U		(Circle)

**CONDITIONS:** The traffic and analysis team may be collocated with the analysis and control team. The team is given clear mission tasking. Combat information is provided by the voice collection or low-level voice intercept teams. Some iterations of this task should be performed in MOPP4.

**TASK STANDARDS:** The traffic and analysis team provided combat intelligence to the analysis and control team in time to influence the supported commander's decision.

TASK STEPS AND PERFORMANCE MEASURES	GO	NO-GO
<ul> <li>* 1. Provide technical guidance to team members.</li> <li>a. Determine specific analytical and reporting requirements from existing tasking directives.</li> <li>b. Extract pertinent information from technical publications, personal experience, or observation.</li> <li>c. Develop working aids to support the tasks performed by supporting teams.</li> </ul>		
<ul> <li>* 2. Determine the disposition of intercept material.</li> <li>a. Compare intercept material to tasking.</li> <li>b. Identify reportable combat information.</li> <li>c. Prioritize reportable combat information.</li> <li>d. Destroy non-usable intercept material at completion of exercise or during direct attack on site.</li> <li>e. Collate combat information by activity and country.</li> <li>f. Identify items requiring further exploitation.</li> <li>g. Make collateral distribution of critical combat information.</li> </ul>		
<ol> <li>Establish and maintain net and station continuity on assigned targets.</li> <li>a. Establish a target history file.</li> <li>b. Record target procedures, locations, or any data corresponding to targets.</li> <li>c. Construct net diagrams.</li> </ol>		
<ul> <li>4. Locate target using radio direction finding data.</li> <li>a. Determine fix location if three or more bearings intersect.</li> <li>b. Determine cut location if two bearings are used.</li> <li>c. Transmit locations via the analysis and control team to ACE by frequency modulated secure communications or MSRT.</li> <li>d. Maintain RDF analysis overlays to assist in maintaining enemy situational awareness.</li> <li>e. Maintain LOB overlays to track enemy locations and movement.</li> </ul>		
<ol> <li>Convert target grid and time data into standardized NATO formats.</li> <li>a. Convert grids to universal transverse mercator grids.</li> <li>b. Convert times to local, target, or Greenwich mean time by using international time zones.</li> </ol>		
<ol> <li>Report combat information.</li> <li>a. Report all critical intelligence information to ACT within five minutes after being identified.</li> </ol>		

TASK STEPS AND PERFORMANCE MEASURES	GO	NO-GO
<ul> <li>b. Report all tactical report information to ACT/ACE within 15 minutes after being identified.</li> <li>c. ACT/ACE coordinates with HUMINT chief to receive captured documents which may be exploited for compromises.</li> <li>d. Send all items requiring further exploitation (hand copy, tapes) to ACT/ACE in accordance with the unit's standing operating procedures.</li> <li>e. Transmit the resource status report to the ACE within 10 minutes after any</li> </ul>		
<ul> <li>* 7. Recommend adjustments to tasking.</li> <li>a. Compare combat information to tasking.</li> <li>b. Note any intelligence gaps, duplication of effort, or special items.</li> <li>c. Transmit recommendations to ACE by frequency modulated secure communications upon determining the correct adjustments.</li> </ul>		

TASK PERFORMANCE / EVALUATION SUMMARY BLOCK							
ITERATION 1 2 3 4 5 M TOTAL							TOTAL
TOTAL TASK STEPS EVALUATED							
TOTAL TASK STEPS "GO"							
TRAINING STATUS "GO"/"NO-GO"							

#### SUPPORTING INDIVIDUAL TASKS

Task Number	Task Title	References
113-571-1023(SL1)	Prepare a Written Message in USMTF Format	STP 21-1-SMCT
113-600-2001(SL1)	Communicate Via a Tactical Telephone	STP 21-1-SMCT
113-637-2001(SL1)	Communicate via a Tactical Radio	STP 21-1-SMCT
301-371-1000(SL1)	REPORT INTELLIGENCE INFORMATION	STP 21-1-SMCT
301-371-1050(SL1)	IMPLEMENT OPERATIONS SECURITY	STP 21-1-SMCT
	(OPSEC) MEASURES	
301-371-1052(SL1)	PROTECT CLASSIFIED INFORMATION	STP 21-1-SMCT
	AND MATERIAL	
301-371-1150(SL3)	IDENTIFY INTELLIGENCE AND	STP 21-24-SMCT
	ELECTRONIC WARFARE (IEW) ASSETS	
805C-PAD-3591(SL3	Protect Classified Information and Materials	STP 21-24-SMCT
805C-PAD-3594(SL3	Store Classified Information and Materials	STP 21-24-SMCT

# SUPPORTING COLLECTIVE TASKS: NONE

### **OPFOR TASKS AND STANDARDS**

**TASK:** Disrupt Enemy Movement and Operations Using Persistent and Non-Persistent Chemical Weapons (34-OPFOR-1001)

**CONDITION:** Conventional artillery weapons or aircraft are available to deliver chemical weapons. Routes and key bases in the rear area have been selected. **STANDARD:** Chemical agents were delivered into targeted areas. The movement of enemy supplies and equipment to forward areas was delayed by disrupting command and control systems. Enemy movement was successfully channeled into predesignated ambush areas. Enemy supplies and equipment were contaminated. A high rate of casualties were inflicted on enemy forces.

ELEMENTS: THREE C&J PLT HQ EW PLT HQ AIR RECON PLATOON HQ EW PLATOON HQ COMPANY HEADQUARTERS COMPANY

#### **TASK:** Execute Actions on Contact (17-3-1021.34-0001) (<u>FM 17-95</u>)

ITERATION:	1	2	3	4	5	М	(Circle)
COMMANDER/LEADER ASSESSM	IENT:		т	Р	U		(Circle)

**CONDITIONS:** The platoon is conducting tactical operations as part of a tactical operation. Contact is immediate. Some iterations of this task should be performed in MOPP4.

**TASK STANDARDS:** The platoon reacted to the contact. The platoon leader reports the contact to higher headquarters. Platoon developed the situation based on the commander's intent while retaining sufficient combat power to continue the mission. The platoon successfully accomplished the course of action directed by the commander. No friendly unit suffered casualties or equipment damage as a result of fratricide.

TASK STEPS AND PERFORMANCE MEASURES	GO	NO-GO
<ol> <li>Platoon reacts to the situation as appropriate.         <ol> <li>Reacts when contact entails enemy fire.</li> <li>Returns fire immediately to destroy or suppress the enemy.</li> <li>Immediately alerts the rest of the platoon/team with a contact report.</li> <li>Takes evasive actions to seek cover and concealment, evade enemy fire, and/or break contact.</li> <li>Sends initial contact report to the commander.</li> <li>Reacts when contact is visual and/or does not involve fire.</li> <li>Immediately alerts the rest of the platoon with a contact report.</li> </ol> </li> </ol>		
<ul> <li>* 2. Platoon leader/platoon sergeant deploys platoon and reports the situation.</li> <li>a. Orders platoon to seek the best available covered and concealed position(s) (must afford unobstructed observation and fields of fire).</li> <li>b. Platoon sergeant directs elements not in contact to establish a hasty defense and await further guidance from the platoon leader.</li> <li>c. Immediately sends contact report to higher headquarters followed by an initial spot report.</li> </ul>		
<ul> <li>* 3. Platoon leader evaluates and develops the situation.</li> <li>a. Element(s) in contact evaluate the situation quickly.</li> <li>(1) Determine enemy size, composition, activity, orientation, and location of weapons systems.</li> <li>(2) Search (physically or visually) for antitank ditches, minefields, wire, or other obstacles that could define a fire sack.</li> <li>(3) Search (physically or visually) for the flanks of the enemy and any elements that could mutually support enemy position(s).</li> <li>(4) Based on a fully developed situation, send updated spot report (with possible courses of action (COA)) to the platoon leader/platoon sergeant.</li> </ul>		

TASK STEPS AND PERFORMANCE MEASURES	GO	NO-GO
<ul> <li>b. Platoon leader/platoon sergeant analyzes spot reports and other tactical information as required to make an assessment of the situation.</li> <li>c. Platoon leader/platoon sergeant directs the actions of elements not in contact in a manner that supports the elements in contact. AND/OR</li> <li>d. Platoon leader/platoon sergeant directs elements not in contact to continue the mission in accordance with the OPORD/FRAGO.</li> </ul>		
<ul> <li>* 4. Platoon leader/platoon sergeant develop the situation as required.</li> <li>a. Ensure the platoon's actions allow for survivability and mission accomplishment.</li> <li>b. Send an updated spot report to the commander.</li> </ul>		
<ul> <li>* 5. Platoon leader selects appropriate COA based on the commander's intent, METT-TC, his analysis of the situation, and input from elements in contact.</li> <li>a. Directs platoon to execute original COA (as previously addressed in the OPORD) if it is consistent with the commander's intent/concept and is within the platoon's capability. OR</li> </ul>		
<ul> <li>b. Based on the situation, issues FRAGO to refine the plan, ensuring it supports the commander's intent.</li> <li>OR</li> <li>c. Directs platoon to establish hasty defense/support by fire position and takes further guidance from the commander.</li> <li>OR</li> <li>d. Chooses alternate COA based on evaluation of the situation.</li> </ul>		
<ul> <li>* 6. If the situation dictates a change to the original plan, platoon leader recommends alternate COA.</li> <li>a. Sends recommendation to the commander.</li> <li>b. Receives orders to execute the COA selected by the commander.</li> </ul>		
<ul> <li>* 7. Based on the situation and the commander's order, platoon leader directs platoon to execute COA.</li> <li>a. Conducts coordination with other elements as necessary to obtain support.</li> <li>b. Issues order for the COA.</li> <li>(1) Directs platoon to break contact and bypass. OR</li> <li>(2) Directs platoon to maintain contact and bypass. OR</li> <li>(3) Directs platoon to establish a hasty defense by occupying support by fire positions.</li> </ul>		
<ul> <li>8. Platoon executes selected or refined COA.</li> <li>a. Platoon leader/platoon sergeant keeps higher headquarters informed at all times throughout the operation.</li> <li>b. Platoon/team leader adjusts COA during execution as situation dictates.</li> <li>c. Continues to execute COA until it accomplishes the original mission, receives FRAGO from the commander, or is ordered to execute consolidation and reorganization on the objective.</li> </ul>		

TASK PERFORMANCE / EVALUATION SUMMARY BLOCK								
ITERATION 1 2 3 4 5 M TOTAL							TOTAL	
TOTAL TASK STEPS EVALUATED								
TOTAL TASK STEPS "GO"								
TRAINING STATUS "GO"/"NO-GO"								

# SUPPORTING INDIVIDUAL TASKS

Task Number	Task Title	References
01-9017.02-0002	Conduct a Battle Analysis	STP 21-II-MQS
		STP 21-I-MQS
03-0170.01-1005	Perform Wartime Strength Accounting at Unit Level	STP 21-II-MQS
		STP 21-I-MQS
04-3303.02-0014	Prepare Platoon or Company Combat Orders	STP 21-II-MQS STP 21-I-MQS
071-008-0007(SL1)	Engage Targets with an M16A1 or M16A2	STP 21-1-MQS STP 21-1-SMCT
071-000-0007(3ET)	Rifle Using an AN/PAS-13 Series Thermal Sight	31F 21-1-510CT
071-010-0006(SL1)	Engage Targets with an M249 Machine Gun	STP 21-1-SMCT
071-030-0004(SL1)	Engage Targets with an MK19 Machine Gun	STP 21-1-SMCT
071-100-0003(SL1)	Engage Targets with an M4 or M4A1 Carbine	STP 21-1-SMCT
071-311-2130(SL1)	Engage Targets with an M203 Grenade	STP 21-1-SMCT
	Launcher	
071-315-2308(SL1)	Engage Targets with an M16A1 or M16A2 Rifle Using a Night Vision Sight AN/PVS-4	STP 21-1-SMCT
071-325-4407(SL1)	Employ Hand Grenades	STP 21-1-SMCT
071-326-0502(SL1)	Move Under Direct Fire	STP 21-1-SMCT
071-326-0511(SL1)	React to Flares	STP 21-1-SMCT
071-326-0513(SL1)	Select Temporary Fighting Positions	STP 21-1-SMCT
071-326-5502(SL2)	Issue a Fragmentary Order	STP 21-24-SMCT
071-326-5775(SL4)	Coordinate with an Adjacent Platoon	STP 21-24-SMCT
071-329-1006(SL1)	Navigate from One Point on the Ground to Another Point While Dismounted	STP 21-1-SMCT
071-329-1030(SL1)	Navigate from One Point on the Ground to Another Point While Mounted	STP 21-1-SMCT
071-410-0002(SL1)	React to Direct Fire While Mounted	STP 21-1-SMCT
071-410-0019(SL3)	Control Organic Fires	STP 21-24-SMCT
071-430-0002(SL2)	Conduct a Defense by a Squad	STP 21-24-SMCT
071-430-0003(SL3)	Consolidate a Squad Following Enemy Contact While in the Defense	STP 21-24-SMCT
071-430-0004(SL3)	Reorganize a Squad Following Enemy Contact While in the Defense	STP 21-24-SMCT
071-430-0006(SL4)	Conduct a Defense by a Platoon	STP 21-24-SMCT
071-430-0007(SL4)	Consolidate a Platoon Following Enemy Contact While in the Defense	STP 21-24-SMCT
071-430-0008(SL4)	Reorganize a Platoon Following Enemy Contact While in the Defense	STP 21-24-SMCT
071-710-0006(SL1)	Plan Use of Night Vision Devices	STP 21-1-SMCT
071-720-0015(SL3)	Conduct an Area Reconnaissance by a Platoon	STP 21-24-SMCT

#### SUPPORTING INDIVIDUAL TASKS

Task Number	Task Title	References
850-001-2000(SL2)	Employ Accident Prevention Measures and	STP 21-24-SMCT
	Risk Mgt Process	
850-001-3001(SL3)	Control Mission Safety Hazard	STP 21-24-SMCT
850-001-4001(SL4)	Integrate Risk Mgt Into Platoon	STP 21-24-SMCT

#### SUPPORTING COLLECTIVE TASKS: NONE

#### **OPFOR TASKS AND STANDARDS**

TASK: Conduct Hasty Ambush (34-OPFOR-1003)

**CONDITION:** OPFOR element is moving in a concealed area when an enemy element is reported moving along an adjacent route.

**STANDARD:** The ambush site was prepared before the arrival of enemy element. The enemy force was surprised and casualties were inflicted within the designated kill zone. Delayed enemy march element from reaching its specified destination. Withdrew, on order, within two minutes of ambush initiation. Reported results of mission to headquarters.

TASK: Conduct Deliberate Ambush (34-OPFOR-1004)

**CONDITION:** OPFOR element is operating along an enemy major supply route. Intelligence has reported an enemy convoy approaching the element. Headquarters has ordered complete destruction of the march element. The march element is approximately fifteen minutes from the ambush point. OPFOR element possesses automatic weapons, anti-armor weapons, and command detonated mines.

**STANDARD:** Prepared ambush site before arrival of enemy convoy. Surprised enemy forces. Forced enemy march element to halt in kill zone. Killed, wounded, or captured enemy personnel and destroyed all vehicles and equipment. Consolidated and withdrew from the area on order. Results of the mission were reported to headquarters.

TASK: Conduct Sniper Operations (34-OPFOR-1005)

**CONDITION:** OPFOR element has received a sniper mission from headquarters. Snipers are assigned missions in the enemy rear area along major supply routes and near support sites.

**STANDARD:** Infiltrated enemy area of operations and set up a well-concealed location. Vehicle drivers or personnel on foot were engaged with short bursts of semiautomatic fire. Selected targets were killed or wounded. Prevented position from being discovered and evacuated the area without being detected. Results of the operation were reported to OPFOR headquarters.

TASK: Attack (34-OPFOR-1010)

**CONDITION:** Enemy rear area support base has been located. PIR's and other intelligence requirements have been obtained by OPFOR patrols. Element has automatic and anti-armor weapons, and light mortars. Element is approximately the size of two platoons.

**STANDARD:** An attack plan was developed. An attack was initiated using a scheme of maneuver that exploited enemy flanks, gaps, and weaknesses. Covered and concealed routes were used to approach enemy areas. Employed indirect fire to support attack. Penetrated enemy defenses. Destroyed equipment and supplies, inflicted casualties, isolated the support base, and blocked reinforcements. The enemy unit was forced to displace.

TASK: Maintain Contact (34-OPFOR-1011)

**CONDITION:** OPFOR element is tactically engaged with enemy base defense forces. Enemy forces are withdrawing under pressure.

**STANDARD:** The enemy forces were engaged decisively. As the enemy withdrew, the unit or force advanced maintaining contact.

TASK: Engage with Indirect Fires (34-OPFOR-1033)

**CONDITION:** OPFOR unit or observation post is deployed observing a likely avenue of approach. Threat forces are conducting tactical movement along the avenue of approach. OPFOR has communications with supporting indirect fire assets.

**STANDARD:** Threat forces are detected without giving away OPFOR locations. Detected threat forces are engaged with indirect fires resulting in threat losses, suppression, or neutralization.

ELEMENTS: AIR RECON PLATOON HQ EW PLATOON HQ THREE C&J PLT HQ EW PLT HQ THREE VOICE COLL TMS THREE HF/VHF ECM TMS FIVE EW TEAMS ANALYSIS SECTION FOUR ELEC WARFARE TMS COMPANY COMPANY HEADQUARTERS COMM SECTION THREE TRANS/ANAL TMS							
TASK:         Move Tactically         (07-3-C211.34-0001)           (FM 7-7)         (FM 7-10)           (STP 7-11B24-SM-TG)			(FI	M 7-20	)		
ITERATION:	1	2	3	4	5	М	(Circle)
COMMANDER/LEADER ASSESS	MENT:		т	Р	U		(Circle)

**CONDITIONS:** While conducting tactical operations as part of a task force, the platoon receives an OPFORD/FRAGO directing it to conduct tactical movement. The order includes graphic control measures for movement; it may or may not designate the route or axis of advance. Enemy contact may or may not be expected during the movement. Some iterations of this task should be performed in MOPP4.

**TASK STANDARDS:** The platoon moves on the route or axis of advance using formations and techniques of movement as specified in the OPORD/FRAGO or as directed by their platoon leader. As necessary, the platoon adjusts the route/axis, formation, and/or movement technique in response to the changing probability of enemy contact and/or changes in the tactical situation. Maintains movement security at all times.

TASK STEPS AND PERFORMANCE MEASURES	GO	NO-GO
<ul> <li>* 1. Platoon leader conducts troop-leading procedures, with emphasis on the following planning considerations: <ul> <li>a. Executes the eight troop-leading steps as thoroughly as the tactical situation permits.</li> <li>b. Develops a thorough mission analysis, focusing on the factors of mission, enemy, terrain, troops-time and civilian considerations (METT-TC). Assign all squads an area of responsibility.</li> <li>c. Conducts reconnaissance and develops a movement plan as time permits. Direct squad leaders to assign individual areas of responsibility.</li> <li>d. Plan the use of dismounts when any of the following condition apply: <ul> <li>(1) Detailed reconnaissance is required.</li> <li>(2) Stealth is required</li> <li>(3) Enemy contact is expected or visual contact has been made.</li> <li>(4) Vehicle movement is restricted by terrain.</li> <li>(5) Time is not limited</li> <li>(6) Security is the primary concern.</li> </ul> </li> </ul></li></ul>		

TASK STEPS AND PERFORMANCE MEASURES	GO	NO-GO
<ul> <li>* 2. Determine appropriate movement route, technique, and formation based on mission analysis and reconnaissance.</li> <li>a. Select movement route that provides adequate cover and concealment (unless specified in the OPORD/FRAGO).</li> <li>b. Selects technique of movement based on METT-TC (unless specified in the OPORD/FRAGO).</li> <li>(1) Selects traveling technique when speed is necessary and enemy contact is not likely. OR</li> <li>(2) Selects traveling over watch technique when speed is necessary, but enemy contact is possible. OR</li> <li>(3) Selects bounding over watch technique when enemy contact is expected or when crossing a danger area.</li> <li>(a) Selects alternate bounding method when a secure, but more rapid, advance is required.</li> <li>(b) Selects successive bounding methods when maximum security and ease of control are required.</li> <li>c. Selects movement formation based on METT-TC (unless specified in the OPORD/FRAGO or unit SOP.</li> <li>(1) Selects column formation when speed is critical, when the platoon is moving through restrictive terrain on a specific route, and/or when enemy contact is not likely. OR</li> <li>(2) Selects vee formation when terrain restricts movement or when over watch within the platoon is required. OR</li> <li>(3) Selects required column formation when speed is critical, when there is limited area for lateral dispersion, and/or when enemy contact is not likely. OR</li> <li>(3) Selects vee formation when terrain restricts movement or when over watch within the platoon is required. OR</li> <li>(4) Selects line formation when the commander specifies maximum reconnaissance forward and/or multiple separate reconnaissance sources.</li> </ul>		
<ol> <li>Employ the selected technique of movement and formation.</li> <li>a. Uses the correct visual signal and/or voice command. OR</li> <li>b. Uses graphic control measures or other cues to initiate the technique of movement.</li> </ol>		
<ul> <li>* 4. Designate the movement technique to be used based on METT-TC considerations.</li> <li>a. As ordered, employs traveling techniques of movements. <ol> <li>Assumes correct order of march as directed.</li> <li>Moves continuously as one unit, with one element trailing the other.</li> <li>Maintains interval and dispersion between vehicles as terrain and weather permit.</li> <li>Uses terrain-driving techniques by individual vehicles to reduce exposure.</li> <li>Maintains visual contact between lead and trail elements.</li> <li>As much as possible, maintains team integrity and organizes the formation for the ease of deployment for the upcoming mission.</li> <li>Maintains areas of responsibility for observation and fire to ensure 360-degree security.</li> </ol> </li> <li>b. As ordered, employs traveling over watch technique of movement.</li> <li>Choose the appropriate formation <ol> <li>Team vee</li> <li>Team wedge</li> </ol> </li> </ul>		

TASK STEPS AND PERFORMANCE MEASURES	GO	NO-GO
(3) Lead elements moves continuously while the trail element halts		
periodically at vantage points from which it can provide		
support/support by fire for the lead elements		
(4) Uses terrain driving (when mounted) techniques by individual vehicles		
to reduce exposure.		
(5) Maintain command and control of platoon/team, using hand-and-arm		
signals of FM communications as the terrain allows		
(6) Maintains 360-degree security.		
<ul><li>(7) Scouts as necessary to maintain security.</li><li>c. As ordered, employs bounding over watch technique of movement</li></ul>		
(1) Assumes appropriate formation (team vee or team wedge) as		
designated.		
(2) Assumes positions as lead (bounding) and trail (over watch) elements		
as designated.		
(3) Executes the following actions when using alternate bounds:		
(a) The designated over watch element (called A team in this		
example; it can also be a single vehicle) occupies firing positions		
that afford optimum fields of observation and fire and provides		
support/support by fire or the bounding element (team B in this		
example).		
(b) Once team A reports "SET", team B begins its bound past team		
A, taking care not to obstruct the over watch element's fields of		
observation and fire (IAW METT-TC)		
(c) Team B occupies/SBF position within observation range of team		
A and no more than half the distance of the maximum effective		
range of team A's main weapon system.		
(d) Once team B reports "SET", team A begins its bound in the		
direction of team B's position.		
(e) Team A occupies the position an/SBF position abreast of team B,		
taking care not obstruct fields of observation and fire (IAW METT-		
TC).		
(f) The two elements/vehicles repeat this sequence of bounding until		
the platoon/team halt or the technique of movement is changed.		
(g) Platoon/team dismounts scouts as necessary to provide security.		
5. Platoon/team moves using appropriate formation as directed by the platoon/team		
leader.		
a. Executes column formation.		
(1) Briefs team leaders on the route of march(and specifies use of		
waypoints.		
(2) Position himself where the platoon can most effectively execute the		
formation and where he can best command and control the platoon.		
(3) direct teams to move to designated position with in the formation.		
(4) Ensures proper intervals and speed is maintained.		
(5) Provides 360-degree security.		
b. Executes staggered column formation		
(1) Brief team leaders on the route of march, specifies use of waypoints.		
(2) Positions himself where the platoon can most effectively execute the		
formation and where he can best command and control the platoon		
(3) Directs teams to move into designated positions within the formation,		
with individuals staggered on alternate sides of the prescribe route and		
the trail sections positioned to provide over watch for the lead section,		
as necessary		
(4) Ensure soldiers maintain proper lateral dispersion, interval and speed.		
(5) Provide 360-degree security.	1	

TASK STEPS AND PERFORMANCE MEASURES	GO	NO-GO
c. Execute a vee formation		
(1) Platoon leader deploys team C, Platoon Sergeant deploys team B.		
(2) A and B teams reconnoiter forward while team C provides		
support/support by fire.		
(3) Ensure soldiers maintain positions so that the trail team can monitoring		
the lead teams' movement.		
(4) Ensures soldiers maintain proper later dispersion, interval and speed.		
(5) Provide security to the front and flanks.		
d. Execute a line formation		
<ol><li>Platoon deploys in linear configuration, allowing maximum</li></ol>		
reconnaissance forward.		
<ul><li>(2) Platoon leader deploys team C; Platoon Sergeant should deploy team B.</li></ul>		
(3) Ensure soldiers maintain proper lateral dispersion, interval, and speed.		
(4) Provide security to the front		
6. Platoon executes herringbone or coil formation when it must establish local		
security during a halt or at the completion of tactical movement.		
a. Executes a herring bone formation when the platoon makes a scheduled or		
unscheduled halt (assume a hasty defense with 360 degree security while		
remaining postured to resume movement in the direction of travel.		
(1) Uses graphic control measures or a cue to initiate the formation		
change. or		
(2) Uses proper voice command or visual signals.		
(3) Directs soldiers to move into covered and concealed positions on		
alternating sides of the route.		
(4) Directs soldiers to orient outward and maintain proper dispersion.		
(5) Maintain 360-degree security.		
(6) In an unscheduled halt, take the following actions.		
(a) Determine the cause of the halt.		
(b) Inform leaders of the halt and its cause.		
(c) Develop a course of action.		
(d) Resume movement as soon as possible.		
(7) In a scheduled halt, take the following actions.		
(a) Direct platoon to perform maintenance operations.		
(b) Direct platoon to conduct resupply operations if required.		
b. Executes a coil formation when the platoon/team is operating independently		
and must establish 360 degrees of security during extended halts or lulls in		
combat IAW METT-TC factors		
(1) Uses graphic control measures or a cute to initiate the formation		
change. or		
(2) Uses proper voice command or visual signal.		
(3) In a HMMWV, vehicles move into designated positions within the		
formation. These steps apply:		
<ul> <li>(a) A Team occupies a cover and concealed position in the direction of travel (12 o'clock).</li> </ul>		
(b) B Team occupies a covered and concealed position at 3 o'clock.		
(c) C Team occupies a covered and concealed position at 9 o'clock.		
(d) D Team occupies a covered and concealed position at 6 o'clock.		
(e) Headquarters team occupies a covered and concealed position in		
the center of the formation.		
<ul> <li>(4) Orient vehicles outward and maintains proper dispersion IAW METT- TC and/or OPORD/FRAGO.</li> </ul>		
(5) Orient weapons outward to maintain 360-degree security.		

TASK PERFORMANCE / EVALUATION SUMMARY BLOCK									
ITERATION 1 2 3 4 5 M TOTAL									
TOTAL TASK STEPS EVALUATED									
TOTAL TASK STEPS "GO"									
TRAINING STATUS "GO"/"NO-GO"									

#### SUPPORTING INDIVIDUAL TASKS

Task Number 04-3306.01-0001	Task Title Control Movement Techniques	References STP 21-II-MQS
04-3300.01-0001	Control Movement Techniques	STP 21-I-MQS
071-326-0502(SL1)	Move Under Direct Fire	STP 21-1-SMCT
071-326-0503(SL1)	Move Over, Through, or Around Obstacles (Except Minefields)	STP 21-1-SMCT
071-326-0510(SL1)	React to Indirect Fire While Dismounted	STP 21-1-SMCT
071-326-0515	SELECT A MOVEMENT ROUTE USING A MAP	STP 21-24-SMCT
071-326-3002(SL1)	React to Indirect Fire While Mounted	STP 21-1-SMCT
071-326-5630	CONDUCT MOVEMENT TECHNIQUES BY A PLATOON	STP 21-24-SMCT
071-329-1006(SL1)	Navigate from One Point on the Ground to Another Point While Dismounted	STP 21-1-SMCT
071-329-1030(SL1)	Navigate from One Point on the Ground to Another Point While Mounted	STP 21-1-SMCT
191-380-0109(SL4)	PLAN PATROL ACTIVITIES	STP 21-24-SMCT
850-001-2000(SL2)	Employ Accident Prevention Measures and Risk Mgt Process	STP 21-24-SMCT
850-001-3001(SL3)	Control Mission Safety Hazard	STP 21-24-SMCT
850-001-4001(SL4)	Integrate Risk Mgt Into Platoon	STP 21-24-SMCT

# SUPPORTING COLLECTIVE TASKS: NONE

#### OPFOR TASKS AND STANDARDS

**TASK:** Conduct Hasty Ambush (34-OPFOR-1003)

**CONDITION:** OPFOR element is moving in a concealed area when an enemy element is reported moving along an adjacent route.

**STANDARD:** The ambush site was prepared before the arrival of enemy element. The enemy force was surprised and casualties were inflicted within the designated kill zone. Delayed enemy march element from reaching its specified destination. Withdrew, on order, within two minutes of ambush initiation. Reported results of mission to headquarters.

TASK: Conduct Air Attacks (34-OPFOR-1006)

**CONDITION:** OPFOR elements in the rear area have forwarded the coordinates of enemy facilities/elements. OPFOR aircraft have been dispatched to attack enemy installations or convoys.

**STANDARD:** Support sites, command and control facilities, and/or convoys were located. Attack runs on designated targets were conducted. Enemy equipment, supplies, and vehicles were destroyed and enemy personnel were killed.

**TASK:** Disrupt Enemy Movement and Operations Using Tactical Nuclear Weapons (34-OPFOR-1002)

**CONDITION:** Orders have been received to use tactical nuclear weapons in the enemy's rear. Key locations have been identified.

**STANDARD:** Tactical nuclear missiles were delivered on target. Movement of equipment and supplies was disrupted or delayed to forward areas. Enemy equipment and supplies were destroyed. A high rate of nuclear casualties was inflicted among enemy troops.

TASK: Conduct Aerial Reconnaissance (34-OPFOR-1007)

**CONDITION:** OPFOR HQ requires intelligence on the location and identification of enemy elements. Aircraft is dispatched to take photographs and conduct a visual inspection of enemy area.

**STANDARD:** Located and photographed enemy positions in assigned sectors, to include: support and storage bases and command and control facilities. Visual checks were conducted when possible. The enemy was not engaged. Priority Intelligence Requests and other Information Requirements were reported to OPFOR HQ.

**TASK:** Disrupt Enemy Movement and Operations Using Persistent and Non-Persistent Chemical Weapons (34-OPFOR-1001)

**CONDITION:** Conventional artillery weapons or aircraft are available to deliver chemical weapons. Routes and key bases in the rear area have been selected.

**STANDARD:** Chemical agents were delivered into targeted areas. The movement of enemy supplies and equipment to forward areas was delayed by disrupting command and control systems. Enemy movement was successfully channeled into predesignated ambush areas. Enemy supplies and equipment were contaminated. A high rate of casualties were inflicted on enemy forces.

TASK: Conduct Deliberate Ambush (34-OPFOR-1004)

**CONDITION:** OPFOR element is operating along an enemy major supply route. Intelligence has reported an enemy convoy approaching the element. Headquarters has ordered complete destruction of the march element. The march element is approximately fifteen minutes from the ambush point. OPFOR element possesses automatic weapons, anti-armor weapons, and command detonated mines.

**STANDARD:** Prepared ambush site before arrival of enemy convoy. Surprised enemy forces. Forced enemy march element to halt in kill zone. Killed, wounded, or captured enemy personnel and destroyed all vehicles and equipment. Consolidated and withdrew from the area on order. Results of the mission were reported to headquarters.

**TASK:** Maintain Contact (34-OPFOR-1011)

**CONDITION:** OPFOR element is tactically engaged with enemy base defense forces. Enemy forces are withdrawing under pressure.

**STANDARD:** The enemy forces were engaged decisively. As the enemy withdrew, the unit or force advanced maintaining contact.

TASK: Conduct Sniper Operations (34-OPFOR-1005)

**CONDITION:** OPFOR element has received a sniper mission from headquarters. Snipers are assigned missions in the enemy rear area along major supply routes and near support sites.

**STANDARD:** Infiltrated enemy area of operations and set up a well-concealed location. Vehicle drivers or personnel on foot were engaged with short bursts of semiautomatic fire. Selected targets were killed or wounded. Prevented position from being discovered and evacuated the area without being detected. Results of the operation were reported to OPFOR headquarters.

#### TASK: Attack (34-OPFOR-1010)

**CONDITION:** Enemy rear area support base has been located. PIR's and other intelligence requirements have been obtained by OPFOR patrols. Element has automatic and anti-armor weapons, and light mortars. Element is approximately the size of two platoons.

**STANDARD:** An attack plan was developed. An attack was initiated using a scheme of maneuver that exploited enemy flanks, gaps, and weaknesses. Covered and concealed routes were used to approach enemy areas. Employed indirect fire to support attack. Penetrated enemy defenses. Destroyed equipment and supplies, inflicted casualties, isolated the support base, and blocked reinforcements. The enemy unit was forced to displace.

TASK: Conduct Electronic Warfare (34-OPFOR-1012)

**CONDITION:** OPFOR employs collection and direction finding assets (ground and air), to monitor and locate enemy forces.

**STANDARD:** The positions of enemy command, intelligence, and logistics units were located. The locations of the positions were forwarded to OPFOR headquarters. Jamming signals were used against enemy radio receivers. Enemy radio nets were monitored and all information of intelligence value was reported to OPFOR HQ.

TASK: Conduct Raid (34-OPFOR-1009)

**CONDITION:** OPFOR element has occupied an objective rally point and has orders to conduct a raid on a rear area base.

**STANDARD:** Enemy forces were surprised. Assaulted enemy support base and accomplished assigned tasks. Specified equipment and supplies were destroyed. Decisive engagement was avoided. All personnel were withdrawn from the area within the prescribed time. The collected intelligence data satisfied the Priority Intelligence Requirements.

ELEMENTS: COMPANY COMPANY HEADQUARTERS THREE C&J PLT HQ EW PLT HQ AIR RECON PLATOON HQ EW PLATOON HQ

TASK:	Perform a <sup>-</sup> ( <u>FM 21-18)</u> (FM 7-8)	Factical Road March	(07-3-C227.34-0 (FM 7-10)	001)		(Fl	M 7-70	)		
		ITERATION:		1	2	3	4	5	М	(Circle)
		COMMANDER/LEA	DER ASSESSME	ENT:		т	Р	U		(Circle)

**CONDITIONS:** The platoon has received an OPORD/FRAGO, completed with graphics to conduct a tactical road march as part of brigade task force operation. The order specifies the arrival time at the SP as well as the march speed, interval, and order of march. All planning and preparation are complete, including reconnaissance to determine the time-distance factor to the start point. Enemy contact is not expected. Some iterations of this task should be performed in MOPP4.

**TASK STANDARDS:** The platoon moves through the start point, check points, and release point at the times specified in the OPORD/FRAGO and completes movement to the location designated in the order.

TASK STEPS AND PERFORMANCE MEASURES	GO	NO-GO
<ul> <li>* 1. Platoon leader initiates road march and controls platoon movement toward the start point.</li> <li>a. Directs platoon to begin movement using designated formation, movement technique, and vehicle interval and speed.</li> <li>b. Position himself where he can best control the movement of the platoon.</li> <li>c. Uses visual signals or FM radio to communicate with platoon in accordance with OPORD/FRAGO or unit SOP.</li> </ul>		
<ul> <li>2. Conduct the road movement.</li> <li>a. Cross start point at the designated time.</li> <li>b. Maintain personnel and vehicle intervals and rate of march specified in the order or unit SOP.</li> <li>c. Follow the prescribed route.</li> </ul>		
<ul> <li>3. Maintain local security throughout the movement.</li> <li>a. Maintain all-around observation at all times to include air guards.</li> <li>b. Orient as directed to establish unit local security.</li> </ul>		
<ul><li>4. Report and react to enemy contact.</li><li>a. Report and react in accordance with directions in OPORD.</li><li>b. Report and react in accordance with unit SOP.</li></ul>		
<ul> <li>5. Unit halts.</li> <li>a. Conduct halt at regular intervals in accordance with unit SOP (as the tactical situation permits) to rest troops, adjust and redistribute equipment, and perform foot hygiene.</li> <li>b. Position element to provide all-around security.</li> <li>c. Report all halts to next higher headquarters.</li> <li>d. Position vehicles in a herringbone formation.</li> <li>e. Dismount personnel to provide local security.</li> </ul>		

TASK STEPS AND PERFORMANCE MEASURES	GO	NO-GO
f. Check condition of personnel and equipment.		
g. Coordinate with adjacent unit.		
h. Report status to higher headquarters.		
* 6. Control the unit.		
<ul> <li>a. Use visual, messenger, or radio signals for control throughout the movement.</li> </ul>		
<li>b. Report control measures as directed by the SOP or the order.</li>		
c. Use or modify control measures from the order, as needed.		
7. Arrive at the release point at the time specified in the order.		
a. Meet the quartering party guide (if designated).		
b. Pass through the release point without halting.		
c. Report crossing to higher headquarters.		

TASK PERFORMANCE / EVALUATION SUMMARY BLOCK								
ITERATION	1	2	3	4	5	М	TOTAL	
TOTAL TASK STEPS EVALUATED								
TOTAL TASK STEPS "GO"								
TRAINING STATUS "GO"/"NO-GO"								

## SUPPORTING INDIVIDUAL TASKS

Task Number	Task Title	References
071-326-0510(SL1)	React to Indirect Fire While Dismounted	STP 21-1-SMCT
071-326-0608(SL2)	Use Visual Signaling Techniques	STP 21-24-SMCT
071-326-3002(SL1)	React to Indirect Fire While Mounted	STP 21-1-SMCT
071-326-3013(SL3)	CONDUCT A TACTICAL ROAD MARCH	STP 21-24-SMCT
071-326-5805(SL3)	Conduct a Route Reconnaissance Mission	STP 21-24-SMCT
071-329-1006(SL1)	Navigate from One Point on the Ground to	STP 21-1-SMCT
	Another Point While Dismounted	
071-329-1019(SL2)	Use a Map Overlay	STP 21-24-SMCT
071-329-1030(SL1)	Navigate from One Point on the Ground to	STP 21-1-SMCT
	Another Point While Mounted	
113-637-2001(SL1)	Communicate via a Tactical Radio	STP 21-1-SMCT
191-379-4407(SL2)	PLAN CONVOY SECURITY OPERATIONS	STP 21-24-SMCT
551-88M-0001(SL3)	Lead a Convoy Serial/March Unit	STP 21-24-SMCT
551-88M-0005(SL1)	Operate a Vehicle in a Convoy	STP 21-1-SMCT
850-001-2000(SL2)	Employ Accident Prevention Measures and	STP 21-24-SMCT
	Risk Mgt Process	
850-001-3001(SL3)	Control Mission Safety Hazard	STP 21-24-SMCT
850-001-4001(SL4)	Integrate Risk Mgt Into Platoon	STP 21-24-SMCT

## SUPPORTING COLLECTIVE TASKS: NONE

# **OPFOR TASKS AND STANDARDS**

TASK: Conduct Deliberate Ambush (34-OPFOR-1004)

**CONDITION:** OPFOR element is operating along an enemy major supply route. Intelligence has reported an enemy convoy approaching the element. Headquarters has ordered complete destruction of the march element. The march element is approximately fifteen minutes from the ambush point. OPFOR element possesses automatic weapons, anti-armor weapons, and command detonated mines.

**STANDARD:** Prepared ambush site before arrival of enemy convoy. Surprised enemy forces. Forced enemy march element to halt in kill zone. Killed, wounded, or captured enemy personnel and destroyed all vehicles and equipment. Consolidated and withdrew from the area on order. Results of the mission were reported to headquarters.

TASK: Conduct Sniper Operations (34-OPFOR-1005)

**CONDITION:** OPFOR element has received a sniper mission from headquarters. Snipers are assigned missions in the enemy rear area along major supply routes and near support sites.

**STANDARD:** Infiltrated enemy area of operations and set up a well-concealed location. Vehicle drivers or personnel on foot were engaged with short bursts of semiautomatic fire. Selected targets were killed or wounded. Prevented position from being discovered and evacuated the area without being detected. Results of the operation were reported to OPFOR headquarters.

TASK: Conduct Air Attacks (34-OPFOR-1006)

**CONDITION:** OPFOR elements in the rear area have forwarded the coordinates of enemy facilities/elements. OPFOR aircraft have been dispatched to attack enemy installations or convoys.

**STANDARD:** Support sites, command and control facilities, and/or convoys were located. Attack runs on designated targets were conducted. Enemy equipment, supplies, and vehicles were destroyed and enemy personnel were killed.

**TASK:** Disrupt Enemy Movement and Operations Using Tactical Nuclear Weapons (34-OPFOR-1002)

**CONDITION:** Orders have been received to use tactical nuclear weapons in the enemy's rear. Key locations have been identified.

**STANDARD:** Tactical nuclear missiles were delivered on target. Movement of equipment and supplies was disrupted or delayed to forward areas. Enemy equipment and supplies were destroyed. A high rate of nuclear casualties was inflicted among enemy troops.

TASK: Conduct Aerial Reconnaissance (34-OPFOR-1007)

**CONDITION:** OPFOR HQ requires intelligence on the location and identification of enemy elements. Aircraft is dispatched to take photographs and conduct a visual inspection of enemy area.

**STANDARD:** Located and photographed enemy positions in assigned sectors, to include: support and storage bases and command and control facilities. Visual checks were conducted when possible. The enemy was not engaged. Priority Intelligence Requests and other Information Requirements were reported to OPFOR HQ.

**TASK:** Disrupt Enemy Movement and Operations Using Persistent and Non-Persistent Chemical Weapons (34-OPFOR-1001)

**CONDITION:** Conventional artillery weapons or aircraft are available to deliver chemical weapons. Routes and key bases in the rear area have been selected. **STANDARD:** Chemical agents were delivered into targeted areas. The movement of enemy supplies and equipment to forward areas was delayed by disrupting command and control systems. Enemy movement was successfully channeled into predesignated ambush areas. Enemy supplies and equipment were contaminated. A high rate of casualties were inflicted on enemy forces.

TASK: Conduct Hasty Ambush (34-OPFOR-1003)

**CONDITION:** OPFOR element is moving in a concealed area when an enemy element is reported moving along an adjacent route.

**STANDARD:** The ambush site was prepared before the arrival of enemy element. The enemy force was surprised and casualties were inflicted within the designated kill zone. Delayed enemy march element from reaching its specified destination. Withdrew, on order, within two minutes of ambush initiation. Reported results of mission to headquarters.

TASK: Maintain Contact (34-OPFOR-1011)

**CONDITION:** OPFOR element is tactically engaged with enemy base defense forces. Enemy forces are withdrawing under pressure.

**STANDARD:** The enemy forces were engaged decisively. As the enemy withdrew, the unit or force advanced maintaining contact.

TASK: Attack (34-OPFOR-1010)

**CONDITION:** Enemy rear area support base has been located. PIR's and other intelligence requirements have been obtained by OPFOR patrols. Element has automatic and anti-armor weapons, and light mortars. Element is approximately the size of two platoons.

**STANDARD:** An attack plan was developed. An attack was initiated using a scheme of maneuver that exploited enemy flanks, gaps, and weaknesses. Covered and concealed routes were used to approach enemy areas. Employed indirect fire to support attack. Penetrated enemy defenses. Destroyed equipment and supplies, inflicted casualties, isolated the support base, and blocked reinforcements. The enemy unit was forced to displace.

TASK: Conduct Raid (34-OPFOR-1009)

**CONDITION:** OPFOR element has occupied an objective rally point and has orders to conduct a raid on a rear area base.

**STANDARD:** Enemy forces were surprised. Assaulted enemy support base and accomplished assigned tasks. Specified equipment and supplies were destroyed. Decisive engagement was avoided. All personnel were withdrawn from the area within the prescribed time. The collected intelligence data satisfied the Priority Intelligence Requirements.

ELEMENTS: THREE C&J PLT HQ EW PLT HQ AIR RECON PLATOON HQ EW PLATOON HQ COMPANY HEADQUARTERS COMPANY

TASK: Occupy Assembly Area ( <u>FM 7-10</u> ) (FM 7-7)	(07-3-C228.34-0001) (FM 20-3) (FM 7-8)			(F	M 71-1	)		
ITERATIO	N:	1	2	3	4	5	М	(Circle)
COMMANI	DER/LEADER ASSESSM	ENT:		Т	Ρ	U		(Circle)

**CONDITIONS:** The platoon has been ordered to occupy an assembly area in preparation for combat operations. The enemy has the capability to attack by air, ground and indirect fire. Some iterations of this task should be performed in MOPP4.

**TASK STANDARDS:** The platoon moved all personnel and essential equipment into thief assigned positions within the time specified in the operations order. Platoon occupation was not hindered by the enemy. The time required to prepare is increased when conducting this task in mission oriented protective posture-4 (MOPP-4).

TASK STEPS AND PERFORMANCE MEASURES	GO	NO-GO
<ul> <li>* 1. Quartering party under the supervision of the platoon leader, moves to the assembly are and prepares the area for the main body.</li> <li>a. Establish initial site security.</li> <li>b. Reconnoiters the area.</li> <li>c. Prepare the area in accordance with the tactical standing operating procedures.</li> <li>d. Assign the section sectors.</li> <li>e. Check for and mark or remove enemy obstacles and mines.</li> <li>f. Check for nuclear, biological, and chemical contamination.</li> <li>g. Select crew weapons firing positions and avenues of approach.</li> <li>h. Select command post location.</li> <li>i. Establish internal/external wire communications.</li> </ul>		
<ol><li>As the platoon enters the assembly area, quartering party members, waiting in covered and concealed positions, move out to guide them to their designated areas.</li></ol>		
<ul> <li>* 3. The platoon establishes and maintains local security from enemy air and ground forces.</li> <li>a. Squad leaders confirm defense sectors with platoon leader/platoon sergeant.</li> <li>b. Observation posts are placed on critical avenues of approach, and establish communications.</li> <li>c. Unit maintains noise, light and camouflage discipline.</li> <li>d. Conduct patrols in accordance with tactical standing operating procedures.</li> <li>e. Issue a contingency plan in case of enemy contact.</li> </ul>		
<ol> <li>The unit prepares for the next mission in accordance with tactical standing operating procedures.</li> </ol>		

TASK STEPS AND PERFORMANCE MEASURES	GO	NO-GO
<ul> <li>5. The platoon leader/platoon sergeant coordinates, as a minimum, with the element on the left and right.</li> <li>a. Establishes responsibility for overlapping enemy avenues of approach between adjacent.</li> <li>b. Exchanges information on observation posts and unit signals.</li> </ul>		
<ul> <li>6. The platoon leader/platoon sergeant develops a defense plan to occupy assembly area.</li> <li>a. Prepares the defense diagram.</li> <li>b. Employs crew served weapons</li> <li>c. Establishes left and right perimeters.</li> <li>d. Emplaces mines and obstacles, ensuring they are covered by fire.</li> </ul>		
<ol><li>Forward the defense sketch to the battalion command post; retain one copy for platoon use.</li></ol>		
<ul> <li>8. On leaving the assembly area the following must be accomplished.</li> <li>a. Recovers all mines and obstacles.</li> <li>b. Eliminates signs of the unit's presence in the area (trash, aiming stakes, communication wire, etc.)</li> <li>c. Does not leave anything of intelligence value.</li> </ul>		

TASK PERFORMANCE / EVALUATION SUMMARY BLOCK							
ITERATION	1	2	3	4	5	М	TOTAL
TOTAL TASK STEPS EVALUATED							
TOTAL TASK STEPS "GO"							
TRAINING STATUS "GO"/"NO-GO"							

## SUPPORTING INDIVIDUAL TASKS

Task Number	Task Title	References
031-503-3008(SL2)	IMPLEMENT MISSION-ORIENTED PROTECTIVE POSTURE	STP 21-24-SMCT
052-191-1361(SL1)	CAMOUFLAGE YOURSELF AND YOUR INDIVIDUAL EQUIPMENT	STP 21-1-SMCT
052-191-1362(SL1)	CAMOUFLAGE EQUIPMENT	STP 21-1-SMCT
052-192-1135(SL1)	LOCATE MINES BY PROBING	STP 21-1-SMCT
071-022-0015(SL1)	Prepare a Range Card for a Caliber .50 M2 Machine Gun	STP 21-1-SMCT
071-030-0002(SL1)	Prepare a Range Card for an MK19 Machine Gun	STP 21-1-SMCT
071-312-4032(SL1)	Prepare a Range Card for an M249 Machine Gun	STP 21-1-SMCT
071-326-0503(SL1)	Move Over, Through, or Around Obstacles (Except Minefields)	STP 21-1-SMCT
071-326-0513(SL1)	Select Temporary Fighting Positions	STP 21-1-SMCT
071-326-5703(SL1)	Construct Individual Fighting Positions	STP 21-1-SMCT
071-326-5704(SL2)	Supervise Construction of a Fighting Position	STP 21-24-SMCT
071-326-5705(SL2)	Establish an Observation Post	STP 21-24-SMCT
071-326-5775(SL4)	Coordinate with an Adjacent Platoon	STP 21-24-SMCT

#### SUPPORTING INDIVIDUAL TASKS

Task Number	Task Title	References
071-329-1006(SL1)	Navigate from One Point on the Ground to Another Point While Dismounted	STP 21-1-SMCT
071-329-1030(SL1)	Navigate from One Point on the Ground to Another Point While Mounted	STP 21-1-SMCT
071-331-0815(SL1)	Practice Noise, Light, and Litter Discipline	STP 21-1-SMCT
071-410-0012(SL3)	Conduct Occupation of an Assembly Area	STP 21-24-SMCT
071-430-0002(SL2)	Conduct a Defense by a Squad	STP 21-24-SMCT
071-430-0006(SL4)	Conduct a Defense by a Platoon	STP 21-24-SMCT
071-710-0006(SL1)	Plan Use of Night Vision Devices	STP 21-1-SMCT
113-600-2001(SL1)	Communicate Via a Tactical Telephone	STP 21-1-SMCT
113-637-2001(SL1)	Communicate via a Tactical Radio	STP 21-1-SMCT
805C-PAD-2461(SL2	Maintain Accountability of Personnel (Status Report)	STP 21-24-SMCT
850-001-2000(SL2)	Employ Accident Prevention Measures and Risk Mgt Process	STP 21-24-SMCT
850-001-3001(SL3)	Control Mission Safety Hazard	STP 21-24-SMCT
850-001-4001(SL4)	Integrate Risk Mgt Into Platoon	STP 21-24-SMCT

#### SUPPORTING COLLECTIVE TASKS: NONE

#### **OPFOR TASKS AND STANDARDS**

TASK: Conduct Raid (34-OPFOR-1009)

**CONDITION:** OPFOR element has occupied an objective rally point and has orders to conduct a raid on a rear area base.

**STANDARD:** Enemy forces were surprised. Assaulted enemy support base and accomplished assigned tasks. Specified equipment and supplies were destroyed. Decisive engagement was avoided. All personnel were withdrawn from the area within the prescribed time. The collected intelligence data satisfied the Priority Intelligence Requirements.

TASK: Conduct Air Attacks (34-OPFOR-1006)

**CONDITION:** OPFOR elements in the rear area have forwarded the coordinates of enemy facilities/elements. OPFOR aircraft have been dispatched to attack enemy installations or convoys.

**STANDARD:** Support sites, command and control facilities, and/or convoys were located. Attack runs on designated targets were conducted. Enemy equipment, supplies, and vehicles were destroyed and enemy personnel were killed.

TASK: Gather Intelligence (34-OPFOR-1008)

**CONDITION:** OPFOR elements, operating in the rear area, are planning attacks on enemy bases. Information is needed before plans are finalized.

**STANDARD:** All Priority Intelligence Requests and other intelligence requirements were identified. Passed through any outpost, defensive wire, or warning device undetected. Moved to an observation point that offered cover and concealment and was close enough to gather required information. Gathered data which answered intelligence requirements. Withdrew from area undetected. All information of value was reported to OPFOR headquarters.

**TASK:** Disrupt Enemy Movement and Operations Using Persistent and Non-Persistent Chemical Weapons (34-OPFOR-1001)

**CONDITION:** Conventional artillery weapons or aircraft are available to deliver chemical weapons. Routes and key bases in the rear area have been selected.

**STANDARD:** Chemical agents were delivered into targeted areas. The movement of enemy supplies and equipment to forward areas was delayed by disrupting command and control systems. Enemy movement was successfully channeled into predesignated ambush areas. Enemy supplies and equipment were contaminated. A high rate of casualties were inflicted on enemy forces.

TASK: Conduct Hasty Ambush (34-OPFOR-1003)

**CONDITION:** OPFOR element is moving in a concealed area when an enemy element is reported moving along an adjacent route.

**STANDARD:** The ambush site was prepared before the arrival of enemy element. The enemy force was surprised and casualties were inflicted within the designated kill zone. Delayed enemy march element from reaching its specified destination. Withdrew, on order, within two minutes of ambush initiation. Reported results of mission to headquarters.

TASK: Maintain Contact (34-OPFOR-1011)

**CONDITION:** OPFOR element is tactically engaged with enemy base defense forces. Enemy forces are withdrawing under pressure.

**STANDARD:** The enemy forces were engaged decisively. As the enemy withdrew, the unit or force advanced maintaining contact.

TASK: Conduct Sniper Operations (34-OPFOR-1005)

**CONDITION:** OPFOR element has received a sniper mission from headquarters. Snipers are assigned missions in the enemy rear area along major supply routes and near support sites.

**STANDARD:** Infiltrated enemy area of operations and set up a well-concealed location. Vehicle drivers or personnel on foot were engaged with short bursts of semiautomatic fire. Selected targets were killed or wounded. Prevented position from being discovered and evacuated the area without being detected. Results of the operation were reported to OPFOR headquarters.

TASK: Attack (34-OPFOR-1010)

**CONDITION:** Enemy rear area support base has been located. PIR's and other intelligence requirements have been obtained by OPFOR patrols. Element has automatic and anti-armor weapons, and light mortars. Element is approximately the size of two platoons.

**STANDARD:** An attack plan was developed. An attack was initiated using a scheme of maneuver that exploited enemy flanks, gaps, and weaknesses. Covered and concealed routes were used to approach enemy areas. Employed indirect fire to support attack. Penetrated enemy defenses. Destroyed equipment and supplies, inflicted casualties, isolated the support base, and blocked reinforcements. The enemy unit was forced to displace.

ELEMENT	S: THREE C&J PLT HC AIR RECON PLATO EW PLATOON HQ EW PLT HQ COMPANY COMPANY HEADQU	ON HQ							
( <u>FN</u>	form Passage of Lines <u>17-10)</u> 17-8)	(07-3-C229.34-0001) (FM 7-7)			(F	M 7-70	))		
	ITERATION:		1	2	3	4	5	М	(Circle)
	COMMANDER	R/LEADER ASSESSME	ENT:		Т	Р	U		(Circle)

**CONDITIONS:** The element is operating as a separate unit and is required to conduct a passage of lines. The enemy can attack with indirect fire, aircraft, or company size mounted or dismounted forces. Some iterations of this task should be performed in MOPP4.

**TASK STANDARDS:** The unit moved all personnel and equipment through the stationary unit not later than the time specified in the order. The unit main body did not encountered the enemy during the departure from friendly lines and sustained no casualties from friendly fire. The time required to prepare is increased when conducting this task in mission oriented protective posture-4.

TASK STEPS AND PERFORMANCE MEASURES	GO	NO-GO
<ul> <li>* 1. Receive the operations order.</li> <li>a. Initiate planning for the operation.</li> <li>b. Conduct coordination for the operation.</li> </ul>		
<ul> <li>* 2. The passing force leader meets with the stationary unit leader:</li> <li>a. Arrange for a specific time.</li> <li>b. Determine meeting location.</li> </ul>		
<ul> <li>* 3. The passing unit leader coordinates the passage through and reentry of lines with the forward unit leader.</li> <li>a. Ensure both unit personnel are aware of each unit's identification.</li> <li>b. Keep stationary unit leader informed as to size of passing unit.</li> <li>c. Coordinate time(s) of departure and return.</li> <li>d. Define area of operation.</li> </ul>		
<ul> <li>* 4. The passing leader coordinates with the stationary leader. <ul> <li>a. Exchange enemy intelligence information.</li> <li>b. Completes joint reconnaissance of the position.</li> <li>c. Explain passing unit scheme of maneuver.</li> <li>d. Coordinate recognition signals for the passage both near and far.</li> <li>e. Plan for guides and passage control measures.</li> <li>f. Coordinate security measure for the passage.</li> <li>g. Designate fire support responsibilities and fire plans.</li> <li>h. Exchange information on terrain and existing obstacles.</li> <li>i. Determine when and where battle hand-over occurs.</li> <li>j. Coordinate combat service support (items left on the position).</li> </ul> </li> </ul>		
<ul> <li>* 5. Both leaders coordinate specific control measures for the passage.</li> <li>a. Plan locations of contact points.</li> <li>b. Point out locations of passage points.</li> </ul>		

TASK STEPS AND PERFORMANCE MEASURES	GO	NO-GO
<ul> <li>c. Identify release points and battle hand-over line.</li> <li>d. Exchange call signs, frequencies, code words, signals, and challenge and passwords.</li> </ul>		
<ul> <li>* 6. Both leaders perform leaders reconnaissance of the passage area: <ul> <li>a. Physically locate the passage-of-lines points.</li> <li>b. Identify obstacle locations and safety lines.</li> <li>c. Point out release points.</li> <li>d. Physically reconnoiter the assembly area (for rearward passage).</li> <li>e. Identify contact points.</li> <li>f. Walk the stationary force positions.</li> <li>g. Identify combat support and combat service support elements (command posts, observation posts, and antiarmor and mortar positions).</li> <li>h. Ensure reconnaissance and other activities do not reveal the operation to the enemy.</li> </ul> </li> </ul>		
<ul> <li>* 7. The passing leader checks with other leaders who will be operating in the same or adjacent areas.</li> <li>a. Exchange intelligence information on the enemy.</li> <li>b. Exchange terrain data.</li> </ul>		
<ul> <li>8. Passing unit arrives in the stationary unit area.</li> <li>a. Move into secure position as designated in the primary coordination meeting with the stationary leader.</li> <li>b. Start final preparations for the passage of line.</li> </ul>		
<ul> <li>9. The passing unit leader issues a contingency plan before moving out to make final coordination.</li> <li>a. Brief the unit on what is happening and what is going to happen.</li> <li>b. Confirm chain of command.</li> <li>c. Prescribe actions to be taken on contact.</li> <li>d. Brief actions to be taken in the absence of the leader.</li> <li>e. Provide time schedule, suspenses, and any limits on actions.</li> </ul>		
<ul> <li>*10. Passing unit leader completes coordination with the stationary unit leader. <ul> <li>a. Confirm recognition signals for the passage both near and far.</li> <li>b. Coordinate with guides.</li> <li>c. Confirm traffic control measures.</li> <li>d. Confirm security measures for the passage.</li> <li>e. Collocate both leaders to observe critical areas, to make timely decisions, and to facilitate battle handover.</li> </ul> </li> </ul>		
<ul><li>11. The passing unit moves to position near the point of contact.</li><li>a. Move at the designated time.</li><li>b. Provide cover and concealment, during movement and at the stop position.</li></ul>		
<ul> <li>12. Passing unit security element passes through the passage lanes.</li> <li>a. Link up with guides from the stationary unit.</li> <li>b. Move with guides from the contact point(s) through the passage lane(s) and passage point(s) to the release point(s).</li> <li>c. Clear the area forward of the release point(s) to the first covered and concealed position.</li> <li>d. Report when area is secure.</li> </ul>		
<ol> <li>Remainder of the passage force moves through the passage lanes.</li> <li>a. Move forward to the release point(s).</li> </ol>		

TASK STEPS AND PERFORMANCE MEASURES	GO	NO-GO
<ul> <li>b. Identify and account for passage personnel as confirmed by the guides as the unit passes through the release point.</li> <li>c. Ensure movement is continuous throughout the passage.</li> <li>d. Execute a security halt after the company has moved beyond the friendly unit's final protective fire.</li> <li>e. Execute movement of the XO/1SG/PSG from the release point forward only after the leader is sure he will not have to withdraw through the passage point.</li> </ul>		
<ul> <li>14. The passing unit makes a reentry through the friendly lines. <ul> <li>a. Halt unit and establish the reentry rally point.</li> </ul> </li> <li>NOTE: If in contact with the enemy, the unit does not halt. Contact party or guides from the stationary unit lead the unit through the passage points, or long-range signals are used. <ul> <li>b. Contact forward unit by radio and tell them by use of prearranged code word that the unit is ready to reenter. (The leader may opt to keep the unit outside of friendly lines until daybreak).</li> <li>c. Acknowledge receipt of message.</li> </ul> </li> </ul>		
<ul> <li>15. Direct a security team on an azimuth and pace to the contact point. <ul> <li>a. Establish contact with the stationary unit guides (far and near recognition signals).</li> <li>b. Signal the unit forward, or go back and lead the unit to the passage point.</li> <li>c. Count and identify each element as they pass through the passage point.</li> </ul> </li> <li>16. Move through the passage point to the assembly area behind the friendly unit. <ul> <li>a. Lead by the guide from the stationary unit.</li> <li>b. Treat and evacuate casualties upon arrival at assembly area.</li> <li>c. Leader reports to the stationary unit command post. Provide tactical information concerning the area of responsibility.</li> </ul> </li> </ul>		
<ul> <li>17. The passing leader links up with his unit in the assembly area.</li> <li>a. Prepare unit for movement to a secure area.</li> <li>b. Lead unit to secure area.</li> <li>c. Conduct debriefing.</li> </ul>		

TASK PERFORMANCE / EVALUATION SUMMARY BLOCK							
ITERATION	1	2	3	4	5	М	TOTAL
TOTAL TASK STEPS EVALUATED							
TOTAL TASK STEPS "GO"							
TRAINING STATUS "GO"/"NO-GO"							

# SUPPORTING INDIVIDUAL TASKS

## Task Number

Task Number	Task Title	References
071-326-3013(SL3)	CONDUCT A TACTICAL ROAD MARCH	STP 21-24-SMCT
071-326-5502(SL2)	Issue a Fragmentary Order	STP 21-24-SMCT
071-326-5505(SL2)	Issue an Oral Operation Order	STP 21-24-SMCT
071-326-5775(SL4)	Coordinate with an Adjacent Platoon	STP 21-24-SMCT
071-326-5805(SL3)	Conduct a Route Reconnaissance Mission	STP 21-24-SMCT

#### SUPPORTING INDIVIDUAL TASKS

Task Number	Task Title	References
071-329-1006(SL1)	Navigate from One Point on the Ground to Another Point While Dismounted	STP 21-1-SMCT
071-329-1030(SL1)	Navigate from One Point on the Ground to Another Point While Mounted	STP 21-1-SMCT
113-637-2001(SL1)	Communicate via a Tactical Radio	STP 21-1-SMCT
301-371-1000(SL1)	REPORT INTELLIGENCE INFORMATION	STP 21-1-SMCT
301-371-1052(SL1)	PROTECT CLASSIFIED INFORMATION AND MATERIAL	STP 21-1-SMCT
551-88N-0002(SL2)	Prepare for Unit Movement	STP 21-24-SMCT
551-88N-0003(SL4)	Plan Unit Move	STP 21-24-SMCT
551-88N-0004(SL3)	Coordinate Unit Movement	STP 21-24-SMCT
850-001-2000(SL2)	Employ Accident Prevention Measures and Risk Mgt Process	STP 21-24-SMCT
850-001-3001(SL3)	Control Mission Safety Hazard	STP 21-24-SMCT
850-001-4001(SL4)	Integrate Risk Mgt Into Platoon	STP 21-24-SMCT

#### SUPPORTING COLLECTIVE TASKS: NONE

#### **OPFOR TASKS AND STANDARDS**

TASK: Maintain Contact (34-OPFOR-1011)

**CONDITION:** OPFOR element is tactically engaged with enemy base defense forces. Enemy forces are withdrawing under pressure.

**STANDARD:** The enemy forces were engaged decisively. As the enemy withdrew, the unit or force advanced maintaining contact.

**TASK:** Disrupt Enemy Movement and Operations Using Tactical Nuclear Weapons (34-OPFOR-1002)

**CONDITION:** Orders have been received to use tactical nuclear weapons in the enemy's rear. Key locations have been identified.

**STANDARD:** Tactical nuclear missiles were delivered on target. Movement of equipment and supplies was disrupted or delayed to forward areas. Enemy equipment and supplies were destroyed. A high rate of nuclear casualties was inflicted among enemy troops.

**TASK:** Disrupt Enemy Movement and Operations Using Persistent and Non-Persistent Chemical Weapons (34-OPFOR-1001)

**CONDITION:** Conventional artillery weapons or aircraft are available to deliver chemical weapons. Routes and key bases in the rear area have been selected.

**STANDARD:** Chemical agents were delivered into targeted areas. The movement of enemy supplies and equipment to forward areas was delayed by disrupting command and control systems. Enemy movement was successfully channeled into predesignated ambush areas. Enemy supplies and equipment were contaminated. A high rate of casualties were inflicted on enemy forces.

**TASK:** Counter Passage of Lines (34-OPFOR-1016)

**CONDITION:** Friendly units are in defense positions but are expected to attempt a passage of lines. Friendly forces have close air support and NBC capabilities. The OPFOR element receives orders to disrupt the friendly passage of lines.

**STANDARD:** The friendly force passage of lines was delayed by the OPFOR element for a minimum of two hours.

TASK: Conduct Deliberate Ambush (34-OPFOR-1004)

**CONDITION:** OPFOR element is operating along an enemy major supply route. Intelligence has reported an enemy convoy approaching the element. Headquarters has ordered complete destruction of the march element. The march element is approximately fifteen minutes from the ambush point. OPFOR element possesses automatic weapons, anti-armor weapons, and command detonated mines.

**STANDARD:** Prepared ambush site before arrival of enemy convoy. Surprised enemy forces. Forced enemy march element to halt in kill zone. Killed, wounded, or captured enemy personnel and destroyed all vehicles and equipment. Consolidated and withdrew from the area on order. Results of the mission were reported to headquarters.

TASK: Attack (34-OPFOR-1010)

**CONDITION:** Enemy rear area support base has been located. PIR's and other intelligence requirements have been obtained by OPFOR patrols. Element has automatic and anti-armor weapons, and light mortars. Element is approximately the size of two platoons.

**STANDARD:** An attack plan was developed. An attack was initiated using a scheme of maneuver that exploited enemy flanks, gaps, and weaknesses. Covered and concealed routes were used to approach enemy areas. Employed indirect fire to support attack. Penetrated enemy defenses. Destroyed equipment and supplies, inflicted casualties, isolated the support base, and blocked reinforcements. The enemy unit was forced to displace.

TASK: Conduct Electronic Warfare (34-OPFOR-1012)

**CONDITION:** OPFOR employs collection and direction finding assets (ground and air), to monitor and locate enemy forces.

**STANDARD:** The positions of enemy command, intelligence, and logistics units were located. The locations of the positions were forwarded to OPFOR headquarters. Jamming signals were used against enemy radio receivers. Enemy radio nets were monitored and all information of intelligence value was reported to OPFOR HQ.

TASK: Conduct Raid (34-OPFOR-1009)

**CONDITION:** OPFOR element has occupied an objective rally point and has orders to conduct a raid on a rear area base.

**STANDARD:** Enemy forces were surprised. Assaulted enemy support base and accomplished assigned tasks. Specified equipment and supplies were destroyed. Decisive engagement was avoided. All personnel were withdrawn from the area within the prescribed time. The collected intelligence data satisfied the Priority Intelligence Requirements.

# **ELEMENT:** THREE VOICE COLL TMS

TASK: Establish a Low-Le	vel Voice Intercept Collection Sit	te	(34-5-0	)802)				
( <u>FM 34-10</u> ) (FM 34-40-3)	(FM 34-10-2) (FM 34-40-9)			(F	M 34-1	3)		
ITERA	TION:	1	2	3	4	5	М	(Circle)
COMM		т	Р	U		(Circle)		

**CONDITIONS:** The low level voice intercept team has received a warning order to prepare/and deploy to support the intelligence requirements outlined in the OPORD's intelligence annex. The platoon headquarters has provided for the logistical support of the deploying team. Some iterations of this task should be performed in MOPP4.

**TASK STANDARDS:** Prepared the site, enabling the low-level voice intercept team to conduct collection mission over the assigned area according to the platoon operations order or fragmentary order.

TASK STEPS AND PERFORMANCE MEASURES	GO	NO-GO
<ul> <li>* 1. Conduct map reconnaissance of the area of operations.</li> <li>a. Locate the general site assigned by the supported unit.</li> <li>b. Locate all the target areas.</li> <li>c. Analyze the terrain to determine specific site employment ensuring line-of-site is maintained with target areas.</li> </ul>		
<ul> <li>* 2. Select specific collection site. The team leader selects primary, alternate, and supplementary sites by conducting ground reconnaissance of the specific location. The following factors should be considered in selecting primary, alternate, and supplementary sites: <ul> <li>a. Means of insertion whether air, water, vehicle, or foot to collection site (34-5-0816/34-5-0817);</li> <li>b. Maximum coverage of the target area. (line-of-site to the target area);</li> <li>c. Access to routes for lateral, forward, and rearward movement;</li> <li>d. Lines of communication (for wire or radio) to the supported unit;</li> <li>e. Availability of cover and concealment;</li> <li>f. Coordination with adjacent units;</li> <li>g. Inform the analysis and control team of final site selection.</li> </ul> </li> </ul>		
<ul> <li>3. Establish security.</li> <li>a. Assign fighting positions to protect the site against threat.</li> <li>b. Perform security checks in and around the site.</li> <li>c. Position equipment to take advantage of natural concealment and cover.</li> <li>d. Camouflage equipment to prevent detection by enemy.</li> <li>e. Enforce light, noise, and litter discipline.</li> </ul>		
<ul> <li>4. Establish line of sight with the supported unit.</li> <li>a. Communicate with supported unit.</li> <li>b. Notify friendly forces of team's presence.</li> <li>c. Identify logistical and defense requirements.</li> </ul>		
5. Set up system.		
6. Perform operator and crew equipment adjustments.		
<ol><li>Notify the platoon operations center and/or analysis and control team when team is operational.</li></ol>		

TASK STEPS AND PERFORMANCE MEASURES	GO	NO-GO
9. Continue to improve field fortifications and camouflage as time allows.		

TASK PERFORMANCE / EVALUATION SUMMARY BLOCK							
ITERATION	1	2	3	4	5	М	TOTAL
TOTAL TASK STEPS EVALUATED							
TOTAL TASK STEPS "GO"							
TRAINING STATUS "GO"/"NO-GO"							

# SUPPORTING INDIVIDUAL TASKS

Task Number	Task Title	References
052-191-1361(SL1)	CAMOUFLAGE YOURSELF AND YOUR INDIVIDUAL EQUIPMENT	STP 21-1-SMCT
052-191-1362(SL1)	CAMOUFLAGE EQUIPMENT	STP 21-1-SMCT
071-326-0513(SL1)	Select Temporary Fighting Positions	STP 21-1-SMCT
071-326-0608(SL2)	Use Visual Signaling Techniques	STP 21-24-SMCT
071-326-5502(SL2)	Issue a Fragmentary Order	STP 21-24-SMCT
071-326-5503(SL2)	Issue a Warning Order	STP 21-24-SMCT
071-326-5703(SL1)	Construct Individual Fighting Positions	STP 21-1-SMCT
071-326-5705(SL2)	Establish an Observation Post	STP 21-24-SMCT
071-326-5775(SL4)	Coordinate with an Adjacent Platoon	STP 21-24-SMCT
071-326-5805(SL3)	Conduct a Route Reconnaissance Mission	STP 21-24-SMCT
071-329-1006(SL1)	Navigate from One Point on the Ground to Another Point While Dismounted	STP 21-1-SMCT
071-329-1019(SL2)	Use a Map Overlay	STP 21-24-SMCT
071-329-1030(SL1)	Navigate from One Point on the Ground to Another Point While Mounted	STP 21-1-SMCT
071-331-0815(SL1)	Practice Noise, Light, and Litter Discipline	STP 21-1-SMCT
071-331-1004(SL1)	Perform Duty as a Guard	STP 21-1-SMCT
071-332-5000(SL3)	Prepare an Operation Overlay	STP 21-24-SMCT
071-332-5021(SL3)	Prepare a Situation Map	STP 21-24-SMCT
071-410-0012(SL3)	Conduct Occupation of an Assembly Area	STP 21-24-SMCT
071-430-0002(SL2)	Conduct a Defense by a Squad	STP 21-24-SMCT
071-430-0006(SL4)	Conduct a Defense by a Platoon	STP 21-24-SMCT
071-720-0015(SL3)	Conduct an Area Reconnaissance by a Platoon	STP 21-24-SMCT
091-CLT-4029(SL2)	Supervise Preventive Maintenance Checks and Services (PMCS)	STP 21-24-SMCT
101-92Y-0006(SL2)	Inspect equipment for accountability, cleanliness, and serviceability	STP 21-24-SMCT
113-571-1023(SL1)	Prepare a Written Message in USMTF Format	STP 21-1-SMCT
113-600-2001(SL1)	Communicate Via a Tactical Telephone	STP 21-1-SMCT
113-637-2001(SL1)	Communicate via a Tactical Radio	STP 21-1-SMCT
191-376-4114(SL1)	Control Entry to and Exit From a Restricted Area	STP 21-1-SMCT
301-371-1000(SL1)	REPORT INTELLIGENCE INFORMATION	STP 21-1-SMCT
301-371-1050(SL1)	IMPLEMENT OPERATIONS SECURITY (OPSEC) MEASURES	STP 21-1-SMCT

## SUPPORTING INDIVIDUAL TASKS

Task Number	Task Title	References
301-371-1052(SL1)	PROTECT CLASSIFIED INFORMATION AND MATERIAL	STP 21-1-SMCT
301-371-1150(SL3)	IDENTIFY INTELLIGENCE AND ELECTRONIC WARFARE (IEW) ASSETS	STP 21-24-SMCT
805C-PAD-1001(SL4	Prepare a Standing Operating Procedure (SOP)	STP 21-24-SMCT
805C-PAD-2060(SL2	Report Casualties	STP 21-24-SMCT
805C-PAD-2461(SL2	Maintain Accountability of Personnel (Status Report)	STP 21-24-SMCT
805C-PAD-2472(SL2	Prepare a Duty Roster	STP 21-24-SMCT
805C-PAD-3591(SL3	Protect Classified Information and Materials	STP 21-24-SMCT
805C-PAD-3594(SL3	Store Classified Information and Materials	STP 21-24-SMCT

# SUPPORTING COLLECTIVE TASKS

Task Number	Task Title	References
34-5-0800	Establish an Electronic Support (ES) or Electronic Attack (EA) Site	ARTEP 34-113-12-MTP
		ARTEP 34-114-30-MTP ARTEP 34-144-30-MTP
		ARTEP 34-353-30-MTP
		ARTEP 34-355-MTP ARTEP 34-358-30-MTP
		ARTEP 34-388-30-MTP
		ARTEP 34-398-30-MTP ARTEP 34-398-31-MTP
34-5-0803	Conduct Voice Communications Intercept or Radio Direction Finding (RDF) Using the AN/PRD-12	ARTEP 34-113-12-MTP
		ARTEP 34-114-30-MTP
		ARTEP 34-144-30-MTP ARTEP 34-353-30-MTP
		ARTEP 34-355-MTP
		ARTEP 34-358-30-MTP
		ARTEP 34-388-30-MTP ARTEP 34-398-30-MTP
04 5 0004		ARTEP 34-398-31-MTP
34-5-0804	Conduct Voice Communications Intercept or Radio Direction Finding (RDF) Using the Prophet (AN/PRD-13(V)2)	ARTEP 34-117-30-MTP
		ARTEP 34-117-31-MTP
		ARTEP 34-144-30-MTP ARTEP 34-355-MTP
34-5-0816	Conduct Low-Level Voice Intercept Team Water Insertion Operations	ARTEP 34-355-MTP
		ARTEP 34-358-30-MTP ARTEP 34-398-30-MTP
		ARTEP 34-398-30-MTP ARTEP 34-398-31-MTP
34-5-0817	Conduct Low-Level Voice Intercept Team Air Insertion Operations	ARTEP 34-355-MTP
		ARTEP 34-358-30-MTP ARTEP 34-398-30-MTP
		ARTEP 34-398-31-MTP

#### **OPFOR TASKS AND STANDARDS**

**TASK:** Disrupt Enemy Movement and Operations Using Tactical Nuclear Weapons (34-OPFOR-1002)

**CONDITION:** Orders have been received to use tactical nuclear weapons in the enemy's rear. Key locations have been identified.

**STANDARD:** Tactical nuclear missiles were delivered on target. Movement of equipment and supplies was disrupted or delayed to forward areas. Enemy equipment and supplies were destroyed. A high rate of nuclear casualties was inflicted among enemy troops.

TASK: Conduct Air Attacks (34-OPFOR-1006)

**CONDITION:** OPFOR elements in the rear area have forwarded the coordinates of enemy facilities/elements. OPFOR aircraft have been dispatched to attack enemy installations or convoys.

**STANDARD:** Support sites, command and control facilities, and/or convoys were located. Attack runs on designated targets were conducted. Enemy equipment, supplies, and vehicles were destroyed and enemy personnel were killed.

TASK: Gather Intelligence (34-OPFOR-1008)

**CONDITION:** OPFOR elements, operating in the rear area, are planning attacks on enemy bases. Information is needed before plans are finalized.

**STANDARD:** All Priority Intelligence Requests and other intelligence requirements were identified. Passed through any outpost, defensive wire, or warning device undetected. Moved to an observation point that offered cover and concealment and was close enough to gather required information. Gathered data which answered intelligence requirements. Withdrew from area undetected. All information of value was reported to OPFOR headquarters.

TASK: Attack (34-OPFOR-1010)

**CONDITION:** Enemy rear area support base has been located. PIR's and other intelligence requirements have been obtained by OPFOR patrols. Element has automatic and anti-armor weapons, and light mortars. Element is approximately the size of two platoons.

**STANDARD:** An attack plan was developed. An attack was initiated using a scheme of maneuver that exploited enemy flanks, gaps, and weaknesses. Covered and concealed routes were used to approach enemy areas. Employed indirect fire to support attack. Penetrated enemy defenses. Destroyed equipment and supplies, inflicted casualties, isolated the support base, and blocked reinforcements. The enemy unit was forced to displace.

TASK: Conduct Hasty Ambush (34-OPFOR-1003)

**CONDITION:** OPFOR element is moving in a concealed area when an enemy element is reported moving along an adjacent route.

**STANDARD:** The ambush site was prepared before the arrival of enemy element. The enemy force was surprised and casualties were inflicted within the designated kill zone. Delayed enemy march element from reaching its specified destination. Withdrew, on order, within two minutes of ambush initiation. Reported results of mission to headquarters.

TASK: Conduct Raid (34-OPFOR-1009)

**CONDITION:** OPFOR element has occupied an objective rally point and has orders to conduct a raid on a rear area base.

**STANDARD:** Enemy forces were surprised. Assaulted enemy support base and accomplished assigned tasks. Specified equipment and supplies were destroyed. Decisive engagement was avoided. All personnel were withdrawn from the area within the prescribed time. The collected intelligence data satisfied the Priority Intelligence Requirements.

TASK: Maintain Contact (34-OPFOR-1011)

**CONDITION:** OPFOR element is tactically engaged with enemy base defense forces. Enemy forces are withdrawing under pressure.

**STANDARD:** The enemy forces were engaged decisively. As the enemy withdrew, the unit or force advanced maintaining contact.

TASK: Conduct Deliberate Ambush (34-OPFOR-1004)

**CONDITION:** OPFOR element is operating along an enemy major supply route. Intelligence has reported an enemy convoy approaching the element. Headquarters has ordered complete destruction of the march element. The march element is approximately fifteen minutes from the ambush point. OPFOR element possesses automatic weapons, anti-armor weapons, and command detonated mines.

**STANDARD:** Prepared ambush site before arrival of enemy convoy. Surprised enemy forces. Forced enemy march element to halt in kill zone. Killed, wounded, or captured enemy personnel and destroyed all vehicles and equipment. Consolidated and withdrew from the area on order. Results of the mission were reported to headquarters.

TASK: Conduct Electronic Warfare (34-OPFOR-1012)

**CONDITION:** OPFOR employs collection and direction finding assets (ground and air), to monitor and locate enemy forces.

**STANDARD:** The positions of enemy command, intelligence, and logistics units were located. The locations of the positions were forwarded to OPFOR headquarters. Jamming signals were used against enemy radio receivers. Enemy radio nets were monitored and all information of intelligence value was reported to OPFOR HQ.

**TASK:** Disrupt Enemy Movement and Operations Using Persistent and Non-Persistent Chemical Weapons (34-OPFOR-1001)

**CONDITION:** Conventional artillery weapons or aircraft are available to deliver chemical weapons. Routes and key bases in the rear area have been selected.

**STANDARD:** Chemical agents were delivered into targeted areas. The movement of enemy supplies and equipment to forward areas was delayed by disrupting command and control systems. Enemy movement was successfully channeled into predesignated ambush areas. Enemy supplies and equipment were contaminated. A high rate of casualties were inflicted on enemy forces.

## **ELEMENT:** THREE VOICE COLL TMS

**TASK:**Conduct Low-Level Voice Intercept Team Water Insertion Operations (34-5-0816)<br/>(FM 34-36)(FM 34-36)(FM 100-25)(FM 100-55)

ITERATION:	1	2	3	4	5	М	(Circle)
COMMANDER/LEADER ASSESSM	IENT:		Т	Ρ	U		(Circle)

**CONDITIONS:** Given an OPORD requiring insertion by water. Some iterations of this task should be performed in MOPP4.

**TASK STANDARDS:** The team moved to specified destination prior to requirements outlined in collection plan. The team moved all personnel and equipment without loss or damage. The site was secured following insertion.

TASK STEPS AND PERFORMANCE MEASURES	GO	NO-GO
<ul> <li>* 1. Team leader issues OPORD for waterborne insertion.</li> <li>a. Team members rehearse actions for a boat insertion.</li> <li>b. Team leader coordinates insertion.</li> <li>c. Assistant team leader draws equipment.</li> <li>d. Team members inspect equipment for serviceability and operational readiness.</li> </ul>		
* 2. Team leader designates movement formation.		
<ul> <li>* 3. Team leader selects method of navigation.</li> <li>a. Team leader pinpoints location within 200 meters.</li> <li>b. Team leader confirms landing site location.</li> </ul>		
* 4. Team leader ensures all team members comply with safety procedures in accordance with unit tactical standing operating procedures.		
<ul> <li>5. Team embarks at the correct drop site and time in accordance with OPORD.</li> <li>a. Team maintains light and noise discipline.</li> <li>b. Team maintains communications with higher headquarters.</li> <li>c. Assistant team leader accounts for all personnel and equipment.</li> </ul>		
<ul> <li>6. Team debarks at landing site within 200 meters and at designated time in accordance with OPORD.</li> <li>a. Team debarks in an orderly fashion.</li> <li>b. Team establishes security at drop site.</li> <li>c. Team clears the landing site within 15 minutes.</li> </ul>		
7. Team leader accounts for personnel and equipment.		
8. Team continues on with mission to establish collection site.		
9. Team leader maintains control throughout movement.		

TASK PERFORMANCE / EVALUATION SUMMARY BLOCK							
ITERATION	1	2	3	4	5	м	TOTAL
TOTAL TASK STEPS EVALUATED							
TOTAL TASK STEPS "GO"							
TRAINING STATUS "GO"/"NO-GO"							

#### SUPPORTING INDIVIDUAL TASKS

Task Number	Task Title	References
071-326-0513(SL1)	Select Temporary Fighting Positions	STP 21-1-SMCT
071-326-5703(SL1)	Construct Individual Fighting Positions	STP 21-1-SMCT
071-329-1006(SL1)	Navigate from One Point on the Ground to Another Point While Dismounted	STP 21-1-SMCT
071-331-0815(SL1)	Practice Noise, Light, and Litter Discipline	STP 21-1-SMCT
091-CLT-4029(SL2)	Supervise Preventive Maintenance Checks and Services (PMCS)	STP 21-24-SMCT
101-92Y-0006(SL2)	Inspect equipment for accountability, cleanliness, and serviceability	STP 21-24-SMCT
301-371-1050(SL1)	IMPLEMENT OPERATIONS SECURITY (OPSEC) MEASURES	STP 21-1-SMCT
805C-PAD-2461(SL2	Maintain Accountability of Personnel (Status Report)	STP 21-24-SMCT
850-001-3001(SL3)	Control Mission Safety Hazard	STP 21-24-SMCT

### SUPPORTING COLLECTIVE TASKS: NONE

#### **OPFOR TASKS AND STANDARDS**

TASK: Conduct Air Attacks (34-OPFOR-1006)

**CONDITION:** OPFOR elements in the rear area have forwarded the coordinates of enemy facilities/elements. OPFOR aircraft have been dispatched to attack enemy installations or convoys.

**STANDARD:** Support sites, command and control facilities, and/or convoys were located. Attack runs on designated targets were conducted. Enemy equipment, supplies, and vehicles were destroyed and enemy personnel were killed.

**TASK:** Disrupt Enemy Movement and Operations Using Tactical Nuclear Weapons (34-OPFOR-1002)

**CONDITION:** Orders have been received to use tactical nuclear weapons in the enemy's rear. Key locations have been identified.

**STANDARD:** Tactical nuclear missiles were delivered on target. Movement of equipment and supplies was disrupted or delayed to forward areas. Enemy equipment and supplies were destroyed. A high rate of nuclear casualties was inflicted among enemy troops.

TASK: Conduct Sniper Operations (34-OPFOR-1005)

**CONDITION:** OPFOR element has received a sniper mission from headquarters. Snipers are assigned missions in the enemy rear area along major supply routes and near support sites.

**STANDARD:** Infiltrated enemy area of operations and set up a well-concealed location. Vehicle drivers or personnel on foot were engaged with short bursts of semiautomatic fire. Selected targets were killed or wounded. Prevented position from being discovered and evacuated the area without being detected. Results of the operation were reported to OPFOR headquarters.

TASK: Conduct Hasty Ambush (34-OPFOR-1003)

**CONDITION:** OPFOR element is moving in a concealed area when an enemy element is reported moving along an adjacent route.

**STANDARD:** The ambush site was prepared before the arrival of enemy element. The enemy force was surprised and casualties were inflicted within the designated kill zone. Delayed enemy march element from reaching its specified destination. Withdrew, on order, within two minutes of ambush initiation. Reported results of mission to headquarters.

TASK: Conduct Raid (34-OPFOR-1009)

**CONDITION:** OPFOR element has occupied an objective rally point and has orders to conduct a raid on a rear area base.

**STANDARD:** Enemy forces were surprised. Assaulted enemy support base and accomplished assigned tasks. Specified equipment and supplies were destroyed. Decisive engagement was avoided. All personnel were withdrawn from the area within the prescribed time. The collected intelligence data satisfied the Priority Intelligence Requirements.

TASK: Conduct Deliberate Ambush (34-OPFOR-1004)

**CONDITION:** OPFOR element is operating along an enemy major supply route. Intelligence has reported an enemy convoy approaching the element. Headquarters has ordered complete destruction of the march element. The march element is approximately fifteen minutes from the ambush point. OPFOR element possesses automatic weapons, anti-armor weapons, and command detonated mines.

**STANDARD:** Prepared ambush site before arrival of enemy convoy. Surprised enemy forces. Forced enemy march element to halt in kill zone. Killed, wounded, or captured enemy personnel and destroyed all vehicles and equipment. Consolidated and withdrew from the area on order. Results of the mission were reported to headquarters.

## **ELEMENT:** THREE VOICE COLL TMS

**TASK:** Conduct Low-Level Voice Intercept Team Air Insertion Operations (34-5-0817)(FM 34-36)(FM 100-25)(FM 100-55)

ITERATION:	1	2	3	4	5	М	(Circle)
COMMANDER/LEADER ASSESSM	ENT:		Т	Ρ	U		(Circle)

**CONDITIONS:** Given an OPORD to establish a low level voice intercept collection site after an air insertion. Some iterations of this task should be performed in MOPP4.

**TASK STANDARDS:** All time requirements outlined in the OPORD were met and all safety standards were adhered to. The team arrived at the collection site with 100 percent accountability of personnel and equipment. The collection site was secured, established, and operational within 30 minutes.

TASK STEPS AND PERFORMANCE MEASURES	GO	NO-GO
<ol> <li>Team prepares for airborne insertion.         <ul> <li>a. Team leader conducts mission planning.</li> <li>b. Team leader coordinates mission with aviation assets.</li> <li>c. Team receives commander's briefing.</li> <li>d. Team performs rehearsals on air insertion operations.</li> <li>e. Team prepares equipment in accordance with mission load plan and unit tactical standing operating procedures.</li> <li>f. Team leader inspects personnel and equipment before departure.</li> </ul> </li> </ol>		
<ul> <li>2. Team performs airborne movement.</li> <li>a. Station time is made.</li> <li>b. Team leader remains oriented in the aircraft and keeps team members notified of their location.</li> <li>c. Team members adhere to crew chiefs command and signals.</li> </ul>		
<ul> <li>3. Team members assemble after air insertion.</li> <li>a. Site security is established, and the team is not surprised during assembly.</li> <li>b. All personnel and equipment are accounted for within 15 minutes.</li> <li>c. Team leader checks and determines location within 10 meters.</li> </ul>		
<ul> <li>4. Team establishes low level voice intercept collection site in preparation for operations.</li> <li>a. Completes inventory of electronic warfare equipment.</li> <li>b. Sets up equipment.</li> </ul>		

TASK PERFORMANCE / EVALUATION SUMMARY BLOCK							
ITERATION	1	2	3	4	5	м	TOTAL
TOTAL TASK STEPS EVALUATED							
TOTAL TASK STEPS "GO"							
TRAINING STATUS "GO"/"NO-GO"							

"\*" indicates a leader task step.

#### SUPPORTING INDIVIDUAL TASKS

Task Number	Task Title	References
071-326-0513(SL1)	Select Temporary Fighting Positions	STP 21-1-SMCT
071-326-5703(SL1)	Construct Individual Fighting Positions	STP 21-1-SMCT
071-326-5704(SL2)	Supervise Construction of a Fighting Position	STP 21-24-SMCT
071-331-0815(SL1)	Practice Noise, Light, and Litter Discipline	STP 21-1-SMCT
091-CLT-4029(SL2)	Supervise Preventive Maintenance Checks and Services (PMCS)	STP 21-24-SMCT
101-92Y-0006(SL2)	Inspect equipment for accountability, cleanliness, and serviceability	STP 21-24-SMCT
301-371-1050(SL1)	IMPLEMENT OPERATIONS SECURITY (OPSEC) MEASURES	STP 21-1-SMCT
850-001-3001(SL3)	Control Mission Safety Hazard	STP 21-24-SMCT

#### SUPPORTING COLLECTIVE TASKS: NONE

#### **OPFOR TASKS AND STANDARDS**

TASK: Conduct Air Attacks (34-OPFOR-1006)

**CONDITION:** OPFOR elements in the rear area have forwarded the coordinates of enemy facilities/elements. OPFOR aircraft have been dispatched to attack enemy installations or convoys.

**STANDARD:** Support sites, command and control facilities, and/or convoys were located. Attack runs on designated targets were conducted. Enemy equipment, supplies, and vehicles were destroyed and enemy personnel were killed.

**TASK:** Disrupt Enemy Movement and Operations Using Tactical Nuclear Weapons (34-OPFOR-1002)

**CONDITION:** Orders have been received to use tactical nuclear weapons in the enemy's rear. Key locations have been identified.

**STANDARD:** Tactical nuclear missiles were delivered on target. Movement of equipment and supplies was disrupted or delayed to forward areas. Enemy equipment and supplies were destroyed. A high rate of nuclear casualties was inflicted among enemy troops.

TASK: Conduct Sniper Operations (34-OPFOR-1005)

**CONDITION:** OPFOR element has received a sniper mission from headquarters. Snipers are assigned missions in the enemy rear area along major supply routes and near support sites.

**STANDARD:** Infiltrated enemy area of operations and set up a well-concealed location. Vehicle drivers or personnel on foot were engaged with short bursts of semiautomatic fire. Selected targets were killed or wounded. Prevented position from being discovered and evacuated the area without being detected. Results of the operation were reported to OPFOR headquarters.

TASK: Conduct Hasty Ambush (34-OPFOR-1003)

**CONDITION:** OPFOR element is moving in a concealed area when an enemy element is reported moving along an adjacent route.

**STANDARD:** The ambush site was prepared before the arrival of enemy element. The enemy force was surprised and casualties were inflicted within the designated kill zone. Delayed enemy march element from reaching its specified destination. Withdrew, on order, within two minutes of ambush initiation. Reported results of mission to headquarters.

TASK: Conduct Raid (34-OPFOR-1009)

**CONDITION:** OPFOR element has occupied an objective rally point and has orders to conduct a raid on a rear area base.

**STANDARD:** Enemy forces were surprised. Assaulted enemy support base and accomplished assigned tasks. Specified equipment and supplies were destroyed. Decisive engagement was avoided. All personnel were withdrawn from the area within the prescribed time. The collected intelligence data satisfied the Priority Intelligence Requirements.

TASK: Conduct Deliberate Ambush (34-OPFOR-1004)

**CONDITION:** OPFOR element is operating along an enemy major supply route. Intelligence has reported an enemy convoy approaching the element. Headquarters has ordered complete destruction of the march element. The march element is approximately fifteen minutes from the ambush point. OPFOR element possesses automatic weapons, anti-armor weapons, and command detonated mines.

**STANDARD:** Prepared ambush site before arrival of enemy convoy. Surprised enemy forces. Forced enemy march element to halt in kill zone. Killed, wounded, or captured enemy personnel and destroyed all vehicles and equipment. Consolidated and withdrew from the area on order. Results of the mission were reported to headquarters.

**TASK:** Disrupt Enemy Movement and Operations Using Persistent and Non-Persistent Chemical Weapons (34-OPFOR-1001)

**CONDITION:** Conventional artillery weapons or aircraft are available to deliver chemical weapons. Routes and key bases in the rear area have been selected.

**STANDARD:** Chemical agents were delivered into targeted areas. The movement of enemy supplies and equipment to forward areas was delayed by disrupting command and control systems. Enemy movement was successfully channeled into predesignated ambush areas. Enemy supplies and equipment were contaminated. A high rate of casualties were inflicted on enemy forces.

ELEMENTS: COMPANY COMPANY HEADQUARTERS THREE C&J PLT HQ AIR RECON PLATOON HQ EW PLATOON HQ

**TASK:** Perform Deployment Alert Activities (63-2-8001.34-0001)<br/>(FM 100-17)(HANDBOOK REF 97-1)

ITERATION:	1	2	3	4	5	М	(Circle)
COMMANDER/LEADER ASSESSM	IENT:		Т	Р	U		(Circle)

**CONDITIONS:** The unit is at a normal state of deployment readiness and receives a warning order to prepare for overseas deployment. The charge of quarters or first sergeant has notified the commander of the warning order. The unit movement plan, recall plan, security plan, unit and higher headquarters access rosters, and current maps are available. The unit has a unit movement officer and alternate, main body personnel, advance party personnel, seaport of embarkation team, equipment reception team, packing and crating team, weighing and marking team, rail loading team, and supercargoes have been designated by the commander. The unit is deploying as part of a higher headquarters deployment. Alert notification activities are performed day or night under all environmental conditions. Some iterations of this task should be performed in MOPP4.

**TASK STANDARDS:** Unit personnel were recalled in accordance with the recall plan and were present or accounted for. Briefings were conducted for unit personnel and deployment teams in accordance with the movement plan. Security was established in accordance with the security plan.

TASK STEPS AND PERFORMANCE MEASURES	GO	NO-GO
<ul> <li>* 1. Commander supervises deployment alert notification activities.</li> <li>a. Directs the charge of quarters or first sergeant to implement the recall plan.</li> <li>b. Coordinates with higher headquarters commander for guidance concerning deployment requirements.</li> <li>c. Briefs company leaders on deployment and mission requirements.</li> <li>d. Directs unit movement officer to update movement plan, deployment standing operating procedures, and marshaling plans.</li> <li>e. Assigns additional and/or replacement personnel to deployment teams.</li> <li>f. Monitors security of unit area for compliance with security plan.</li> <li>g. Monitors recall of unit personnel to ensure recall time standards are met and personnel accountability is accomplished.</li> <li>h. Submits reports to higher headquarters in accordance with recall plan, security plan, movement plan, and deployment operations order.</li> <li>i. Briefs higher headquarters commander and staff on status of deployment alert activities.</li> </ul>		
<ol> <li>Unit headquarters performs recall personnel accountability functions.         <ul> <li>a. Initiates recall procedures.</li> <li>b. Sets up central check-in.</li> <li>c. Checks personnel as they arrive, to ensure only personnel listed on access rosters enter the unit area.</li> <li>d. Annotates recall roster to indicate personnel are present for duty as they arrive.</li> <li>e. Computes percent present-for-duty.</li> <li>f. Briefs commander on present-for-duty status as recall progresses.</li> </ul> </li> </ol>		

TASK STEPS AND PERFORMANCE MEASURES	GO	NO-GO
<ul> <li>g. Terminates control check-in point when 100 percent of unit is present or accounted for.</li> </ul>		
<ul> <li>* 3. Unit movement officer assembles deployment teams.</li> <li>a. Identifies unit deployment team requirements by reviewing movement plan.</li> <li>b. Confirms personnel are available for designated deployment teams.</li> <li>c. Requests commander assign additional and/or replacement deployment team members, if required.</li> <li>d. Briefs deployment teams on their duties and responsibilities.</li> <li>e. Briefs commander on status of deployment teams.</li> </ul>		
<ul> <li>* 4. Supervise unit elements alert activities.</li> <li>a. Monitor arrival of unit element personnel to ensure all personnel are accounted for.</li> <li>b. Supervise establishment of security of assigned area.</li> <li>c. Brief personnel on deployment.</li> </ul>		
<ul> <li>* 5. Section chiefs and/or team leaders supervise alert activities.</li> <li>a. Inspect personnel as they arrive to ensure all have required clothing and personal gear.</li> <li>b. Inspect alert bags to ensure all personal gear is present and serviceable.</li> <li>c. Assign personnel to security posts.</li> <li>d. Brief unit element leaders on alert status.</li> </ul>		
<ul> <li>6. Perform recall activities.</li> <li>a. Relay alert notification.</li> <li>b. Report to duty unit headquarters in accordance with recall plan.</li> <li>c. Repair or replace personal gear, as required.</li> <li>d. Perform security functions.</li> <li>e. Provide dependents with information on deployment.</li> </ul>		

TASK PERFORMANCE / EVALUATION SUMMARY BLOCK							
ITERATION	1	2	3	4	5	м	TOTAL
TOTAL TASK STEPS EVALUATED							
TOTAL TASK STEPS "GO"							
TRAINING STATUS "GO"/"NO-GO"							

# SUPPORTING INDIVIDUAL TASKS

Task Number	Task Title	References
071-331-1004(SL1)	Perform Duty as a Guard	STP 21-1-SMCT
101-92Y-0006(SL2)	Inspect equipment for accountability, cleanliness, and serviceability	STP 21-24-SMCT
301-371-1050(SL1)	IMPLEMENT OPERATIONS SECURITY (OPSEC) MEASURES	STP 21-1-SMCT
805C-PAD-1245(SL4	Support Unit And Family Readiness Through The Army Family Team Building (AFTB) Program	STP 21-24-SMCT
805C-PAD-2461(SL2	Maintain Accountability of Personnel (Status Report)	STP 21-24-SMCT

## SUPPORTING INDIVIDUAL TASKS

Task Number	Task Title	References
805C-PAD-4357(SL4	Manage Subordinate Soldier's Deployment	STP 21-24-SMCT
	Requirements	
850-001-2000(SL2)	Employ Accident Prevention Measures and	STP 21-24-SMCT
	Risk Mgt Process	
850-001-3001(SL3)	Control Mission Safety Hazard	STP 21-24-SMCT
850-001-4001(SL4)	Integrate Risk Mgt Into Platoon	STP 21-24-SMCT

#### SUPPORTING COLLECTIVE TASKS: NONE

## OPFOR TASKS AND STANDARDS: NONE

ELEMENTS: COMPANY COMPANY HEADQUARTERS THREE C&J PLT HQ EW PLT HQ AIR RECON PLATOON HQ EW PLATOON HQ

# **TASK:** Perform Personnel and Administrative Predeployment Activities (63-2-8002.34-0001) (FM 100-17)

ITERATION:	1	2	3	4	5	М	(Circle)
COMMANDER/LEADER ASSESSM	IENT:		Т	Р	U		(Circle)

**CONDITIONS:** The unit has activated the recall plan. Unit personnel are accounted for and are prepared for predeployment processing. S1 has provided a soldier readiness-processing schedule to the commander. The unit has coordinated with the S1 for assistance. Transportation is available to move the unit. The deployment standing operating procedures, movement plan, family assistance plan, and higher headquarters deployment operations order are available. The unit is deploying as part of a higher headquarters deployment. Soldier readiness processing activities are performed day or night under all environmental conditions. Some iterations of this task should be performed in MOPP4.

**TASK STANDARDS:** Predeployment personnel and administrative activities were accomplished in accordance with the movement plan, deployment operations order, S1 soldier readiness processing schedule, and commander's guidance.

TASK STEPS AND PERFORMANCE MEASURES	GO	NO-GO
<ul> <li>* 1. Direct personnel and administrative Preparation for Overseas Movement (POM) activities.</li> <li>a. Provide POM processing schedule to the unit movement officer/NCO.</li> <li>b. Direct the XO/1SG to publish a company POM processing schedule based on the S1 POM processing schedule.</li> <li>c. Forward list of nondeployable personnel to the higher headquarters staff element.</li> </ul>		
<ul> <li>d. Direct personnel to complete POM processing activities.</li> <li>e. Direct personnel to secure privately owned vehicles and personal property.</li> <li>f. Direct XO to prepare briefing for dependents.</li> <li>g. Direct XO to update family assistance plan.</li> <li>h. Request higher headquarters staff personnel appoint Class A pay agents during deployment.</li> <li>i. Coordinate with higher headquarters staff element to close out unit fund account.</li> <li>j. Brief battalion commander on status of POM activities.</li> </ul>		
<ol> <li>Company headquarters processes POM records.         <ul> <li>a. Delivers unit POM records to POM processing site.</li> <li>b. Verifies all deploying personnel have processed.</li> <li>c. Returns POM records to company headquarters.</li> <li>d. Delivers POM records to battalion rear detachment prior to departure.</li> </ul> </li> </ol>		
<ol> <li>Company headquarters performs personnel replacement functions.</li> <li>a. Identifies nondeployable personnel by reviewing monthly unit status report, first sergeant daily report, and POM processing results.</li> </ol>		

TASK STEPS AND PERFORMANCE MEASURES	GO	NO-GO
<ul> <li>b. Coordinates with higher headquarters staff element for replacement personnel.</li> <li>c. Recommends assignment of replacement personnel to commander.</li> <li>d. Assigns replacement personnel in accordance with commander's instructions.</li> <li>e. Updates the family assistance plan.</li> </ul>		
<ul> <li>4. Company headquarters monitors company POM activities. <ul> <li>a. Publishes company POM processing schedule based on movement plan, S1 POM processing schedule, and commander's guidance.</li> <li>b. Distributes company POM processing schedule to platoons and sections.</li> <li>c. Monitors POM processing to ensure activities are completed.</li> <li>d. Coordinates with higher headquarters staff element for additional POM processing.</li> <li>e. Briefs commander on POM processing status.</li> </ul> </li> </ul>		
<ul> <li>* 5. Supervise personnel and administrative POM activities.</li> <li>a. Designate personnel to assist contact teams in POM processing activities.</li> <li>b. Direct personnel to complete POM processing.</li> <li>c. Coordinate with the unit movement officer/NCO, if necessary, for additional POM processing.</li> <li>d. Coordinate personnel replacement with company headquarters.</li> <li>e. Monitor securing of privately owned vehicles and personal property for compliance with movement plan and commander's instructions.</li> <li>f. Brief personnel on family assistance plan.</li> <li>g. Brief commander on results of POM processing.</li> </ul>		
<ul> <li>6. Perform POM activities.</li> <li>a. Perform POM contact team functions.</li> <li>b. Complete POM processing activities.</li> <li>c. Secure privately owned vehicles and personal property in accordance with movement plan and commander's instructions.</li> </ul>		

TASK PERFORMANCE / EVALUATION SUMMARY BLOCK							
ITERATION	1	2	3	4	5	М	TOTAL
TOTAL TASK STEPS EVALUATED							
TOTAL TASK STEPS "GO"							
TRAINING STATUS "GO"/"NO-GO"							

# SUPPORTING INDIVIDUAL TASKS

Task Number	Task Title	References
805C-PAD-1245(SL4	Support Unit And Family Readiness Through The Army Family Team Building (AFTB)	STP 21-24-SMCT
	Program	
805C-PAD-4357(SL4	Manage Subordinate Soldier's Deployment	STP 21-24-SMCT
	Requirements	
850-001-2000(SL2)	Employ Accident Prevention Measures and	STP 21-24-SMCT
	Risk Mgt Process	
850-001-3001(SL3)	Control Mission Safety Hazard	STP 21-24-SMCT
850-001-4001(SL4)	Integrate Risk Mgt Into Platoon	STP 21-24-SMCT

SUPPORTING COLLECTIVE TASKS: NONE

OPFOR TASKS AND STANDARDS: NONE

ELEMENTS: COMPANY COMPANY HEADQUARTERS THREE C&J PLT HQ EW PLT HQ AIR RECON PLATOON HQ EW PLATOON HQ

# TASK: Perform Predeployment Training Activities (63-2-8003.34-0001) (FM 100-17) (FM 100-17)

ITERATION:	1	2	3	4	5	Μ	(Circle)
COMMANDER/LEADER ASSESSMENT:			Т	Р	U		(Circle)

**CONDITIONS:** The unit is preparing for deployment to an overseas site. Sufficient time exists for the unit to conduct predeployment training. The commander has designated a training officer and noncommissioned officer. The unit deployment standing operating procedures, movement plan, higher headquarters deployment operations order, and training records are available. The unit is deploying as part of a higher headquarters deployment. Predeployment training is performed day or night under all environmental conditions. Some iterations of this task should be performed in MOPP4.

**TASK STANDARDS:** Predeployment training was accomplished in accordance with the training schedule and commander's guidance.

TASK STEPS AND PERFORMANCE MEASURES	GO	NO-GO
<ul> <li>* 1. Commander directs predeployment training activities.</li> <li>a. Identifies training requirements through coordination with unit leaders and review of the movement plan and training records.</li> <li>b. Identifies special training requirements by reviewing deployment operations order and coordinating with the higher headquarters staff personnel.</li> <li>c. Directs training officer to develop a unit training schedule to correct training deficiencies.</li> <li>d. Designates personnel to receive training in accordance with higher headquarters staff personnel's instructions.</li> <li>e. Briefs higher headquarters commander on status of predeployment training.</li> </ul>		
<ul> <li>* 2. Training officer/noncommissioned officer supervise predeployment training activities.</li> <li>a. Develop training schedule based on movement plan, deployment operations order, specialized training requirements identified by higher headquarters, and commander's guidance.</li> <li>b. Coordinate training support with the higher headquarters staff personnel.</li> <li>c. Provide training schedule to S2/S3 and unit leaders.</li> <li>d. Monitor training to ensure appropriate training is provided to personnel.</li> <li>e. Brief commander on status of predeployment training.</li> </ul>		
<ul> <li>* 3. Unit leaders perform predeployment training activities.         <ul> <li>a. Coordinate with unit movement officer for required training support.</li> <li>b. Conduct training in accordance with training schedule.</li> <li>c. Annotate training results on individual and team training records.</li> </ul> </li> </ul>		

TASK PERFORMANCE / EVALUATION SUMMARY BLOCK							
ITERATION	1	2	3	4	5	м	TOTAL
TOTAL TASK STEPS EVALUATED							
TOTAL TASK STEPS "GO"							
TRAINING STATUS "GO"/"NO-GO"							

### SUPPORTING INDIVIDUAL TASKS

Task Number	Task Title	References
850-001-2000(SL2)	Employ Accident Prevention Measures and	STP 21-24-SMCT
	Risk Mgt Process	
850-001-3001(SL3)	Control Mission Safety Hazard	STP 21-24-SMCT
850-001-4001(SL4)	Integrate Risk Mgt Into Platoon	STP 21-24-SMCT

# SUPPORTING COLLECTIVE TASKS: NONE

#### OPFOR TASKS AND STANDARDS: NONE

#### ELEMENTS: COMPANY COMPANY HEADQUARTERS

**TASK:** Perform Predeployment Supply Activities (63-2-8004.34-0001) (<u>FM 100-17</u>)

ITERATION:	1	2	3	4	5	Μ	(Circle)
COMMANDER/LEADER ASSESSI	MENT:		т	Р	U		(Circle)

**CONDITIONS:** The unit is preparing for deployment to an overseas site. Basic loads of ammunition, rations, equipment identified to accompany troops, and repair parts are available. The unit movement plan, tactical standing operating procedures, and higher headquarters deployment operations order are available. The unit is deploying as part of a higher headquarters deployment. Predeployment supply activities are performed day or night under all environmental conditions. Some iterations of this task should be performed in MOPP4.

**TASK STANDARDS:** Predeployment supply activities were accomplished in accordance with the movement plan, tactical standing operating procedures, and commander's guidance.

TASK STEPS AND PERFORMANCE MEASURES	GO	NO-GO
<ul> <li>* 1. Commander directs predeployment supply activities.</li> <li>a. Identifies float and/or replacement equipment and additional supply requirements on the movement plan deployment supply list based on the deployment operations order; mission, enemy, troops, terrain-time available, and civilian consideration; and coordination with higher headquarters staff personnel.</li> <li>b. Coordinates with higher headquarters staff element for issue of additional supplies.</li> <li>c. Coordinates with higher headquarters staff element for issue of float and/or replacement equipment.</li> <li>d. Directs unit leaders to provide supply and equipment requests to supply sergeant.</li> <li>e. Directs supply sergeant to request required supplies and equipment.</li> <li>f. Briefs higher headquarters commander and higher headquarters staff personnel on supply status.</li> </ul>		
<ul> <li>2. Unit elements perform predeployment supply activities.</li> <li>a. Identify shortages of supplies and equipment by conducting inventories and inspections.</li> <li>b. Inventory soldier's personal belongings designated to remain in the unit area.</li> <li>c. Secure personal belongings remaining in the unit area.</li> <li>d. Submit requests for supplies and equipment to supply sergeant.</li> <li>e. Issue individual basic loads.</li> </ul>		
<ul> <li>3. Unit headquarters provides supply support.</li> <li>a. Submits requests to servicing supply support to speed up feasible arrival date on all mission essential equipment requisitions already in the system.</li> <li>b. Coordinates with the S4 for additional DoD activity address codes to be requested, as needed, for the rear detachment and deploying detachments.</li> <li>c. Submits changes of the "ship-to" address for the unit DoD activity address code to the servicing supply support activity, to ensure correct routing of requested supplies to the unit's deployment address.</li> </ul>		

TASK STEPS AND PERFORMANCE MEASURES	GO	NO-GO
d. Submits requests for issue of personal clothing and equipment to S4 in		
accordance with AR 700-84.		
e. Submits request for basic loads and required supplies and equipment to S4.		
<ul> <li>f. Submits request for eyeglasses, inserts, and hearing aids, if required, to the S4.</li> </ul>		
<ul> <li>g. Requests supplies to support movement operations (blocking, bracing, packing, crating, tie-down, dunnage, and pallet covers).</li> </ul>		
h. Draws basic loads in accordance with S4 instructions.		
i. Coordinates with S4 to resolve outstanding requisitions.		
j. Coordinates with commander or S4 for transportation and materials		
handling equipment support to pick-up, issue, and/or pack deployment supplies.		
<ol> <li>Inspects float and/or replacement equipment for serviceability.</li> </ol>		
I. Signs for float and/or replacement equipment.		
m. Issues supplies and equipment.		
n. Secures unissued supplies and equipment.		
o. Turns-in equipment, supplies, and hazardous material to appropriate facility.		
<ul> <li>Prepares hand receipt annex and/or transfer documentation for unit property being transferred.</li> </ul>		
q. Prepares backup of all automated supply systems prior to deployment.		
r. Briefs commander on deployment supply status.		

TASK PERFORMANCE / EVALUATION SUMMARY BLOCK							
ITERATION	1	2	3	4	5	М	TOTAL
TOTAL TASK STEPS EVALUATED							
TOTAL TASK STEPS "GO"							
TRAINING STATUS "GO"/"NO-GO"							

### SUPPORTING INDIVIDUAL TASKS

Task Number	Task Title	References
850-001-2000(SL2)	Employ Accident Prevention Measures and	STP 21-24-SMCT
	Risk Mgt Process	
850-001-3001(SL3)	Control Mission Safety Hazard	STP 21-24-SMCT
850-001-4001(SL4)	Integrate Risk Mgt Into Platoon	STP 21-24-SMCT

## SUPPORTING COLLECTIVE TASKS: NONE

**OPFOR TASKS AND STANDARDS: NONE** 

ELEMENTS: COMPANY COMPANY HEADQUARTERS THREE C&J PLT HQ EW PLT HQ AIR RECON PLATOON HQ EW PLATOON HQ

# **TASK:** Perform Predeployment Maintenance Activities (63-2-8005.34-0001) (FM 100-17)

ITERATION:	1	2	3	4	5	М	(Circle)
COMMANDER/LEADER ASSESSMENT:			Т	Р	U		(Circle)

**CONDITIONS:** The unit is preparing for deployment to an overseas site. Sufficient time exists for the unit to conduct predeployment maintenance activities. A motor officer has been designated by the commander. Required tools, equipment, and personnel are available. Maintenance support teams are available in the unit maintenance area. The movement plan, maintenance standing operating procedures, and higher headquarters deployment operations order are available. The unit is deploying as part of a higher headquarters deployment. Predeployment maintenance is performed day or night under all environmental conditions.

NOTE: Reserve Component specific tasks and performance measures are annotated (reserve component). Some iterations of this task should be performed in MOPP4.

**TASK STANDARDS:** Predeployment maintenance was accomplished in accordance with the maintenance standing operating procedures and commander's guidance.

TASK STEPS AND PERFORMANCE MEASURES	GO	NO-GO
<ul> <li>* 1. Commander directs predeployment maintenance activities.</li> <li>a. Monitors maintenance activities for compliance with the maintenance standing operating procedures and commander's guidance.</li> <li>b. Approves the use of controlled exchange when required repair parts are not available.</li> <li>c. Checks material condition status report for accuracy and completeness.</li> <li>d. Forwards material condition status report to the S4.</li> <li>e. Coordinates with S4 for maintenance support.</li> <li>f. Alerts supporting army maintenance support activity supervisor of deployment and timeline to enable shifting priority of support to unit equipment (reserve component)</li> <li>g. Prioritizes internal repair of vehicles and equipment.</li> <li>h. Enforces safety procedures.</li> <li>i. Enforces environmental stewardship procedures.</li> </ul>		
<ul> <li>* 2. Motor officer and/or motor sergeant supervise predeployment maintenance activities.</li> <li>a. Coordinate with the equipment concentration site supervisor to recover unit vehicles from equipment concentration site (reserve component).</li> <li>b. Direct unit personnel to inspect and pick up vehicles from the equipment concentration site (reserve component).</li> </ul>		

TASK STEPS AND PERFORMANCE MEASURES	GO	NO-GO
c. Identify unit operational readiness levels by reviewing vehicle and		
equipment status reports, preventive maintenance checks and services,		
and predeployment maintenance checks.		
d. Prepare material condition status report in accordance with AR 220-1and		
AR 700-138.		
e. Submit current material condition status report to commander.		
<ul> <li>f. Submit request for Maintenance Support Teams (MSTs) to commander.</li> <li>g. Submit request for controlled exchanges to commander for approval.</li> </ul>		
h. Designate unit maintenance personnel to assist MSTs in accordance with		
maintenance standing operating procedures, S4, and commander's		
instructions.		
i. Direct calibration of tools.		
j. Verify Prescribed Load List (PLL) inventory by conducting spot checks.		
k. Submit request for PLL replenishment to S4.		
<ol> <li>Verify completion of repairs by reviewing maintenance records.</li> </ol>		
m. Coordinate with S4 to identify status of vehicles and equipment in support		
maintenance.		
n. Coordinate with S4 to evacuate nondeployable vehicles and equipment to		
support maintenance.		
<ul> <li>Verify unit member's civilian and military driver's licenses and equipment for verification and military driver's licenses and equipment for</li> </ul>		
validation and reissue.		
<ul> <li>Prepare a backup of all automated maintenance systems prior to deployment.</li> </ul>		
q. Brief the commander on maintenance status of vehicles and equipment.		
r. Enforce safety procedures.		
s. Enforce environmental stewardship procedures.		
<ul> <li>b. Inspects equipment in accordance with appropriate operator and organizational maintenance technical manuals.</li> <li>c. Records all deficiencies on equipment inspection worksheets.</li> <li>d. Corrects unit-level maintenance deficiencies.</li> <li>e. Corrects direct support level maintenance deficiencies.</li> <li>f. Requests required repair parts.</li> <li>g. Repairs equipment in accordance with applicable technical manual(s).</li> <li>h. Requests approval for controlled exchange from higher headquarters for required repair parts that were not available.</li> <li>i. Performs controlled exchange in accordance with instructions from higher headquarters.</li> <li>j. Performs final inspection to ensure quality control of repairs.</li> <li>k. Conducts inventory of PLL to confirm shortages in accordance with supported unit PLL listing.</li> <li>l. Submits request for PLL replenishment to servicing supply support activity.</li> <li>m. Performs technical inspections of float and/or replacement equipment in accordance with appropriate technical manuals and manufacturer's instructions.</li> </ul>		
n. Releases equipment to appropriate elements.	1	
o. Employs safety procedures.	1	
p. Employs environmental stewardship procedures.		
	1	
4. Unit headquarters conducts transactions with MSTs.	1	
a. Identifies vehicles and equipment that require MST support.	1	

TASK STEPS AND PERFORMANCE MEASURES	GO	NO-GO
<ul> <li>b. Prepares required documentation for submission to MST.</li> <li>c. Delivers vehicles and equipment to MST.</li> <li>d. Picks up equipment from MST upon notification of completed repairs.</li> <li>e. Notifies owning element to pick up vehicles and equipment.</li> </ul>		
<ul> <li>* 5. Supervise predeployment operator maintenance activities.</li> <li>a. Monitor performance of preventive maintenance checks and services and predeployment maintenance for compliance with maintenance standing operating procedures, appropriate technical manual, and commander's guidance.</li> <li>b. Inspect vehicles, weapons, and equipment to ensure compliance with maintenance standing operating procedures, appropriate technical manual, and commander's guidance.</li> <li>c. Provide input for material condition status report to maintenance control section.</li> <li>d. Enforce safety procedures.</li> <li>e. Enforce environmental stewardship procedures.</li> </ul>		
<ul> <li>6. Perform predeployment operator maintenance.</li> <li>a. Perform preventive maintenance checks and services in accordance with appropriate technical manual(s).</li> <li>b. Notify supervisor of maintenance problems beyond operator's capabilities.</li> <li>c. Employ safety procedures.</li> <li>d. Employ environmental stewardship procedures.</li> </ul>		

TASK PERFORMANCE / EVALUATION SUMMARY BLOCK							
ITERATION	1	2	3	4	5	М	TOTAL
TOTAL TASK STEPS EVALUATED							
TOTAL TASK STEPS "GO"							
TRAINING STATUS "GO"/"NO-GO"							

# SUPPORTING INDIVIDUAL TASKS

Task Number	Task Title	References
091-CLT-3009(SL4)	Supervise Maintenance Operations	STP 21-24-SMCT
091-CLT-4029(SL2)	Supervise Preventive Maintenance Checks and Services (PMCS)	STP 21-24-SMCT
850-001-2000(SL2)	Employ Accident Prevention Measures and Risk Mgt Process	STP 21-24-SMCT
850-001-3001(SL3) 850-001-4001(SL4)	Control Mission Safety Hazard Integrate Risk Mgt Into Platoon	STP 21-24-SMCT STP 21-24-SMCT

## SUPPORTING COLLECTIVE TASKS: NONE

## OPFOR TASKS AND STANDARDS: NONE

ELEMENTS: COMPANY COMPANY HEADQUARTERS THREE C&J PLT HQ EW PLT HQ AIR RECON PLATOON HQ EW PLATOON HQ

**TASK:** Prepare Vehicles and Equipment for Deployment (63-2-8006.34-0001)<br/>(FM 100-17)(HANDBOOK REF 97-1)

ITERATION:	1	2	3	4	5	М	(Circle)
COMMANDER/LEADER ASSESSM	IENT:		Т	Р	U		(Circle)

**CONDITIONS:** The unit receives a movement directive to deploy to an overseas site. A railhead is available on the installation. Packing and crating; weighing and loading; and rail loading teams have been designated. The movement directive, movement plan, deployment standing operating procedures, and deployment operations order are available. The unit has officers or noncommissioned officers appointed as unit movement officer and alternate unit movement officer. The unit is deploying as part of a higher headquarters deployment. Equipment preparation is performed day or night under all environmental conditions. Some iterations of this task should be performed in MOPP4.

**TASK STANDARDS:** Vehicles and equipment to be deployed were prepared for deployment and loaded for movement to the aerial/seaport of embarkation in accordance with the deployment standing operating procedures, movement plan, and commander's guidance.

TASK STEPS AND PERFORMANCE MEASURES	GO	NO-GO
<ul> <li>* 1. Commander directs vehicle and equipment preparation activities.</li> <li>a. Identifies vehicles, equipment, and supplies to be deployed based on movement directive; movement plan; deployment operations order; higher headquarters commander's guidance; and mission, enemy, troops, terrain- time available and civilian consideration.</li> <li>b. Identifies personnel, equipment, and vehicles scheduled to move to the aerial/seaport of embarkation by road or rail by reviewing movement plan and higher headquarters commander's guidance.</li> <li>c. Designates a unit marshalling area.</li> </ul>		
<ul> <li>d. Designates storage areas for equipment not to be deployed.</li> <li>e. Coordinates with S4 for disposition of equipment not to be deployed or stored by the unit.</li> <li>f. Provides unit leaders with disposition instructions for equipment not being deployed.</li> <li>g. Coordinates with S4 for transportation support to the aerial/seaport of embarkation.</li> <li>h. Inspects area to ensure all excess vehicles, equipment, and supplies have been turned-in or placed in a designated holding area.</li> <li>i. Notifies higher headquarters S2/S3 when vehicles and containers are loaded and ready to move.</li> </ul>		
<ul> <li>* 2. Unit Movement Officer (UMO) supervises vehicle and equipment preparation activities.</li> <li>a. Updates Automated Unit Equipment List (AUEL) to reflect vehicles, equipment, and supplies to be deployed based on physical inventory and commander's guidance.</li> </ul>		

TASK STEPS AND PERFORMANCE MEASURES	GO	NO-GO
b. Updates AUEL to reflect actual weights based on results of weighing and		
any dimensions beyond those listed in current technical publications for		
equipment table of organization and equipment line item number/index		
number.		
c. Inputs updated AUEL into the installation transportation office or field		
movement control element transportation coordinator automated command		
and control information system station.		
NOTE: When verified by the UMO, the updated AEUL becomes the deployment		
equipment list produced by the transportation coordinator automated command and		
control information system.		
d. Provides Unit Movement Coordinator (UMC) and/or S4 with information on		
oversize and overweight vehicles, equipment, and cargo requiring special		
handling.		
e. Coordinates with UMC for deployment equipment list, blocking, bracing,		
packing, crating, and tie-down material requirements lists; vehicle/rail		
loading plans and schedules; special hauling permit requests; military		
shipping labels; and convoy clearance requests produced by the		
transportation coordinator automated command and control information		
system.		
f. Coordinates with S4 for radio frequency tags for in-transit visibility of		
sensitive/classified cargo.		
g. Coordinates with S4 for packing materials, weighing scales, material		
handling equipment, containers, inserts, pallets, and other equipment		
preparation and loading materials.		
h. Coordinates with S4 for customs inspection per unit standing operating		
procedures.		
i. Provides unit leaders with deployment forms, shipping labels, and		
documents.		
j. Coordinates container pick-up with higher headquarters staff element.		
k. Provides special instructions to packing and crating teams.		
I. Provides container-packing schedule to unit leaders.		
m. Identifies transportation support requirements by reviewing movement plan		
and current vehicle status reports.		
n. Coordinates with S4 for movement of vehicles and equipment to rail loading		
site.		
o. Provides rail-loading plan to rail loading team chief.		
p. Provides rail loading team proper tools to conduct rail load out.		
q. Coordinates with UMC for port call message and verification of movement		
plan aerial/seaport of embarkation requirements and procedures.		
r. Conducts risk assessment considering factors such as time, duration, and		
cargo to ensure the mission is completed safely.		
s. Briefs commander on status of preparation of vehicles and equipment for		
deployment.		
deployment.		
* 3. Unit leaders supervise preparation of unit elements for deployment.		
a. Verify adequate space has been allowed for personnel items and secondary		
loads by reviewing loading plans.		
b. Revise loading plans.		
c. Monitor packing and loading for compliance with deployment standing		
operating procedures, movement plan, and UMO's instructions.		
d. Inspect area to ensure all equipment to be deployed has been packed		
and/or loaded.		
e. Inspect area to ensure all excess vehicles, equipment, and supplies have		
been turned-in or placed in a designated holding area.		
		-

TASK STEPS AND PERFORMANCE MEASURES	GO	NO-GO
<ul> <li>f. Inspect internal loads to ensure loads are secure and in compliance with loading plans.</li> <li>g. Notify UMO of any load plan revisions.</li> </ul>		
<ul> <li>* 4. UMO maintains an up-to-date AUEL.</li> <li>a. Conducts physical inventory of vehicles and equipment to be deployed to verify accuracy of AUEL.</li> <li>b. Revises AUEL.</li> <li>c. Submits AUEL changes to UMC.</li> </ul>		
<ol> <li>5. Packing and crating teams prepare equipment for deployment.         <ul> <li>a. Pack containers in accordance with load plans, deployment equipment list, and UMO's instructions.</li> <li>b. Pack hazardous materials in accordance with deployment standing operating procedures, UMO's instructions, and applicable publications.</li> <li>c. Prepare container packing lists and shipping documents in accordance with UMO's instructions, and applicable publications.</li> <li>d. Distribute container packing lists and shipping documents in accordance with UMO's instructions, and applicable publications.</li> <li>e. Place military shipping labels and designated markings on containers in accordance with movement plan, deployment standing operating procedures, and UMO's instructions.</li> <li>f. Assist container pick-up crew in loading operations.</li> <li>g. Employ safety procedures.</li> <li>h. Employ environmental stewardship protective procedures.</li> </ul> </li> </ol>		
<ol> <li>Prepare vehicles, equipment, and personal gear for deployment.         <ol> <li>Place equipment not being deployed in designated storage area in accordance with movement plan and commander's instructions.</li> <li>Turn-in excess vehicles, equipment, and supplies to supply sergeant in accordance with deployment standing operating procedures and/or commander's instructions.</li> <li>Pack personal gear in accordance with movement plan.</li> <li>Mark and/or tag vehicles, equipment, and personal gear in accordance with deployment standing operating procedures, movement plan, and UMO's instructions.</li> <li>Place military shipping labels on vehicles and equipment in accordance with movement plan and UMO's instructions.</li> <li>Move equipment to be packed in containers, to the container packing area.</li> <li>Load vehicles in accordance with deployment standing operating procedures, movement plan, load plans, and UMO's instructions.</li> <li>Move vehicles to designated area for marshaling or rail loading site.</li> <li>Employ safety procedures.</li> </ol> </li> </ol>		
<ul> <li>7. Weighing and marking team weighs and marks vehicles for deployment. <ul> <li>a. Sets up weighing and marking area in designated area.</li> <li>b. Guides vehicles onto scales as they arrive.</li> <li>c. Identifies vehicle gross weight.</li> <li>d. Identifies vehicle axle weights (air movement only).</li> <li>e. Computes vehicle center of balance based on axle weights (air movement only).</li> <li>f. Marks center of balance on vehicles in accordance with FM 55-12 (air movement only).</li> <li>g. Reports gross weights for each deploying vehicle to UMO.</li> <li>h. Tears down weighing and marking area.</li> </ul> </li> </ul>		

TASK STEPS AND PERFORMANCE MEASURES	GO	NO-GO
<ul> <li>Returns vehicle weighing scales in accordance with UMO or owning facility officials' instructions.</li> </ul>		
<ul> <li>* 8. Rail loading team officer/noncommissioned officer in charge supervises rail-loading activities.</li> <li>a. Conducts safety briefing for all unit personnel at the rail-loading site.</li> <li>b. Coordinates with UMO for rail loading plans.</li> <li>c. Coordinates with installation UMC to identify special rail loading requirements.</li> <li>d. Verifies the presence of all rail guards by conducting roll call.</li> <li>e. Verifies the presence of manifested vehicles and equipment by conducting physical inventory.</li> <li>f. Inspects vehicles and equipment for military shipping labels and proper markings.</li> <li>g. Provides a cargo manifest to conductor.</li> <li>h. Notifies commander when rail loading is complete.</li> <li>i. Enforces safety procedures.</li> <li>j. Enforces environmental stewardship protection procedures.</li> </ul>		
<ul> <li>9. Rail loading team performs rail loading.</li> <li>a. Stages vehicles in accordance with rail loading plan.</li> <li>b. Loads vehicles and equipment on railcars in accordance with rail loading plan and UMO's instructions.</li> <li>c. Secures vehicles and equipment in accordance with rail loading plan and UMO's instructions.</li> <li>d. Notifies rail loading team chief when rail loading is complete.</li> <li>e. Employs safety procedures.</li> <li>f. Employs environmental stewardship procedures.</li> </ul>		

TASK PERFORMANCE / EVALUATION SUMMARY BLOCK							
ITERATION	1	2	3	4	5	М	TOTAL
TOTAL TASK STEPS EVALUATED							
TOTAL TASK STEPS "GO"							
TRAINING STATUS "GO"/"NO-GO"							

## SUPPORTING INDIVIDUAL TASKS

Task Number	Task Title	References
551-88N-0002(SL2)	Prepare for Unit Movement	STP 21-24-SMCT
551-88N-0003(SL4)	Plan Unit Move	STP 21-24-SMCT
551-88N-0004(SL3)	Coordinate Unit Movement	STP 21-24-SMCT
850-001-2000(SL2)	Employ Accident Prevention Measures and Risk Mgt Process	STP 21-24-SMCT
850-001-3001(SL3) 850-001-4001(SL4)	Control Mission Safety Hazard Integrate Risk Mgt Into Platoon	STP 21-24-SMCT STP 21-24-SMCT

## SUPPORTING COLLECTIVE TASKS: NONE

## OPFOR TASKS AND STANDARDS: NONE

#### ELEMENTS: COMPANY COMPANY HEADQUARTERS THREE C&J PLT HQ EW PLT HQ AIR RECON PLATOON HQ EW PLATOON HQ

#### TASK: Prepare Unit for Nontactical Move (63-2-8007.34-0001) (<u>FM 55-30</u>) (FM 55-10)

(/		(			(			-	,
	ITERATION:		1	2	3	4	5	М	(Circle)
	COMMANDER/LE	EADER ASSES	SMENT:		Т	Р	U		(Circle)

(HANDBOOK REF 97-1)

**CONDITIONS:** The unit receives a movement directive to move to the aerial/seaport of embarkation for deployment to an overseas site. Routes, scheduled halts, and logistics and administrative support are available in accordance with the movement plan. Higher headquarters has an advanced party at the aerial/seaport of embarkation and the advance party has conducted a route reconnaissance. The convoy, serial, and march commanders have been designated. Security for the move has been coordinated. The movement directive, movement plan, port call message, load plans, and strip maps are available. Vehicles are loaded and staged for movement in a designated area. The unit has an officer/noncommissioned officer appointed as unit movement officer and alternate unit movement is performed day or night under all environmental conditions. Some iterations of this task should be performed in MOPP4.

**TASK STANDARDS:** Unit was ready to cross the start point no later than the time prescribed in the movement directive.

TASK STEPS AND PERFORMANCE MEASURES	GO	NO-GO
<ol> <li>Unit movement officer supervises preparation for movement to Aerial/Seaport of Embarkation (A/SPOE).</li> <li>a. Coordinates with higher headquarters staff personnel to verify movement plan information for accuracy.</li> <li>b. Computes travel time and distance from proposed start point to release point.</li> <li>c. Compares travel time and start time to verify company will arrive at A/SPOE in accordance with port call message.</li> <li>d. Inspects vehicles and equipment for proper markings, and military shipping labels in accordance with FM 55-9, FM 55-12, movement plan, and current instructions.</li> <li>e. Notifies higher headquarters staff element that unit is ready to move using Force XXI Battle Command Brigade &amp; Below (FBCB2), radio, telephone, or messenger.</li> <li>f. Briefs commander on preparations for movement.</li> </ol>		
<ol> <li>Unit prepares vehicles and equipment for movement to A/SPOE.         <ol> <li>Performs before-operations preventive maintenance checks and services on all vehicles and equipment.</li> <li>Corrects maintenance discrepancies within the operator's capabilities in accordance with applicable technical manual.</li> <li>Reports all maintenance deficiencies beyond operator's capability to immediate supervisor.</li> <li>Corrects loading deficiencies in accordance with loading plan.</li> </ol> </li> </ol>		

TASK STEPS AND PERFORMANCE MEASURES	GO	NO-GO
<ul> <li>e. Recomputes vehicle center of balance (APOE only).</li> <li>f. Re-marks center of balance on vehicle (APOE only).</li> <li>g. Marks vehicles for movement to A/SPOE in accordance with FM 55-12, FM 55-30, movement order, and unit movement officer's instructions.</li> <li>h. Places military shipping labels on vehicles and equipment in accordance with movement plan and unit movement officer's instructions.</li> <li>i. Employs safety procedures.</li> </ul>		
<ul> <li>* 3. Convoy, serial, and march commanders and leaders organize convoy for movement to A/SPOE.</li> <li>a. Assign vehicle positions with the heavier, slower vehicles placed first.</li> <li>b. Assign FBCB2 equipped vehicles as control vehicles.</li> <li>c. Assign recovery vehicle(s) positions, where they can move to disabled vehicles without disrupting convoy movement.</li> <li>d. Assign sufficient number of recovery vehicles and mechanics to trail party.</li> <li>e. Coordinate trail maintenance party with minimum quantities of petroleum, oil, lubricant supplies, and Class IX authorized stockage level/prescribed load list parts to support the convoy.</li> <li>f. Provide vehicle position listing with location of all vehicles to the trail party leader.</li> <li>g. Open FBCB2 and radio net(s) as specified in the movement plan.</li> </ul>		
<ul> <li>* 4. Convoy, serial, and march commanders and leaders conduct premovement inspections.</li> <li>a. Inspect personnel and their equipment for compliance with movement directive, movement plan, and commander's instructions.</li> <li>b. Inspect organizational equipment for accountability and serviceability.</li> <li>c. Inspect vehicles, trailers, and loads for serviceability, proper stowing, and security.</li> <li>d. Forward personnel and equipment status to unit headquarters and S2/S3.</li> </ul>		
<ul> <li>* 5. Convoy commander conducts briefings for convoy personnel. <ul> <li>a. Provides strip maps to each vehicle driver.</li> <li>b. Briefs convoy chain of command.</li> <li>c. Briefs convoy route.</li> <li>d. Prescribes the rate of march and catch-up speeds.</li> <li>e. Briefs vehicle intervals.</li> <li>f. Identifies scheduled halts.</li> <li>g. Briefs safety, accident, and breakdown procedures.</li> <li>h. Identifies location of maintenance support.</li> <li>i. Provides location and identification of destination.</li> <li>j. Briefs arm/hand signals, radio frequencies, and call signs.</li> </ul> </li> </ul>		
<ul> <li>6. Unit prepares to cross-start point.</li> <li>a. Stages vehicles for convoy in accordance with convoy commander's instructions.</li> <li>b. Notifies march commander vehicles are ready to cross-start point for convoy to A/SPOE using FBCB2, movement tracking system, radio, or messenger.</li> </ul>		

TASK PERFORMANCE / EVALUATION SUMMARY BLOCK							
ITERATION	1	2	3	4	5	М	TOTAL
TOTAL TASK STEPS EVALUATED							
TOTAL TASK STEPS "GO"							
TRAINING STATUS "GO"/"NO-GO"							

#### SUPPORTING INDIVIDUAL TASKS

Task Number	Task Title	References
071-329-1030(SL1)	Navigate from One Point on the Ground to Another Point While Mounted	STP 21-1-SMCT
091-CLT-3009(SL4)	Supervise Maintenance Operations	STP 21-24-SMCT
091-CLT-4029(SL2)	Supervise Preventive Maintenance Checks and Services (PMCS)	STP 21-24-SMCT
101-92Y-0006(SL2)	Inspect equipment for accountability, cleanliness, and serviceability	STP 21-24-SMCT
191-379-4407(SL2)	PLAN CONVOY SECURITY OPERATIONS	STP 21-24-SMCT
191-379-4412(SL2)	PLAN STRAGGLER CONTROL OPERATIONS	STP 21-24-SMCT
551-721-4326(SL4)	PERFORM DUTIES AS CONVOY COMMANDER	STP 21-24-SMCT
551-88M-0001(SL3)	Lead a Convoy Serial/March Unit	STP 21-24-SMCT
551-88M-0005(SL1)	Operate a Vehicle in a Convoy	STP 21-1-SMCT
551-88N-0002(SL2)	Prepare for Unit Movement	STP 21-24-SMCT
551-88N-0003(SL4)	Plan Unit Move	STP 21-24-SMCT
551-88N-0004(SL3)	Coordinate Unit Movement	STP 21-24-SMCT
850-001-2000(SL2)	Employ Accident Prevention Measures and Risk Mgt Process	STP 21-24-SMCT
850-001-3001(SL3)	Control Mission Safety Hazard	STP 21-24-SMCT
850-001-4001(SL4)	Integrate Risk Mgt Into Platoon	STP 21-24-SMCT

#### SUPPORTING COLLECTIVE TASKS: NONE

#### **OPFOR TASKS AND STANDARDS**

TASK: Conduct Air Attacks (34-OPFOR-1006)

**CONDITION:** OPFOR elements in the rear area have forwarded the coordinates of enemy facilities/elements. OPFOR aircraft have been dispatched to attack enemy installations or convoys.

**STANDARD:** Support sites, command and control facilities, and/or convoys were located. Attack runs on designated targets were conducted. Enemy equipment, supplies, and vehicles were destroyed and enemy personnel were killed.

ELEMENTS: COMPANY COMPANY HEADQUARTERS THREE C&J PLT HQ EW PLT HQ AIR RECON PLATOON HQ EW PLATOON HQ

**TASK:** Conduct Nontactical Road March (63-2-8008.34-0001) (<u>FM 55-10</u>) (FM 55-30)

( <u>FM 55-10</u> )	(FM 5	(FM 55-30)			(HANDBOOK REF 97-1)					
	ITERATION:		1	2	3	4	5	(Circle)		
COMMANDER/LEADER ASSESSMENT:				т	Р	U	(Circle)			

**CONDITIONS:** Time specified to cross-start point for convoy to aerial/seaport of embarkation has arrived. All equipment to be moved by convoy is loaded and vehicles are positioned for departure. The route of march is identified and has been traveled by a reconnaissance party. The convoy, serial, and march commanders have been designated. All weight, height, and width restrictions along route of march have been verified. Coordination for rest stops, convoy support facilities, and personnel and maintenance support has been accomplished. A security element has been assigned. Release point is within the aerial/seaport of embarkation marshalling area. Convoy operations may be performed during daylight or darkness. Force XXI battle command brigade & below system, radio, and visual signals are used for march column control. The movement plan and deployment operations order are available. Map and overlays with checkpoints, start point, release point, and critical points are available. Column may conduct halts during movement. This task should not be trained in MOPP4.

**TASK STANDARDS:** Start point, checkpoints, and release point were crossed at times specified in the movement plan or at times adjusted on the road movement table by the convoy commander.

TASK STEPS AND PERFORMANCE MEASURES	GO	NO-GO
<ul> <li>* 1. Convoy commander initiates convoy.</li> <li>a. Directs lead vehicle to cross-start point at specified time.</li> <li>b. Verifies vehicles have crossed the start point.</li> <li>c. Forwards crossing report to S2/S3 when unit elements have crossed the start point.</li> </ul>		
<ul> <li>* 2. Convoy commander reports convoy information to higher headquarters staff using Force XXI Battle Command Brigade &amp; Below (FBCB2) or radio.</li> <li>a. Forwards checkpoint(s) clearance report as they are crossed.</li> <li>b. Employs current signal operating instructions/signal supplemental instructions in all transmissions.</li> </ul>		
<ul> <li>* 3. Convoy commander enforces march discipline using FBCB2 or radio.</li> <li>a. Places directional guides at all critical intersections along route.</li> <li>b. Assumes position(s) along march route that provides command presence at critical turns or other points of decision.</li> <li>c. Enforces all movement policies defined in the movement plan, with emphasis on formation, distances, speeds, passing procedures, and halts.</li> <li>d. Adjusts formation distances and speed consistent with roads and speed limits.</li> </ul>		
<ul> <li>e. Enforces security measures to protect equipment and cargo during halts.</li> <li>f. Communicates to unit leaders and operators, by radio or proper visual signals, any violations of march discipline or changes to current orders.</li> <li>4. Employ march discipline.</li> </ul>		

TASK STEPS AND PERFORMANCE MEASURES	GO	NO-GO
<ul> <li>a. Maintain designated march speed specified in movement plan or as prescribed by the convoy commander.</li> <li>b. Maintain proper vehicle interval as specified in movement plan or as adjusted by the convoy, serial, or march commander.</li> <li>c. Obey vehicle driving regulations and safe driving procedures based on conditions.</li> <li>d. Cross all check points as scheduled.</li> <li>e. React correctly to convoy, serial, or march commander's arm/hand signals.</li> </ul>		
<ul> <li>5. Conduct scheduled halt(s).</li> <li>a. Stop column at prescribed time and location.</li> <li>b. Report scheduled halt to higher headquarters staff element using FBCB2 or radio.</li> <li>c. Perform during-operation preventive maintenance checks and services on vehicles.</li> <li>d. Inspect vehicle loads for safety and security.</li> <li>e. Begin departure at specified time in the movement plan or convoy commander's instructions.</li> <li>f. Report resumption of march to higher headquarters staff element using FBCB2 or radio.</li> </ul>		
<ul> <li>6. Conduct unscheduled halt(s).</li> <li>a. Alert march column with prescribed arm/hand signal.</li> <li>b. Report halt and circumstances to higher headquarters staff element.</li> <li>c. Resume march as soon as reason for halt is rectified.</li> <li>d. Report resumption of march to higher headquarters staff element using FBCB2 or radio.</li> </ul>		
<ul> <li>7. Trail party recovers disabled vehicle.</li> <li>a. Inspects disabled vehicle for repairability.</li> <li>b. Repairs disabled vehicle, when possible.</li> <li>c. Reports vehicle status to convoy commander using FBCB2 or radio.</li> <li>d. Tows disabled vehicle to applicable maintenance facility or destination based on convoy commander's instructions.</li> </ul>		
<ul> <li>* 8. Convoy commander monitors unit crossing release point.</li> <li>a. Verifies lead vehicle has crossed release point at specified time.</li> <li>b. Verifies the vehicles have crossed release point.</li> <li>c. Forwards situation report to higher headquarters staff element using FBCB2 or radio.</li> </ul>		

TASK PERFORMANCE / EVALUATION SUMMARY BLOCK							
ITERATION	1	2	3	4	5		TOTAL
TOTAL TASK STEPS EVALUATED							
TOTAL TASK STEPS "GO"							
TRAINING STATUS "GO"/"NO-GO"							

#### SUPPORTING INDIVIDUAL TASKS

Task Number	Task Title	References
071-329-1030(SL1)	Navigate from One Point on the Ground to Another Point While Mounted	STP 21-1-SMCT
091-CLT-3009(SL4)	Supervise Maintenance Operations	STP 21-24-SMCT
091-CLT-4029(SL2)	Supervise Preventive Maintenance Checks and Services (PMCS)	STP 21-24-SMCT
113-637-2001(SL1)	Communicate via a Tactical Radio	STP 21-1-SMCT
191-376-4110(SL2)	Provide In-Transit Security	STP 21-24-SMCT
191-379-4407(SL2)	PLAN CONVOY SECURITY OPERATIONS	STP 21-24-SMCT
191-379-4412(SL2)	PLAN STRAGGLER CONTROL OPERATIONS	STP 21-24-SMCT
551-721-4326(SL4)	PERFORM DUTIES AS CONVOY COMMANDER	STP 21-24-SMCT
551-88M-0001(SL3)	Lead a Convoy Serial/March Unit	STP 21-24-SMCT
551-88M-0005(SL1)	Operate a Vehicle in a Convoy	STP 21-1-SMCT
850-001-2000(SL2)	Employ Accident Prevention Measures and Risk Mgt Process	STP 21-24-SMCT
850-001-3001(SL3)	Control Mission Safety Hazard	STP 21-24-SMCT
850-001-4001(SL4)	Integrate Risk Mgt Into Platoon	STP 21-24-SMCT

#### SUPPORTING COLLECTIVE TASKS: NONE

#### **OPFOR TASKS AND STANDARDS**

TASK: Conduct Air Attacks (34-OPFOR-1006)

**CONDITION:** OPFOR elements in the rear area have forwarded the coordinates of enemy facilities/elements. OPFOR aircraft have been dispatched to attack enemy installations or convoys.

**STANDARD:** Support sites, command and control facilities, and/or convoys were located. Attack runs on designated targets were conducted. Enemy equipment, supplies, and vehicles were destroyed and enemy personnel were killed.

**TASK:** Conduct Aerial Reconnaissance (34-OPFOR-1007)

**CONDITION:** OPFOR HQ requires intelligence on the location and identification of enemy elements. Aircraft is dispatched to take photographs and conduct a visual inspection of enemy area.

#### ELEMENTS: COMPANY COMPANY HEADQUARTERS

TASK:	<b>ASK:</b> Perform Sea Port of Embarkation Activities for Deployment			(63-2-8009.34-0001)					
	( <u>FM 100-17</u> ) (FM 55-50)		(HANDBOOK REF 97-1)				1)		
	ITERATIO	N:	1	2	3	4	5	М	(Circle)
	COMMAN	DER/LEADER ASSESSM	ENT:		Т	Р	U		(Circle)

**CONDITIONS:** The unit's wheeled-vehicle convoy crosses the release point and is in the Seaport of Embarkation (SPOE) marshalling area. The commander has designated a unit liaison team, unit SPOE team and OIC. Higher headquarters, supporting installation, and port commander representatives have been notified of the unit's arrival. Port support activity officials have requested unit vehicle operators' assistance in offloading unit vehicles deployed to the SPOE by rail. The railhead is located in the SPOE area of operations and the unit's equipment has arrived. Transportation, maintenance, and logistics support is available. The movement plan, deployment standing operating procedures, marshalling area plan, and deployment operations order are available. The unit has a unit movement officer and alternate. The unit is deploying as part of a higher headquarters deployment. SPOE activities are performed day or night under all environmental conditions.

NOTE: The SPOE team is a group of personnel designated by the unit commander to accompany unit equipment to the port and prepare it to be turned-in to the port support activity. The SPOE team OIC is often the unit movement officer. Some iterations of this task should be performed in MOPP4.

**TASK STANDARDS:** Seaport of embarkation activities were performed in accordance with movement plan and higher headquarters staff and port support activity officials' instructions.

TASK STEPS AND PERFORMANCE MEASURES	GO	NO-GO
* 1. Commander or Seaport of Embarkation (SPOE) team OIC directs activities.		
a. Directs team to perform after-operation preventive maintenance checks and		
services of vehicles upon arrival in the SPOE marshalling area.		
b. Identifies transportation requirements for return to unit area.		
c. Coordinates with supporting installation officials for transportation,		
maintenance, and logistics support.		
d. Coordinates with port support activity officials to verify SPOE movement		
schedules, procedures, and requirements.		
e. Briefs team leaders on SPOE movement schedules, procedures, and		
requirements.		
f. Briefs unit movement officer on point of contact for maintenance support.		
g. Directs team to offload and inspect equipment arriving by rail.		
<ul> <li>h. Coordinates with port support activity to identify number of supercargoes</li> </ul>		
authorized and point of contact for supercargoes.		
<ol> <li>Inspects supercargoes to ensure they are prepared for sea movement, to</li> </ol>		
include proper orders and equipment.		
j. Briefs supercargoes on boarding schedule, responsibilities, and point of		
contact during sea movement.		
k. Conducts acceptance inspection of vehicles, equipment, and cargo.		
<ol> <li>Directs team to correct deficiencies noted during port support activity</li> </ol>		
acceptance inspection.		
m. Transfers custody of vehicles, equipment, and cargo to SPOE officials.		
n. Briefs the higher headquarters commander on status of SPOE activities.		
2. Supercargoes perform SPOE activities.		

TASK STEPS AND PERFORMANCE MEASURES	GO	NO-GO
<ul> <li>a. Report to port commander's representative.</li> <li>b. Perform SPOE activities in accordance with port commander's instructions.</li> <li>c. Coordinate with vessel point of contact for instructions on responsibilities and accommodations.</li> <li>d. Load baggage.</li> <li>e. Board ship.</li> <li>f. Employ safety procedures.</li> </ul>		
<ul> <li>* 3. Unit movement officer coordinates SPOE activities.</li> <li>a. Coordinates with port support activity officials to verify loading sequence of vehicles and equipment (ship stow plan).</li> <li>b. Monitors port support activity acceptance inspection of vehicles and cargo to determine deficiencies.</li> <li>c. Coordinates with maintenance support POC for disposition of excess fuel, petroleum, oil, lubricant products, and maintenance support.</li> <li>d. Inspects military shipping labels and markings on vehicles and equipment for compliance with deployment standard operating procedures and port support activity officials' instructions.</li> <li>e. Coordinates with port support activity officials to correct deficiencies in military shipping labels and markings on vehicles and equipment.</li> <li>f. Briefs commander and/or SPOE team OIC on status of SPOE activities.</li> </ul>		
<ul> <li>* 4. Unit movement officer coordinates rail offloading.</li> <li>a. Coordinates with port support activity officials and intermediate command unit movement officer for rail offloading schedule and requirements.</li> <li>b. Designates personnel to assist in rail offloading activities.</li> <li>c. Briefs personnel designated to perform rail-offloading activities on schedule and requirements.</li> <li>d. Supervises rail-offloading activities.</li> <li>e. Assumes custody of equipment deployed by rail by signing appropriate shipping documents.</li> <li>f. Notifies SPOE team leaders equipment deployed by rail has arrived in the marshalling area.</li> <li>g. Briefs commander/SPOE team OIC on status of rail offloading activities.</li> </ul>		
<ul> <li>5. SPOE team performs rail-offloading operations.</li> <li>a. Reports to the railhead.</li> <li>b. Offloads equipment from railcars.</li> <li>c. Moves equipment to SPOE.</li> <li>d. Employs safety procedures.</li> <li>e. Employs environmental stewardship procedures.</li> </ul>		
<ul> <li>6. SPOE team performs SPOE marshalling area maintenance. <ul> <li>a. Performs after operation preventive maintenance checks and services.</li> <li>b. Notifies supervisor of maintenance problems beyond operator's capability.</li> <li>c. Checks vehicles, cargo, and personal gear for completeness, damage, proper markings, and compliance with loading plans.</li> <li>d. Conducts final preparation of vehicles and equipment.</li> <li>e. Adjusts vehicle fuel levels in accordance with port support activity officials' instructions.</li> <li>f. Turns in excess fuel and petroleum, oil, and lubricant products.</li> <li>g. Verifies placement of placards, labels, and certification documents on hazardous material.</li> <li>h. Corrects deficiencies on vehicles, cargo, and personal gear.</li> <li>i. Moves to SPOE staging area.</li> <li>j. Employs safety procedures.</li> </ul> </li> </ul>		

TASK STEPS AND PERFORMANCE MEASURES	GO	NO-GO
k. Employs environmental stewardship procedures.		
<ul> <li>* 7. SPOE team leaders supervise final preparation of vehicles, equipment, cargo, and personal gear for deployment.</li> <li>a. Inspect military shipping labels and markings on vehicles, cargo, and equipment for compliance with port call message.</li> <li>b. Inspect vehicles and cargo to ensure deficiencies noted during acceptance inspection have been corrected.</li> <li>c. Coordinate for maintenance assistance.</li> <li>d. Enforce safety procedures.</li> <li>e. Enforce environmental stewardship procedures.</li> </ul>		
<ul> <li>8. SPOE team performs final preparation of vehicles, equipment, cargo, and personal gear for deployment.</li> <li>a. Moves vehicles and equipment to SPOE staging area.</li> <li>b. Stages vehicles for loading.</li> <li>c. Corrects deficiencies in military shipping labels and markings on vehicles and equipment.</li> <li>d. Drives vehicles to call forward area.</li> <li>e. Employs safety procedures.</li> <li>f. Employs environmental stewardship procedures.</li> </ul>		
<ul> <li>* 9. Unit movement officer updates transportation documentation.</li> <li>a. Verifies deployment equipment list by conducting physical inspection of equipment.</li> <li>b. Updates deployment equipment list.</li> <li>c. Verifies the presence of supercargoes by conducting roll call.</li> <li>d. Updates supercargo manifest.</li> </ul>		
<ul> <li>10. SPOE team returns to unit area.</li> <li>a. Assembles personnel for return to unit area.</li> <li>b. Reports to transportation loading area.</li> <li>c. Loads baggage on vehicles.</li> <li>d. Boards transportation to return to unit.</li> </ul>		

TASK PERFORMANCE / EVALUATION SUMMARY BLOCK							
ITERATION 1 2 3 4 5 M TOTA						TOTAL	
TOTAL TASK STEPS EVALUATED							
TOTAL TASK STEPS "GO"							
TRAINING STATUS "GO"/"NO-GO"							

## SUPPORTING INDIVIDUAL TASKS

Task Number	Task Title	References
101-92Y-0006(SL2)	Inspect equipment for accountability, cleanliness, and serviceability	STP 21-24-SMCT
551-88N-0002(SL2)	Prepare for Unit Movement	STP 21-24-SMCT
551-88N-0004(SL3)	Coordinate Unit Movement	STP 21-24-SMCT
850-001-2000(SL2)	Employ Accident Prevention Measures and Risk Mgt Process	STP 21-24-SMCT
850-001-3001(SL3)	Control Mission Safety Hazard	STP 21-24-SMCT

#### SUPPORTING INDIVIDUAL TASKS

Task NumberTask Title850-001-4001(SL4)Integrate Risk Mgt Into Platoon

References STP 21-24-SMCT

## SUPPORTING COLLECTIVE TASKS: NONE

#### **OPFOR TASKS AND STANDARDS**

TASK: Conduct Air Attacks (34-OPFOR-1006)

**CONDITION:** OPFOR elements in the rear area have forwarded the coordinates of enemy facilities/elements. OPFOR aircraft have been dispatched to attack enemy installations or convoys.

**STANDARD:** Support sites, command and control facilities, and/or convoys were located. Attack runs on designated targets were conducted. Enemy equipment, supplies, and vehicles were destroyed and enemy personnel were killed.

**TASK:** Conduct Aerial Reconnaissance (34-OPFOR-1007)

**CONDITION:** OPFOR HQ requires intelligence on the location and identification of enemy elements. Aircraft is dispatched to take photographs and conduct a visual inspection of enemy area.

#### ELEMENTS: COMPANY COMPANY HEADQUARTERS

TASK:         Perform Aerial Port of Embarkation Activities for Deployment (63-2-8010.34-0001)         (63-2-8010.34-0001)           (FM 100-17) (FM 55-9)         (FM 55-10) (HANDBOOK REF 97-1)         (FM 55-12)						)01)		
ITERATI	ON:	1	2	3	4	5	М	(Circle)
COMMANDER/LEADER ASSESSMENT:				Т	Р	U		(Circle)

**CONDITIONS:** The unit arrives at the aerial port of embarkation marshalling area for aerial deployment. Equipment and vehicles not deploying by air have been moved to the seaport of embarkation. Equipment to accompany troops by air is present. The installation transportation office or theater army movement control activity /movement control team has a unit movement coordinator and advance party at the aerial port of embarkation to assist in deployment activities. Transportation support is available. The deployment standing operating procedures, movement plan, port call message, and higher headquarters deployment operations order are available. The unit has a unit movement officer and alternate. The unit is deploying as part of a higher headquarters deployment. Aerial port of embarkation activities are performed day or night under all environmental conditions. Some iterations of this task should be performed in MOPP4.

**TASK STANDARDS:** Aerial port of embarkation activities were performed in accordance with deployment standing operating procedures, movement plan, departure airfield control group officials, and commander's instructions.

TASK STEPS AND PERFORMANCE MEASURES	GO	NO-GO
<ul> <li>* 1. Commander directs Aerial Port of Embarkation (APOE) activities.</li> <li>a. Notifies unit movement coordinator and Departure Airfield Control Group (DACG) officials that the unit has arrived at the APOE.</li> <li>b. Verifies APOE movement schedules, procedures, and requirements.</li> <li>c. Provides manifest of personnel and equipment to accompany troops and shipper's declaration of dangerous goods to higher headquarters for review by DACG or port movement control team</li> <li>d. Briefs unit on APOE duties and responsibilities.</li> <li>e. Directs unit to conduct final preparation of deploying vehicles and equipment.</li> <li>f. Conducts acceptance inspection of vehicles and equipment with DACG officials at the alert holding area.</li> <li>g. Directs unit to correct deficiencies noted during acceptance inspection.</li> <li>h. Transfers custody of equipment and cargo to DACG officials.</li> </ul>		
<ul> <li>i. Briefs the higher headquarters commander on status of APOE activities.</li> <li>* 2. Unit movement officer supervises APOE activities. <ul> <li>a. Coordinates with DACG and/or supporting installation officials for transportation, maintenance, logistics, and other support.</li> <li>b. Coordinates with DACG officials to verify APOE movement schedules, procedures, and requirements.</li> <li>c. Coordinates with S4 representative to ensure adequate shoring, dunnage, and floor protection are on hand and readily available for loading.</li> <li>d. Verifies unit vehicles, equipment, cargo, and secondary loads are properly marked and prepared for airlift.</li> <li>e. Coordinates with DACG to verify loading sequence of vehicles and equipment.</li> </ul> </li> </ul>		

TASK STEPS AND PERFORMANCE MEASURES	GO	NO-GO
<ul> <li>f. Verifies that deficiencies noted during DACG acceptance inspection have been corrected.</li> <li>g. Verifies the presence of all manifested personnel by conducting roll call.</li> <li>h. Provides verified personnel and cargo manifest to DACG at the alert holding area.</li> <li>i. Provides load teams to load and tie down unit equipment.</li> </ul>		
<ul> <li>* 3. Supervise final preparation of vehicles, equipment, cargo, and personal gear for deployment.</li> <li>a. Inspect vehicles, equipment, cargo, and personal gear for completeness, damage, and compliance with loading plans.</li> <li>b. Inspect vehicles, equipment, cargo, and personal gear for proper marking and documentation.</li> <li>c. Inspect vehicles and cargo to ensure deficiencies noted during acceptance inspection have been corrected.</li> <li>d. Coordinate with the unit movement officer for maintenance assistance.</li> <li>e. Enforce safety procedures.</li> <li>f. Enforce environmental stewardship procedures.</li> </ul>		
<ul> <li>4. Perform APOE marshalling activities. <ul> <li>a. Perform after operations preventive maintenance checks and services.</li> <li>b. Notify supervisor of maintenance problems beyond operator's capability to repair.</li> <li>c. Conduct final preparation of vehicles and equipment.</li> <li>d. Adjust vehicle fuel levels in accordance with TM 38-250.</li> <li>e. Turn-in excess fuel.</li> <li>f. Correct deficiencies on vehicles, cargo, and personal gear.</li> <li>g. Correct deficiencies on placement of placards, labels, and certification documents on hazardous material.</li> <li>h. Move to APOE alert holding area.</li> <li>i. Employ safety procedures.</li> </ul> </li> </ul>		
<ol> <li>Perform APOE alert holding area activities.</li> <li>a. Correct deficiencies in shipping documents, markings, custom labels, and decontamination tags on vehicles and equipment.</li> <li>b. Drive vehicles to call forward area.</li> </ol>		
<ol> <li>Perform APOE passenger activities.</li> <li>a. Report to designated location for DACG safety and anti-terrorism briefing.</li> <li>b. Provide baggage detail to load unit baggage on aircraft.</li> <li>c. Complete security screen.</li> <li>d. Board aircraft.</li> </ol>		

TASK PERFORMANCE / EVALUATION SUMMARY BLOCK							
ITERATION 1 2 3 4 5 M TOTAL							TOTAL
TOTAL TASK STEPS EVALUATED							
TOTAL TASK STEPS "GO"							
TRAINING STATUS "GO"/"NO-GO"							

#### SUPPORTING INDIVIDUAL TASKS

Task Number	Task Title	References
101-92Y-0006(SL2)	Inspect equipment for accountability, cleanliness, and serviceability	STP 21-24-SMCT
551-88N-0002(SL2)	Prepare for Unit Movement	STP 21-24-SMCT
551-88N-0003(SL4)	Plan Unit Move	STP 21-24-SMCT
551-88N-0004(SL3)	Coordinate Unit Movement	STP 21-24-SMCT
850-001-2000(SL2)	Employ Accident Prevention Measures and Risk Mgt Process	STP 21-24-SMCT
850-001-3001(SL3) 850-001-4001(SL4)	Control Mission Safety Hazard Integrate Risk Mgt Into Platoon	STP 21-24-SMCT STP 21-24-SMCT

## SUPPORTING COLLECTIVE TASKS: NONE

#### **OPFOR TASKS AND STANDARDS**

TASK: Conduct Air Attacks (34-OPFOR-1006)

**CONDITION:** OPFOR elements in the rear area have forwarded the coordinates of enemy facilities/elements. OPFOR aircraft have been dispatched to attack enemy installations or convoys.

**STANDARD:** Support sites, command and control facilities, and/or convoys were located. Attack runs on designated targets were conducted. Enemy equipment, supplies, and vehicles were destroyed and enemy personnel were killed.

TASK: Conduct Aerial Reconnaissance (34-OPFOR-1007)

**CONDITION:** OPFOR HQ requires intelligence on the location and identification of enemy elements. Aircraft is dispatched to take photographs and conduct a visual inspection of enemy area.

#### ELEMENTS: COMPANY COMPANY HEADQUARTERS

TASK: Perform Aerial Port of De	barkation Activities for Deplo	yment	(63-2	2-8011	.34-00	01)	
( <u>FM 100-17</u> )	(FM 55-10)		(F	M 55-1	2)		
(FM 55-9)	(HANDBOOK REF 97-	1)					
ITERATION:	1	2	3	4	5	М	(Circle)
COMMANDE	R/LEADER ASSESSMENT		Т	Ρ	U		(Circle)

**CONDITIONS:** Aircraft carrying main body lands at the Aerial Port of Debarkation (APOD). The unit has advance party personnel at the APOD to assist the unit. Representatives from the unit advance party and arrival airfield control group meet the aircraft. Unit personnel assist in offloading vehicles. The arrival airfield control group has designated a holding area and a marshalling area for the unit to complete APOD activities. Transportation is available to move the unit to the marshalling area and theater-staging base. The commander has designated an equipment reception team to travel to the seaport of debarkation to receive unit vehicles and equipment deployed by ship. The deployment standing operating procedures is available. APOD activities are performed day or night under all environmental conditions.

NOTE: The equipment reception team is an ad hoc group of personnel designated by the unit commander to receive the unit's equipment upon arrival at the port. Some iterations of this task should be performed in MOPP4.

**TASK STANDARDS:** Aerial port of debarkation activities were performed in accordance with deployment standing operating procedures, arrival airfield control group officials and commander's instructions.

TASK STEPS AND PERFORMANCE MEASURES	GO	NO-GO
<ul> <li>* 1. Commander coordinates arrival of personnel.</li> <li>a. Coordinates with unit advance party and movement control team upon arrival for location of holding area, marshalling area, maintenance support, movement, security, and other special Aerial Port of Debarkation (APOD) requirements.</li> <li>b. Assembles unit in holding area.</li> <li>c. Directs unit leaders to establish security.</li> <li>d. Coordinates with higher headquarters or movement control team for transportation support to marshalling area.</li> <li>e. Coordinates with S2/S3 for tactical intelligence.</li> <li>f. Briefs unit leaders on tactical situation, security requirements, movement schedule, and any special requirements.</li> <li>g. Directs unit leaders to prepare unit for movement.</li> </ul>		
<ul> <li>* 2. Unit movement officer supervises unit movement activities at APOD.</li> <li>a. Coordinates with arrival airfield control group for offloading and movement schedules.</li> <li>b. Briefs unit leaders on offloading and movement schedules.</li> <li>c. Provides arrival airfield control group, supporting installation officials, and S2/S3 a copy of deployment equipment list.</li> <li>d. Coordinates with S2/S3 for convoy routes, maps, and timetable for road movements.</li> <li>e. Coordinates with S4 representatives for fuel and supplies for road movements.</li> <li>f. Briefs commander on APOD activities.</li> </ul>		

TASK STEPS AND PERFORMANCE MEASURES	GO	NO-GO
<ul> <li>a. Inspect personnel and weapons for accountability as they exit aircraft.</li> <li>b. Brief personnel on location of holding area, marshalling area, movement requirements, and special APOD requirements.</li> <li>c. Establish security in accordance with commander's instructions.</li> <li>d. Designate personnel to assist in offloading aircraft.</li> <li>e. Inspect personnel and personal gear at the holding area and marshalling area to ensure all personnel have arrived with required personal gear and baggage.</li> <li>f. Brief commander on unit activities at APOD.</li> <li>g. Enforce safety procedures.</li> <li>h. Enforce environmental stewardship procedures.</li> </ul>		
<ul> <li>4. Unit headquarters prepares soldiers for movement.</li> <li>a. Issues individual supplies as needed, such as ammunition, food, water, health, and comfort items.</li> <li>b. Coordinates with the arrival airfield control group for life support for unit personnel in the transit holding area.</li> <li>c. Maintains daily personnel accountability.</li> </ul>		
<ul> <li>5. Main body performs unit activities at the APOD.</li> <li>a. Disembarks aircraft in accordance with loadmaster's instructions.</li> <li>b. Assembles in APOD holding area.</li> <li>c. Performs offloading activities.</li> <li>d. Performs security functions.</li> <li>e. Moves to APOD marshalling area.</li> <li>f. Performs security functions.</li> <li>g. Ensures all equipment and vehicles are offloaded and serviceable.</li> <li>h. Notifies unit leaders of vehicle and/or equipment deficiencies that cannot be corrected.</li> <li>i. Reconfigures vehicles and cargo for road movement.</li> <li>j. Loads baggage on transportation for movement to holding area or main body area.</li> <li>k. Fuels vehicles for convoy.</li> <li>l. Boards transportation for movement to seaport of debarkation holding area or main body area.</li> <li>m. Employs safety procedures.</li> </ul>		
n. Employs environmental stewardship procedures.		

TASK PERFORMANCE / EVALUATION SUMMARY BLOCK							
ITERATION 1 2 3 4 5 M TOTAL							
TOTAL TASK STEPS EVALUATED							
TOTAL TASK STEPS "GO"							
TRAINING STATUS "GO"/"NO-GO"							

## SUPPORTING INDIVIDUAL TASKS

Task Number	Task Title	References
101-92Y-0006(SL2)	Inspect equipment for accountability,	STP 21-24-SMCT
	cleanliness, and serviceability	
551-88N-0002(SL2)	Prepare for Unit Movement	STP 21-24-SMCT
551-88N-0004(SL3)	Coordinate Unit Movement	STP 21-24-SMCT

#### SUPPORTING INDIVIDUAL TASKS

Task Number	Task Title	References
850-001-2000(SL2)	Employ Accident Prevention Measures and	STP 21-24-SMCT
	Risk Mgt Process	
850-001-3001(SL3)	Control Mission Safety Hazard	STP 21-24-SMCT
850-001-4001(SL4)	Integrate Risk Mgt Into Platoon	STP 21-24-SMCT

#### SUPPORTING COLLECTIVE TASKS: NONE

#### **OPFOR TASKS AND STANDARDS**

**TASK:** Conduct Air Attacks (34-OPFOR-1006)

**CONDITION:** OPFOR elements in the rear area have forwarded the coordinates of enemy facilities/elements. OPFOR aircraft have been dispatched to attack enemy installations or convoys.

**STANDARD:** Support sites, command and control facilities, and/or convoys were located. Attack runs on designated targets were conducted. Enemy equipment, supplies, and vehicles were destroyed and enemy personnel were killed.

TASK: Conduct Aerial Reconnaissance (34-OPFOR-1007)

**CONDITION:** OPFOR HQ requires intelligence on the location and identification of enemy elements. Aircraft is dispatched to take photographs and conduct a visual inspection of enemy area.

**STANDARD:** Located and photographed enemy positions in assigned sectors, to include: support and storage bases and command and control facilities. Visual checks were conducted when possible. The enemy was not engaged. Priority Intelligence Requests and other Information Requirements were reported to OPFOR HQ.

TASK: Conduct Raid (34-OPFOR-1009)

**CONDITION:** OPFOR element has occupied an objective rally point and has orders to conduct a raid on a rear area base.

**STANDARD:** Enemy forces were surprised. Assaulted enemy support base and accomplished assigned tasks. Specified equipment and supplies were destroyed. Decisive engagement was avoided. All personnel were withdrawn from the area within the prescribed time. The collected intelligence data satisfied the Priority Intelligence Requirements.

#### ELEMENTS: COMPANY COMPANY HEADQUARTERS

TASK:	Perform Seaport of Deba	rkation Activities for De	ployme	nt	(63-2-80	012.34	-0001	)	
	( <u>FM 100-17</u> )	(FM 55-50)			(⊢	IANDB	OOK F	REF 97-'	1)
	ITERATION:		1	2	3	4	5	М	(Circle)
	COMMAND	ER/LEADER ASSESSN	IENT:		т	Р	U		(Circle)

**CONDITIONS:** Unit equipment and supercargoes have arrived at the Seaport of Debarkation (SPOD). The equipment reception team has been briefed on their duties and responsibilities. The battalion headquarters has deployed and the battalion commander/staff are located in the SPOD. A rail loading team has been designated. Transportation support is available and security is provided. The port support activity has designated an area for equipment to be inventoried and inspected as it is offloaded. Rail and road marshalling area have been designated for the unit to complete SPOD activities and prepare for movement to the theater staging base. Sufficient railcars and vehicles are available to move the unit to the theater staging base. The unit's main body is located in the theater staging base. The deployment standing operating procedures is available. SPOD activities are performed day or night under all environmental conditions. Some iterations of this task should be performed in MOPP4.

**TASK STANDARDS:** Seaport of debarkation activities were performed in accordance with deployment standing operating procedures and commander's guidance.

TASK STEPS AND PERFORMANCE MEASURES	GO	NO-GO
<ul> <li>* 1. Equipment reception team directs unit activities at the Seaport of Debarkation (SPOD).</li> </ul>		
a. Coordinates with higher headquarters staff personnel and/or port support activity officials upon arrival for location of holding area, marshalling area, maintenance, logistics, movement support, security, and other special requirements.		
<ul> <li>b. Coordinates with S4 and/or port support activity officials for needed support while at the SPOD.</li> </ul>		
c. Identifies amount of prepositioned stocks required by the unit.		
<ul><li>d. Assembles equipment reception team in holding area.</li><li>e. Conducts acceptance inspection with port support activity officials.</li></ul>		
f. Notifies battalion commander and S4 of missing or damaged equipment.		
g. Assumes custody of equipment and cargo.		
h. Coordinates with S4 for transportation support to theater staging base.		
<ol> <li>Coordinates with S2/S3 and movement control team for movement</li> </ol>		
schedules to the theater staging base.		
j. Verifies arrival, morale, and welfare of supercargoes.		
k. Reestablishes accountability and responsibility for supercargoes.		
<ol> <li>Directs convoy and rail loading parties to proceed to rail loading or road convoy marshalling area.</li> </ol>		
m. Monitors preparation of equipment for road convoy or rail movement to		
ensure compliance with tactical standing operating procedures.		
n. Briefs unit leaders on SPOD requirements.		
o. Advises unit commander and battalion representative on SPOD activities.		
<ul> <li>* 2. Unit movement officer supervises unit activities at SPOD.</li> <li>a. Coordinates with S4 to identify offloading schedules, location of holding area and marshalling area, location of prepositioned vehicles and materiel, and other SPOD information.</li> </ul>		

TASK STEPS AND PERFORMANCE MEASURES	GO	NO-GO
<ul> <li>b. Briefs personnel on offloading schedules, drawing prepositioned vehicles and materiel, special SPOD requirements, and location of marshalling area.</li> <li>c. Coordinates with S2/S3 to identify equipment, loading times and sites, and unit loading requirements to prepare designated equipment for rail movement to theater staging base.</li> <li>d. Coordinates with S2/S3 for convoy routes, maps, tactical intelligence, and timetable for road move to theater staging base.</li> <li>e. Coordinates with S4 for fuel, ammunition, and supplies for road move to theater staging base.</li> <li>f. Provides rail-loading plan to rail loading team chief.</li> <li>g. Monitors rail loading procedures to ensure compliance with movement control team's instructions.</li> <li>h. Monitors preparation of equipment for road convoy to ensure compliance with tactical standing operating procedures.</li> <li>i. Briefs equipment reception party on rail loading and convoy requirements.</li> <li>j. Briefs commander on SPOD activities.</li> </ul>	GO	NO-GC
<ul><li>k. Enforces safety procedures.</li><li>I. Enforces environmental stewardship procedures.</li></ul>		
<ol> <li>Supercargoes perform SPOD activities.</li> <li>a. Disembark ship.</li> <li>b. Report to equipment reception team for instructions.</li> </ol>		
<ol> <li>Equipment reception team performs equipment reception activities.         <ul> <li>a. Offloads vehicles.</li> <li>b. Inspects equipment to be sure it is operational.</li> <li>c. Moves vehicles and materiel from prepositioned locations to rail or convoy marshalling area.</li> <li>d. Moves unit vehicles and cargo to SPOD rail or convoy marshalling area.</li> <li>e. Performs before-operations preventive maintenance checks and services on all vehicles and equipment.</li> <li>f. Corrects all vehicle and equipment discrepancies within the operator's capabilities.</li> <li>g. Reports all deficiencies beyond operator's capability to immediate supervisor.</li> <li>h. Reconfigures vehicles and cargo for road movement.</li> <li>i. Fuels vehicles for convoy to theater staging base.</li> <li>j. Draws weapons, ammunition, and other tactical supplies from S4.</li> <li>k. Notifies unit movement officer that vehicles are offloaded and operational.</li> <li>i. Employs safety procedures.</li> <li>m. Employs environmental stewardship procedures.</li> </ul> </li> </ol>		
<ul> <li>* 5. Rail loading team chief supervises rail-loading activities. <ul> <li>a. Coordinates with unit movement officer for rail loading plans.</li> <li>b. Coordinates with unit movement officer to identify special rail loading requirements.</li> <li>c. Verifies the presence of all rail guards by conducting roll call.</li> <li>d. Verifies the presence of manifested vehicles and equipment by conducting physical inventory.</li> <li>e. Provides a copy of the personnel and cargo manifest to conductor.</li> <li>f. Notifies commander when rail loading is completed.</li> <li>g. Enforces safety procedures.</li> </ul> </li> </ul>		
<ul> <li>6. Rail loading team performs rail loading.</li> <li>a. Stages vehicles.</li> <li>b. Loads vehicles and equipment on railcar.</li> </ul>		

TASK STEPS AND PERFORMANCE MEASURES	GO	NO-GO
<ul> <li>c. Secures vehicles and equipment.</li> <li>d. Notifies rail loading team chief when rail loading is completed.</li> <li>e. Employs safety procedures.</li> </ul>		

TASK PERFORMANCE / EVALUATION SUMMARY BLOCK							
ITERATION	1	2	3	4	5	М	TOTAL
TOTAL TASK STEPS EVALUATED							
TOTAL TASK STEPS "GO"							
TRAINING STATUS "GO"/"NO-GO"							

#### SUPPORTING INDIVIDUAL TASKS

Task Number	Task Title	References
101-92Y-0006(SL2)	Inspect equipment for accountability,	STP 21-24-SMCT
	cleanliness, and serviceability	
551-88N-0002(SL2)	Prepare for Unit Movement	STP 21-24-SMCT
551-88N-0004(SL3)	Coordinate Unit Movement	STP 21-24-SMCT

## SUPPORTING COLLECTIVE TASKS: NONE

#### **OPFOR TASKS AND STANDARDS**

TASK: Conduct Air Attacks (34-OPFOR-1006)

**CONDITION:** OPFOR elements in the rear area have forwarded the coordinates of enemy facilities/elements. OPFOR aircraft have been dispatched to attack enemy installations or convoys.

**STANDARD:** Support sites, command and control facilities, and/or convoys were located. Attack runs on designated targets were conducted. Enemy equipment, supplies, and vehicles were destroyed and enemy personnel were killed.

**TASK:** Conduct Aerial Reconnaissance (34-OPFOR-1007)

**CONDITION:** OPFOR HQ requires intelligence on the location and identification of enemy elements. Aircraft is dispatched to take photographs and conduct a visual inspection of enemy area.

#### ELEMENTS: COMPANY COMPANY HEADQUARTERS

TASK: Prepare Equipment Reception (FM 100-14) (HANDBOOK REF 97-1)	Team for Tactical (FM 55-10)	Road	March	`	2-801 M 63-2		001)	
ITERATION:		1	2	3	4	5	Μ	(Circle)

				, ,
COMMANDER/LEADER ASSESSMENT:	Т	Р	U	(Circle)

**CONDITIONS:** The unit has received a movement order from S2/S3 to move from the seaport of debarkation marshaling area to the theater-staging base or tactical assembly area. The unit's vehicles have been offloaded and are operational. Movement can occur in a field or military operations on urbanized terrain environment. The movement control team has provided routes of march and a movement schedule. Area reconnaissance and coordination for fire support and medical evacuation support has been accomplished by S2/S3. Higher headquarters and unit tactical standing operating procedures are available. The unit march commander has been designated. Strip maps are provided by higher headquarters staff element. Some iterations of this task should be performed in MOPP4.

**TASK STANDARDS:** Equipment reception team was ready to cross-start point no later than time prescribed in movement order.

TASK STEPS AND PERFORMANCE MEASURES	GO	NO-GO
<ol> <li>Equipment reception team prepares vehicles and equipment.         <ul> <li>Removes all unit identification markings on vehicles.</li> <li>Covers all reflective surfaces of all vehicles or cargo with available materials.</li> <li>Hardens all vehicles using sandbags and/or other authorized materials.</li> <li>Places antennas at lowest height.</li> <li>Turns radio volume and squelch to lowest operational setting consistent with operational requirements.</li> <li>Sets squelch setting "on" and call-light "off" when operating at night.</li> <li>Attaches radio frequency tags to vehicles.</li> </ul> </li> </ol>		
<ul> <li>* 2. Convoy commander and leaders organize convoy.</li> <li>a. Assign vehicle positions with the heavier, slower vehicles placed first.</li> <li>b. Assign Force XXI battle command brigade &amp; below equipped vehicles as control vehicles without setting a pattern.</li> <li>c. Assign recovery vehicle(s) positions where they can move to disabled vehicles without disrupting convoy movement.</li> <li>d. Assign hardened vehicle(s) with crew-served weapons interspersed throughout the convoy.</li> <li>e. Assign passenger locations where all unit personnel have a position and semi-automatic and automatic weapons are alternated throughout the convoy to cover front, rear, and flanks.</li> <li>f. Assign soldiers to air guard duties with specific search sectors covering 360 degrees.</li> <li>g. Request sufficient number of recovery vehicles and mechanics to assign to trail party element.</li> <li>h. Provide vehicle position listing with locations of all vehicles to the trail party leader.</li> <li>i. Open Force XXI battle command brigade &amp; below and radio net(s).</li> </ul>		
* 3. March commander and leaders conduct premovement inspections.		

TASK STEPS AND PERFORMANCE MEASURES	GO	NO-GO
a. Inspect personnel and equipment for compliance with commander's		
guidance.		
<ul> <li>Inspect organizational equipment for accountability and serviceability.</li> </ul>		
c. Inspect vehicles, trailers, and loads for serviceability, proper stowing, and		
security.		
d. Forward personnel and equipment status to commander and higher		
headquarters staff element.		
* 4. Convoy commander conducts briefings for convoy personnel.		
a. Provides strip maps to each vehicle driver.		
b. Briefs convoy chain of command.		
c. Briefs convoy route.		
<ul> <li>Prescribes the rate of march and catch-up speeds.</li> </ul>		
e. Briefs vehicle intervals.		
<ol> <li>Identifies scheduled halts, to include convoy support centers.</li> </ol>		
<ul> <li>Briefs safety, accident, and breakdown procedures.</li> </ul>		
<ul> <li>Briefs immediate action security measures.</li> </ul>		
<ol> <li>Briefs blackout condition procedures.</li> </ol>		
<ol> <li>Identifies location of medical support.</li> </ol>		
<ul> <li>Identifies location of maintenance support.</li> </ul>		
<ol> <li>Provides location and identification of destination.</li> </ol>		
m. Briefs arm and hand signals.		
n. Briefs radio frequencies and call signs for control personnel, fire support		
elements, and medical evacuation support.		
5. Equipment reception team prepares to cross-start point.		
a. Positions all vehicles in accordance with convoy commander's instructions.		
b. Clears all individual and crew-served weapons.		
c. Posts air guards in positions designated by march commander.		
d. Posts security guards to maintain 360-degree surveillance.		
e. Forwards movement readiness report to S2/S3 using Force XXI battle		
command brigade & below, radio, or messenger.		

TASK PERFORMANCE / EVALUATION SUMMARY BLOCK							
ITERATION	1	2	3	4	5	М	TOTAL
TOTAL TASK STEPS EVALUATED							
TOTAL TASK STEPS "GO"							
TRAINING STATUS "GO"/"NO-GO"							

## SUPPORTING INDIVIDUAL TASKS

## Task Number

#### Task Title

551-88N-0002(SL2) 551-88N-0004(SL3) 850-001-2000(SL2)

Prepare for Unit Movement Coordinate Unit Movement Employ Accident Prevention Measures and Risk Mgt Process References STP 21-24-SMCT STP 21-24-SMCT STP 21-24-SMCT

## SUPPORTING COLLECTIVE TASKS: NONE

#### **OPFOR TASKS AND STANDARDS**

TASK: Conduct Air Attacks (34-OPFOR-1006)

**CONDITION:** OPFOR elements in the rear area have forwarded the coordinates of enemy facilities/elements. OPFOR aircraft have been dispatched to attack enemy installations or convoys.

**STANDARD:** Support sites, command and control facilities, and/or convoys were located. Attack runs on designated targets were conducted. Enemy equipment, supplies, and vehicles were destroyed and enemy personnel were killed.

TASK: Conduct Aerial Reconnaissance (34-OPFOR-1007)

**CONDITION:** OPFOR HQ requires intelligence on the location and identification of enemy elements. Aircraft is dispatched to take photographs and conduct a visual inspection of enemy area.

ELEMENTS: COMPANY COMPANY HEADQUARTERS THREE C&J PLT HQ EW PLT HQ AIR RECON PLATOON HQ EW PLATOON HQ

# **TASK:** Perform Redeployment Personnel and Administrative Actions (63-2-8014.34-0001)(<u>FM 100-17</u>)(HANDBOOK REF 97-1)

ITERATION:	1	2	3	4	5	М	(Circle)
COMMANDER/LEADER ASSESSM	IENT:		т	Р	U		(Circle)

**CONDITIONS:** The unit is located in the tactical assembly area and receives a warning order to redeploy to home station. Some personnel and administrative actions are initiated in the tactical assembly area and completed in the redeployment assembly area. The unit is redeploying as part of a higher headquarters redeployment. The S1 has provided a soldier readiness-processing schedule to the commander. The S1 has coordinated for area support group contact team support. The redeployment movement plan is available. The unit has a unit movement officer. Preparation activities for redeployment are performed day or night under all environmental conditions. Some iterations of this task should be performed in MOPP4.

**TASK STANDARDS:** Redeployment soldier readiness processing activities were accomplished in accordance with redeployment movement plan, S1 soldier readiness processing schedule, and commander's guidance.

TASK STEPS AND PERFORMANCE MEASURES	GO	NO-GO
<ul> <li>* 1. Commander directs personnel and administrative redeployment activities.</li> <li>a. Coordinates with S1 to identify personnel and administrative requirements for redeployment.</li> <li>b. Designates higher headquarters advance party representatives and seaport of embarkment team.</li> <li>c. Briefs unit leaders on personnel and administrative requirements for redeployment.</li> <li>d. Provides personnel and administrative processing schedule to unit</li> </ul>		
<ul> <li>headquarters.</li> <li>e. Directs the unit headquarters to develop a unit personnel and administrative processing schedule.</li> <li>f. Forwards list of personnel unable to redeploy to S1.</li> <li>g. Forwards list of personnel redeploying as individuals.</li> <li>h. Directs personnel to complete personnel and administrative requirements for redeployment.</li> <li>i. Approves award and decoration recommendations.</li> <li>j. Coordinates with S1 for personnel and administrative support.</li> <li>k. Briefs higher headquarters commander on status of personnel and administrative actions.</li> </ul>		
<ol> <li>Headquarters supervises redeployment personnel and administrative actions.         <ul> <li>Develops unit personnel and administrative processing schedule based on the redeployment movement plan, S1 soldier readiness processing schedule, and commander's guidance.</li> <li>Distributes unit personnel and administrative processing schedule to platoons and sections.</li> </ul> </li> </ol>		

TASK STEPS AND PERFORMANCE MEASURES	GO	NO-GO
c. Monitors personnel and administrative processing to ensure personnel		
complete actions.		
d. Verifies redeployment records are updated prior to soldier's departure from		
theater.		
3. Headquarters performs personnel redeployment processing functions.		
a. Identifies course of action for soldiers not eligible for redeployment, to		
include temporary gaining command, transfer procedures, and		
administrative requirements.		
<li>b. Provides list of soldiers eligible and not eligible for redeployment.</li>		
<ul> <li>Provides redeploying soldiers medical, dental, and personnel records for redeployment processing.</li> </ul>		
d. Provides necessary forms to unit personnel for redeployment processing.		
<ul> <li>Dispatches all soldiers updated records back to the unit's home station before soldiers depart.</li> </ul>		
f. Sends records to home station on different conveyance as soldiers.		
g. Completes personnel and administrative requirements for deployment.		
h. Prepares passenger manifest.		
i. Processes recommendations for decorations and awards.		
j. Completes evaluation reports for eligible soldiers who are scheduled to		
redeploy individually.		
k. Inputs status changes and other actions to pay and personnel systems.		
I. Coordinates with the S1for personnel and administrative support.		
m. Briefs commander on personnel and administrative actions.		
* 4. Supervise personnel and administrative actions.		
a. Direct personnel to complete personnel and administrative actions.		
b. Monitor personnel and administrative processing to ensure personnel		
complete all administrative actions.		
c. Submit performance reports, award and decoration recommendations, and		
other personnel actions to the commander for approval/certification.		
d. Coordinate with unit headquarters for personnel and administrative support.		
e. Submit records and reports to unit headquarters in accordance with the		
redeployment movement plan.		
f. Brief commander on personnel and administrative actions.		
<ul> <li>Brief personnel on personnel and administrative requirements.</li> </ul>		

TASK PERFORMANCE / EVALUATION SUMMARY BLOCK							
ITERATION	1	2	3	4	5	М	TOTAL
TOTAL TASK STEPS EVALUATED							
TOTAL TASK STEPS "GO"							
TRAINING STATUS "GO"/"NO-GO"							

## SUPPORTING INDIVIDUAL TASKS

Task Number	Task Title	References
805C-PAD-2044(SL2	Recommend Individual for Award and/or	STP 21-24-SMCT
	Decoration	
805C-PAD-2461(SL2	Maintain Accountability of Personnel (Status	STP 21-24-SMCT
	Report)	

## SUPPORTING COLLECTIVE TASKS: NONE

#### **OPFOR TASKS AND STANDARDS**

**TASK:** Conduct Aerial Reconnaissance (34-OPFOR-1007)

**CONDITION:** OPFOR HQ requires intelligence on the location and identification of enemy elements. Aircraft is dispatched to take photographs and conduct a visual inspection of enemy area.

ELEMENTS: COMPANY COMPANY HEADQUARTERS THREE C&J PLT HQ EW PLT HQ AIR RECON PLATOON HQ EW PLATOON HQ

**TASK:** Perform Redeployment Training Activities (63-2-8015.34-0001)<br/>(FM 100-17)(FM 100-17)(HANDBOOK REF 97-1)

ITERATION:	1	2	3	4	5	М	(Circle)
COMMANDER/LEADER ASSESSMENT:				Р	U		(Circle)

**CONDITIONS:** The unit is preparing for redeployment to home station. Sufficient time exists for the unit to conduct redeployment training. Training support is available to train unit personnel in customs, US Department of Agriculture, and other redeployment requirements. Training is conducted in the tactical assembly area/redeployment assembly area. The redeployment movement plan, higher headquarters redeployment operations order, and training records are available. The unit has a movement officer and alternate. The unit is redeploying as part of a higher headquarters redeployment. Redeployment training activities are performed day or night under all environmental conditions. Some iterations of this task should be performed in MOPP4.

**TASK STANDARDS:** Redeployment training was accomplished in accordance with the training schedule and commander's guidance.

TASK STEPS AND PERFORMANCE MEASURES	GO	NO-GO
<ul> <li>* 1. Commander directs redeployment training activities.</li> <li>a. Identifies redeployment training requirements by reviewing the redeployment movement plan and higher headquarters redeployment operations order in coordination with the higher headquarters staff personnel.</li> </ul>		
<ul> <li>b. Directs training officer to develop a unit training schedule to correct training deficiencies.</li> <li>c. Designates personnel to receive redeployment training.</li> <li>d. Briefs higher headquarters commander on status of redeployment training.</li> <li>e. Completes verification statement and checklists indicating the status of the unit.</li> </ul>		
<ul> <li>* 2. Training officer/noncommissioned officer supervises redeployment training activities.</li> <li>a. Develops training schedule based on redeployment operations order, specialized training requirements identified by higher headquarters, and commander's guidance.</li> <li>b. Coordinates with S2/S3 for training support.</li> <li>c. Provides training schedule to S2/S3 and unit leaders.</li> <li>d. Provides stress control and family support reorientation briefings and higher headquarters directives.</li> <li>e. Ensures appropriate training is provided to personnel.</li> <li>f. Briefs commander on status of redeployment training.</li> </ul>		
<ul> <li>* 3. Perform redeployment training activities.</li> <li>a. Coordinate with unit movement officer for required training support.</li> <li>b. Conduct training in accordance with training schedule.</li> <li>c. Annotate training results on individual and team training records.</li> </ul>		

TASK PERFORMANCE / EVALUATION SUMMARY BLOCK							
ITERATION	1	2	3	4	5	М	TOTAL
TOTAL TASK STEPS EVALUATED							
TOTAL TASK STEPS "GO"							
TRAINING STATUS "GO"/"NO-GO"							

#### SUPPORTING INDIVIDUAL TASKS

Task Number 805C-PAD-1245(SL4	<b>Task Title</b> Support Unit And Family Readiness Through The Army Family Team Building (AFTB)	References STP 21-24-SMCT
805C-PAD-2461(SL2	Program Maintain Accountability of Personnel (Status Report)	STP 21-24-SMCT

## SUPPORTING COLLECTIVE TASKS: NONE

#### **OPFOR TASKS AND STANDARDS**

TASK: Conduct Aerial Reconnaissance (34-OPFOR-1007)

**CONDITION:** OPFOR HQ requires intelligence on the location and identification of enemy elements. Aircraft is dispatched to take photographs and conduct a visual inspection of enemy area.

#### ELEMENTS: COMPANY COMPANY HEADQUARTERS

**TASK:** Perform Redeployment Supply Activities (63-2-8016.34-0001)<br/>(FM 100-17)(HANDBOOK REF 97-1)

ITERATION:	1	2	3	4	5	М	(Circle)
COMMANDER/LEADER ASSESSMENT:			Т	Р	U		(Circle)

**CONDITIONS:** The unit is preparing for redeployment to home station. Vehicles, equipment, and supplies are available to resupply units redeploying. Redeployment supply activities are accomplished in the tactical assembly area and redeployment assembly area. The tactical standing operating procedure, redeployment movement plan, and higher headquarters redeployment operations order are available. The unit is redeploying as part of a higher headquarters deployment. Redeployment supply activities are performed day or night under all environmental conditions. Some iterations of this task should be performed in MOPP4.

**TASK STANDARDS:** Redeployment supply activities were accomplished in accordance with the redeployment movement plan, tactical standing operating procedures, higher headquarters redeployment operations order, and commander's guidance.

TASK STEPS AND PERFORMANCE MEASURES	GO	NO-GO
<ul> <li>* 1. Commander directs redeployment supply activities. <ul> <li>a. Identifies vehicles and equipment to be left in country.</li> <li>b. Identifies vehicles and equipment required to reconstitute the unit before or after redeployment.</li> <li>c. Coordinates with S4 for issue of vehicles, equipment, and supplies required to resupply the unit.</li> <li>d. Identifies supplies and equipment needed to redeploy to home station by reviewing the redeployment movement plan, redeployment operations order, and coordination with S4.</li> <li>e. Directs unit leaders to turn-in vehicles, ammunition, supplies, and equipment to be left in country.</li> <li>f. Directs unit leaders to provide supply and equipment requests to supply section.</li> <li>g. Directs supply section to turn-in excess supplies and equipment.</li> </ul> </li> </ul>		
<ul> <li>g. Directs supply section to turn-in excess supplies and equipment.</li> <li>h. Inspects area and facilities to ensure excess vehicles, equipment, and supplies have been turned-in.</li> <li>i. Briefs higher headquarters commander on supply status.</li> <li>2. Perform redeployment supply activities.</li> <li>a. Identify shortages of vehicles, supplies, and equipment by conducting inventories and reviewing deployment equipment list.</li> <li>b. Identify shortages by inventorying organizational clothing and individual equipment.</li> </ul>		
<ul> <li>c. Submit requests for vehicles, supplies, and equipment to supply section.</li> <li>3. Headquarters provides supply support. <ul> <li>a. Provides a copy of the deployment equipment list to platoons and sections.</li> <li>b. Submits request for supplies and equipment to S4.</li> <li>c. Coordinates with S4 to resolve, cancel, or validate outstanding requisitions.</li> <li>d. Submits changes of the "ship to" address to reflect home station address for all outstanding requisitions.</li> </ul> </li> </ul>		

TASK STEPS AND PERFORMANCE MEASURES	GO	NO-GO
<ul> <li>Coordinates with commander or S4 for transportation and material handling equipment support to turn-in, pick-up, issue, and/or pack ammunition, equipment, and supplies.</li> </ul>		
<ol> <li>Coordinates with S4 for customs and US Department of Agriculture inspection schedule and procedures.</li> </ol>		
<ul> <li>Inspects issued vehicles and equipment for serviceability and completeness.</li> </ul>		
<ul> <li>h. Issues vehicles, equipment, and supplies to appropriate platoons/sections.</li> <li>i. Secures unissued supplies and equipment.</li> </ul>		
<ul> <li>j. Turns in equipment, supplies, and hazardous material to designated facility.</li> <li>k. Briefs commander on supply status.</li> </ul>		

TASK PERFORMANCE / EVALUATION SUMMARY BLOCK							
ITERATION	1	2	3	4	5	М	TOTAL
TOTAL TASK STEPS EVALUATED							
TOTAL TASK STEPS "GO"							
TRAINING STATUS "GO"/"NO-GO"							

#### SUPPORTING INDIVIDUAL TASKS

Task Number	Task Title	References
091-CLT-3009(SL4)	Supervise Maintenance Operations	STP 21-24-SMCT
091-CLT-4029(SL2)	Supervise Preventive Maintenance Checks and Services (PMCS)	STP 21-24-SMCT
101-92Y-0001(SL4)	Supervise Supply Activities	STP 21-24-SMCT

## SUPPORTING COLLECTIVE TASKS: NONE

## **OPFOR TASKS AND STANDARDS**

TASK: Conduct Aerial Reconnaissance (34-OPFOR-1007)

**CONDITION:** OPFOR HQ requires intelligence on the location and identification of enemy elements. Aircraft is dispatched to take photographs and conduct a visual inspection of enemy area.

ELEMENTS: COMPANY COMPANY HEADQUARTERS THREE C&J PLT HQ EW PLT HQ AIR RECON PLATOON HQ EW PLATOON HQ

**TASK:** Perform Redeployment Maintenance Activities (63-2-8017.34-0001)<br/>(FM 100-17)(FM 100-17)(HANDBOOK REF 97-1)

ITERATION:	1	2	3	4	5	М	(Circle)
COMMANDER/LEADER ASSESSMENT:				Р	U		(Circle)

**CONDITIONS:** The unit is preparing for redeployment to home station. A motor officer has been designated by the commander. Required tools, equipment, and personnel are available. Maintenance support teams are available in the tactical assembly area and redeployment assembly area. The maintenance standing operating procedures is available. The unit is redeploying as part of a higher headquarters redeployment. Redeployment maintenance is performed day or night under all environmental conditions. Some iterations of this task should be performed in MOPP4.

**TASK STANDARDS:** Redeployment maintenance was accomplished in accordance with the maintenance standing operating procedures and commander's guidance.

TASK STEPS AND PERFORMANCE MEASURES	GO	NO-GO
<ul> <li>* 1. Commander directs redeployment maintenance activities. <ul> <li>a. Identifies redeployment maintenance requirements.</li> <li>b. Monitors maintenance activities for compliance with the maintenance standing operating procedures and commander's guidance.</li> <li>c. Approves the use of controlled exchange when required repair parts are not available.</li> <li>d. Checks material condition status report for accuracy and completeness.</li> <li>e. Forwards material condition status report to the S4.</li> <li>f. Coordinates with S4 for maintenance support.</li> <li>g. Prioritizes repair of vehicles and equipment.</li> <li>h. Enforces safety procedures.</li> <li>i. Enforces environmental stewardship procedures.</li> </ul> </li> </ul>		
<ul> <li>* 2. Motor officer and/or motor sergeant supervises redeployment maintenance activities.</li> <li>a. Identifies unit operational readiness levels by reviewing vehicle and equipment status reports, preventive maintenance checks and services, and redeployment maintenance checks.</li> <li>b. Prepares material condition status report in accordance with AR 220-1 and AR 700-138.</li> <li>c. Submits current material condition status report to commander.</li> <li>d. Submits request for Maintenance Support Teams (MSTs) to commander.</li> <li>e. Submits request for controlled exchanges to commander for approval.</li> <li>f. Designates unit maintenance personnel to assist MSTs.</li> <li>g. Directs calibration of tools.</li> <li>h. Verifies prescribed load list inventory by conducting spot checks.</li> <li>i. Verifies completion of repairs by reviewing maintenance records.</li> <li>j. Coordinates with S4 to identify status of vehicles and equipment in support maintenance.</li> </ul>		

TASK STEPS AND PERFORMANCE MEASURES	GO	NO-GO
<ul> <li>k. Coordinates with S4 for disposition instructions for nonrepairable vehicles.</li> <li>l. Briefs the commander on maintenance status of vehicles and equipment.</li> <li>m. Issues and/or reissues military drivers and equipment licenses to unit personnel.</li> <li>n. Enforces safety procedures.</li> <li>o. Enforces environmental stewardship procedures.</li> </ul>		
<ol> <li>Headquarters performs organizational maintenance activities.         <ul> <li>Calibrates tools.</li> <li>Inspects equipment in accordance with technical manuals.</li> <li>Records all deficiencies on equipment inspection worksheets.</li> <li>Corrects unit-level maintenance deficiencies.</li> <li>Forwards requests for direct support maintenance to the supporting maintenance facility.</li> <li>Requests required repair.</li> <li>Repairs equipment.</li> <li>Requests approval for controlled exchange through motor officer or sergeant when required repair parts are not available.</li> <li>Performs controlled exchange.</li> <li>Performs final inspection to ensure quality control of repairs.</li> <li>Conducts inventory of prescribed load list to confirm shortages.</li> <li>Submits request for prescribed load list replenishment to motor sergeant.</li> <li>Reforms technical inspections of replacement equipment.</li> <li>Releases equipment to appropriate platoon or section.</li> <li>Employs safety procedures.</li> <li>Employs environmental stewardship procedures.</li> </ul> </li> </ol>		
<ul> <li>4. Headquarters conducts transactions with MST.</li> <li>a. Identifies vehicles and equipment that require MST support.</li> <li>b. Prepares required documentation for submission to MST.</li> <li>c. Delivers vehicles and equipment to MST.</li> <li>d. Picks up equipment from MST upon notification repairs are completed.</li> <li>e. Notifies owning element to pick up vehicles and equipment.</li> </ul>		
<ul> <li>* 5. Supervise redeployment operator maintenance activities.</li> <li>a. Monitor performance of preventive maintenance checks and services and redeployment maintenance.</li> <li>b. Inspect vehicles, weapons, and equipment to ensure compliance with appropriate technical manuals and commander's guidance.</li> <li>c. Provide input for material condition status report to motor officer.</li> <li>d. Enforce safety procedures.</li> <li>e. Enforce environmental stewardship procedures.</li> </ul>		

TASK PERFORMANCE / EVALUATION SUMMARY BLOCK								
ITERATION	1	2	3	4	5	М	TOTAL	
TOTAL TASK STEPS EVALUATED								
TOTAL TASK STEPS "GO"								
TRAINING STATUS "GO"/"NO-GO"								

# SUPPORTING INDIVIDUAL TASKS

Task Number	Task Title	References
091-CLT-3009(SL4)	Supervise Maintenance Operations	STP 21-24-SMCT
091-CLT-4029(SL2)	Supervise Preventive Maintenance Checks and Services (PMCS)	STP 21-24-SMCT
850-001-2000(SL2)	Employ Accident Prevention Measures and Risk Mgt Process	STP 21-24-SMCT

#### SUPPORTING COLLECTIVE TASKS: NONE

#### OPFOR TASKS AND STANDARDS

TASK: Conduct Aerial Reconnaissance (34-OPFOR-1007)

**CONDITION:** OPFOR HQ requires intelligence on the location and identification of enemy elements. Aircraft is dispatched to take photographs and conduct a visual inspection of enemy area.

**STANDARD:** Located and photographed enemy positions in assigned sectors, to include: support and storage bases and command and control facilities. Visual checks were conducted when possible. The enemy was not engaged. Priority Intelligence Requests and other Information Requirements were reported to OPFOR HQ.

ELEMENTS: COMPANY COMPANY HEADQUARTERS THREE C&J PLT HQ EW PLT HQ AIR RECON PLATOON HQ EW PLATOON HQ

# **TASK:** Prepare Vehicles and Equipment for Redeployment (63-2-8018.34-0001)<br/>(FM 100-17)(FM 100-17)(HANDBOOK REF 97-1)

ITERATION:	1	2	3	4	5	Μ	(Circle)
COMMANDER/LEADER ASSESSM	IENT:		Т	Р	U		(Circle)

**CONDITIONS:** The unit receives a movement directive to redeploy to home station. Preparation of vehicles and equipment for redeployment is performed in the tactical/redeployment assembly area and aerial/seaport of embarkation unit marshalling area. A railhead is available. Packing and crating; weighing and loading; vehicle and equipment cleaning; and rail loading teams have been designated. Transportation support, railcars, weighing scales, packing materials, material handling equipment, shipping containers, inserts, pallets and other equipment preparation and loading materials are available. The movement directive, redeployment movement plan and higher headquarters redeployment operations order are available. The unit has a Unit movement officer and alternate. The unit is redeploying as part of a higher headquarters redeployment. Equipment preparation is performed day or night under all environmental conditions. Some iterations of this task should be performed in MOPP4.

**TASK STANDARDS:** Vehicles and equipment were prepared for redeployment and loaded for movement to aerial/seaport of embarkation in accordance with the redeployment movement plan and commander's guidance.

TASK STEPS AND PERFORMANCE MEASURES	GO	NO-GO
<ul> <li>* 1. Commander directs vehicle and equipment preparation activities. <ul> <li>a. Identifies equipment and supplies to be redeployed.</li> <li>b. Identifies personnel, equipment, and vehicles scheduled to move to the aerial/seaport of embarkation (A/SPOE) by road or rail.</li> <li>c. Designates a unit marshalling area.</li> <li>d. Coordinates with S2/S3 for US Department of Agriculture and customs contact team support.</li> <li>e. Coordinates with S4 for transportation support to A/SPOE.</li> <li>f. Inspects area to ensure all excess vehicles, equipment, and supplies have been turned-in.</li> <li>g. Notifies S2/S3 when vehicles and containers are loaded and ready to move.</li> </ul> </li> </ul>		
<ul> <li>* 2. Unit movement officer supervises vehicle and equipment preparation activities. <ul> <li>a. Coordinates with theater army movement control activity/movement control team and the transportation coordinator's automated command &amp; control information system site for deployment equipment list, military shipping labels, and documents.</li> </ul> </li> <li>NOTE: If the unit did not deploy with a deployment equipment list produced by the transportation coordinator's automated command &amp; control information system, a deployment equipment list will be generated based on the unit property book and vehicle and secondary load lists.</li> <li>b. Updates automated unit equipment list (AUEL) to reflect vehicles, equipment, and supplies to be redeployed.</li> <li>c. Updates AUEL to reflect actual weights.</li> </ul>		

<ul> <li>d. Inputs updated AUEL into the transportation coordinator's automated command &amp; control information system.</li> <li>e. Provides theater army movement control activity/movement control team and/or S4 with information on oversize and overweight vehicles, equipment, and cargo requiring special handling.</li> <li>f. Coordinates with transportation coordinator's automated command &amp; control information system site for deployment equipment list, blocking, bracing, packing, crating, and tie-down material requirements lists; vehicle/rail loading plans and schedules; special hauling permit requests; military shipping labels; and convoy clearance requests.</li> <li>g. Coordinates with S4 for packing materials, weighing scales, material handling equipment, containers, inserts, pallets, and other equipment preparation and loading materials.</li> <li>h. Coordinates with S4 for radio frequency tags for sensitive/classified cargo.</li> <li>i. Coordinates with US Department of Agriculture and customs contact team leaders for vehicle and equipment packing, loading, and cleaning instructions early in the preparation process.</li> <li>j. Provides unit leaders with redeployment forms, shipping labels, and documents.</li> <li>l. Coordinates container pick-up with S4.</li> <li>m. Provides special instructions to packing and crating teams.</li> <li>n. Provides container packing schedule to unit leaders and customs contact team.</li> <li>o. Identifies transportation support requirements.</li> <li>p. Coordinates with S4 for movement of vehicles and equipment to rail loading site.</li> <li>q. Provides rail-loading plan to rail loading team chief.</li> <li>r. Provides rail-loading plan to rail loading team chief.</li> <li>r. Provides rail-loading team proper tools to conduct rail load out.</li> </ul>
<ul> <li>command &amp; control information system.</li> <li>Provides theater army movement control activity/movement control team and/or S4 with information on oversize and overweight vehicles, equipment, and cargo requiring special handling.</li> <li>Coordinates with transportation coordinator's automated command &amp; control information system site for deployment equipment list, blocking, bracing, packing, crating, and tie-down material requirements lists; vehicle/rail loading plans and schedules; special hauling permit requests; military shipping labels; and convoy clearance requests.</li> <li>Coordinates with S4 for packing materials, weighing scales, material handling equipment, containers, inserts, pallets, and other equipment preparation and loading materials.</li> <li>Coordinates with US Department of Agriculture and customs contact team leaders for vehicle and equipment packing, loading, and cleaning instructions early in the preparation process.</li> <li>Provides unit leaders with redeployment forms, shipping labels, and documents.</li> <li>Coordinates container pick-up with S4.</li> <li>Provides special instructions to packing and crating teams.</li> <li>Provides special instructions to packing and crating teams.</li> <li>Provides container packing schedule to unit leaders and customs contact team.</li> <li>Identifies transportation support requirements.</li> <li>Coordinates with S4 for movement of vehicles and equipment to rail loading site.</li> <li>Provides rail-loading plan to rail loading team chief.</li> <li>Provides rail loading team proper tools to conduct rail load out.</li> </ul>
<ul> <li>e. Provides theater army movement control activity/movement control team and/or S4 with information on oversize and overweight vehicles, equipment, and cargo requiring special handling.</li> <li>f. Coordinates with transportation coordinator's automated command &amp; control information system site for deployment equipment list, blocking, bracing, packing, crating, and tie-down material requirements lists; vehicle/rail loading plans and schedules; special hauling permit requests; military shipping labels; and convoy clearance requests.</li> <li>g. Coordinates with S4 for packing materials, weighing scales, material handling equipment, containers, inserts, pallets, and other equipment preparation and loading materials.</li> <li>h. Coordinates with S4 for radio frequency tags for sensitive/classified cargo.</li> <li>i. Coordinates with US Department of Agriculture and customs contact team leaders for vehicle and equipment packing, loading, and cleaning instructions early in the preparation process.</li> <li>j. Provides unit leaders with a vehicle and equipment-cleaning schedule.</li> <li>k. Provides unit leaders with redeployment forms, shipping labels, and documents.</li> <li>l. Coordinates container pick-up with S4.</li> <li>m. Provides special instructions to packing and crating teams.</li> <li>n. Provides container packing schedule to unit leaders and customs contact team.</li> <li>o. Identifies transportation support requirements.</li> <li>p. Coordinates with S4 for movement of vehicles and equipment to rail loading site.</li> <li>q. Provides rail-loading plan to rail loading team chief.</li> <li>f. Provides rail loading team proper tools to conduct rail load out.</li> </ul>
<ul> <li>and cargo requiring special handling.</li> <li>f. Coordinates with transportation coordinator's automated command &amp; control information system site for deployment equipment list, blocking, bracing, packing, crating, and tie-down material requirements lists; vehicle/rail loading plans and schedules; special hauling permit requests; military shipping labels; and convoy clearance requests.</li> <li>g. Coordinates with S4 for packing materials, weighing scales, material handling equipment, containers, inserts, pallets, and other equipment preparation and loading materials.</li> <li>h. Coordinates with S4 for radio frequency tags for sensitive/classified cargo.</li> <li>i. Coordinates with US Department of Agriculture and customs contact team leaders for vehicle and equipment packing, loading, and cleaning instructions early in the preparation process.</li> <li>j. Provides unit leaders with a vehicle and equipment-cleaning schedule.</li> <li>k. Provides unit leaders with redeployment forms, shipping labels, and documents.</li> <li>l. Coordinates container pick-up with S4.</li> <li>m. Provides special instructions to packing and crating teams.</li> <li>n. Provides container packing schedule to unit leaders and customs contact team.</li> <li>o. Identifies transportation support requirements.</li> <li>p. Coordinates with S4 for movement of vehicles and equipment to rail loading site.</li> <li>q. Provides rail-loading plan to rail loading team chief.</li> <li>r. Provides rail loading team proper tools to conduct rail load out.</li> </ul>
<ul> <li>f. Coordinates with transportation coordinator's automated command &amp; control information system site for deployment equipment list, blocking, bracing, packing, crating, and tie-down material requirements lists; vehicle/rail loading plans and schedules; special hauling permit requests; military shipping labels; and convoy clearance requests.</li> <li>g. Coordinates with S4 for packing materials, weighing scales, material handling equipment, containers, inserts, pallets, and other equipment preparation and loading materials.</li> <li>h. Coordinates with S4 for radio frequency tags for sensitive/classified cargo.</li> <li>i. Coordinates with US Department of Agriculture and customs contact team leaders for vehicle and equipment packing, loading, and cleaning instructions early in the preparation process.</li> <li>j. Provides unit leaders with a vehicle and equipment-cleaning schedule.</li> <li>k. Provides unit leaders with F4.</li> <li>m. Provides container pick-up with S4.</li> <li>m. Provides special instructions to packing and crating teams.</li> <li>n. Provides container packing schedule to unit leaders and customs contact team.</li> <li>o. Identifies transportation support requirements.</li> <li>p. Coordinates with S4 for movement of vehicles and equipment to rail loading site.</li> <li>q. Provides rail-loading plan to rail loading team chief.</li> <li>r. Provides rail loading team proper tools to conduct rail load out.</li> </ul>
<ul> <li>control information system site for deployment equipment list, blocking, bracing, packing, crating, and tie-down material requirements lists; vehicle/rail loading plans and schedules; special hauling permit requests; military shipping labels; and convoy clearance requests.</li> <li>g. Coordinates with S4 for packing materials, weighing scales, material handling equipment, containers, inserts, pallets, and other equipment preparation and loading materials.</li> <li>h. Coordinates with S4 for radio frequency tags for sensitive/classified cargo.</li> <li>i. Coordinates with US Department of Agriculture and customs contact team leaders for vehicle and equipment packing, loading, and cleaning instructions early in the preparation process.</li> <li>j. Provides unit leaders with a vehicle and equipment-cleaning schedule.</li> <li>k. Provides unit leaders with redeployment forms, shipping labels, and documents.</li> <li>l. Coordinates container pick-up with S4.</li> <li>m. Provides special instructions to packing and crating teams.</li> <li>n. Provides container packing schedule to unit leaders and customs contact team.</li> <li>o. Identifies transportation support requirements.</li> <li>p. Coordinates with S4 for movement of vehicles and equipment to rail loading site.</li> <li>q. Provides rail-loading plan to rail loading team chief.</li> <li>r. Provides rail loading team proper tools to conduct rail load out.</li> </ul>
<ul> <li>bracing, packing, crating, and tie-down material requirements lists;</li> <li>vehicle/rail loading plans and schedules; special hauling permit requests;</li> <li>military shipping labels; and convoy clearance requests.</li> <li>g. Coordinates with S4 for packing materials, weighing scales, material handling equipment, containers, inserts, pallets, and other equipment preparation and loading materials.</li> <li>h. Coordinates with S4 for radio frequency tags for sensitive/classified cargo.</li> <li>i. Coordinates with US Department of Agriculture and customs contact team leaders for vehicle and equipment packing, loading, and cleaning instructions early in the preparation process.</li> <li>j. Provides unit leaders with a vehicle and equipment-cleaning schedule.</li> <li>k. Provides unit leaders with redeployment forms, shipping labels, and documents.</li> <li>l. Coordinates container pick-up with S4.</li> <li>m. Provides special instructions to packing and crating teams.</li> <li>n. Provides container packing schedule to unit leaders and customs contact team.</li> <li>o. Identifies transportation support requirements.</li> <li>p. Coordinates with S4 for movement of vehicles and equipment to rail loading site.</li> <li>q. Provides rail-loading plan to rail loading team chief.</li> <li>r. Provides rail loading team proper tools to conduct rail load out.</li> </ul>
<ul> <li>vehicle/rail loading plans and schedules; special hauling permit requests; military shipping labels; and convoy clearance requests.</li> <li>g. Coordinates with S4 for packing materials, weighing scales, material handling equipment, containers, inserts, pallets, and other equipment preparation and loading materials.</li> <li>h. Coordinates with S4 for radio frequency tags for sensitive/classified cargo.</li> <li>i. Coordinates with US Department of Agriculture and customs contact team leaders for vehicle and equipment packing, loading, and cleaning instructions early in the preparation process.</li> <li>j. Provides unit leaders with a vehicle and equipment-cleaning schedule.</li> <li>k. Provides unit leaders with redeployment forms, shipping labels, and documents.</li> <li>l. Coordinates container pick-up with S4.</li> <li>m. Provides special instructions to packing and crating teams.</li> <li>n. Provides container packing schedule to unit leaders and customs contact team.</li> <li>o. Identifies transportation support requirements.</li> <li>p. Coordinates with S4 for movement of vehicles and equipment to rail loading site.</li> <li>q. Provides rail-loading plan to rail loading team chief.</li> <li>r. Provides rail loading team proper tools to conduct rail load out.</li> </ul>
<ul> <li>military shipping labels; and convoy clearance requests.</li> <li>g. Coordinates with S4 for packing materials, weighing scales, material handling equipment, containers, inserts, pallets, and other equipment preparation and loading materials.</li> <li>h. Coordinates with S4 for radio frequency tags for sensitive/classified cargo.</li> <li>i. Coordinates with US Department of Agriculture and customs contact team leaders for vehicle and equipment packing, loading, and cleaning instructions early in the preparation process.</li> <li>j. Provides unit leaders with a vehicle and equipment-cleaning schedule.</li> <li>k. Provides unit leaders with redeployment forms, shipping labels, and documents.</li> <li>l. Coordinates container pick-up with S4.</li> <li>m. Provides container packing schedule to unit leaders and customs contact team.</li> <li>o. Identifies transportation support requirements.</li> <li>p. Coordinates with S4 for movement of vehicles and equipment to rail loading site.</li> <li>q. Provides rail-loading plan to rail loading team chief.</li> <li>r. Provides rail loading team proper tools to conduct rail load out.</li> </ul>
<ul> <li>g. Coordinates with S4 for packing materials, weighing scales, material handling equipment, containers, inserts, pallets, and other equipment preparation and loading materials.</li> <li>h. Coordinates with S4 for radio frequency tags for sensitive/classified cargo.</li> <li>i. Coordinates with US Department of Agriculture and customs contact team leaders for vehicle and equipment packing, loading, and cleaning instructions early in the preparation process.</li> <li>j. Provides unit leaders with a vehicle and equipment-cleaning schedule.</li> <li>k. Provides unit leaders with redeployment forms, shipping labels, and documents.</li> <li>l. Coordinates container pick-up with S4.</li> <li>m. Provides special instructions to packing and crating teams.</li> <li>n. Provides container packing schedule to unit leaders and customs contact team.</li> <li>o. Identifies transportation support requirements.</li> <li>p. Coordinates with S4 for movement of vehicles and equipment to rail loading site.</li> <li>q. Provides rail-loading plan to rail loading team chief.</li> <li>r. Provides rail loading team proper tools to conduct rail load out.</li> </ul>
<ul> <li>handling equipment, containers, inserts, pallets, and other equipment preparation and loading materials.</li> <li>h. Coordinates with S4 for radio frequency tags for sensitive/classified cargo.</li> <li>i. Coordinates with US Department of Agriculture and customs contact team leaders for vehicle and equipment packing, loading, and cleaning instructions early in the preparation process.</li> <li>j. Provides unit leaders with a vehicle and equipment-cleaning schedule.</li> <li>k. Provides unit leaders with redeployment forms, shipping labels, and documents.</li> <li>l. Coordinates container pick-up with S4.</li> <li>m. Provides special instructions to packing and crating teams.</li> <li>n. Provides container packing schedule to unit leaders and customs contact team.</li> <li>o. Identifies transportation support requirements.</li> <li>p. Coordinates with S4 for movement of vehicles and equipment to rail loading site.</li> <li>q. Provides rail-loading plan to rail loading team chief.</li> <li>r. Provides rail loading team proper tools to conduct rail load out.</li> </ul>
<ul> <li>preparation and loading materials.</li> <li>h. Coordinates with S4 for radio frequency tags for sensitive/classified cargo.</li> <li>i. Coordinates with US Department of Agriculture and customs contact team leaders for vehicle and equipment packing, loading, and cleaning instructions early in the preparation process.</li> <li>j. Provides unit leaders with a vehicle and equipment-cleaning schedule.</li> <li>k. Provides unit leaders with redeployment forms, shipping labels, and documents.</li> <li>l. Coordinates container pick-up with S4.</li> <li>m. Provides special instructions to packing and crating teams.</li> <li>n. Provides container packing schedule to unit leaders and customs contact team.</li> <li>o. Identifies transportation support requirements.</li> <li>p. Coordinates with S4 for movement of vehicles and equipment to rail loading site.</li> <li>q. Provides rail-loading plan to rail loading team chief.</li> <li>r. Provides rail loading team proper tools to conduct rail load out.</li> </ul>
<ul> <li>h. Coordinates with S4 for radio frequency tags for sensitive/classified cargo.</li> <li>i. Coordinates with US Department of Agriculture and customs contact team leaders for vehicle and equipment packing, loading, and cleaning instructions early in the preparation process.</li> <li>j. Provides unit leaders with a vehicle and equipment-cleaning schedule.</li> <li>k. Provides unit leaders with redeployment forms, shipping labels, and documents.</li> <li>l. Coordinates container pick-up with S4.</li> <li>m. Provides special instructions to packing and crating teams.</li> <li>n. Provides container packing schedule to unit leaders and customs contact team.</li> <li>o. Identifies transportation support requirements.</li> <li>p. Coordinates with S4 for movement of vehicles and equipment to rail loading site.</li> <li>q. Provides rail-loading plan to rail loading team chief.</li> <li>r. Provides rail loading team proper tools to conduct rail load out.</li> </ul>
<ul> <li>i. Coordinates with US Department of Agriculture and customs contact team leaders for vehicle and equipment packing, loading, and cleaning instructions early in the preparation process.</li> <li>j. Provides unit leaders with a vehicle and equipment-cleaning schedule.</li> <li>k. Provides unit leaders with redeployment forms, shipping labels, and documents.</li> <li>l. Coordinates container pick-up with S4.</li> <li>m. Provides special instructions to packing and crating teams.</li> <li>n. Provides container packing schedule to unit leaders and customs contact team.</li> <li>o. Identifies transportation support requirements.</li> <li>p. Coordinates with S4 for movement of vehicles and equipment to rail loading site.</li> <li>q. Provides rail-loading plan to rail loading team chief.</li> <li>r. Provides rail loading team proper tools to conduct rail load out.</li> </ul>
<ul> <li>leaders for vehicle and equipment packing, loading, and cleaning instructions early in the preparation process.</li> <li>j. Provides unit leaders with a vehicle and equipment-cleaning schedule.</li> <li>k. Provides unit leaders with redeployment forms, shipping labels, and documents.</li> <li>l. Coordinates container pick-up with S4.</li> <li>m. Provides special instructions to packing and crating teams.</li> <li>n. Provides container packing schedule to unit leaders and customs contact team.</li> <li>o. Identifies transportation support requirements.</li> <li>p. Coordinates with S4 for movement of vehicles and equipment to rail loading site.</li> <li>q. Provides rail-loading plan to rail loading team chief.</li> <li>r. Provides rail loading team proper tools to conduct rail load out.</li> </ul>
<ul> <li>instructions early in the preparation process.</li> <li>j. Provides unit leaders with a vehicle and equipment-cleaning schedule.</li> <li>k. Provides unit leaders with redeployment forms, shipping labels, and documents.</li> <li>l. Coordinates container pick-up with S4.</li> <li>m. Provides special instructions to packing and crating teams.</li> <li>n. Provides container packing schedule to unit leaders and customs contact team.</li> <li>o. Identifies transportation support requirements.</li> <li>p. Coordinates with S4 for movement of vehicles and equipment to rail loading site.</li> <li>q. Provides rail-loading plan to rail loading team chief.</li> <li>r. Provides rail loading team proper tools to conduct rail load out.</li> </ul>
<ul> <li>j. Provides unit leaders with a vehicle and equipment-cleaning schedule.</li> <li>k. Provides unit leaders with redeployment forms, shipping labels, and documents.</li> <li>l. Coordinates container pick-up with S4.</li> <li>m. Provides special instructions to packing and crating teams.</li> <li>n. Provides container packing schedule to unit leaders and customs contact team.</li> <li>o. Identifies transportation support requirements.</li> <li>p. Coordinates with S4 for movement of vehicles and equipment to rail loading site.</li> <li>q. Provides rail-loading plan to rail loading team chief.</li> <li>r. Provides rail loading team proper tools to conduct rail load out.</li> </ul>
<ul> <li>k. Provides unit leaders with redeployment forms, shipping labels, and documents.</li> <li>I. Coordinates container pick-up with S4.</li> <li>m. Provides special instructions to packing and crating teams.</li> <li>n. Provides container packing schedule to unit leaders and customs contact team.</li> <li>o. Identifies transportation support requirements.</li> <li>p. Coordinates with S4 for movement of vehicles and equipment to rail loading site.</li> <li>q. Provides rail-loading plan to rail loading team chief.</li> <li>r. Provides rail loading team proper tools to conduct rail load out.</li> </ul>
<ul> <li>documents.</li> <li>I. Coordinates container pick-up with S4.</li> <li>m. Provides special instructions to packing and crating teams.</li> <li>n. Provides container packing schedule to unit leaders and customs contact team.</li> <li>o. Identifies transportation support requirements.</li> <li>p. Coordinates with S4 for movement of vehicles and equipment to rail loading site.</li> <li>q. Provides rail-loading plan to rail loading team chief.</li> <li>r. Provides rail loading team proper tools to conduct rail load out.</li> </ul>
<ol> <li>Coordinates container pick-up with S4.</li> <li>Provides special instructions to packing and crating teams.</li> <li>Provides container packing schedule to unit leaders and customs contact team.</li> <li>Identifies transportation support requirements.</li> <li>Coordinates with S4 for movement of vehicles and equipment to rail loading site.</li> <li>Provides rail-loading plan to rail loading team chief.</li> <li>Provides rail loading team proper tools to conduct rail load out.</li> </ol>
<ul> <li>m. Provides special instructions to packing and crating teams.</li> <li>n. Provides container packing schedule to unit leaders and customs contact team.</li> <li>o. Identifies transportation support requirements.</li> <li>p. Coordinates with S4 for movement of vehicles and equipment to rail loading site.</li> <li>q. Provides rail-loading plan to rail loading team chief.</li> <li>r. Provides rail loading team proper tools to conduct rail load out.</li> </ul>
<ul> <li>n. Provides container packing schedule to unit leaders and customs contact team.</li> <li>o. Identifies transportation support requirements.</li> <li>p. Coordinates with S4 for movement of vehicles and equipment to rail loading site.</li> <li>q. Provides rail-loading plan to rail loading team chief.</li> <li>r. Provides rail loading team proper tools to conduct rail load out.</li> </ul>
<ul> <li>team.</li> <li>o. Identifies transportation support requirements.</li> <li>p. Coordinates with S4 for movement of vehicles and equipment to rail loading site.</li> <li>q. Provides rail-loading plan to rail loading team chief.</li> <li>r. Provides rail loading team proper tools to conduct rail load out.</li> </ul>
<ul> <li>p. Coordinates with S4 for movement of vehicles and equipment to rail loading site.</li> <li>q. Provides rail-loading plan to rail loading team chief.</li> <li>r. Provides rail loading team proper tools to conduct rail load out.</li> </ul>
site. q. Provides rail-loading plan to rail loading team chief. r. Provides rail loading team proper tools to conduct rail load out.
<ul><li>q. Provides rail-loading plan to rail loading team chief.</li><li>r. Provides rail loading team proper tools to conduct rail load out.</li></ul>
r. Provides rail loading team proper tools to conduct rail load out.
s. Coordinates with S4 or theater army movement control activity/movement
control team officials for port call message and verification of redeployment
movement plan A/SPOE requirements and procedures.
t. Briefs commander on status of preparation of vehicles and equipment for
deployment.
3. Supervise preparation of unit elements for redeployment.
a. Verify adequate space has been allowed for personal items and secondary
loads by reviewing loading plans.
b. Revise loading plans.
c. Monitor packing and loading.
<ul> <li>Direct personnel to deliver vehicles and equipment to the vehicle and</li> </ul>
equipment-cleaning site.
e. Monitor vehicle and equipment cleaning operations to ensure vehicles and
equipment are cleaned.
f. Inspect area to ensure all equipment to be redeployed has been packed
and/or loaded.
<ul> <li>g. Inspect area to ensure all excess vehicles, equipment, and supplies have been turned-in.</li> </ul>
h. Inspect internal loads to ensure loads are secure.
i. Notify unit movement officer of any load plan revisions.
j. Enforce safety procedures.
k. Enforce environmental stewardship protective procedures.
4. Movement officer maintains an up-to-date AUEL.

TASK STEPS AND PERFORMANCE MEASURES	GO	NO-GO
<ul> <li>a. Conducts physical inventory of vehicles and equipment to be redeployed to verify accuracy of AUEL.</li> <li>b. Revises AUEL.</li> <li>c. Submits AUEL changes to theater army movement control</li> </ul>		
activity/movement control team.		
<ol> <li>Packing and crating teams prepare equipment for redeployment.</li> <li>a. Pack hazardous materials.</li> </ol>		
<ul> <li>b. Prepare container packing lists and shipping documents.</li> <li>c. Distribute container packing lists and shipping documents.</li> </ul>		
d. Mark containers.		
<ul> <li>e. Assist container pick-up crew in loading operations.</li> <li>f. Employ safety procedures.</li> </ul>		
g. Employ environmental stewardship protective procedures.		
<ol> <li>Vehicle and equipment cleaning team cleans vehicles and equipment for redeployment.</li> <li>a. Guides vehicles into cleaning site.</li> </ol>		
b. Cleans vehicles and equipment.		
<ul> <li>Reports completion of vehicle and equipment cleaning operations to unit movement officer.</li> </ul>		
<ol> <li>Prepare vehicles, equipment, and personal gear for redeployment.</li> <li>a. Turn in excess vehicles, equipment, and supplies to supply sergeant.</li> <li>b. Pack personal gear.</li> </ol>		
<ul> <li>c. Mark and/or tag personal gear and equipment.</li> <li>d. Move equipment to be packed in containers to the container packing area.</li> <li>e. Load vehicles.</li> </ul>		
<ul> <li>f. Place radio frequency tags on sensitive/classified cargo and/or vehicles.</li> <li>g. Deliver vehicles and equipment to the vehicle and equipment-cleaning site.</li> <li>h. Move vehicles to marshalling area.</li> <li>i. Employ safety procedures.</li> </ul>		
j. Employ environmental stewardship protective procedures.		
<ol> <li>Weighing and marking team weighs and marks vehicles for deployment.</li> <li>a. Sets up weighing and marking.</li> </ol>		
<ul> <li>b. Guides vehicles onto scales as they arrive.</li> <li>c. Identifies vehicle gross weight.</li> </ul>		
<ul> <li>d. Identifies vehicle axle weights (air movement only).</li> <li>e. Computes vehicle center of balance based on axle weights (air movement only).</li> </ul>		
f. Marks center of balance on vehicles.		
<ul> <li>g. Reports gross weights for each deploying vehicle to movement officer.</li> <li>h. Tears down weighing and marking area.</li> <li>i. Returns vehicle weighing scales.</li> </ul>		
<ol> <li>9. Prepare vehicles and equipment for movement to A/SPOE or rail loading site.</li> </ol>		
<ul> <li>a. Stage vehicles for convoy.</li> <li>b. Correct loading deficiencies.</li> </ul>		
c. Recompute center of gravity (air movement only).		
<ul> <li>d. Re-mark center of gravity on vehicles (air movement only).</li> <li>e. Mark vehicles for movement to A/SPOE.</li> </ul>		
f. Place military shipping labels on vehicles and equipment.		
<ul> <li>g. Move designated vehicles and equipment to the rail-loading site.</li> <li>h. Prepare convoy for movement to A/SPOE.</li> </ul>		

TASK STEPS AND PERFORMANCE MEASURES	GO	NO-GO
<ul> <li>Notify movement officer that vehicles are ready to cross-start point for convoy to A/SPOE.</li> </ul>		
<ul> <li>*10. Rail loading team supervises rail-loading activities. <ul> <li>a. Conducts safety briefing for unit personnel at the rail-loading site.</li> <li>b. Coordinates with unit movement officer for rail loading plans.</li> <li>c. Coordinates with unit movement officer to identify special rail loading requirements.</li> <li>d. Verifies the presence of rail guards by conducting roll call.</li> <li>e. Verifies the presence of manifested vehicles and equipment by conducting physical inventory.</li> <li>f. Provides cargo manifest to conductor.</li> <li>g. Inspects vehicles and equipment for military shipping labels and proper markings</li> <li>h. Notifies commander when rail loading is complete.</li> <li>i. Enforces safety procedures.</li> <li>j. Enforces environmental stewardship protective procedures.</li> </ul> </li> </ul>		
<ul> <li>11. Rail loading team performs rail loading. <ul> <li>a. Stages vehicles.</li> <li>b. Loads vehicles and equipment on railcars.</li> <li>c. Secures vehicles and equipment.</li> <li>d. Notifies rail-loading team loading is complete.</li> <li>e. Employs safety procedures.</li> <li>f. Employs environmental stewardship protective procedures.</li> </ul> </li> </ul>		

TASK PERFORMANCE / EVALUATION SUMMARY BLOCK							
ITERATION	1	2	3	4	5	М	TOTAL
TOTAL TASK STEPS EVALUATED							
TOTAL TASK STEPS "GO"							
TRAINING STATUS "GO"/"NO-GO"							

# SUPPORTING INDIVIDUAL TASKS

Task Number	Task Title	References
091-CLT-3009(SL4)	Supervise Maintenance Operations	STP 21-24-SMCT
091-CLT-4029(SL2)	Supervise Preventive Maintenance Checks and Services (PMCS)	STP 21-24-SMCT
101-92Y-0006(SL2)	Inspect equipment for accountability, cleanliness, and serviceability	STP 21-24-SMCT
850-001-2000(SL2)	Employ Accident Prevention Measures and Risk Mgt Process	STP 21-24-SMCT

# SUPPORTING COLLECTIVE TASKS: NONE

# **OPFOR TASKS AND STANDARDS**

TASK: Conduct Aerial Reconnaissance (34-OPFOR-1007)

**CONDITION:** OPFOR HQ requires intelligence on the location and identification of enemy elements. Aircraft is dispatched to take photographs and conduct a visual inspection of enemy area.

**STANDARD:** Located and photographed enemy positions in assigned sectors, to include: support and storage bases and command and control facilities. Visual checks were conducted when possible. The enemy was not engaged. Priority Intelligence Requests and other Information Requirements were reported to OPFOR HQ.

TASK: Conduct Raid (34-OPFOR-1009)

**CONDITION:** OPFOR element has occupied an objective rally point and has orders to conduct a raid on a rear area base.

**STANDARD:** Enemy forces were surprised. Assaulted enemy support base and accomplished assigned tasks. Specified equipment and supplies were destroyed. Decisive engagement was avoided. All personnel were withdrawn from the area within the prescribed time. The collected intelligence data satisfied the Priority Intelligence Requirements.

TASK: Perform Sea ( <u>FM 100-17</u> ) (FM 55-50)	a Port of Embarkation	(FM 55-1)	Activities for Redeployment (63-2-8019.34-0001) M 55-1) (FM 55-10) ANDBOOK REF 97-1)					001)	
	ITERATION:		1	2	3	4	5	М	(Circle)
	COMMANDER/LE	ADER ASSES	SMENT:		т	Р	U		(Circle)

**CONDITIONS:** The unit's wheeled-vehicle convoy crosses the release point in the Seaport of Embarkation (SPOE) marshalling area. The commander has designated a unit SPOE team. Commercial support is not available. The commander or SPOE team has notified higher headquarters and port support activity officials of the unit's arrival. Port support activity officials have requested unit vehicle operators' assistance in offloading unit vehicles deployed to the SPOE by rail. Transportation, maintenance, logistics, and equipment cleaning support is available. A SPOE sterile area has been designated. The redeployment movement plan/operations order are available. The unit is redeploying as part of a higher headquarters deployment and has a unit movement officer. A theater support command is in place and has assumed overall responsibility for all logistics in the theater, to include port operations. SPOE activities are performed day or night under all environmental conditions. Some iterations of this task should be performed in MOPP4.

**TASK STANDARDS:** Seaport of embarkation activities were performed in accordance with the redeployment movement plan and higher headquarters staff and port support activity officials' instructions.

TASK STEPS AND PERFORMANCE MEASURES	GO	NO-GO
* 1. Commander or Seaport of Embarkation team directs SPOE activities.		
a. Directs team to perform after-operations preventive maintenance checks and services on vehicles.		
b. Identifies transportation requirements for return to unit area.		
c. Coordinates with theater support command for transportation, maintenance,		
and logistics support.		
d. Coordinates with Port Support Activity (PSA) officials to verify SPOE		
movement schedules, procedures, safety guidelines, and requirements.		
e. Briefs team leaders on SPOE movement schedules, procedures, and		
requirements.		
f. Directs team to offload and inspect equipment arriving by rail.		
g. Coordinates with PSA to identify number of supercargoes authorized and		
the point of contact for supercargoes.		
h. Inspects supercargoes to ensure they are prepared for redeployment by		
sea movement, to include proper orders and equipment.		
i. Briefs supercargoes on boarding schedule and responsibilities.		
j. Conducts acceptance inspection of vehicles, equipment, and cargo.		
k. Directs team to correct deficiencies noted during PSA acceptance		
inspection.		
I. Transfers custody of vehicles, equipment, and cargo to SPOE officials.		
m. Briefs the higher headquarters commander on status of SPOE activities.		
2. Supercargoes perform SPOE activities.		
<ul> <li>Report to port commander's representative.</li> </ul>		
b. Perform SPOE activities.		

TASK STEPS AND PERFORMANCE MEASURES	GO	NO-GO
<ul> <li>c. Coordinate with vessel point of contact for instructions on responsibilities and accommodations.</li> <li>d. Report to the customs inspector.</li> <li>e. Load baggage.</li> <li>f. Board ship.</li> </ul>		
<ul> <li>* 3. Unit movement officer coordinates SPOE activities.</li> <li>a. Coordinates with PSA officials to verify loading sequence of vehicles and equipment (ship stow plan).</li> <li>b. Monitors PSA acceptance inspection of vehicles and cargo to identify deficiencies.</li> <li>c. Coordinates with maintenance support for disposition of excess fuel, petroleum, oil, lubricant products, and maintenance support.</li> <li>d. Coordinates with PSA officials for vehicle cleaning support and location of SPOE sterile area.</li> <li>e. Inspects shipping documents and labels, markings, customs labels, and decontamination tags on vehicles and equipment for compliance with theater army movement control activity/movement control team, customs, and US Department of Agriculture officials' instructions.</li> <li>f. Coordinates with theater army movement control activity/movement control team, US Department of Agriculture and/or customs officials to correct deficiencies in shipping documents and labels, customs labels, and decontamination tags.</li> <li>g. Briefs commander on status of SPOE activities.</li> </ul>		
<ul> <li>g. Briefs commander on status of SPOE activities.</li> <li>* 4. Unit movement officer coordinates rail offloading. <ul> <li>a. Coordinates with PSA officials for rail offloading schedule and requirements.</li> <li>b. Designates personnel to assist in rail offloading activities.</li> <li>c. Briefs personnel designated to assist in rail offloading activities on schedule and requirements.</li> <li>d. Supervises rail-offloading activities.</li> <li>e. Assumes custody of equipment deployed by rail by signing appropriate shipping documents.</li> <li>f. Notifies SPOE team leaders, equipment deployed by rail has arrived in the marshalling area.</li> <li>g. Briefs commander and/or SPOE team OIC on status of rail offloading activities.</li> </ul> </li> </ul>		
<ul> <li>5. SPOE team performs rail-offloading operations.</li> <li>a. Reports to the railhead in accordance with unit movement officer's instructions.</li> <li>b. Offloads equipment from railcars in accordance with PSA officials' instructions.</li> <li>c. Moves equipment to SPOE marshalling area in accordance with PSA officials' instructions.</li> <li>d. Employs safety procedures.</li> </ul>		
<ul> <li>6. SPOE team performs SPOE marshalling area maintenance.</li> <li>a. Performs after-operations preventive maintenance checks and services in accordance with the redeployment movement plan and appropriate technical manuals.</li> <li>b. Notifies supervisor of maintenance problems beyond operator's capability.</li> <li>c. Checks vehicles, cargo, and personal gear for completeness, damage, proper markings and compliance with loading plans.</li> <li>d. Conducts final preparation of vehicles and equipment in accordance with the redeployment movement plan.</li> </ul>		

TASK STEPS AND PERFORMANCE MEASURES	GO	NO-GO
<ul> <li>e. Adjusts vehicle fuel levels in accordance with port call message and PSA officials and unit movement officer's instructions.</li> <li>f. Turns in excess fuel and petroleum, oil, and lubricant products in accordance with unit movement officer's instructions.</li> <li>g. Verifies placement of placards, labels, and certification documents on hazardous material in accordance with PSA officials and unit movement officer's instructions.</li> <li>h. Corrects deficiencies on vehicles, cargo, and personal gear in accordance with SPOE team leaders' instructions.</li> <li>i. Moves to SPOE vehicle and equipment cleaning site.</li> <li>j. Employs safety procedures.</li> <li>k. Employs environmental stewardship procedures.</li> </ul>		
<ul> <li>7. SPOE team performs US Department of Agriculture cleaning activities. <ul> <li>a. Performs vehicle cleaning in accordance with instructions from cleaning site personnel.</li> <li>b. Corrects US Department of Agriculture inspection deficiencies in accordance with US Department of Agriculture officials' instructions.</li> <li>c. Moves vehicles and equipment to designated sterile area in accordance with unit leaders' instructions.</li> </ul> </li> </ul>		
<ul> <li>* 8. SPOE team leaders supervise final preparation of vehicles, equipment, cargo, and personal gear for redeployment by sealift.</li> <li>a. Inspect military shipping labels, markings, customs labels, and decontamination tags on vehicles and equipment for compliance with redeployment standing operating procedures, port call message, and unit movement officer's instructions.</li> <li>b. Monitor customs inspection to ensure deficiencies are corrected.</li> <li>c. Inspect vehicles and cargo to ensure deficiencies noted during acceptance inspection have been corrected.</li> <li>d. Coordinate maintenance assistance with commander and/or SPOE team OIC.</li> <li>e. Enforce safety procedures.</li> <li>f. Enforce environmental stewardship procedures.</li> </ul>		
<ul> <li>9. SPOE team performs final preparation of vehicles, equipment, cargo and personal gear for redeployment.</li> <li>a. Moves vehicles and equipment to SPOE staging area.</li> <li>b. Stages vehicles for loading.</li> <li>c. Corrects deficiencies in shipping documents, markings, customs labels, and decontamination tags on vehicles and equipment.</li> <li>d. Corrects deficiencies noted during customs inspection.</li> <li>e. Drives vehicles to call forward area.</li> <li>f. Employs safety procedures.</li> <li>g. Employs environmental stewardship procedures.</li> </ul>		
<ul> <li>*10. Unit movement officer updates transportation documentation. <ul> <li>a. Verifies deployment equipment list by conducting physical inspection of equipment.</li> <li>b. Updates deployment equipment list.</li> <li>c. Verifies the presence of supercargoes by conducting roll call.</li> <li>d. Updates supercargo manifest.</li> <li>e. Provides changes to deployment equipment list and supercargo manifest to PSA officials.</li> </ul> </li> <li>11. SPOE team returns to unit area.</li> </ul>		

TASK STEPS AND PERFORMANCE MEASURES	GO	NO-GO
<ul> <li>Assembles personnel for return to unit area in accordance with commander or SPOE team OIC's instructions.</li> </ul>		
b. Reports to transportation loading area.		
c. Loads baggage on vehicles.		
d. Boards transportation to return to unit.		

TASK PERFORMANCE / EVALUATION SUMMARY BLOCK							
ITERATION	1	2	3	4	5	М	TOTAL
TOTAL TASK STEPS EVALUATED							
TOTAL TASK STEPS "GO"							
TRAINING STATUS "GO"/"NO-GO"							

#### SUPPORTING INDIVIDUAL TASKS

Task Title	References
Supervise Maintenance Operations	STP 21-24-SMCT
Supervise Preventive Maintenance Checks and Services (PMCS)	STP 21-24-SMCT
Enforce Property Accountability Policies	STP 21-24-SMCT
Enforce Compliance with Property Accountability Policies	STP 21-24-SMCT
Inspect equipment for accountability, cleanliness, and serviceability	STP 21-24-SMCT
Employ Accident Prevention Measures and Risk Mgt Process	STP 21-24-SMCT
Control Mission Safety Hazard Integrate Risk Mgt Into Platoon	STP 21-24-SMCT STP 21-24-SMCT
	Supervise Maintenance Operations Supervise Preventive Maintenance Checks and Services (PMCS) Enforce Property Accountability Policies Enforce Compliance with Property Accountability Policies Inspect equipment for accountability, cleanliness, and serviceability Employ Accident Prevention Measures and Risk Mgt Process Control Mission Safety Hazard

#### SUPPORTING COLLECTIVE TASKS: NONE

#### **OPFOR TASKS AND STANDARDS**

TASK: Conduct Air Attacks (34-OPFOR-1006)

**CONDITION:** OPFOR elements in the rear area have forwarded the coordinates of enemy facilities/elements. OPFOR aircraft have been dispatched to attack enemy installations or convoys.

**STANDARD:** Support sites, command and control facilities, and/or convoys were located. Attack runs on designated targets were conducted. Enemy equipment, supplies, and vehicles were destroyed and enemy personnel were killed.

TASK: Conduct Aerial Reconnaissance (34-OPFOR-1007)

**CONDITION:** OPFOR HQ requires intelligence on the location and identification of enemy elements. Aircraft is dispatched to take photographs and conduct a visual inspection of enemy area.

**STANDARD:** Located and photographed enemy positions in assigned sectors, to include: support and storage bases and command and control facilities. Visual checks were conducted when possible. The enemy was not engaged. Priority Intelligence Requests and other Information Requirements were reported to OPFOR HQ.

TASK: Conduct Raid (34-OPFOR-1009)

**CONDITION:** OPFOR element has occupied an objective rally point and has orders to conduct a raid on a rear area base.

**STANDARD:** Enemy forces were surprised. Assaulted enemy support base and accomplished assigned tasks. Specified equipment and supplies were destroyed. Decisive engagement was avoided. All personnel were withdrawn from the area within the prescribed time. The collected intelligence data satisfied the Priority Intelligence Requirements.

TASK:	Perform Ae	rial Port of E	Embarkation A	<b>Activities</b>	for Redep	oloyme	ent (6	3-2-80	20.34	-0001)	
	( <u>FM 100-17</u> )		(FM	55-1)	-	-	· ·	FM 55-1	,		
	(FM 55-60)		(FM	55-9)			(۲	HANDB	OOK I	REF 97-	·1)
		ITERATIO	N:		1	2	3	4	5	М	(Circle)
		COMMAN	DER/LEADER	ASSES	SMENT:		Т	Р	U		(Circle)

**CONDITIONS:** The unit arrives at the aerial port of embarkation marshalling area for aerial redeployment. The higher headquarters has an advance party to assist in coordinating aerial port of embarkation activities. Transportation support is available. The redeployment movement plan and port call message are available. The unit has a unit movement officer and alternate. The unit is redeploying as part of higher headquarters redeployment. A theater support command is in place and has assumed overall responsibility for all logistics operations in the theater, to include port operations. Aerial port of embarkation activities are performed day or night under all environmental conditions. Some iterations of this task should be performed in MOPP4.

**TASK STANDARDS:** Aerial port of embarkation activities are performed in accordance with the redeployment movement plan and departure airfield control group instructions.

TASK STEPS AND PERFORMANCE MEASURES	GO	NO-GO
<ul> <li>* 1. Commander directs aerial port of embarkation activities.</li> <li>a. Notifies higher headquarters advance party that the unit has arrived at the aerial port of embarkation.</li> <li>b. Coordinates with S2/S3, departure airfield control group, or theater support command to verify movement schedules, procedures, and requirements.</li> <li>c. Provides manifest of unit personnel and shipper's declaration of dangerous goods to higher headquarters for review.</li> <li>d. Briefs unit on duties and responsibilities, to include reverse manifesting schedule, customs requirements, and transportation of personnel and baggage.</li> <li>e. Directs unit to conduct final preparation of vehicles and equipment.</li> <li>f. Conducts acceptance inspection of vehicles and equipment with departure airfield control group officials at the alert holding area.</li> <li>g. Directs unit to correct deficiencies noted during acceptance inspection.</li> <li>h. Transfers custody of equipment and cargo to departure airfield control group officials.</li> <li>i. Briefs the higher headquarters commander on status of aerial port of embarkation activities.</li> </ul>		
<ul> <li>* 2. Unit movement officer supervises aerial port of embarkation activities.</li> <li>a. Coordinates with S2/S3 for transportation, maintenance, logistics support.</li> <li>b. Coordinates with S2/S3 or departure airfield control group to verify movement schedules, procedures, and requirements.</li> <li>c. Coordinates with S4 to ensure adequate shoring, dunnage, and floor protection is on hand and readily available for loading.</li> <li>d. Verifies unit vehicles, equipment, cargo, and secondary loads are properly marked and prepared for redeployment.</li> <li>e. Coordinates with S2/S3 or site coordinator for equipment cleaning support.</li> <li>f. Coordinates with departure airfield control group to verify loading sequence of vehicles and equipment.</li> </ul>		

TASK STEPS AND PERFORMANCE MEASURES	GO	NO-GO
<ul> <li>g. Designates personnel to verify weight and center of balance marks.</li> <li>h. Briefs designated personnel on weight and center of balance marks verification requirements.</li> </ul>		
<ul> <li>i. Verifies that deficiencies noted during inspection have been corrected.</li> <li>j. Verifies the presence of all manifested personnel by conducting roll call.</li> <li>k. Provides verified personnel and cargo manifest to departure airfield control</li> </ul>		
group at the alert holding area. I. Provides load teams to load and tie down unit equipment.		
<ul> <li>3. Unit performs departure airfield control group marshalling activities.</li> <li>a. Performs after-operations PMCS IAW appropriate TMs.</li> <li>b. Notifies supervisor of maintenance problems beyond operator's capability to repair.</li> </ul>		
repair. c. Conducts final preparation of vehicles and equipment IAW FM 55-12 and UMO's instructions.		
<ul> <li>d. Adjusts vehicle fuel levels IAW TM 38-250 and DACG officials' instructions.</li> <li>e. Turns-in excess fuel and POL products IAW UMO's instructions.</li> <li>f. Corrects deficiencies on vehicles, cargo and personal gear IAW unit leaders' instructions.</li> </ul>		
<ul> <li>g. Corrects deficiencies on placement of placards, labels and certification documents on hazardous material IAW UMO/NCO, unit leaders' and customs and USDA officials' instructions, if necessary.</li> <li>h. Moves vehicles and equipment to APOE cleaning site or alert holding area,</li> </ul>		
as directed. i. Employs safety procedures. j. Employs environmental stewardship procedures.		
<ul> <li>4. Unit processes vehicles and equipment through the APOE cleaning site.</li> <li>a. Delivers vehicles to APOE cleaning site IAW UMO's instructions.</li> <li>b. Performs vehicle cleaning IAW DACG officials' instructions.</li> <li>c. Returns vehicles and equipment to unit area IAW unit leaders' instructions.</li> </ul>		
<ul> <li>* 5. Unit leaders supervise final preparation of vehicles, equipment, cargo and personal gear for redeployment.</li> <li>a. Inspect shipping documents, markings, customs labels and</li> </ul>		
<ul> <li>decontamination tags on vehicles, equipment, cargo and personal gear for compliance with the redeployment movement plan and UMO's instructions.</li> <li>b. Monitor customs inspection to ensure deficiencies are corrected.</li> <li>c. Inspect vehicles and cargo to ensure deficiencies noted during acceptance</li> </ul>		
<ul> <li>inspection have been corrected.</li> <li>d. Coordinate with the UMO for assistance in correcting shipping documentation and maintenance deficiencies, as required.</li> <li>e. Enforce safety procedures.</li> </ul>		
f. Enforce environmental stewardship procedures.		
<ul> <li>6. Unit performs APOE alert holding area activities.</li> <li>a. Drives vehicles to call forward area, as directed.</li> <li>b. Boards transportation to terminal, as directed.</li> <li>c. Employs safety procedures.</li> </ul>		
<ol> <li>Unit performs APOE passenger activities.</li> <li>a. Reports to designated location for safety and antiterrorism briefing, security screen, and customs inspection IAW UMO's instructions.</li> <li>b. Remains in quarantined area IAW DACG officials' instructions.</li> </ol>		

TASK STEPS AND PERFORMANCE MEASURES	GO	NO-GO
<ul> <li>c. Provides baggage detail, as directed, to load unit baggage on aircraft.</li> <li>d. Boards aircraft IAW loadmaster's instructions.</li> </ul>		

TASK PERFORMANCE / EVALUATION SUMMARY BLOCK							
ITERATION	1	2	3	4	5	м	TOTAL
TOTAL TASK STEPS EVALUATED							
TOTAL TASK STEPS "GO"							
TRAINING STATUS "GO"/"NO-GO"							

#### SUPPORTING INDIVIDUAL TASKS

Task Number	Task Title	References
091-CLT-3009(SL4)	Supervise Maintenance Operations	STP 21-24-SMCT
091-CLT-4029(SL2)	Supervise Preventive Maintenance Checks and Services (PMCS)	STP 21-24-SMCT
551-88N-0004(SL3)	Coordinate Unit Movement	STP 21-24-SMCT
850-001-2000(SL2)	Employ Accident Prevention Measures and Risk Mgt Process	STP 21-24-SMCT
850-001-3001(SL3)	Control Mission Safety Hazard	STP 21-24-SMCT
850-001-4001(SL4)	Integrate Risk Mgt Into Platoon	STP 21-24-SMCT

## SUPPORTING COLLECTIVE TASKS: NONE

#### **OPFOR TASKS AND STANDARDS**

TASK: Conduct Air Attacks (34-OPFOR-1006)

**CONDITION:** OPFOR elements in the rear area have forwarded the coordinates of enemy facilities/elements. OPFOR aircraft have been dispatched to attack enemy installations or convoys.

**STANDARD:** Support sites, command and control facilities, and/or convoys were located. Attack runs on designated targets were conducted. Enemy equipment, supplies, and vehicles were destroyed and enemy personnel were killed.

**TASK:** Conduct Aerial Reconnaissance (34-OPFOR-1007)

**CONDITION:** OPFOR HQ requires intelligence on the location and identification of enemy elements. Aircraft is dispatched to take photographs and conduct a visual inspection of enemy area.

**STANDARD:** Located and photographed enemy positions in assigned sectors, to include: support and storage bases and command and control facilities. Visual checks were conducted when possible. The enemy was not engaged. Priority Intelligence Requests and other Information Requirements were reported to OPFOR HQ.

TASK: Conduct Raid (34-OPFOR-1009)

**CONDITION:** OPFOR element has occupied an objective rally point and has orders to conduct a raid on a rear area base.

**STANDARD:** Enemy forces were surprised. Assaulted enemy support base and accomplished assigned tasks. Specified equipment and supplies were destroyed. Decisive engagement was avoided. All personnel were withdrawn from the area within the prescribed time. The collected intelligence data satisfied the Priority Intelligence Requirements.

TASK: Perform Aerial	Port of Debarkation Activities for	r Redep	loyme	nt (63	3-2-80	21.34-0001)	
(FM 55-1)	(FM 55-10)	-	-	(F	M 55-6	60)	
(FM 55-9)	(HANDBOOK F	REF 97-1	)				
ITE	ERATION:	1	2	3	4	5	(Circle)
CC	MMANDER/LEADER ASSESS	MENT:		Т	Р	U	(Circle)

**CONDITIONS:** Aircraft carrying main body lands at the APOD. The higher HQ has an advance party at the APOD to assist in coordinating APOD activities. Representatives from the higher HQ advance party, supporting installation and AACG meet the aircraft. AACG officials request that unit personnel assist in offloading the aircraft. The AACG has designated a holding area and an MA for the unit to complete APOD activities. Transportation is available to move the unit to the MA and home station. The Redeployment Movement Plan is available. APOD activities are performed day or night under all environmental conditions. This task should not be trained in MOPP4.

**TASK STANDARDS:** APOD activities are performed IAW the Redeployment Movement Plan and AACG officials and commander's instructions.

NOTE: RC-specific tasks and performance measures are annotated "RC".

TASK STEPS AND PERFORMANCE MEASURES	GO	NO-GO
<ul> <li>* 1. Commander coordinates arrival of personnel.</li> <li>a. Coordinates with higher HQ advance party and AACG officials upon arrival for USDA and customs inspections, location of holding and marshalling areas, maintenance support, movement support, security and other special APOD requirements.</li> <li>b. Assembles unit in holding area.</li> <li>c. Coordinates with S2/S3 to verify arrangements for movement to home station or demobilization station (RC).</li> <li>d. Coordinates with S2/S3 Section to verify demobilization station reporting procedures and POC (RC).</li> <li>e. Briefs unit leaders on APOD requirements and movement arrangements.</li> <li>f. Briefs higher HQ advance party OIC on APOD activities, as required.</li> </ul>		
<ul> <li>* 2. UMO coordinates APOD activities.</li> <li>a. Coordinates with AACG for offloading and movement schedules.</li> <li>b. Briefs unit leaders on offloading and movement schedules.</li> <li>c. Provides AACG, supporting installation officials and higher HQ staff personnel representative a copy of DEL.</li> <li>d. Coordinates with S2/S3 representatives for convoy routes, maps and timetable for road move to home station or designated demobilization station (RC).</li> <li>e. Coordinates with S4 representatives for fuel and supplies for road move to home station or demobilization station (RC).</li> <li>f. Briefs commander on APOD activities.</li> </ul>		
<ul> <li>* 3. Unit leaders supervise APOD activities.</li> <li>a. Inspects personnel and weapons for accountability as they exit aircraft.</li> <li>b. Briefs personnel on APOD requirements based on commander's instructions.</li> </ul>		

TASK STEPS AND PERFORMANCE MEASURES	GO	NO-GO
<ul> <li>c. Monitors USDA and customs inspections to ensure personnel comply with USDA and customs officials' instructions.</li> <li>d. Designates personnel to assist in offloading aircraft, as required.</li> <li>e. Inspects personnel and personal gear at the holding area and MA to ensure all personnel have arrived with required personal gear.</li> <li>f. Briefs commander on APOD activities.</li> </ul>		
<ul> <li>4. Unit performs APOD activities.</li> <li>a. Disembarks aircraft IAW loadmaster's instructions.</li> <li>b. Assembles in APOD holding area, as directed.</li> <li>c. Performs offloading activities IAW AACG officials and loadmaster's instructions.</li> <li>d. Moves to APOD MA IAW commander's instructions.</li> <li>e. Inspects vehicles and equipment to ensure all equipment is offloaded and serviceable.</li> <li>f. Notifies unit leaders of vehicle and/or equipment deficiencies that cannot be corrected.</li> <li>g. Reconfigures vehicles and cargo for road movement, if necessary.</li> <li>h. Prepares convoy for movement to home station or demobilization station, if necessary.</li> <li>NOTE: See task steps two through five of Task 63-2-8008 for detailed convoy preparation procedures.</li> <li>i. Loads baggage on transportation for movement to home station or demobilization station (RC), as directed.</li> <li>j. Boards transportation for movement to home station or demobilization station (RC), as directed.</li> <li>k. Employs safety procedures.</li> </ul>		

TASK PERFORMANCE / EVALUATION SUMMARY BLOCK							
ITERATION	1	2	3	4	5		TOTAL
TOTAL TASK STEPS EVALUATED							
TOTAL TASK STEPS "GO"							
TRAINING STATUS "GO"/"NO-GO"							

# SUPPORTING INDIVIDUAL TASKS

Task Number	Task Title	References
101-92Y-0006(SL2)	Inspect equipment for accountability, cleanliness, and serviceability	STP 21-24-SMCT
551-88N-0002(SL2)	Prepare for Unit Movement	STP 21-24-SMCT
551-88N-0004(SL3)	Coordinate Unit Movement	STP 21-24-SMCT
850-001-2000(SL2)	Employ Accident Prevention Measures and Risk Mgt Process	STP 21-24-SMCT
850-001-3001(SL3) 850-001-4001(SL4)	Control Mission Safety Hazard Integrate Risk Mgt Into Platoon	STP 21-24-SMCT STP 21-24-SMCT

## SUPPORTING COLLECTIVE TASKS: NONE

#### **OPFOR TASKS AND STANDARDS**

**TASK:** Conduct Air Attacks (34-OPFOR-1006)

**CONDITION:** OPFOR elements in the rear area have forwarded the coordinates of enemy facilities/elements. OPFOR aircraft have been dispatched to attack enemy installations or convoys.

**STANDARD:** Support sites, command and control facilities, and/or convoys were located. Attack runs on designated targets were conducted. Enemy equipment, supplies, and vehicles were destroyed and enemy personnel were killed.

TASK: Conduct Aerial Reconnaissance (34-OPFOR-1007)

**CONDITION:** OPFOR HQ requires intelligence on the location and identification of enemy elements. Aircraft is dispatched to take photographs and conduct a visual inspection of enemy area.

**STANDARD:** Located and photographed enemy positions in assigned sectors, to include: support and storage bases and command and control facilities. Visual checks were conducted when possible. The enemy was not engaged. Priority Intelligence Requests and other Information Requirements were reported to OPFOR HQ.

 TASK:
 Perform Home Station Activities
 (63-2-8022.34-0001)

 (<u>FM 100-17</u>)
 (DA PAM 360-525)

ITERATION:	1	2	3	4	5	(Circle)
COMMANDER/LEADER ASSESSM	IENT:		Т	Р	U	(Circle)

**CONDITIONS:** The unit main body arrives at home station. The higher HQ main body has arrived and the higher echelon HQ is operational. Unit main body arrives at home station prior to equipment arrival at SPOD. The unit receives notification of ship arrival schedule from the ITO. The Redeployment Movement Plan is available. Unit's welcome home reception activities have been coordinated with higher HQ support installations and rear detachment OIC prior to the unit's arrival. RC units have processed through a designated demobilization station prior to arrival at home station. Home station activities are performed day or night under all environmental conditions. This task should not be trained in MOPP4.

**TASK STANDARDS:** Home Station activities are accomplished IAW the Redeployment Movement Plan and commander's instructions.

NOTE: RC-specific tasks and performance measures are annotated "RC".

TASK STEPS AND PERFORMANCE MEASURES	GO	NO-GO
<ul> <li>* 1. Commander directs home station activities.</li> <li>a. Coordinates with higher HQ commander and staff to identify requirements prior to arrival of equipment.</li> <li>b. Directs personnel to complete redeployment requirements based on the Redeployment Movement Plan and higher HQ commander's instructions.</li> <li>c. Coordinates with S2/S3 or ITO to identify unit's SPOD requirements for returning equipment.</li> <li>d. Designates an Equipment Reception Team to receive vehicles and equipment at SPOD.</li> <li>e. Directs personnel to inventory, clean and inspect vehicles, equipment, weapons and personal gear, as it is redeployed to home station.</li> <li>f. Coordinates with S4 for procedures to turn-in float and replacement equipment.</li> <li>g. Coordinates with battalion commander and staff for guidance on reception activities.</li> <li>h. Approves after action reports.</li> </ul>		
<ul> <li>i. Briefs unit on reception activities.</li> <li>2. UMO performs home station activities. <ul> <li>a. Coordinates with ITO for transportation support.</li> <li>b. Briefs Equipment Reception Team Leader on SPOD requirements.</li> <li>c. Verifies that all DEL listed vehicles and equipment have been redeployed, by conducting physical inventory.</li> <li>d. Notifies commander of discrepancies in DEL, if necessary.</li> <li>e. Updates AUEL, as required.</li> </ul> </li> <li>3. Unit HQ performs home station personnel and administrative actions. <ul> <li>a. Debriefs personnel IAW commander's instructions.</li> <li>b. Coordinates reception activities IAW commander's guidance.</li> <li>c. Consolidates unit after action reports.</li> </ul> </li> </ul>		

TASK STEPS AND PERFORMANCE MEASURES	GO	NO-GO
<ul> <li>d. Prepares after action reports IAW the Redeployment Movement Plan and commander's instructions.</li> <li>e. Submits after action reports to commander for approval.</li> <li>f. Distributes after action reports IAW the Redeployment Movement Plan and commander's instructions.</li> <li>g. Maintains after action reports and records IAW the Redeployment Movement Plan and commander's instructions.</li> <li>h. Briefs redeploying personnel on all entitlements resulting from AD tour (RC).</li> <li>i. Identifies pending personnel actions of redeploying soldiers to determine unit and/or soldier actions needed, if any, such as ratings, awards, financial actions, UCMJ actions, LOD investigations, physicals, and etc.</li> </ul>		
<ul> <li>4. Unit HQ performs home station supply activities.</li> <li>a. Turns in float and replacement equipment, IAW commander's instructions.</li> <li>b. Inspects weapons, basic loads and CTA items for accountability and serviceability.</li> </ul>		
<ul> <li>* 5. Unit leaders supervise home station activities.</li> <li>a. Inspects vehicles, equipment, weapons and personal gear for accountability compliance with the Redeployment Movement Plan, Maintenance SOP and commander's instructions.</li> <li>b. Directs personnel to correct deficiencies in vehicles, equipment, weapons and personal gear, as required.</li> <li>c. Submits after action reports to unit HQ, IAW commander's instructions.</li> </ul>		
<ul> <li>6. Equipment Reception Team Leader performs home station equipment reception activities.</li> <li>a. Coordinates with UMO or ITO for transportation support to SPOD.</li> <li>b. Briefs Equipment Reception Team on equipment reception schedule and requirements.</li> <li>c. Supervises movement to SPOD IAW UMO's instructions.</li> </ul>		
<ul> <li>7. Unit performs home station activities.</li> <li>a. Completes redeployment personnel and administrative requirements based on the Redeployment Movement Plan and commander's instructions.</li> <li>b. Inventories, cleans and inspects vehicles, equipment, weapons and personal gear, IAW the Redeployment Movement Plan, Maintenance SOP and commander's instructions.</li> </ul>		

TASK PERFORMANCE / EVALUATION SUMMARY BLOCK						
ITERATION	1	2	3	4	5	TOTAL
TOTAL TASK STEPS EVALUATED						
TOTAL TASK STEPS "GO"						
TRAINING STATUS "GO"/"NO-GO"						

# SUPPORTING INDIVIDUAL TASKS

Task Number 091-CLT-4029(SL2) Task TitleSupervise Preventive Maintenance Checksand Services (PMCS)

References STP 21-24-SMCT

## SUPPORTING INDIVIDUAL TASKS

Task Number	Task Title	References
101-92Y-0004(SL2)	Enforce Property Accountability Policies	STP 21-24-SMCT
101-92Y-0005(SL2)	Enforce Compliance with Property Accountability Policies	STP 21-24-SMCT
101-92Y-0006(SL2)	Inspect equipment for accountability, cleanliness, and serviceability	STP 21-24-SMCT

# SUPPORTING COLLECTIVE TASKS: NONE

# OPFOR TASKS AND STANDARDS: NONE

<b>TASK:</b> Perform Sea F ( <u>FM 100-17</u> ) (FM 55-50)		Activities for (FM 55-1) (HANDBOOK			•	2-8023 M 55-1		001)	
ІТ	ERATION:		1	2	3	4	5	М	(Circle)
COMMANDER/LEADER ASSESSMENT:			Т	Р	U		(Circle)		

**CONDITIONS:** Unit equipment and supercargoes have arrived at the Seaport of Debarkation (SPOD). The commander has designated an OIC/NCOIC to accompany the unit equipment reception team to the SPOD holding area. The equipment reception team has been trained and briefed on duties and responsibilities. The redeployment movement plan is available. Higher headquarters staff element is located in the SPOD to assist in coordinating SPOD activities. Transportation support is available. The port support authority has coordinated for ship offloading and designated an area for equipment to be inventoried and inspected as it is offloaded. Rail and road marshalling areas have been designated to prepare vehicles and equipment for movement. Sufficient railcars and vehicles are available to move the unit equipment and designated personnel to home station. SPOD activities are performed day or night under all environmental conditions.

NOTE: If SPOD is a military seaport, the commander may designate a rail loading team chief and rail loading team to perform rail-loading activities. Some iterations of this task should be performed in MOPP4.

**TASK STANDARDS:** Seaport of debarkation activities were performed in accordance with the redeployment movement plan and port support activity officials and commander's guidance.

TASK STEPS AND PERFORMANCE MEASURES	GO	NO-GO
<ul> <li>* 1. Equipment reception team OIC/NCOIC directs Seaport of Debarkation (SPOD) activities.</li> <li>a. Coordinates with higher headquarters staff element and port support activity officials upon arrival for US Department of Agriculture and customs inspections, location of holding and marshalling areas, maintenance support, movement, security, and other special SPOD requirements.</li> <li>b. Coordinates with higher headquarters S4 and/or port support activity officials for support for unit personnel while at the SPOD.</li> </ul>		
<ul> <li>c. Assembles equipment reception team in holding area.</li> <li>d. Conducts acceptance inspection with port support activity officials.</li> </ul>		
<ul> <li>Notifies higher headquarters staff element OIC and S4 representative of missing or damaged equipment.</li> </ul>		
<ul> <li>f. Assumes custody of equipment and cargo in accordance with higher headquarters staff personnel representatives and port support activity officials' instructions.</li> </ul>		
<ul> <li>g. Coordinates with S2/S3 to verify arrangements for movement to home station.</li> </ul>		
<ul> <li>h. Verifies arrival, morale, and welfare of supercargoes.</li> <li>i. Reestablishes accountability and responsibility for supercargoes.</li> <li>j. Directs equipment reception team to proceed to convoy marshalling area, in accordance with S2/S3's instructions.</li> </ul>		
<ul> <li>k. Monitors preparation of equipment for road convoy or rail movement to ensure compliance with tactical standing operating procedures.</li> <li>I. Briefs equipment reception team leaders on SPOD requirements.</li> </ul>		

TASK STEPS AND PERFORMANCE MEASURES	GO	NO-GO
<ul> <li>m. Briefs unit commander and higher headquarters staff element OIC on SPOD activities.</li> </ul>		
<ul> <li>* 2. Unit movement officer supervises unit activities at SPOD.</li> <li>a. Coordinates with S4 representative to identify offloading schedules, location of holding and marshalling areas, and other SPOD information.</li> <li>b. Briefs personnel on offloading schedules, location of marshalling areas, and US Department of Agriculture, customs, and other special SPOD requirements.</li> <li>c. Coordinates with S4 representative and/or port support activity officials to identify loading plans, schedules, and sites for rail movement.</li> <li>d. Provides rail loading plans to rail loading team chief.</li> <li>e. Monitors rail loading procedures to ensure compliance with port support activity officials' instructions.</li> <li>f. Monitors preparation of equipment for road convoy to ensure compliance with movement plan.</li> <li>g. Coordinates with S2/S3 representatives for convoy routes, maps, and timetable for road move.</li> <li>h. Coordinates with S4 representatives for fuel and supplies for road move.</li> <li>i. Briefs equipment reception team on convoy requirements.</li> <li>j. Briefs commander on SPOD activities.</li> </ul>		
<ul> <li>3. Supercargoes perform SPOD activities.</li> <li>a. Disembark ship.</li> <li>b. Report to customs inspection site.</li> <li>c. Report to equipment reception team OIC upon completion of customs inspection.</li> </ul>		
<ul> <li>4. Equipment reception team performs equipment reception activities. <ul> <li>a. Offloads vehicles and equipment in accordance with port support activity officials' instructions.</li> <li>b. Inspects equipment to ensure all equipment is offloaded and operational.</li> <li>c. Notifies unit movement officer of deficiencies that cannot be corrected.</li> <li>d. Moves vehicles to US Department of Agriculture and customs inspection site(s) in accordance with unit movement officer's instructions.</li> <li>e. Moves vehicles to rail loading site.</li> <li>f. Performs rail-loading activities.</li> </ul> </li> <li>NOTE: See task steps 10 and 11 of task 63-2-8018 for detailed rail loading procedures.</li> <li>g. Moves vehicles and cargo to SPOD rail or convoy marshalling area.</li> <li>h. Reconfigures vehicles and cargo for road movement.</li> <li>i. Fuels vehicles for convoy.</li> <li>j. Prepares convoy for movement.</li> </ul> NOTE: See task steps two through five of task 63-2-8007 for detailed convoy preparation procedures. <ul> <li>k. Notifies commander when equipment reception team is prepared to move.</li> </ul>		

TASK PERFORMANCE / EVALUATION SUMMARY BLOCK							
ITERATION	1	2	3	4	5	м	TOTAL
TOTAL TASK STEPS EVALUATED							
TOTAL TASK STEPS "GO"							
TRAINING STATUS "GO"/"NO-GO"							

#### SUPPORTING INDIVIDUAL TASKS

Task Number	Task Title	References
101-92Y-0006(SL2)	Inspect equipment for accountability, cleanliness, and serviceability	STP 21-24-SMCT
551-88N-0002(SL2)	Prepare for Unit Movement	STP 21-24-SMCT
551-88N-0004(SL3)	Coordinate Unit Movement	STP 21-24-SMCT
850-001-2000(SL2)	Employ Accident Prevention Measures and Risk Mgt Process	STP 21-24-SMCT
850-001-3001(SL3)	Control Mission Safety Hazard	STP 21-24-SMCT
850-001-4001(SL4)	Integrate Risk Mgt Into Platoon	STP 21-24-SMCT

## SUPPORTING COLLECTIVE TASKS: NONE

#### **OPFOR TASKS AND STANDARDS**

TASK: Conduct Air Attacks (34-OPFOR-1006)

**CONDITION:** OPFOR elements in the rear area have forwarded the coordinates of enemy facilities/elements. OPFOR aircraft have been dispatched to attack enemy installations or convoys.

**STANDARD:** Support sites, command and control facilities, and/or convoys were located. Attack runs on designated targets were conducted. Enemy equipment, supplies, and vehicles were destroyed and enemy personnel were killed.

TASK: Conduct Aerial Reconnaissance (34-OPFOR-1007)

**CONDITION:** OPFOR HQ requires intelligence on the location and identification of enemy elements. Aircraft is dispatched to take photographs and conduct a visual inspection of enemy area.

**STANDARD:** Located and photographed enemy positions in assigned sectors, to include: support and storage bases and command and control facilities. Visual checks were conducted when possible. The enemy was not engaged. Priority Intelligence Requests and other Information Requirements were reported to OPFOR HQ.

ELEMENTS: COMPANY COMPANY HEADQUARTERS THREE C&J PLT HQ AIR RECON PLATOON HQ EW PLATOON HQ

**TASK:** Perform Demobilization Station Activities (63-2-8024.34-0001)(FM 100-17)

ITERATION:	1	2	3	4	5	(Circle)
COMMANDER/LEADER ASSESSM	IENT:		т	Р	U	(Circle)

**CONDITIONS:** The unit has redeployed to CONUS via airlift and arrived at the designated demobilization station via prearranged transportation. Aerial port of debarkation activities (63-2-8021) have been completed. The higher headquarters has an advance party at the demobilization station to assist in coordinating demobilization activities. Transportation support is available. The redeployment movement plan and port call message are available. The unit has a trained officer and/or NCO appointed as unit movement officer and alternate unit movement officer. The unit is deploying as part of a higher headquarters redeployment. Demobilization station activities are performed day or night. This task should not be trained in MOPP4.

**TASK STANDARDS:** Demobilization station activities were performed in accordance with the redeployment movement plan and higher headquarters guidance.

TASK STEPS AND PERFORMANCE MEASURES	GO	NO-GO
<ul> <li>* 1. Commander directs demobilization station activities.</li> <li>a. Verifies accountability of personnel, weapons, and equipment.</li> <li>b. Notifies higher headquarter's advance party representative the unit has arrived at the demobilization station.</li> <li>c. Directs unit headquarters to coordinate with demobilization station operations section to verify support for unit personnel, processing schedules, procedures, and requirements.</li> <li>d. Briefs unit on demobilization station duties and responsibilities.</li> <li>e. Directs convoy preparation activities.</li> <li>f. Verifies unit personnel have been fully briefed on entitlements.</li> <li>g. Verifies unit has completed arrangements for holdover personnel.</li> <li>h. Coordinates with higher headquarters staff elements and rear detachment, if applicable, on status of welcome home activities at home station.</li> <li>i. Verifies unit convoy is prepared to cross-start point.</li> <li>j. Briefs the higher headquarters commander or designated representative on status of demobilization station activities.</li> </ul>		
<ul> <li>* 2. Unit movement officer supervises demobilization station movement activities.</li> <li>a. Prepares and/or updates movement plans for all modes of transportation.</li> <li>b. Coordinates with S4 and/or arrival airfield control group officials for transportation, maintenance, logistics, and other support.</li> <li>c. Coordinates with S2/S3 representative, air terminal movement control team, or arrival airfield control group to verify movement schedules, procedures, and requirements.</li> <li>d. Supervises off-loading and staging of unit vehicles in accordance with arrival airfield control group guidance.</li> <li>e. Coordinates with S2/S3 representative for convoy clearance.</li> </ul>		

TASK STEPS AND PERFORMANCE MEASURES	GO	NO-GO
<ul> <li>f. Supervises preparation of convey for movement to home station, if necessary.</li> <li>g. Enforces safety procedures.</li> <li>NOTE: See task steps two through five of task 63-2-8008 for detailed convoy preparation procedures.</li> </ul>		
<ol> <li>Headquarters supervises demobilization station activities.         <ul> <li>a. Establishes accountability of personnel, weapons and equipment.</li> <li>b. Verifies life support and logistical support for unit personnel with demobilization station staff elements.</li> <li>c. Directs unit to secure weapons in designated arms room.</li> <li>d. Directs unit to report to designated location for reverse soldier readiness processing briefing.</li> <li>e. Monitors reverse soldier readiness processing for unit personnel to resolve problems if they occur.</li> <li>f. Verifies unit personnel have completed all reverse soldier readiness processing stations.</li> <li>g. Verifies transportation arrangements for all unit personnel.</li> </ul> </li> </ol>		
<ul> <li>4. Perform demobilization station activities. <ul> <li>a. Assemble in designated location for reverse soldier readiness processing briefings.</li> <li>b. Perform reverse soldier readiness processing activities.</li> <li>c. Prepare for departure via convoy and/or government transportation to home station.</li> <li>d. Prepare convoy for movement to home station, if necessary.</li> </ul> </li> <li>NOTE: See task steps two through five of task 63-2-8008 for detailed convoy preparation. <ul> <li>e. Load baggage on transportation for movement to home station.</li> <li>f. Board transportation for movement to home station.</li> <li>g. Employ safety procedures.</li> </ul> </li> </ul>		

TASK PERFORMANCE / EVALUATION SUMMARY BLOCK							
ITERATION	1	2	3	4	5		TOTAL
TOTAL TASK STEPS EVALUATED							
TOTAL TASK STEPS "GO"							
TRAINING STATUS "GO"/"NO-GO"							

# SUPPORTING INDIVIDUAL TASKS

Task Number	Task Title	References
101-92Y-0004(SL2)	Enforce Property Accountability Policies	STP 21-24-SMCT
101-92Y-0006(SL2)	Inspect equipment for accountability,	STP 21-24-SMCT
	cleanliness, and serviceability	
551-88N-0002(SL2)	Prepare for Unit Movement	STP 21-24-SMCT
551-88N-0003(SL4)	Plan Unit Move	STP 21-24-SMCT
551-88N-0004(SL3)	Coordinate Unit Movement	STP 21-24-SMCT
805C-PAD-2461(SL2	Maintain Accountability of Personnel (Status Report)	STP 21-24-SMCT

# SUPPORTING COLLECTIVE TASKS: NONE

#### **OPFOR TASKS AND STANDARDS**

TASK: Conduct Air Attacks (34-OPFOR-1006)

**CONDITION:** OPFOR elements in the rear area have forwarded the coordinates of enemy facilities/elements. OPFOR aircraft have been dispatched to attack enemy installations or convoys.

**STANDARD:** Support sites, command and control facilities, and/or convoys were located. Attack runs on designated targets were conducted. Enemy equipment, supplies, and vehicles were destroyed and enemy personnel were killed.

ELEMENTS: COMPANY COMPANY HEADQUARTERS THREE C&J PLT HQ EW PLT HQ AIR RECON PLATOON HQ EW PLATOON HQ

#### **TASK:** Conduct Integration Activities (63-2-8025.34-0001) (<u>FM 100-17-3</u>)

ITERATION:	1	2	3	4	5	М	(Circle)
COMMANDER/LEADER ASSESSM	IENT:		т	Р	U		(Circle)

**CONDITIONS:** Unit is in the process of deploying following receipt of an operations order. The unit has arrived at the port of debarkation, moved through the designated staging site and has closed in the theater assembly area. Prior to onward movement from the staging area, the unit verified that it met mission readiness criteria. The unit initiates command and control procedures with the gaining command. The unit security plan, unit access rosters, tactical standing operating procedures and current maps are available. The unit is deploying as part of a higher echelon deployment. Integration activities are performed day or night under all environmental conditions. Some iterations of this task should be performed in MOPP4.

**TASK STANDARDS:** Personnel and equipment were combat ready and integrated into the operational mission of the gaining tactical force commander.

TASK STEPS AND PERFORMANCE MEASURES	GO	NO-GO
<ul> <li>* 1. Commander supervises integration activities.</li> <li>a. Directs communications link-up into gaining command net.</li> <li>b. Directs unit to occupy area designated by gaining command.</li> <li>c. Directs unit headquarters to integrate unit security plan into gaining</li> </ul>		
<ul> <li>command's operational force protection measures.</li> <li>d. Directs unit headquarters to integrate into the gaining command's combat service support system.</li> <li>e. Directs unit headquarters to submit reports in accordance with gaining command standing operating procedures/operations plans.</li> </ul>		
<ol> <li>Headquarters completes integration actions.</li> <li>a. Enters tactical communications net.</li> <li>b. Integrates unit into theater assembly area security plan.</li> </ol>		
<ul> <li>c. Clarifies operational mission parameters with S2/S3.</li> <li>d. Submits required reports to gaining command.</li> <li>e. Conducts training as directed by gaining command.</li> <li>f. Coordinates support requirements with gaining command.</li> </ul>		
<ul> <li>g. Establishes direct support relationships with various support elements in the support structure to include supply, services, maintenance, and medical.</li> <li>h. Assumes missions as directed by gaining command.</li> </ul>		

TASK PERFORMANCE / EVALUATION SUMMARY BLOCK							
ITERATION	1	2	3	4	5	м	TOTAL
TOTAL TASK STEPS EVALUATED							
TOTAL TASK STEPS "GO"							
TRAINING STATUS "GO"/"NO-GO"							

#### SUPPORTING INDIVIDUAL TASKS

Task Number	Task Title	References
113-637-2001(SL1)	Communicate via a Tactical Radio	STP 21-1-SMCT
151-357-0002(SL4)	Coordinate Combat Service Support (CSS) Operations	STP 21-24-SMCT
159-200-2020(SL4)	Integrate threat capabilities into mission planning.	STP 21-24-SMCT
805C-PAD-2461(SL2	Maintain Accountability of Personnel (Status Report)	STP 21-24-SMCT

# SUPPORTING COLLECTIVE TASKS: NONE

# OPFOR TASKS AND STANDARDS: NONE

#### ELEMENTS: COMPANY COMPANY HEADQUARTERS THREE C&J PLT HQ EW PLT HQ AIR RECON PLATOON HQ EW PLATOON HQ

 TASK:
 Conduct Staging Activities
 (63-2-8026.34-0001)

 (FM 100-17-3)
 (HANDBOOK REF 97-1)

ITERATION:	1	2	3	4	5	М	(Circle)
COMMANDER/LEADER ASSESS	MENT:		т	Р	U		(Circle)

**CONDITIONS:** The unit is in the process of deploying following receipt of an operations order. The unit has arrived in-theater at the aerial port of debarkation and has moved to the theater-staging base to reunite with unit equipment. The unit's equipment reception team has just arrived at the theater-staging base from the seaport of debarkation with the equipment. The unit movement plan, security plan, unit access roster, tactical standing operating procedures, and current maps are available. The unit has a trained officer/NCO appointed as unit movement officer and alternate unit movement officer. The unit is deploying as part of a higher echelon deployment. Staging activities are performed day or night under all environmental conditions. Some iterations of this task should be performed in MOPP4.

**TASK STANDARDS:** Personnel and equipment were mission capable, configured for the specific mission, and prepared for onward movement to the tactical assembly area.

NOTE: Since staging bases are not always available, units should be prepared to move directly to the tactical assembly area or into their area of operations from the port staging area. When this is necessary, the marshaling/staging functions are performed in a designated staging area in the vicinity of the port.

TASK STEPS AND PERFORMANCE MEASURES	GO	NO-GO
* 1. Commander supervises staging activities.		
a. Directs accountability be established for unit personnel and equipment		
<ul> <li>b. Marshals unit personnel and equipment in preparation for onward movement.</li> </ul>		
<ul> <li>c. Notifies command and control element of the theater staging base of unit arrival.</li> </ul>		
d. Files initial unit status report as directed.		
e. Conducts "Road-to-War" brief.		
f. Conducts threat brief for all soldiers.		
g. Conducts rules of engagement brief.		
h. Directs movement planning.		
i. Notifies higher headquarters on status of unit.		
j. Receives daily situational briefings from unit leaders.		
k. Notifies theater staging base when readiness is achieved.		
2. Headquarters performs staging activities.		
a. Establishes command post.		
b. Verifies accountability of personnel and equipment.		
c. Coordinates for life support.		
<ul> <li>Provides information concerning staging area activities based on standing operating procedures to element leaders.</li> </ul>		
e. Conducts risk assessment for onward movement.		

TASK STEPS AND PERFORMANCE MEASURES	GO	NO-GO
<ul> <li>f. Establishes communications with reception, staging, onward movement, and integration providers and higher-level commands.</li> <li>g. Establishes training objectives to be completed in the staging area.</li> <li>h. Verifies routes of march and support arrangements.</li> <li>i. Reports incremental buildup of combat power in accordance with theater staging base standing operating procedures.</li> <li>j. Conducts daily meetings with staging base operators.</li> </ul>		
<ul> <li>* 3. Unit movement officer performs staging activities.</li> <li>a. Stages equipment in correct configuration for onward movement.</li> <li>b. Plans onward movement to the tactical assembly area.</li> <li>c. Coordinates with movement control team for onward movement.</li> <li>d. Prepares vehicles and equipment for movement.</li> <li>e. Verifies equipment is properly loaded on vehicles.</li> <li>f. Identifies convoy support centers.</li> <li>g. Prepares movement order.</li> <li>h. Briefs convoy personnel.</li> <li>i. Verifies start point time is established.</li> </ul>		
<ul> <li>4. Conduct staging activities. <ul> <li>a. Verify support needs are met for unit personnel.</li> <li>b. Perform maintenance activities to ensure all equipment is serviceable and operational, to include refueling and preventive maintenance checks and services.</li> <li>c. Upload equipment and supplies onto vehicles.</li> <li>d. Inventory all property.</li> <li>e. Identify all shortages.</li> <li>f. Sign hand receipts.</li> <li>g. Maintain personnel accountability.</li> <li>h. Draw basic loads of Class I, II, V and VIII.</li> <li>i. Initiate security measures as directed.</li> <li>j. Perform force protection operations.</li> <li>k. Conduct training.</li> <li>l. Conduct test-driving, bore sighting, and range activities.</li> </ul> </li> </ul>		

TASK PERFORMANCE / EVALUATION SUMMARY BLOCK							
ITERATION	1	2	3	4	5	м	TOTAL
TOTAL TASK STEPS EVALUATED							
TOTAL TASK STEPS "GO"							
TRAINING STATUS "GO"/"NO-GO"							

## SUPPORTING INDIVIDUAL TASKS

# Task Number

071-331-0815(SL1) 805C-PAD-2461(SL2

Task TitlePractice Noise, Light, and Litter DisciplineMaintain Accountability of Personnel (StatusReport)

References STP 21-1-SMCT

STP 21-24-SMCT

## SUPPORTING COLLECTIVE TASKS: NONE

#### **OPFOR TASKS AND STANDARDS**

TASK: Conduct Air Attacks (34-OPFOR-1006)

**CONDITION:** OPFOR elements in the rear area have forwarded the coordinates of enemy facilities/elements. OPFOR aircraft have been dispatched to attack enemy installations or convoys.

**STANDARD:** Support sites, command and control facilities, and/or convoys were located. Attack runs on designated targets were conducted. Enemy equipment, supplies, and vehicles were destroyed and enemy personnel were killed.

TASK: Conduct Aerial Reconnaissance (34-OPFOR-1007)

**CONDITION:** OPFOR HQ requires intelligence on the location and identification of enemy elements. Aircraft is dispatched to take photographs and conduct a visual inspection of enemy area.

**STANDARD:** Located and photographed enemy positions in assigned sectors, to include: support and storage bases and command and control facilities. Visual checks were conducted when possible. The enemy was not engaged. Priority Intelligence Requests and other Information Requirements were reported to OPFOR HQ.

TASK: Plan Unit Mobilization in	a Peacetime Environment	(63	-2-80	27.34-	0001)		
( <u>FM 100-17</u> )	(FM 100-23)			(H	ANDB	OOK I	REF 97-1)
ITERATION	:	1	2	3	4	5	(Circle)
COMMAND	ER/LEADER ASSESSME	NT:		т	Р	U	(Circle)

**CONDITIONS:** The unit is operating in a normal peacetime environment at a normal state of readiness. The unit has a wartime mission with a corresponding operations plan on file. Unit is conducting its operational mission and mission essential task list training. The unit mobilization plan, movement plan, recall plan, security plan, unit access rosters, and current maps are available. The unit is deploying as part of a higher echelon deployment. Training requirements identified during this task are performed in the task: Perform Predeployment Training Activities. Peacetime deployment planning activities are performed day or night under all environmental conditions, except nuclear, biological, and chemical.

NOTE: Mobilization plans are required only for reserve components units. Reserve component-specific task steps and performance measures are annotated "reserve component". This task should not be trained in MOPP4.

**TASK STANDARDS:** Mobilization plan (reserve component), movement plan, and readiness standing operating procedures were completed in accordance with governing regulations and higher headquarters directions.

TASK STEPS AND PERFORMANCE MEASURES	GO	NO-GO
<ul> <li>* 1. Commander analyzes mission.</li> <li>a. Identifies tasks in the operations plan/concept plan.</li> <li>b. Identifies documented deployment policies and procedures from the readiness standing operating procedures. Mobilization plan (reserve component) and movement plan.</li> <li>c. Updates unit mission essential task list to reflect current mission.</li> <li>d. Verifies mission parameters and details with higher headquarters.</li> <li>e. Briefs unit leaders on deployment and mission requirements.</li> </ul>		
<ul> <li>* 2. Commander directs deployment planning.</li> <li>a. Directs mobilization officer to update mobilization plan (reserve component) based on current mission guidance.</li> <li>b. Directs unit movement officer to update the unit movement plan based on current mission guidance.</li> <li>c. Verifies unit movement officer and alternate unit movement officer are on orders and trained.</li> <li>d. Direct unit leaders to update unit readiness standing operating procedures.</li> <li>e. Directs unit leaders to update unit battle book, to include the unit missions, organization, locations of mobilization station and ports, and extracts from the applicable plans.</li> <li>f. Coordinates mission parameters and details with higher headquarters.</li> <li>g. Identifies deployment training requirements.</li> <li>h. Validates mobilization plan (reserve component).</li> </ul>		
<ul> <li>* 3. Mobilization officer updates mobilization plan (reserve component).</li> <li>NOTE: Mobilization plan is updated annually or whenever a change occurs in unit mission or structure.</li> <li>a. Revalidates support agreements.</li> </ul>		

<ul> <li>NOTE: The unit movement plan is updated annually or whenever a change occurs in unit mission or structure.</li> <li>a. Identifies the administrative, logistics, and coordinating requirements for the plan.</li> <li>b. Verifies load plans are current and entered into the automated unit equipment list.</li> <li>c. Updates air load plan based on current mission.</li> <li>e. Prepares movement binders with key data, to include checklists, the current copy of the automated unit equipment list, the deployment equipment list, and strip maps.</li> <li>f. Identifies hazardous and sensitive/classified cargo and handling procedures.</li> <li>g. Identifies blocking, bracing, packing, and crating team material requirements.</li> <li>h. Coordinates ground movement plan to designated ports with supporting installation transportation office and local authorities.</li> <li>i. Verifies personnel identified for deployment equipment teams, super cargoes, and advance parties are deployable.</li> <li>j. Coordinates tactical information and security requirements with the S2/S3 Section.</li> <li>* 5. Commander reviews unit readiness status.</li> <li>a. Validates requisitions for all equipment shortages.</li> <li>b. Directs unit supply to conduct an inventory of unit basic load items.</li> <li>c. Identifies unit training status for deployment mission, to include individual/crew served weapons; nuclear, biological, and chemical team; driver critification; special equipment; rail teams; ait load/palle build team; blocking, bracing, packing, and crating team; and hazardous material handlers.</li> <li>d) Directs unit headquarters to coordinate unit soldier readiness processing with S1 or supporting installation.</li> <li>d) Directs unit headquarters to coordinate unit soldier readiness processing with S1 or supporting installation.</li> <li>d) Directs unit nearing betauto to identify maintenance affecting readiness.</li> <li>i. Initiates action to orsolve unit maintenanee affecting readiness.</li> <li>j. Initiates action to circen m</li></ul>	TASK STEPS AND PERFORMANCE MEASURES	GO	NO-GO
<ul> <li>* 4. Unit movement officer updates unit movement plan.</li> <li>NOTE: The unit movement plan is updated annually or whenever a change occurs in unit mission or structure.</li> <li>a. Identifies the administrative, logistics, and coordinating requirements for the plan.</li> <li>b. Verifies load plans are current and entered into the automated unit equipment list.</li> <li>c. Updates deployment equipment list based on current mission.</li> <li>e. Updates dial load plan based on current mission.</li> <li>e. Prepares movement binders with key data, to include checklists, the current copy of the automated unit equipment list, the deployment equipment list, and strip maps.</li> <li>f. Identifies blocking, bracing, packing, and crating team material requirements.</li> <li>h. Coordinates ground movement plan to designated ports with supporting installation transportation office and local authorities.</li> <li>i. Verifies personnel identified for deployment equipment teams, super cargoes, and advance parties are deployable.</li> <li>j. Coordinates tractical information and security requirements with the S2/S3 Section.</li> <li>* 5. Commander reviews unit readiness status.</li> <li>a. Validates requisitions for all equipment shortages.</li> <li>b. Directs unit supply to conduct an inventory of unit basic load items.</li> <li>c. Identifies unit training status for deployment mission, to include individual/crew served weapons; nuclear, biological, and chemical team; driver certification; special equipment; rail team; and hazardous material handlers.</li> <li>d. Directs unit headquarters to coordinate unit soldier readiness processing with S1 or supporting installation.</li> <li>e. Directs unit to maintain mobilization packet for each soldier in accordance with S1 or supporting installation.</li> <li>c. Directs unit liaison with mobilization packet for each soldier in accordance with S1 or supporting installation.</li> <li>e. Directs unit liaison with mobilization packet for each soldier in accordance with S1 or su</li></ul>			
<ul> <li>NOTE: The unit movement plan is updated annually or whenever a change occurs in unit mission or structure.</li> <li>a. Identifies the administrative, logistics, and coordinating requirements for the plan.</li> <li>b. Verifies load plans are current and entered into the automated unit equipment list.</li> <li>c. Updates air load plan based on current mission.</li> <li>e. Prepares movement binders with key data, to include checklists, the current copy of the automated unit equipment list, the deployment equipment list, and strip maps.</li> <li>f. Identifies hazardous and sensitive/classified cargo and handling procedures.</li> <li>g. Identifies blocking, bracing, packing, and crating team material requirements.</li> <li>h. Coordinates ground movement plan to designated ports with supporting installation transportation office and local authorities.</li> <li>i. Verifies personnel identified for deployment equipment teams, super cargoes, and advance parties are deployable.</li> <li>j. Coordinates tactical information and security requirements with the S2/S3 Section.</li> <li>* 5. Commander reviews unit readiness status.</li> <li>a. Validates requisitions for all equipment shortages.</li> <li>b. Directs unit supply to conduct an inventory of unit basic load items.</li> <li>c. Identifies unit training status for deployment mission, to include individual/crew served weapons; nuclear, biological, and chemical team; driver critification; special equipment; rail teams; ait load/palle build team; blocking, bracing, packing, and crating team; and hazardous material handlers.</li> <li>d) Directs unit headquarters to coordinate unit soldier readiness processing with S1 or supporting installation.</li> <li>d) Directs unit headquarters to coordinate unit soldier readiness processing with S1 or supporting installation.</li> <li>d) Directs unit nearing betauto to identify maintenance affecting readiness.</li> <li>i. Initiates action to orsolve unit maintenanee affecting readiness.</li> <li>j. Initiates action to circen m</li></ul>	c. Validates unit retrieval plan.		
<ul> <li>unit mission or structure.</li> <li>a. Identifies the administrative, logistics, and coordinating requirements for the plan.</li> <li>b. Verifies load plans are current and entered into the automated unit equipment list.</li> <li>c. Updates deployment equipment list based on current mission.</li> <li>d. Updates air load plan based on current mission.</li> <li>e. Prepares movement binders with key data, to include checklists, the current copy of the automated unit equipment list, the deployment equipment list, and strip maps.</li> <li>f. Identifies hazardous and sensitive/classified cargo and handling procedures.</li> <li>g. Identifies blocking, bracing, packing, and crating team material requirements.</li> <li>n. Coordinates ground movement plan to designated ports with supporting installation transportation office and local authorities.</li> <li>i. Verifies personnel identified for deployment equipment teams, super cargoes, and advance parties are deployable.</li> <li>j. Coordinates tactical information and security requirements with the S2/S3 Section.</li> <li>* 5. Commander reviews unit readiness status.</li> <li>a. Validates requisitions for all equipment hisotrages.</li> <li>b. Directs unit supply to conduct an inventory of unit basic load items.</li> <li>c. Identifies unit training status for deployment mission, to include individual/crew served weapons; nuclear, biological, and chemical team; driver certification; special equipment; rail teams; air load/pallet build team; blocking, bracing, packing, and crating team, and hazardous material handlers.</li> <li>d. Directs unit headquarters to coordinate unit soldier readiness processing with S1 or supporting installation.</li> <li>e. Directs unit neadines ection to acted to acte soldier in accordance with directives (reserve component).</li> <li>f. Directs model polyable personnel issues.</li> <li>h. Maintains unit liaison with mobilization packet for each soldier in accordance with directives (reserve component).</li> <li>f. Directs maints mobiliz</li></ul>	* 4. Unit movement officer updates unit movement plan.		
<ul> <li>a. Identifies the administrative, logistics, and coordinating requirements for the plan.</li> <li>b. Verifies load plans are current and entered into the automated unit equipment list.</li> <li>c. Updates deployment equipment list based on current mission.</li> <li>d. Updates diployment equipment list based on current mission.</li> <li>e. Prepares movement binders with key data, to include checklists, the current copy of the automated unit equipment list, the deployment equipment list, and strip maps.</li> <li>f. Identifies blocking, bracing, packing, and crating team material requirements.</li> <li>h. Coordinates ground movement plan to designated ports with supporting installation transportation office and local authorities.</li> <li>i. Verifies personnel identified for deployment equipment teams, super cargoes, and advance parties are deployable.</li> <li>j. Coordinates tactical information and security requirements.</li> <li>a. Validates requisitions for all equipment solvable.</li> <li>j. Coordinates tactical information and security requirements with the S2/S3 Section.</li> <li>* 5. Commander reviews unit readiness status.</li> <li>a. Validates requisitions for all equipment solvabase.</li> <li>b. Directs unit supply to conduct an inventory of unit basic load items.</li> <li>c. Identifies unit training status for deployment mission, to include individual/crew served weapons; nuclear, biological, and chemical team; driver critification; special equipment; and hazardous material handlers.</li> <li>d. Directs unit headquarters to coordinate unit soldier readiness processing with S1 or supporting installation.</li> <li>e. Directs unit headpuarters to coordinate unit soldier in accordance with directives (reserve component).</li> <li>f. Directs unit headpuarters to coordinate unit soldier readiness processing with S1 or supporting installation.</li> <li>e. Directs unit headpuarters to coordinate to a soldier in accordance with directives (reserve component).</li> <li>f. Directs unit headpuarters to ic</li></ul>			
<ul> <li>plan.</li> <li>b. Verifies load plans are current and entered into the automated unit equipment list.</li> <li>c. Updates deployment equipment list based on current mission.</li> <li>d. Updates air load plan based on current mission.</li> <li>e. Prepares movement binders with key data, to include checklists, the current copy of the automated unit equipment list, the deployment equipment list, and strip maps.</li> <li>f. Identifies hazardous and sensitive/classified cargo and handling procedures.</li> <li>g. Identifies blocking, bracing, packing, and crating team material requirements.</li> <li>h. Coordinates ground movement plan to designated ports with supporting installation transportation office and local authorities.</li> <li>i. Verifies personnel identified for deployment equipment teams, super cargoes, and advance parties are deployable.</li> <li>j. Coordinates tactical information and security requirements with the S2/S3 Section.</li> <li>* 5. Commander reviews unit readiness status.</li> <li>a. Validates requisitions for all equipment shortages.</li> <li>b. Directs unit supply to conduct an inventory of unit basic load items.</li> <li>c. Identifies unit training status for deployment mission, to include individual/crew served weapons; nuclear, biological, and chemical team; driver certification; special equipment; rail teams; air load/pallet build team; blocking, bracing, packing, and crating team; and hazardous material handlers.</li> <li>d. Directs unit headquarters to coordinate unit soldier readiness processing with S1 or supporting installation.</li> <li>e. Directs noil to maintain mobilization packet for each soldier in accordance with directives (reserve component).</li> <li>f. Directs noil teamics to to identify maintenance affecting readiness.</li> <li>j. Initects action to resolve unit maintenance problems affecting readiness.</li> <li>k. Directs unit laison with mobilization station.</li> <li>b. Directs unit aleance excit to to identify maintenance affecting readiness.</li> <li>j. In</li></ul>			
<ul> <li>b. Verifies load plans are current and entered into the automated unit equipment list.</li> <li>c. Updates deployment equipment list based on current mission.</li> <li>d. Updates air load plan based on current mission.</li> <li>e. Prepares movement binders with key data, to include checklists, the current copy of the automated unit equipment list, the deployment equipment list, and strip maps.</li> <li>f. Identifies blazardous and sensitive/classified cargo and handling procedures.</li> <li>g. Identifies blocking, bracing, packing, and crating team material requirements.</li> <li>h. Coordinates ground movement plan to designated ports with supporting installation transportation office and local authorities.</li> <li>i. Verifies personnel identified for deployment equipment teams, super cargoes, and advance parties are deployable.</li> <li>j. Coordinates tactical information and security requirements with the S2/S3 Section.</li> <li>* 5. Commander reviews unit readiness status.</li> <li>a. Validates requisitions for all equipment shortages.</li> <li>b. Directs unit supply to conduct an inventory of unit basic load items.</li> <li>c. Identifies unit training status for deployment mission, to include individual/crew served weapons; nuclear, biological, and chemical team; driver certification; special equipment; rail teams; air load/pallet build team; blocking, bracing, packing, and crating teams; and hazardous material handlers.</li> <li>d. Directs unit headquarters to coordinate unit soldier readiness processing with \$1 or supporting installation.</li> <li>e. Directs unit headquarters to score members not available for deployment.</li> <li>g. Resolves nondeployable personnel issues.</li> <li>h. Maintains unit liaison with mobilization station.</li> <li>i. Directs maintenance section to identify maintenance affecting readiness.</li> <li>j. Initets action to resolve unit maintenance problems affecting readiness.</li> <li>j. Inites section portions of the readiness standing operating procedures and tactical</li></ul>			
<ul> <li>c. Updates deployment equipment list based on current mission.</li> <li>d. Updates air load plan based on current mission.</li> <li>e. Prepares movement binders with key data, to include checklists, the current copy of the automated unit equipment list, the deployment equipment list, and strip maps.</li> <li>f. I dentifies hazardous and sensitive/classified cargo and handling procedures.</li> <li>g. Identifies blocking, bracing, packing, and crating team material requirements.</li> <li>h. Coordinates ground movement plan to designated ports with supporting installation transportation office and local authorities.</li> <li>i. Verifies personnel identified for deployment equipment teams, super cargoes, and advance parties are deployable.</li> <li>j. Coordinates tactical information and security requirements with the S2/S3 Section.</li> <li>* 5. Commander reviews unit readiness status.</li> <li>a. Validates requisitions for all equipment shortages.</li> <li>b. Directs unit supply to conduct an inventory of unit basic load items.</li> <li>c. Identifies unit training status for deployment mission, to include individual/crew served weapons; nuclear, biological, and chemical team; driver certification; special equipment; rail teams; air load/pallet build team; blocking, bracing, packing, and crating team; and hazardous material handlers.</li> <li>d. Directs unit to maintain mobilization packet for each soldier in accordance with directives (reserve component).</li> <li>f. Directs personnel section to screen members not available for deployment.</li> <li>g. Resolves nondeployable personnel issues.</li> <li>h. Maintains unit liaison with mobilization station.</li> <li>i. Directs unit safety officer to prepare risk assessment of the deployment operation.</li> <li>* Orets unit safety officer to prepare risk assessment of the deployment operation.</li> <li>* Oretate section portions of the readiness standing operating procedures and tactical standing operating procedures.</li> <li>b. Update section portions of the</li></ul>			
<ul> <li>d. Updates air load plan based on current mission.</li> <li>e. Prepares movement binders with key data, to include checklists, the current copy of the automated unit equipment list, the deployment equipment list, and strip maps.</li> <li>f. Identifies hazardous and sensitive/classified cargo and handling procedures.</li> <li>g. Identifies blocking, bracing, packing, and crating team material requirements.</li> <li>h. Coordinates ground movement plan to designated ports with supporting installation transportation office and local authorities.</li> <li>i. Verifies personnel identified for deployment equipment teams, super cargoes, and advance parties are deployable.</li> <li>j. Coordinates tactical information and security requirements with the S2/S3 Section.</li> <li>* 5. Commander reviews unit readiness status.</li> <li>a. Validates requisitions for all equipment shortages.</li> <li>b. Directs unit supply to conduct an inventory of unit basic load items.</li> <li>c. Identifies unit training status for deployment mission, to include individual/crew served weapons; nuclear, biological, and chemical team; driver certification; special equipment; rail teams; air load/pallet build team; blocking, bracing, packing, and crating team; and hazardous material handlers.</li> <li>d. Directs unit headquarters to coordinate unit soldier readiness processing with S1 or supporting installation packet for each soldier in accordance with directives (reserve component).</li> <li>f. Directs personnel section to screen members not available for deployment.</li> <li>g. Resolves nondeployable personnel issues.</li> <li>h. Maintains unit liaison with mobilization station.</li> <li>i. Directs maintenance section to identify maintenance affecting readiness.</li> <li>j. Initiates action to resolve unit maintenance problems affecting readiness.</li> <li>k. Directs on to safety officer to prepare risk assessment of the deployment operation.</li> <li>* 6. Prepare for mobilization.</li> <li>a. Update section portions of the readines</li></ul>			
<ul> <li>e. Prepares movement binders with key data, to include checklists, the current copy of the automated unit equipment list, the deployment equipment list, and strip maps.</li> <li>f. Identifies hazardous and sensitive/classified cargo and handling procedures.</li> <li>g. Identifies blocking, bracing, packing, and crating team material requirements.</li> <li>h. Coordinates ground movement plan to designated ports with supporting installation transportation office and local authorities.</li> <li>i. Verifies personnel identified for deployment equipment teams, super cargoes, and advance parties are deployable.</li> <li>j. Coordinates tactical information and security requirements with the S2/S3 Section.</li> <li>* 5. Commander reviews unit readiness status.</li> <li>a. Validates requisitions for all equipment shortages.</li> <li>b. Directs unit supply to conduct an inventory of unit basic load items.</li> <li>c. Identifies unit training status for deployment mission, to include individual/crew served weapons; nuclear, biological, and chemical team; driver certification; special equipment; rail team; air load/pallet build team; blocking, bracing, packing, and crating team; and hazardous material handlers.</li> <li>d. Directs unit headquarters to coordinate unit soldier readiness processing with S1 or supporting installation.</li> <li>e. Directs unit liaison with mobilization packet for each soldier in accordance with directives (reserve component).</li> <li>f. Directs maintenance section to screen members not available for deployment.</li> <li>g. Resolves nondeployable personnel issues.</li> <li>h. Maintains unit liaison with mobilization station.</li> <li>i. Directs unit safety officer to prepare risk assessment of the deployment operation.</li> <li>* 6. Prepare for mobilization.</li> <li>a. Update section portions of the readiness standing operating procedures and tactical standing operating procedures.</li> <li>b. Update section portions of the readiness standing operating procedures and tactical standing</li></ul>			
<ul> <li>copy of the automated unit equipment list, the deployment equipment list, and strip maps.</li> <li>1. Identifies hazardous and sensitive/classified cargo and handling procedures.</li> <li>g. Identifies blocking, bracing, packing, and crating team material requirements.</li> <li>h. Coordinates ground movement plan to designated ports with supporting installation transportation office and local authorities.</li> <li>i. Verifies personnel identified for deployment equipment teams, super cargoes, and advance parties are deployable.</li> <li>j. Coordinates tactical information and security requirements with the S2/S3 Section.</li> <li>* 5. Commander reviews unit readiness status.</li> <li>a. Validates requisitions for all equipment shortages.</li> <li>b. Directs unit supply to conduct an inventory of unit basic load items.</li> <li>c. Identifies unit training status for deployment mission, to include individual/crew served weapons; nuclear, biological, and chemical team; driver certification; special equipment; rail teams; air load/pallet build team; blocking, bracing, packing, and crating team; and hazardous material handlers.</li> <li>d. Directs unit headquarters to coordinate unit soldier readiness processing with S1 or supporting installation.</li> <li>e. Directs personnel section to screen members not available for deployment.</li> <li>g. Resolves nondeployable personnel issues.</li> <li>h. Maintains unit liaison with mobilization station.</li> <li>i. Directs maintenance section to identify maintenance affecting readiness.</li> <li>j. Initiates action to resolve unit maintenance problems affecting readiness.</li> <li>j. Directs mobilization.</li> <li>a. Update section portions of the readiness standing operating procedures and tactical standing operating procedures.</li> <li>b. Update section portions of the readiness standing operating procedures and tactical standing operating procedures.</li> <li>b. Update section portions of the unit battle book, to include the unit mission,</li> </ul>			
<ul> <li>and strip maps.</li> <li>1. Identifies hazardous and sensitive/classified cargo and handling procedures.</li> <li>g. Identifies blocking, bracing, packing, and crating team material requirements.</li> <li>h. Coordinates ground movement plan to designated ports with supporting installation transportation office and local authorities.</li> <li>i. Verifies personnel identified for deployment equipment teams, super cargoes, and advance parties are deployable.</li> <li>j. Coordinates tactical information and security requirements with the S2/S3 Section.</li> <li>* 5. Commander reviews unit readiness status.</li> <li>a. Validates requisitions for all equipment shortages.</li> <li>b. Directs unit raining status for deployment mission, to include individual/crew served weapons; nuclear, biological, and chemical team; blocking, bracing, packing, and crating team; and hazardous material handlers.</li> <li>d. Directs unit headquarters to coordinate unit soldier readiness processing with S1 or supporting installation.</li> <li>e. Directs unit to maintain mobilization packet for each soldier in accordance with directives (reserve component).</li> <li>f. Directs maintenance section to screen members not available for deployment.</li> <li>g. Resolves nondeployable personnel issues.</li> <li>h. Maintains unit liaison with mobilization station.</li> <li>i. Directs maintenance section to identify maintenance affecting readiness.</li> <li>j. Initiates action to resolve unit maintenance problems affecting readiness.</li> <li>k. Directs unit safety officer to prepare risk assessment of the deployment operation.</li> <li>* 6. Prepare for mobilization.</li> <li>a. Update section portions of the readiness standing operating procedures and tactical standing operating procedures.</li> <li>b. Update section portions of the readiness standing operating procedures and tactical standing operating procedures.</li> </ul>			
<ul> <li>procedures.</li> <li>g. Identifies blocking, bracing, packing, and crating team material requirements.</li> <li>h. Coordinates ground movement plan to designated ports with supporting installation transportation office and local authorities.</li> <li>i. Verifies personnel identified for deployment equipment teams, super cargoes, and advance parties are deployable.</li> <li>j. Coordinates tactical information and security requirements with the S2/S3 Section.</li> <li>* 5. Commander reviews unit readiness status.</li> <li>a. Validates requisitions for all equipment shortages.</li> <li>b. Directs unit supply to conduct an inventory of unit basic load items.</li> <li>c. Identifies unit training status for deployment mission, to include individual/crew served weapons; nuclear, biological, and chemical team; driver certification; special equipment; rail teams; air load/pallet build team; blocking, bracing, packing, and crating team; and hazardous material handlers.</li> <li>d. Directs unit to maintain mobilization packet for each soldier in accordance with S1 or supporting installation.</li> <li>e. Directs nonel section to screen members not available for deployment.</li> <li>g. Resolves nondeployable personnel issues.</li> <li>h. Maintains unit liaison with mobilization station.</li> <li>i. Directs unit safety officer to prepare risk assessment of the deployment operation.</li> <li>* 6. Prepare for mobilization.</li> <li>a. Update section portions of the readiness standing operating procedures and tactical standing operating procedures.</li> <li>b. Update section portions of the unit battle book, to include the unit mission,</li> </ul>			
<ul> <li>g. İdentifies blocking, bracing, packing, and crating team material requirements.</li> <li>h. Coordinates ground movement plan to designated ports with supporting installation transportation office and local authorities.</li> <li>i. Verifies personnel identified for deployment equipment teams, super cargoes, and advance parties are deployable.</li> <li>j. Coordinates tactical information and security requirements with the S2/S3 Section.</li> <li>* 5. Commander reviews unit readiness status.</li> <li>a. Validates requisitions for all equipment shortages.</li> <li>b. Directs unit supply to conduct an inventory of unit basic load items.</li> <li>c. Identifies unit training status for deployment mission, to include individual/crew served weapons; nuclear, biological, and chemical team; driver certification; special equipment; rail teams; air load/pallet build team; blocking, bracing, packing, and crating team; and hazardous material handlers.</li> <li>d. Directs unit to maintain mobilization packet for each soldier in accordance with directives (reserve component).</li> <li>f. Directs pronnel section to screen members not available for deployment.</li> <li>g. Resolves nondeployable personnel issues.</li> <li>h. Maintains unit liaison with mobilization station.</li> <li>i. Directs unit safety officer to prepare risk assessment of the deployment operation.</li> <li>* 6. Prepare for mobilization.</li> <li>a. Update section portions of the readiness standing operating procedures and tactical standing operating procedures.</li> <li>b. Update section portions of the unit battle book, to include the unit mission,</li> </ul>			
<ul> <li>requirements.</li> <li>h. Coordinates ground movement plan to designated ports with supporting installation transportation office and local authorities.</li> <li>i. Verifies personnel identified for deployment equipment teams, super cargoes, and advance parties are deployable.</li> <li>j. Coordinates tactical information and security requirements with the S2/S3 Section.</li> <li>* 5. Commander reviews unit readiness status.</li> <li>a. Validates requisitions for all equipment shortages.</li> <li>b. Directs unit supply to conduct an inventory of unit basic load items.</li> <li>c. Identifies unit training status for deployment mission, to include individual/crew served weapons; nuclear, biological, and chemical team; blocking, bracing, packing, and crating team; and hazardous material handlers.</li> <li>d. Directs unit headquarters to coordinate unit soldier readiness processing with S1 or supporting installation.</li> <li>e. Directs unit to maintain mobilization packet for each soldier in accordance with directives (reserve component).</li> <li>f. Directs personnel section to screen members not available for deployment.</li> <li>g. Resolves nondeployable personnel issues.</li> <li>h. Maintains unit liaison with mobilization station.</li> <li>i. Directs unit safety officer to prepare risk assessment of the deployment operation.</li> <li>* Directs unit safety officer to prepare risk assessment of the deployment operation.</li> <li>* 6. Prepare for mobilization.</li> <li>a. Update section portions of the readiness standing operating procedures and tactical standing operating procedures.</li> <li>b. Update section portions of the unit battle book, to include the unit mission,</li> </ul>			
<ul> <li>h. Coordinates ground movement plan to designated ports with supporting installation transportation office and local authorities.</li> <li>i. Verifies personnel identified for deployment equipment teams, super cargoes, and advance parties are deployable.</li> <li>j. Coordinates tactical information and security requirements with the S2/S3 Section.</li> <li>* 5. Commander reviews unit readiness status. <ul> <li>a. Validates requisitions for all equipment shortages.</li> <li>b. Directs unit supply to conduct an inventory of unit basic load items.</li> <li>c. Identifies unit training status for deployment mission, to include individual/crew served weapons; nuclear, biological, and chemical team; driver certification; special equipment; rail teams; air load/pallet build team; blocking, bracing, packing, and crating team; and hazardous material handlers.</li> <li>d. Directs unit headquarters to coordinate unit soldier readiness processing with 51 or supporting installation.</li> <li>e. Directs unit on maintain mobilization packet for each soldier in accordance with directives (reserve component).</li> <li>f. Directs ervite (reserve component).</li> <li>f. Directs ervite (reserve component) issues.</li> <li>h. Maintains unit liaison with mobilization station.</li> <li>i. Directs unit safety officer to prepare risk assessment of the deployment operation.</li> <li>s. Directs unit safety officer to prepare risk assessment of the deployment operation.</li> </ul> </li> <li>* 6. Prepare for mobilization.</li> <li>a. Update section portions of the readiness standing operating procedures and tactical standing operating procedures.</li> <li>b. Update section portions of the unit battle book, to include the unit mission,</li> </ul>			
<ul> <li>installation transportation office and local authorities.</li> <li>i. Verifies personnel identified for deployment equipment teams, super cargoes, and advance parties are deployable.</li> <li>j. Coordinates tactical information and security requirements with the S2/S3 Section.</li> <li>* 5. Commander reviews unit readiness status. <ul> <li>a. Validates requisitions for all equipment shortages.</li> <li>b. Directs unit supply to conduct an inventory of unit basic load items.</li> <li>c. Identifies unit training status for deployment mission, to include individual/crew served weapons; nuclear, biological, and chemical team; driver certification; special equipment; rail teams; air load/pallet build team; blocking, bracing, packing, and crating team; and hazardous material handlers.</li> <li>d. Directs unit headquarters to coordinate unit soldier readiness processing with S1 or supporting installation.</li> <li>e. Directs unit to maintain mobilization packet for each soldier in accordance with directives (reserve component).</li> <li>f. Directs maintenance section to screen members not available for deployment.</li> <li>g. Resolves nondeployable personnel issues.</li> <li>h. Maintains unit liaison with mobilization station.</li> <li>i. Directs unit safety officer to prepare risk assessment of the deployment operation.</li> <li>* Directs unit safety officer to prepare risk assessment of the deployment operation.</li> </ul> </li> <li>* 6. Prepare for mobilization.</li> <li>a. Update section portions of the readiness standing operating procedures and tactical standing operating procedures.</li> <li>b. Update section portions of the unit battle book, to include the unit mission,</li> </ul>			
<ul> <li>i. Verifies personnel identified for deployment equipment teams, super cargoes, and advance parties are deployable.</li> <li>j. Coordinates tactical information and security requirements with the S2/S3 Section.</li> <li>* 5. Commander reviews unit readiness status. <ul> <li>a. Validates requisitions for all equipment shortages.</li> <li>b. Directs unit supply to conduct an inventory of unit basic load items.</li> <li>c. Identifies unit training status for deployment mission, to include individual/crew served weapons; nuclear, biological, and chemical team; driver certification; special equipment; rail teams; air load/pallet build team; blocking, bracing, packing, and crating team; and hazardous material handlers.</li> <li>d. Directs unit headquarters to coordinate unit soldier readiness processing with S1 or supporting installation.</li> <li>e. Directs unit to maintain mobilization packet for each soldier in accordance with directives (reserve component).</li> <li>f. Directs personnel section to screen members not available for deployment.</li> <li>g. Resolves nondeployable personnel issues.</li> <li>h. Maintains unit liaison with mobilization station.</li> <li>i. Directs unit safety officer to prepare risk assessment of the deployment operation.</li> </ul> </li> <li>* 6. Prepare for mobilization.</li> <li>a. Update section portions of the readiness standing operating procedures and tactical standing operating procedures.</li> <li>b. Update section portions of the unit battle book, to include the unit mission,</li> </ul>			
<ul> <li>j. Coordinates tactical information and security requirements with the S2/S3 Section.</li> <li>* 5. Commander reviews unit readiness status. <ul> <li>a. Validates requisitions for all equipment shortages.</li> <li>b. Directs unit supply to conduct an inventory of unit basic load items.</li> <li>c. Identifies unit training status for deployment mission, to include individual/crew served weapons; nuclear, biological, and chemical team; driver certification; special equipment; rail teams; air load/pallet build team; blocking, bracing, packing, and crating team; and hazardous material handlers.</li> <li>d. Directs unit headquarters to coordinate unit soldier readiness processing with S1 or supporting installation.</li> <li>e. Directs unit to maintain mobilization packet for each soldier in accordance with directives (reserve component).</li> <li>f. Directs personnel section to screen members not available for deployment.</li> <li>g. Resolves nondeployable personnel issues.</li> <li>h. Maintains unit liaison with mobilization station.</li> <li>i. Directs maintenance section to identify maintenance affecting readiness.</li> <li>j. Initiates action to resolve unit maintenance problems affecting readiness.</li> <li>k. Directs unit safety officer to prepare risk assessment of the deployment operation.</li> </ul> </li> <li>* 6. Prepare for mobilization.</li> <li>a. Update section portions of the readiness standing operating procedures and tactical standing operating procedures.</li> <li>b. Update section portions of the unit battle book, to include the unit mission,</li> </ul>	i. Verifies personnel identified for deployment equipment teams, super		
<ul> <li>Section.</li> <li>* 5. Commander reviews unit readiness status. <ul> <li>a. Validates requisitions for all equipment shortages.</li> <li>b. Directs unit supply to conduct an inventory of unit basic load items.</li> <li>c. Identifies unit training status for deployment mission, to include individual/crew served weapons; nuclear, biological, and chemical team; driver certification; special equipment; rail teams; air load/pallet build team; blocking, bracing, packing, and crating team; and hazardous material handlers.</li> <li>d. Directs unit headquarters to coordinate unit soldier readiness processing with S1 or supporting installation.</li> <li>e. Directs unit to maintain mobilization packet for each soldier in accordance with directives (reserve component).</li> <li>f. Directs personnel section to screen members not available for deployment.</li> <li>g. Resolves nondeployable personnel issues.</li> <li>h. Maintains unit liaison with mobilization station.</li> <li>i. Directs unit safety officer to prepare risk assessment of the deployment operation.</li> </ul> </li> <li>* 6. Prepare for mobilization.</li> <li>a. Update section portions of the readiness standing operating procedures and tactical standing operating procedures.</li> <li>b. Update section portions of the unit battle book, to include the unit mission,</li> </ul>			
<ul> <li>* 5. Commander reviews unit readiness status.</li> <li>a. Validates requisitions for all equipment shortages.</li> <li>b. Directs unit supply to conduct an inventory of unit basic load items.</li> <li>c. Identifies unit training status for deployment mission, to include individual/crew served weapons; nuclear, biological, and chemical team; driver certification; special equipment; rail teams; air load/pallet build team; blocking, bracing, packing, and crating team; and hazardous material handlers.</li> <li>d. Directs unit headquarters to coordinate unit soldier readiness processing with S1 or supporting installation.</li> <li>e. Directs unit to maintain mobilization packet for each soldier in accordance with directives (reserve component).</li> <li>f. Directs personnel section to screen members not available for deployment.</li> <li>g. Resolves nondeployable personnel issues.</li> <li>h. Maintains unit liaison with mobilization station.</li> <li>i. Directs unit section to resolve unit maintenance problems affecting readiness.</li> <li>j. Initiates action to resolve unit maintenance problems affecting readiness.</li> <li>k. Directs unit safety officer to prepare risk assessment of the deployment operation.</li> <li>* 6. Prepare for mobilization.</li> <li>a. Update section portions of the readiness standing operating procedures and tactical standing operating procedures.</li> <li>b. Update section portions of the unit battle book, to include the unit mission,</li> </ul>			
<ul> <li>a. Validates requisitions for all equipment shortages.</li> <li>b. Directs unit supply to conduct an inventory of unit basic load items.</li> <li>c. Identifies unit training status for deployment mission, to include individual/crew served weapons; nuclear, biological, and chemical team; driver certification; special equipment; rail teams; air load/pallet build team; blocking, bracing, packing, and crating team; and hazardous material handlers.</li> <li>d. Directs unit headquarters to coordinate unit soldier readiness processing with S1 or supporting installation.</li> <li>e. Directs unit to maintain mobilization packet for each soldier in accordance with directives (reserve component).</li> <li>f. Directs personnel section to screen members not available for deployment.</li> <li>g. Resolves nondeployable personnel issues.</li> <li>h. Maintains unit liaison with mobilization station.</li> <li>i. Directs maintenance section to identify maintenance affecting readiness.</li> <li>j. Initiates action to resolve unit maintenance problems affecting readiness.</li> <li>k. Directs unit safety officer to prepare risk assessment of the deployment operation.</li> <li>* 6. Prepare for mobilization.</li> <li>a. Update section portions of the readiness standing operating procedures and tactical standing operating procedures.</li> <li>b. Update section portions of the unit battle book, to include the unit mission,</li> </ul>	Section.		
<ul> <li>b. Directs unit supply to conduct an inventory of unit basic load items.</li> <li>c. Identifies unit training status for deployment mission, to include individual/crew served weapons; nuclear, biological, and chemical team; driver certification; special equipment; rail teams; air load/pallet build team; blocking, bracing, packing, and crating team; and hazardous material handlers.</li> <li>d. Directs unit headquarters to coordinate unit soldier readiness processing with S1 or supporting installation.</li> <li>e. Directs unit to maintain mobilization packet for each soldier in accordance with directives (reserve component).</li> <li>f. Directs personnel section to screen members not available for deployment.</li> <li>g. Resolves nondeployable personnel issues.</li> <li>h. Maintains unit liaison with mobilization station.</li> <li>i. Directs maintenance section to identify maintenance affecting readiness.</li> <li>j. Initiates action to resolve unit maintenance problems affecting readiness.</li> <li>k. Directs unit safety officer to prepare risk assessment of the deployment operation.</li> <li>* 6. Prepare for mobilization.</li> <li>a. Update section portions of the readiness standing operating procedures and tactical standing operating procedures.</li> <li>b. Update section portions of the unit battle book, to include the unit mission,</li> </ul>			
<ul> <li>c. Identifies unit training status for deployment mission, to include individual/crew served weapons; nuclear, biological, and chemical team; driver certification; special equipment; rail teams; air load/pallet build team; blocking, bracing, packing, and crating team; and hazardous material handlers.</li> <li>d. Directs unit headquarters to coordinate unit soldier readiness processing with S1 or supporting installation.</li> <li>e. Directs unit to maintain mobilization packet for each soldier in accordance with directives (reserve component).</li> <li>f. Directs personnel section to screen members not available for deployment.</li> <li>g. Resolves nondeployable personnel issues.</li> <li>h. Maintains unit liaison with mobilization station.</li> <li>i. Directs unit safety officer to prepare risk assessment of the deployment operation.</li> <li>* 6. Prepare for mobilization.</li> <li>a. Update section portions of the readiness standing operating procedures and tactical standing operating procedures.</li> <li>b. Update section portions of the unit battle book, to include the unit mission,</li> </ul>			
<ul> <li>individual/crew served weapons; nuclear, biological, and chemical team; driver certification; special equipment; rail teams; air load/pallet build team; blocking, bracing, packing, and crating team; and hazardous material handlers.</li> <li>d. Directs unit headquarters to coordinate unit soldier readiness processing with S1 or supporting installation.</li> <li>e. Directs unit to maintain mobilization packet for each soldier in accordance with directives (reserve component).</li> <li>f. Directs personnel section to screen members not available for deployment.</li> <li>g. Resolves nondeployable personnel issues.</li> <li>h. Maintains unit liaison with mobilization station.</li> <li>i. Directs maintenance section to identify maintenance affecting readiness.</li> <li>j. Initiates action to resolve unit maintenance problems affecting readiness.</li> <li>k. Directs unit safety officer to prepare risk assessment of the deployment operation.</li> <li>* 6. Prepare for mobilization.</li> <li>a. Update section portions of the readiness standing operating procedures and tactical standing operating procedures.</li> <li>b. Update section portions of the unit battle book, to include the unit mission,</li> </ul>			
<ul> <li>driver certification; special equipment; rail teams; air load/pallet build team; blocking, bracing, packing, and crating team; and hazardous material handlers.</li> <li>d. Directs unit headquarters to coordinate unit soldier readiness processing with S1 or supporting installation.</li> <li>e. Directs unit to maintain mobilization packet for each soldier in accordance with directives (reserve component).</li> <li>f. Directs personnel section to screen members not available for deployment.</li> <li>g. Resolves nondeployable personnel issues.</li> <li>h. Maintains unit liaison with mobilization station.</li> <li>i. Directs maintenance section to identify maintenance affecting readiness.</li> <li>j. Initiates action to resolve unit maintenance problems affecting readiness.</li> <li>k. Directs unit safety officer to prepare risk assessment of the deployment operation.</li> <li>* 6. Prepare for mobilization.</li> <li>a. Update section portions of the readiness standing operating procedures and tactical standing operating procedures.</li> <li>b. Update section portions of the unit battle book, to include the unit mission,</li> </ul>			
<ul> <li>handlers.</li> <li>d. Directs unit headquarters to coordinate unit soldier readiness processing with S1 or supporting installation.</li> <li>e. Directs unit to maintain mobilization packet for each soldier in accordance with directives (reserve component).</li> <li>f. Directs personnel section to screen members not available for deployment.</li> <li>g. Resolves nondeployable personnel issues.</li> <li>h. Maintains unit liaison with mobilization station.</li> <li>i. Directs maintenance section to identify maintenance affecting readiness.</li> <li>j. Initiates action to resolve unit maintenance problems affecting readiness.</li> <li>k. Directs unit safety officer to prepare risk assessment of the deployment operation.</li> </ul> * 6. Prepare for mobilization. <ul> <li>a. Update section portions of the readiness standing operating procedures and tactical standing operating procedures.</li> <li>b. Update section portions of the unit battle book, to include the unit mission,</li> </ul>			
<ul> <li>d. Directs unit headquarters to coordinate unit soldier readiness processing with S1 or supporting installation.</li> <li>e. Directs unit to maintain mobilization packet for each soldier in accordance with directives (reserve component).</li> <li>f. Directs personnel section to screen members not available for deployment.</li> <li>g. Resolves nondeployable personnel issues.</li> <li>h. Maintains unit liaison with mobilization station.</li> <li>i. Directs maintenance section to identify maintenance affecting readiness.</li> <li>j. Initiates action to resolve unit maintenance problems affecting readiness.</li> <li>k. Directs unit safety officer to prepare risk assessment of the deployment operation.</li> </ul> * 6. Prepare for mobilization. <ul> <li>a. Update section portions of the readiness standing operating procedures and tactical standing operating procedures.</li> <li>b. Update section portions of the unit battle book, to include the unit mission,</li> </ul>			
<ul> <li>with S1 or supporting installation.</li> <li>e. Directs unit to maintain mobilization packet for each soldier in accordance with directives (reserve component).</li> <li>f. Directs personnel section to screen members not available for deployment.</li> <li>g. Resolves nondeployable personnel issues.</li> <li>h. Maintains unit liaison with mobilization station.</li> <li>i. Directs maintenance section to identify maintenance affecting readiness.</li> <li>j. Initiates action to resolve unit maintenance problems affecting readiness.</li> <li>k. Directs unit safety officer to prepare risk assessment of the deployment operation.</li> <li>* 6. Prepare for mobilization.</li> <li>a. Update section portions of the readiness standing operating procedures and tactical standing operating procedures.</li> <li>b. Update section portions of the unit battle book, to include the unit mission,</li> </ul>			
<ul> <li>e. Directs unit to maintain mobilization packet for each soldier in accordance with directives (reserve component).</li> <li>f. Directs personnel section to screen members not available for deployment.</li> <li>g. Resolves nondeployable personnel issues.</li> <li>h. Maintains unit liaison with mobilization station.</li> <li>i. Directs maintenance section to identify maintenance affecting readiness.</li> <li>j. Initiates action to resolve unit maintenance problems affecting readiness.</li> <li>k. Directs unit safety officer to prepare risk assessment of the deployment operation.</li> <li>* 6. Prepare for mobilization.</li> <li>a. Update section portions of the readiness standing operating procedures and tactical standing operating procedures.</li> <li>b. Update section portions of the unit battle book, to include the unit mission,</li> </ul>			
<ul> <li>with directives (reserve component).</li> <li>f. Directs personnel section to screen members not available for deployment.</li> <li>g. Resolves nondeployable personnel issues.</li> <li>h. Maintains unit liaison with mobilization station.</li> <li>i. Directs maintenance section to identify maintenance affecting readiness.</li> <li>j. Initiates action to resolve unit maintenance problems affecting readiness.</li> <li>k. Directs unit safety officer to prepare risk assessment of the deployment operation.</li> <li>* 6. Prepare for mobilization.</li> <li>a. Update section portions of the readiness standing operating procedures and tactical standing operating procedures.</li> <li>b. Update section portions of the unit battle book, to include the unit mission,</li> </ul>			
<ul> <li>f. Directs personnel section to screen members not available for deployment.</li> <li>g. Resolves nondeployable personnel issues.</li> <li>h. Maintains unit liaison with mobilization station.</li> <li>i. Directs maintenance section to identify maintenance affecting readiness.</li> <li>j. Initiates action to resolve unit maintenance problems affecting readiness.</li> <li>k. Directs unit safety officer to prepare risk assessment of the deployment operation.</li> <li>* 6. Prepare for mobilization.</li> <li>a. Update section portions of the readiness standing operating procedures and tactical standing operating procedures.</li> <li>b. Update section portions of the unit battle book, to include the unit mission,</li> </ul>			
<ul> <li>h. Maintains unit liaison with mobilization station.</li> <li>i. Directs maintenance section to identify maintenance affecting readiness.</li> <li>j. Initiates action to resolve unit maintenance problems affecting readiness.</li> <li>k. Directs unit safety officer to prepare risk assessment of the deployment operation.</li> <li>* 6. Prepare for mobilization.</li> <li>a. Update section portions of the readiness standing operating procedures and tactical standing operating procedures.</li> <li>b. Update section portions of the unit battle book, to include the unit mission,</li> </ul>	f. Directs personnel section to screen members not available for deployment.		
<ul> <li>i. Directs maintenance section to identify maintenance affecting readiness.</li> <li>j. Initiates action to resolve unit maintenance problems affecting readiness.</li> <li>k. Directs unit safety officer to prepare risk assessment of the deployment operation.</li> <li>* 6. Prepare for mobilization.</li> <li>a. Update section portions of the readiness standing operating procedures and tactical standing operating procedures.</li> <li>b. Update section portions of the unit battle book, to include the unit mission,</li> </ul>			
<ul> <li>j. Initiates action to resolve unit maintenance problems affecting readiness.</li> <li>k. Directs unit safety officer to prepare risk assessment of the deployment operation.</li> <li>* 6. Prepare for mobilization.</li> <li>a. Update section portions of the readiness standing operating procedures and tactical standing operating procedures.</li> <li>b. Update section portions of the unit battle book, to include the unit mission,</li> </ul>			
<ul> <li>k. Directs unit safety officer to prepare risk assessment of the deployment operation.</li> <li>* 6. Prepare for mobilization.</li> <li>a. Update section portions of the readiness standing operating procedures and tactical standing operating procedures.</li> <li>b. Update section portions of the unit battle book, to include the unit mission,</li> </ul>			
<ul> <li>operation.</li> <li>* 6. Prepare for mobilization.</li> <li>a. Update section portions of the readiness standing operating procedures and tactical standing operating procedures.</li> <li>b. Update section portions of the unit battle book, to include the unit mission,</li> </ul>			
<ul><li>a. Update section portions of the readiness standing operating procedures and tactical standing operating procedures.</li><li>b. Update section portions of the unit battle book, to include the unit mission,</li></ul>			
<ul><li>a. Update section portions of the readiness standing operating procedures and tactical standing operating procedures.</li><li>b. Update section portions of the unit battle book, to include the unit mission,</li></ul>	* 6 Prenare for mobilization		
tactical standing operating procedures. b. Update section portions of the unit battle book, to include the unit mission,			
b. Update section portions of the unit battle book, to include the unit mission,			
organization locations of mobilization station and ports and extracts from	b. Update section portions of the unit battle book, to include the unit mission,		
	organization, locations of mobilization station and ports and extracts from		
the applicable operations plans. c. Provide input to commander for update of unit mission essential task list.			
7. Headquarters plans for deployment.			
a. Identifies rear detachment requirements.	a. Identifies rear detachment requirements.		I I

	TASK STEPS AND PERFORMANCE MEASURES	GO	NO-GO
b. P	Plans for property transfer, turnover, and control procedures.		
	/erifies family support group program has been established and key		
	personnel are available.		
	Prepares plan for storing personnel property and privately owned vehicles.		
	Coordinates accreditation of automated information systems (reserve component).		
	dentifies key personnel to be ordered to duty in advance of the unit reserve component).		
g. C	Coordinates with S1 for all unit personnel to go through soldier readiness processing.		
h. N	Aaintains a mobilization packet for each soldier in accordance with lirectives (reserve component).		
i. C	Coordinates update of readiness standing operating procedures and tactical standing operating procedures by section.		
	Prepares communications plan.		
	dentifies force protection measures.		
I. P	Prepares risk assessment of the deployment operation.		
8. Condu	uct deployment training.		
	Conduct load out test as directed.		
b. T	rain load teams, such as rail loading teams, packing and crating teams,		
b	locking and bracing teams, aerial/sea port load teams in specific team		
0	perations.		
	Conduct mobilization status briefing for all unit personnel (reserve component).		
	Conduct test of alert notification plan.		
e. C	Conduct hazardous material training as needed.		

TASK PERFORMANCE / EVALUATION SUMMARY BLOCK						
ITERATION	1	2	3	4	5	TOTAL
TOTAL TASK STEPS EVALUATED						
TOTAL TASK STEPS "GO"						
TRAINING STATUS "GO"/"NO-GO"						

# SUPPORTING INDIVIDUAL TASKS

Task Number	Task Title	References
551-88N-0002(SL2)	Prepare for Unit Movement	STP 21-24-SMCT
551-88N-0003(SL4)	Plan Unit Move	STP 21-24-SMCT
551-88N-0004(SL3)	Coordinate Unit Movement	STP 21-24-SMCT
850-001-2000(SL2)	Employ Accident Prevention Measures and	STP 21-24-SMCT
	Risk Mgt Process	
850-001-4001(SL4)	Integrate Risk Mgt Into Platoon	STP 21-24-SMCT

# SUPPORTING COLLECTIVE TASKS: NONE

# OPFOR TASKS AND STANDARDS: NONE

## ELEMENTS: COMPANY COMPANY HEADQUARTERS

TASK: Plan Unit Deployment Activities Upon Receipt of a Warning Order (63-2-8028.34-0001)								
( <u>FM 100-17</u> )	(FM 55-10)			(F	M 55-3	312)		
(FM 55-9)	(HANDBOOK R	EF 97-1	)					
ITERATIO	DN:	1	2	3	4	5		(Circle)
COMMANDER/LEADER ASSESSMENT: T P U				(Circle)				

**CONDITIONS:** The unit is at a normal state of deployment readiness and receives a warning order to prepare for deployment. The charge of quarters or 1SG has notified the commander. This task occurs concurrently with the task perform deployment alert activities. The mobilization plan (reserve component), movement plan, recall plan, security plan, unit access rosters, and current maps are available. The unit has a trained officer and/or NCO appointed as unit movement officer and alternate unit movement officer. The unit is deploying as part of a higher echelon deployment. Deployment planning activities are performed day or night under all environment conditions, except nuclear, biological, and chemical.

NOTE: Mobilization plans are required only for reserve component units. Reserve component-specific task steps and performance measures are annotated "(reserve component)". This task should not be trained in MOPP4.

**TASK STANDARDS:** Mobilization plan (reserve component) and movement plan were completed in accordance with governing regulations and higher headquarters directions.

TASK STEPS AND PERFORMANCE MEASURES	GO	NO-GO
<ul> <li>* 1. Commander analyzes mission.</li> <li>a. Identifies tasks in the deployment warning order.</li> <li>b. Identifies documented relocation policies and procedures form the tactical standing operating procedures, readiness standing operating procedures, mobilization plan (reserve component), and movement order.</li> <li>c. Issues warning notice to unit leaders.</li> <li>d. Coordinates mission parameters and details with higher headquarters.</li> <li>e. Briefs unit leaders on deployment and mission requirements.</li> </ul>		
<ul> <li>* 2. Commander reviews unit readiness status.</li> <li>a. Identifies equipment shortages.</li> <li>b. Requests assistance from higher headquarters to rectify equipment shortages.</li> <li>c. Directs unit supply to conduct an inventory of on-hand unit basic load items.</li> <li>d. Identifies unit training status for deployment mission, to include for individual/crew served weapons; nuclear, biological, and chemical teams; driver certification; special equipment; rail teams; air load/pallet build team; blocking, bracing, packing, and crating team; automated air load planning system; hazardous material certified personnel; and other automated systems operators.</li> <li>e. Directs unit headquarters to coordinate unit soldier readiness processing with S1 or with supporting installation.</li> <li>f. Directs maintenance section to identify maintenance issues affecting readiness.</li> <li>g. Initiates action to resolve unit maintenance problems affecting readiness.</li> <li>h. Directs unit headquarters to review personnel status.</li> </ul>		

TASK STEPS AND PERFORMANCE MEASURES	GO	NO-GO
i. Initiates action to resolve nondeployable personnel issues.		
<ul> <li>* 3. Commander directs deployment planning.</li> <li>a. Directs mobilization officer to update mobilization plan based on current mission guidance (reserve component).</li> <li>b. Directs unit movement officer to update movement plan based on current mission guidance.</li> <li>c. Directs unit leaders to update battle book, to include the unit mission,</li> </ul>		
<ul> <li>organization, locations of mobilization stations, and ports and extracts from the applicable operations plans.</li> <li>d. Coordinates mission parameters and details with higher headquarters.</li> <li>e. Directs unit safety officer to prepare risk assessment of the deployment operation.</li> <li>f. Identifies deployment training requirements.</li> </ul>		
<ul> <li>* 4. Mobilization officer updates mobilization plan (reserve component).</li> <li>a. Validates support agreements.</li> <li>b. Updates mobilization plan annexes.</li> </ul>		
<ul> <li>* 5. Unit movement officer updates unit movement plan.</li> <li>a. Identifies the administrative, logistics, and coordinating requirements for the plan based on the current mission.</li> <li>b. Verifies load plans are current and entered into the automated unit equipment list.</li> <li>c. Updates deployment equipment list based on current mission.</li> <li>d. Updates air load plan based on current mission.</li> <li>e. Updates movement binders with current mission data.</li> <li>f. Identifies hazardous and sensitive cargo to be deployed.</li> <li>g. Verifies hazardous and sensitive/classified cargo handling procedures with installation unit movement coordinator.</li> <li>h. Updates blocking, bracing, packing and crating team materiel requirements.</li> <li>i. Verifies personnel listed for deployment equipment teams, supercargoes, and advance parties are deployable.</li> <li>k. Coordinates tactical information and security requirements with the S2/S3 Section.</li> </ul>		
<ul> <li>6. Headquarters plans for deployment. <ul> <li>a. Identifies rear detachment requirements based on current mission.</li> <li>b. Identifies advance party personnel requirements.</li> <li>c. Plans for property transfer, turnover, and control procedures.</li> <li>d. Verifies family support group program key personnel are available.</li> <li>e. Verifies unit deployment team personnel are available.</li> <li>f. Requests commander assign additional and/or replacement personnel for deployment teams and advance party.</li> <li>g. Prepares plan for storing personal property and privately owned vehicles.</li> <li>h. Coordinates accreditation of automated information systems (reserve component).</li> <li>i. Identifies key personnel to be ordered to duty in advance of the unit (reserve component).</li> <li>j. Updates readiness standing operating procedures.</li> <li>k. Prepares communications plan.</li> <li>l. Identifies force protection measures for each step of the deployment process.</li> </ul> </li> </ul>		

TASK STEPS AND PERFORMANCE MEASURES	GO	NO-GO
<ul> <li>Identifies rules of engagement for gaining theater.</li> </ul>		
<ul> <li>Performs risk assessment of deployment operation.</li> </ul>		

TASK PERFORMANCE / EVALUATION SUMMARY BLOCK						
ITERATION	1	2	3	4	5	TOTAL
TOTAL TASK STEPS EVALUATED						
TOTAL TASK STEPS "GO"						
TRAINING STATUS "GO"/"NO-GO"						

# SUPPORTING INDIVIDUAL TASKS

Task Number	Task Title	References
101-92Y-0001(SL4)	Supervise Supply Activities	STP 21-24-SMCT
101-92Y-0006(SL2)	Inspect equipment for accountability, cleanliness, and serviceability	STP 21-24-SMCT
551-88N-0002(SL2)	Prepare for Unit Movement	STP 21-24-SMCT
551-88N-0003(SL4)	Plan Unit Move	STP 21-24-SMCT
551-88N-0004(SL3)	Coordinate Unit Movement	STP 21-24-SMCT
850-001-2000(SL2)	Employ Accident Prevention Measures and Risk Mgt Process	STP 21-24-SMCT
850-001-4001(SL4)	Integrate Risk Mgt Into Platoon	STP 21-24-SMCT

SUPPORTING COLLECTIVE TASKS: NONE

# OPFOR TASKS AND STANDARDS: NONE

# ELEMENTS: COMPANY COMPANY HEADQUARTERS

TASK: Plan Unit Redeployment ( <u>FM 100-17</u> ) (HANDBOOK REF 97-1)	(63-2-8029.34-0001) (FM 55-1)			(F	M 55-1	0)	
ITERATION	:	1	2	3	4	5	(Circle)

COMMANDED/ EADED ASSESSMENT.	т	р		(Cirolo)
COMMANDER/LEADER ASSESSMENT:	I	Р	U	(Circle)

**CONDITIONS:** The unit receives a warning order to deploy to home station. The unit is located in the tactical assembly area. Some personnel and administrative actions are initiated in the tactical assembly area and completed in the rear assembly area. The unit is redeploying as part of a higher headquarters redeployment. The redeployment movement plan is available. The unit has a unit movement officer. Preparation activities for redeployment are performed day or night. This task should not be trained in MOPP4.

**TASK STANDARDS:** The redeployment movement plan was completed in accordance with governing regulations and higher headquarters directions.

TASK STEPS AND PERFORMANCE MEASURES	GO	NO-GO
<ul> <li>* 1. Commander analyzes redeployment mission.</li> <li>a. Identifies tasks in the deployment warning order.</li> <li>b. Identifies documented redeployment policies and procedures from the tactical standing operating procedures, redeployment plan, movement order, operations plans, and operations orders.</li> <li>c. Issues warning notice to unit leaders.</li> <li>d. Coordinates mission parameters and details with higher headquarters.</li> <li>e. Identifies redeployment criteria required for unit validation.</li> <li>f. Verifies unit follow-on mission.</li> <li>g. Briefs unit leaders on redeployment and mission requirements.</li> </ul>		
<ul> <li>* 2. Commander reviews unit readiness status.</li> <li>a. Identifies equipment shortages.</li> <li>b. Inventories unit basic load items.</li> <li>c. Identifies training status of individual/crew-served weapons; nuclear, biological, and chemical teams; driver certification; special equipment; rail teams; air load/pallet build team; blocking, bracing, packing, and crating team; automated air land planning system; hazardous material certified personnel; and other automated system operators.</li> <li>d. Identifies unit maintenance problems.</li> <li>e. Directs unit headquarters to review personnel status.</li> <li>f. Requests support to correct readiness deficiencies.</li> </ul>		
<ul> <li>* 3. Commander directs redeployment planning.</li> <li>a. Directs unit movement officer to update redeployment movement plan based on current mission guidance and timeline from higher headquarters.</li> <li>b. Directs unit leaders to update battle book, to include the unit mission, organization, redeployment ports information, and extracts from the applicable operations plans.</li> <li>c. Directs unit safety officer to prepare a risk assessment of the deployment operation.</li> <li>d. Issues redeployment operations order.</li> </ul>		

TASK STEPS AND PERFORMANCE MEASURES	GO	NO-GO
<ul> <li>* 4. Unit movement officer updates redeployment movement plan.</li> <li>a. Updates the administrative, logistics, and coordinating requirements for the plan based on current mission.</li> <li>b. Updates redeployment movement plan based on current mission guidance.</li> <li>c. Verifies load plans are current and entered into the automated unit equipment list.</li> <li>d. Updates deployment equipment list based on current missions.</li> <li>e. Updates movement binders with mission specific information.</li> <li>f. Identifies hazardous and sensitive/classified handling procedures for each mode of transport and each port.</li> <li>g. Updates blocking, bracing, packing, and crating team materiel requirements.</li> <li>h. Verifies status of personnel listed for redeployment equipment teams, supercargoes, and advance parties.</li> <li>i. Coordinates tactical information and security requirements with the operations section.</li> </ul>		
<ol> <li>5. Headquarters plans for redeployment.         <ul> <li>a. Plans steps to meet redeployment validation criteria.</li> <li>b. Identifies force protection measures in the assembly areas and marshaling areas.</li> <li>c. Incorporates redeployment family reunion requirements into planning timeline.</li> <li>d. Plans media contact for return to home station.</li> <li>e. Initiates planning for welcome home ceremony.</li> <li>f. Identifies requirements and plan for stress control briefings.</li> <li>g. Provides rear detachment with information on redeployment for dissemination to families.</li> <li>h. Performs risk assessment on redeployment operations.</li> </ul> </li> </ol>		

TASK PERFORMANCE / EVALUATION SUMMARY BLOCK						
ITERATION	1	2	3	4	5	TOTAL
TOTAL TASK STEPS EVALUATED						
TOTAL TASK STEPS "GO"						
TRAINING STATUS "GO"/"NO-GO"						

# SUPPORTING INDIVIDUAL TASKS

Task Number	Task Title	References
551-88N-0003(SL4)	Plan Unit Move	STP 21-24-SMCT
551-88N-0004(SL3)	Coordinate Unit Movement	STP 21-24-SMCT
850-001-2000(SL2)	Employ Accident Prevention Measures and Risk Mgt Process	STP 21-24-SMCT
850-001-3001(SL3)	Control Mission Safety Hazard	STP 21-24-SMCT
850-001-4001(SL4)	Integrate Risk Mgt Into Platoon	STP 21-24-SMCT

# SUPPORTING COLLECTIVE TASKS: NONE

# OPFOR TASKS AND STANDARDS: NONE

ELEMENTS: COMPANY COMPANY HEADQUARTERS THREE C&J PLT HQ EW PLT HQ EW PLATOON HQ

 TASK:
 Conduct a Chemical Survey
 (03-2-C310.34-0001)

 (FM 3-19)
 (FM 3-3)

ITERATION:	1M	2M	ЗM	4M	5M	(Circle)
COMMANDER/LEADER ASSESSM	IENT:		Т	Р	U	(Circle)

**CONDITIONS:** Chemical contamination is present in an area of operational concern. Monitoring reports do not provide an accurate picture of the hazard area. Higher headquarters directs the area be surveyed. This task is always performed in MOPP4.

**TASK STANDARDS:** The unit moved to the suspected area of contamination, determined the initial limits, and defined the actual boundary of contamination within 50 meters accuracy. Results of the survey were submitted to higher headquarters.

TASK STEPS AND PERFORMANCE MEASURES	GO	NO-GO
* 1. Commander issues guidance to survey team.		
<ul> <li>2. Survey team prepares to conduct the survey.</li> <li>a. Assume MOPP 4 before entering the suspected area of contamination.</li> <li>b. Attach M9 detection paper to personnel and vehicles.</li> <li>c. Load chemical agent detection equipment.</li> <li>NOTE: Chemical detection equipment should include: Automatic chemical agent alarm; M256A1 detector kit; M8 and M9 detector paper; M272 water test kit; M34 sampling kit; chemical agent monitor (if available).</li> </ul>		
<ul> <li>3. Survey control party briefs survey team.</li> <li>a. State the amount of time allowed for completion of survey.</li> <li>b. Describe the operational situation as it pertains to the conduct of the survey.</li> <li>c. Describe the opposing force and friendly situation.</li> <li>d. State any factual information available about the suspect contaminated area.</li> </ul>		
NOTE: Information should include source of contamination, terrain and weather, and		
<ul> <li>how the contamination was delivered.</li> <li>e. Issue a clear and concise statement of mission to include specific tasks to be accomplished.</li> </ul>		
<ul> <li>f. Brief the survey team on the concept of operation.</li> <li>g. State the specific coordinating instructions.</li> <li>h. Indicate the time of departure and return.</li> </ul>		
<ol> <li>Identify primary and alternate routes to and from the suspected area of contamination.</li> </ol>		
<ul> <li>j. Identify administrative and logistical requirements.</li> <li>k. Identify required forms.</li> </ul>		
I. Identify required equipment. m. Identify command and signal procedures.		
<ul><li>4. Survey team conducts the survey.</li><li>a. Move to the suspected area of contamination.</li></ul>		

TASK STEPS AND PERFORMANCE MEASURES	GO	NO-GO
<ul> <li>b. Survey team leader identifies a starting point for the team IAW initial overlay.</li> <li>c. Survey team leader ensures the team conducts tests with a M256A1 detector kit at the initial testing point.</li> <li>d. Use detector paper and chemical agent monitor to take readings at every 200 meter interval until agent reacts with the detector paper or until each team member comes within 200 meters of the attack center.</li> <li>e. Collect samples at selected intervals.</li> <li>f. All team members reach the last test point at approximately the same time.</li> <li>g. Survey team leader determines the initial limits of contamination.</li> <li>h. Execute 180-degree turn and proceeds backward along the previously used path halfway to the last sampling point.</li> <li>i. Recheck again for contamination.</li> <li>j. Continue the bracketing technique to refine the initial limits of hazard.</li> <li>NOTE: Steps for bracketing technique: (1) Survey team leader analyzes the situation to approximate the suspected boundary of hazard. (2) From the initial point of contamination, the survey leader aligns the survey team perpendicular to the suspected boundary of contamination with 10 to 100 meter intervals (depending on terrain). (3) Survey team continues testing and collecting samples until the entire boundary of the contamination is defined.</li> <li>k. Survey team leader ensures all members exit the area using the route established.</li> </ul>		
<ul> <li>* 5. Team leader records the results of the chemical survey on DA Form 1971-2-R (Chemical Data Sheet Monitoring or Survey). <ul> <li>a. Annotate the type of agents present within the area.</li> <li>b. Annotate the location of contamination.</li> <li>c. Annotate the type of detector used.</li> </ul> </li> <li>6. Survey team completes survey. <ul> <li>a. Survey team leader reports results to the control party.</li> <li>b. Mark contaminated area.</li> <li>c. Move to designated decontamination area.</li> </ul> </li> </ul>		

TASK PERFORMANCE / EVALUATION SUMMARY BLOCK							
ITERATION	1M	2M	3M	4M	5M		TOTAL
TOTAL TASK STEPS EVALUATED							
TOTAL TASK STEPS "GO"							
TRAINING STATUS "GO"/"NO-GO"							

# SUPPORTING INDIVIDUAL TASKS

Task Number	Task Title	References
031-503-1013(SL1)	DECONTAMINATE YOURSELF AND	STP 21-1-SMCT
	INDIVIDUAL EQUIPMENT USING CHEMICAL DECONTAMINATING KITS	
031-503-1015(SL1)	PROTECT YOURSELF FROM NBC	STP 21-1-SMCT
	INJURY/CONTAMINATION WITH THE	
	APPROPRIATE MISSION-ORIENTED	
	PROTECTIVE POSTURE (MOPP) GEAR	

#### SUPPORTING INDIVIDUAL TASKS

Task Number	Task Title	References
031-503-1023(SL2)	PROTECT YOURSELF FROM NBC	STP 21-24-SMCT
	INJURY/CONTAMINATION WHEN CHANGING MISSION-ORIENTED	
	PROTECTIVE POSTURE (MOPP) GEAR	
031-503-1035(SL1)	PROTECT YOURSELF FROM	STP 21-1-SMCT
	CHEMICAL/BIOLOGICAL CONTAMINATION	
	USING YOUR ASSIGNED PROTECTIVE	
	MASK	
031-503-1037(SL1)	DETECT CHEMICAL AGENTS USING M8 OR M9 DETECTOR PAPER	STP 21-1-SMCT
031-503-2001(SL2)	IDENTIFY CHEMICAL AGENTS USING	STP 21-24-SMCT
	M256-SERIES CHEMICAL AGENT	
	DETECTOR KIT	
031-503-3002(SL2)	CONDUCT UNMASKING PROCEDURES	STP 21-24-SMCT
031-503-3004(SL2)	SUPERVISE THE CROSSING OF A	STP 21-24-SMCT
<b></b>	CONTAMINATED AREA	
031-503-3008(SL2)	IMPLEMENT MISSION-ORIENTED PROTECTIVE POSTURE	STP 21-24-SMCT
031-506-2061(SL2)	CONDUCT A MASK FIT TEST	STP 21-24-SMCT
071-326-0503(SL1)	Move Over, Through, or Around Obstacles	STP 21-1-SMCT
	(Except Minefields)	
850-001-2000(SL2)	Employ Accident Prevention Measures and Risk Mgt Process	STP 21-24-SMCT
850-001-3001(SL3)	Control Mission Safety Hazard	STP 21-24-SMCT
850-001-4001(SL4)	Integrate Risk Mgt Into Platoon	STP 21-24-SMCT

SUPPORTING COLLECTIVE TASKS: NONE

# **OPFOR TASKS AND STANDARDS**

**TASK:** Disrupt Enemy Movement and Operations Using Tactical Nuclear Weapons (34-OPFOR-1002)

**CONDITION:** Orders have been received to use tactical nuclear weapons in the enemy's rear. Key locations have been identified.

**STANDARD:** Tactical nuclear missiles were delivered on target. Movement of equipment and supplies was disrupted or delayed to forward areas. Enemy equipment and supplies were destroyed. A high rate of nuclear casualties was inflicted among enemy troops.

**TASK:** Disrupt Enemy Movement and Operations Using Persistent and Non-Persistent Chemical Weapons (34-OPFOR-1001)

**CONDITION:** Conventional artillery weapons or aircraft are available to deliver chemical weapons. Routes and key bases in the rear area have been selected.

**STANDARD:** Chemical agents were delivered into targeted areas. The movement of enemy supplies and equipment to forward areas was delayed by disrupting command and control systems. Enemy movement was successfully channeled into predesignated ambush areas. Enemy supplies and equipment were contaminated. A high rate of casualties were inflicted on enemy forces.

TASK: Conduct Air Attacks (34-OPFOR-1006)

**CONDITION:** OPFOR elements in the rear area have forwarded the coordinates of enemy facilities/elements. OPFOR aircraft have been dispatched to attack enemy installations or convoys.

**STANDARD:** Support sites, command and control facilities, and/or convoys were located. Attack runs on designated targets were conducted. Enemy equipment, supplies, and vehicles were destroyed and enemy personnel were killed.

TASK: Conduct Deliberate Ambush (34-OPFOR-1004)

**CONDITION:** OPFOR element is operating along an enemy major supply route. Intelligence has reported an enemy convoy approaching the element. Headquarters has ordered complete destruction of the march element. The march element is approximately fifteen minutes from the ambush point. OPFOR element possesses automatic weapons, anti-armor weapons, and command detonated mines.

**STANDARD:** Prepared ambush site before arrival of enemy convoy. Surprised enemy forces. Forced enemy march element to halt in kill zone. Killed, wounded, or captured enemy personnel and destroyed all vehicles and equipment. Consolidated and withdrew from the area on order. Results of the mission were reported to headquarters.

TASK: Conduct Hasty Ambush (34-OPFOR-1003)

**CONDITION:** OPFOR element is moving in a concealed area when an enemy element is reported moving along an adjacent route.

**STANDARD:** The ambush site was prepared before the arrival of enemy element. The enemy force was surprised and casualties were inflicted within the designated kill zone. Delayed enemy march element from reaching its specified destination. Withdrew, on order, within two minutes of ambush initiation. Reported results of mission to headquarters.

TASK: Conduct Raid (34-OPFOR-1009)

**CONDITION:** OPFOR element has occupied an objective rally point and has orders to conduct a raid on a rear area base.

**STANDARD:** Enemy forces were surprised. Assaulted enemy support base and accomplished assigned tasks. Specified equipment and supplies were destroyed. Decisive engagement was avoided. All personnel were withdrawn from the area within the prescribed time. The collected intelligence data satisfied the Priority Intelligence Requirements.

ELEMENTS: COMPANY HEADQUARTERS THREE C&J PLT HQ EW PLT HQ COMPANY AIR RECON PLATOON HQ EW PLATOON HQ

 TASK:
 Conduct Thorough Decontamination Operations
 (03-2-C312.34-0001)
 (FM 3-3)
 (FM 3-3)
 (FM 3-4)
 (FM

ITERATION:	1M	2M	ЗM	4M	5M	(Circle)
COMMANDER/LEADER ASSESSM	ENT:		Т	Р	U	(Circle)

**CONDITIONS:** The unit has just completed operations in a contaminated area. The tactical situation allows the unit time to conduct deliberate decontamination enroute to a new location at the brigade support area. A chemical decontamination platoon is available to assist the company. This task is always performed in MOPP4.

**TASK STANDARDS:** Conducted deliberate decontamination of vehicles and personnel in order to continue the mission.

TASK STEPS AND PERFORMANCE MEASURES	GO	NO-GO
* 1. Company commander coordinates for deliberate decontamination.		
* 2. Unit leader determines extent of contamination and establishes decontamination priorities.		
a. Coordinate with higher headquarters and decontamination element for the location of the decontamination site.		
b. Receive input from subordinate leaders and/or staff.		
<ul> <li>c. Coordinate with higher headquarters for routes to the decontamination site.</li> <li>d. Establish priorities of decontamination.</li> </ul>		
<ul> <li>e. Ensure basic skills decontamination is complete (personal wipe down and operator spray down) prior to leaving the area of operations.</li> </ul>		
* 3. Send an advance party to rendezvous with the decontamination site.		
* 4. Submit request for decontamination to higher headquarters. Request should, at a minimum, include:		
a. Designation of the contaminated unit.		
b. Location of the contaminated unit.		
<ul> <li>c. Frequency and call sign of the contaminated unit.</li> <li>d. Time the unit became contaminated.</li> </ul>		
<ul> <li>e. Number of vehicles/equipment, by type, that are contaminated.</li> <li>f. Type of contamination.</li> </ul>		
g. Earliest possible time the unit can move/begin decontamination.		
h. Special requirements (patient decontamination station, recovery assets, unit decontamination team, etc.).		
5. Unit's higher headquarters chemical staff:		
<ul> <li>a. Issue a warning order to the supporting chemical unit.</li> <li>b. Coordinate the movement of the contaminated unit to the link -up point and decontamination site.</li> </ul>		

TASK STEPS AND PERFORMANCE MEASURES	GO	NO-GO
c. Coordinate with supporting elements (medical, engineer, air defense,		
military police, smoke support, etc.). NOTE: The contaminated unit is responsible for providing security for the		
decontamination site. Security support must be coordinated prior to arriving at the		
link-up point.		
d. Ensure decontamination platoon set up the unit decontamination station.		
<ul> <li>Ensure the contaminated unit's main body moved to pre-decontamination staging area.</li> </ul>		
<ol> <li>6. Unit arrives at the pre-decontamination staging area.</li> <li>a. Check personnel, vehicle, and equipment for contamination and</li> </ol>		
segregates accordingly.		
b. Determine priorities and segregate vehicles based on mission		
requirements.		
c. Prepare vehicles for decontamination (for example, button up and remove items that cannot be contaminated using DS2).		
<ul> <li>Ensure drivers moved vehicles/equipment through the site.</li> </ul>		
e. Ensure dismounted crews moved to troop decontamination site.		
7. Prep for decontamination.		
a. Segregate contaminated vehicles/equipment from uncontaminated, if		
possible. b. Crews, except drivers, dismount the vehicles, ensuring they:		
(1) Remove all equipment from the tops of the vehicles;		
(2) Do not reenter the vehicles once they have exited (to prevent further		
contamination of the interior of the vehicles). c. Prepare vehicles for detailed equipment decontamination.		
(1) Remove all heavy mud and debris from the vehicle using pioneer tools.		
(2) Remove and dispose of seat covers, canvas items, camouflage		
netting, and other materials which can absorb chemical contaminants. (3) Remove and dispose of nuclear, biological, and chemical covers as		
contaminated waste.		
d. Move contaminated personnel and vehicles/equipment to the detailed troop		
and equipment decontamination lines.		
8. Process vehicle/equipment through the decontamination site stations.		
a. Ensure contaminated units follow directions of chemical unit personnel.		
<ul> <li>b. Ensure contaminated unit provides traffic control.</li> <li>c. Ensure contaminated unit provides site security for decontamination site.</li> </ul>		
NOTE: Halfway through the equipment decontamination site, a decontaminated		
assistant driver takes over for the contaminated driver who moves to the troop		
decontamination station. Assistant drivers should be the first through the troop decontamination site so they will be available for this exchange. After		
decontamination, soldiers from the troop area and vehicles from the equipment		
decontamination area are reunited.		
<ul> <li>d. Provide guides to control vehicle traffic through the site.</li> <li>e. Drivers move the vehicles/equipment through the stations.</li> </ul>		
f. Assistant drivers who have processed through the detailed troop		
decontamination stations replace the primary drivers at station three, once		
interior decontamination is completed. g. The primary drivers proceed to the detailed troop decontamination site to		
process through the stations.		
h. Soldiers from the detailed troop decontamination site and		
vehicles/equipment from the detailed equipment decontamination site reunite and move to the reconstitution area.		
	I	I I

<ol> <li>9. Five basic vehicle decontamination site stations.</li> <li>a. Station one: Initial wash.</li> </ol>	
<ul> <li>b. Station two: DS2 application.</li> <li>c. Station three: Wait/interior decontamination.</li> <li>d. Station four: Rinse.</li> <li>e. Station five: Check.</li> </ul>	
<ul> <li>10. Details of the vehicle decontamination site stations. <ul> <li>a. Station one.</li> <li>(1) Decontaminate all equipment used at the station (PDDE, hoses, nozzles, etc).</li> <li>(2) Check all equipment for contamination, and decontamination again if necessary.</li> <li>(3) Drain water from blivets or fabric tanks.</li> <li>(4) Load equipment on vehicles.</li> <li>(5) Spread a can of sub tropical bleach in each sump and cover the sumps.</li> <li>(6) Mark the sumps.</li> <li>b. Station two (for chemical/biological only).</li> <li>(1) Apply DS2 to PDDE, mops, handles, decontamination apparatus, and containers.</li> <li>(2) Discard mop heads, brushes, and station sign into station four sump and then pull PDDE forward and wash entire application point.</li> <li>(3) Load unused decontaminants onto vehicles.</li> <li>(4) Mark the area and move all reusable equipment from station two to station three.</li> <li>c. Station three.</li> <li>(1) Inspect unused supplies for contamination; if uncontaminated, load onto vehicles.</li> <li>(2) Throw contaminated supplies into station four sump.</li> </ul> </li> </ul>	
<ul> <li>d. Station four. <ol> <li>Spray vehicle from top to bottom with water.</li> <li>Failure to remove all DS2 from the vehicle may cause false positive readings.</li> <li>Use high water pressure systems, if available.</li> </ol> </li> <li>e. Station five. <ol> <li>Decontaminate all equipment used at the station.</li> <li>Load all reusable equipment onto vehicles.</li> <li>Discard unusable items into station four sump.</li> </ol> </li> </ul>	
<ul> <li>11. Eight basic detailed troop decontamination site stations. <ul> <li>a. Station one: Individual gear decontamination.</li> <li>b. Station two: Over boot and hood decontamination.</li> <li>c. Station three: Overgarment removal.</li> <li>d. Station four: Over boot and glove removal.</li> <li>e. Station five: Monitor.</li> <li>f. Station six: Mask removal.</li> <li>g. Station seven: Mask decontamination point.</li> <li>h. Station eight: Reissue point.</li> </ul> </li> <li>* NOTE: The decontamination unit leader must establish a route to move vehicle operators from Station 3 of the detailed equipment decontamination site to the detailed troop decontamination site.</li> <li>12. Station operators clean up the detailed troop decontamination site.</li> </ul>	

TASK STEPS AND PERFORMANCE MEASURES	GO	NO-GO
<ul> <li>b. Move all usable equipment and supplies from all stations to station one.</li> <li>c. Discard unusable supplies from stations five, four, and three into the sump at station one.</li> </ul>		
d. Decontaminate all supplies and equipment collected at station one.		
<ul> <li>e. Empty and rinse the decontaminant containers from station one into the sump at that station.</li> <li>f. Mark the area.</li> </ul>		
g. Dispose of used overgarments into the station one sump.		
<ul> <li>h. Decontaminate rubber gloves and move all equipment from station one upwind of the decontamination area (Keep this equipment separate from the equipment used the fill the sump).</li> <li>i. Spread a can of sub tropical bleach in each sump and cover the sumps.</li> <li>j. Mark the sumps.</li> <li>k. Move all equipment used to fill the sump upwind of the decontamination</li> </ul>		
area.		
13. After cleanup.		
<ul><li>a. Submit NBC-4 Report to higher headquarters defining the areas of contamination resulting from the decontamination operation.</li><li>b. Coordinate for and request maintenance support.</li></ul>		
<ul> <li>c. Coordinate for and establish logistical support for resupply activities.</li> </ul>		

TASK PERFORMANCE / EVALUATION SUMMARY BLOCK								
ITERATION	1M	2M	3M	4M	5M		TOTAL	
TOTAL TASK STEPS EVALUATED								
TOTAL TASK STEPS "GO"								
TRAINING STATUS "GO"/"NO-GO"								

# SUPPORTING INDIVIDUAL TASKS

Task Number	Task Title	References
031-503-1013(SL1)	DECONTAMINATE YOURSELF AND	STP 21-1-SMCT
	INDIVIDUAL EQUIPMENT USING	
	CHEMICAL DECONTAMINATING KITS	
031-503-1015(SL1)	PROTECT YOURSELF FROM NBC	STP 21-1-SMCT
	INJURY/CONTAMINATION WITH THE	
004 500 4040(014)	PROTECTIVE POSTURE (MOPP) GEAR	
031-503-1019(SL1)	REACT TO CHEMICAL OR BIOLOGICAL	STP 21-1-SMCT
024 502 4022(81.2)		
031-503-1023(SL2)	PROTECT YOURSELF FROM NBC	STP 21-24-SMCT
	INJURY/CONTAMINATION WHEN	
	CHANGING MISSION-ORIENTED PROTECTIVE POSTURE (MOPP) GEAR	
021 502 1025(81 1)	PROTECTIVE POSTORE (MOPP) GEAR PROTECT YOURSELF FROM	STP 21-1-SMCT
031-503-1035(SL1)	CHEMICAL/BIOLOGICAL CONTAMINATION	31F 21-1-3101C1
	USING YOUR ASSIGNED PROTECTIVE	
	MASK	
031-503-1036(SL1)	MASK MAINTAIN YOUR ASSIGNED PROTECTIVE	STP 21-1-SMCT
031-303-1030(3L1)	MAINTAIN TOUR ASSIGNED FROTECTIVE	51F 21-1-5WC1

## SUPPORTING INDIVIDUAL TASKS

Task Number	Task Title	References
031-503-1037(SL1)	DETECT CHEMICAL AGENTS USING M8 OR M9 DETECTOR PAPER	STP 21-1-SMCT
031-503-2001(SL2)	IDENTIFY CHEMICAL AGENTS USING M256-SERIES CHEMICAL AGENT DETECTOR KIT	STP 21-24-SMCT
031-503-3002(SL2)	CONDUCT UNMASKING PROCEDURES	STP 21-24-SMCT
031-503-3010(SL2)	SUPERVISE EMPLOYMENT OF NUCLEAR, BIOLOGICAL, OR CHEMICAL MARKERS	STP 21-24-SMCT
031-506-1053(SL2)	REPORT NBC INFORMATION USING NBC 4 REPORT	STP 21-24-SMCT
850-001-2000(SL2)	Employ Accident Prevention Measures and Risk Mgt Process	STP 21-24-SMCT
850-001-3001(SL3)	Control Mission Safety Hazard	STP 21-24-SMCT
850-001-4001(SL4)	Integrate Risk Mgt Into Platoon	STP 21-24-SMCT

## SUPPORTING COLLECTIVE TASKS: NONE

### **OPFOR TASKS AND STANDARDS**

TASK: Disrupt Enemy Movement and Operations Using Tactical Nuclear Weapons (34-OPFOR-1002)

**CONDITION:** Orders have been received to use tactical nuclear weapons in the enemy's rear. Key locations have been identified.

**STANDARD:** Tactical nuclear missiles were delivered on target. Movement of equipment and supplies was disrupted or delayed to forward areas. Enemy equipment and supplies were destroyed. A high rate of nuclear casualties was inflicted among enemy troops.

TASK: Conduct Air Attacks (34-OPFOR-1006)

**CONDITION:** OPFOR elements in the rear area have forwarded the coordinates of enemy facilities/elements. OPFOR aircraft have been dispatched to attack enemy installations or convoys.

**STANDARD:** Support sites, command and control facilities, and/or convoys were located. Attack runs on designated targets were conducted. Enemy equipment, supplies, and vehicles were destroyed and enemy personnel were killed.

**TASK:** Conduct Sniper Operations (34-OPFOR-1005)

**CONDITION:** OPFOR element has received a sniper mission from headquarters. Snipers are assigned missions in the enemy rear area along major supply routes and near support sites.

**STANDARD:** Infiltrated enemy area of operations and set up a well concealed location. Vehicle drivers or personnel on foot were engaged with short bursts of semiautomatic fire. Selected targets were killed or wounded. Prevented position from being discovered and evacuated the area without being detected. Results of the operation were reported to OPFOR headquarters.

TASK: Conduct Hasty Ambush (34-OPFOR-1003)

**CONDITION:** OPFOR element is moving in a concealed area when an enemy element is reported moving along an adjacent route.

**STANDARD:** The ambush site was prepared before the arrival of enemy element. The enemy force was surprised and casualties were inflicted within the designated kill zone. Delayed enemy march element from reaching its specified destination. Withdrew, on order, within two minutes of ambush initiation. Reported results of mission to headquarters.

### ELEMENTS: COMPANY HEADQUARTERS THREE C&J PLT HQ EW PLT HQ AIR RECON PLATOON HQ EW PLATOON HQ COMPANY

**TASK:** Prepare for Operations Under Nuclear, Biological, and Chemical Conditions (03-3-C201.34-0001)

( <u>FM 3-4</u> )		(FM 3-100)			(FN	A 3-3)		
	ITERATION:		1M	2M	3M	4M	5M	(Circle)
	COMMANDER/LEADER ASSESSMENT:				Т	Р	U	(Circle)

**CONDITIONS:** Higher headquarters informs the platoon the threat is using nuclear, biological, and chemical warfare. The platoon has nuclear, biological, and chemical equipment. Individual soldiers have protective masks, Mission- Oriented Protective Posture (MOPP) gear, and load carrying equipment readily available. This task is always performed in MOPP4.

**TASK STANDARDS:** The platoon used collective protection or took measures to limit the effects of nuclear, biological, and chemical contamination and continued the mission. The time required to prepare is increased when operating in MOPP 4.

GO	NO-GO
	GO

TASK STEPS AND PERFORMANCE MEASURES	GO	NO-GO
g. Analyze the unit status and mission. NOTE: Mission considerations: What is the mission? What is the work rate? How long will the work take? What is the training and physical condition of the unit? How long will it take to warn all soldiers of an NBC attack?		

TASK PERFORMANCE / EVALUATION SUMMARY BLOCK							
ITERATION	1 <b>M</b>	2M	3M	4M	5M		TOTAL
TOTAL TASK STEPS EVALUATED							
TOTAL TASK STEPS "GO"							
TRAINING STATUS "GO"/"NO-GO"							

# SUPPORTING INDIVIDUAL TASKS

Task Number	Task Title	References
031-503-1015(SL1)	PROTECT YOURSELF FROM NBC INJURY/CONTAMINATION WITH THE APPROPRIATE MISSION-ORIENTED	STP 21-1-SMCT
	PROTECTIVE POSTURE (MOPP) GEAR	
031-503-1023(SL2)	PROTECT YOURSELF FROM NBC INJURY/CONTAMINATION WHEN	STP 21-24-SMCT
	CHANGING MISSION-ORIENTED	
031-503-1035(SL1)	PROTECTIVE POSTURE (MOPP) GEAR PROTECT YOURSELF FROM	STP 21-1-SMCT
031-505-1055(SET)	CHEMICAL/BIOLOGICAL CONTAMINATION	31F 21-1-310C1
	USING YOUR ASSIGNED PROTECTIVE	
031-503-1036(SL1)	MASK MAINTAIN YOUR ASSIGNED PROTECTIVE	STP 21-1-SMCT
	MASK	
031-503-1037(SL1)	DETECT CHEMICAL AGENTS USING M8 OR M9 DETECTOR PAPER	STP 21-1-SMCT
031-503-3004(SL2)	SUPERVISE THE CROSSING OF A	STP 21-24-SMCT
004 500 0000(01 0)		
031-503-3008(SL2)	IMPLEMENT MISSION-ORIENTED PROTECTIVE POSTURE	STP 21-24-SMCT
031-503-3010(SL2)	SUPERVISE EMPLOYMENT OF NUCLEAR,	STP 21-24-SMCT
031-503-4002(SL2)	BIOLOGICAL, OR CHEMICAL MARKERS SUPERVISE UNIT PREPARATION FOR	STP 21-24-SMCT
001 000 4002(002)	NBC ATTACK	011 21 24 01101
850-001-2000(SL2)	Employ Accident Prevention Measures and	STP 21-24-SMCT
850-001-3001(SL3)	Risk Mgt Process Control Mission Safety Hazard	STP 21-24-SMCT
850-001-4001(SL4)	Integrate Risk Mgt Into Platoon	STP 21-24-SMCT

# SUPPORTING COLLECTIVE TASKS: NONE

**OPFOR TASKS AND STANDARDS** 

**TASK:** Disrupt Enemy Movement and Operations Using Persistent and Non-Persistent Chemical Weapons (34-OPFOR-1001)

**CONDITION:** Conventional artillery weapons or aircraft are available to deliver chemical weapons. Routes and key bases in the rear area have been selected.

**STANDARD:** Chemical agents were delivered into targeted areas. The movement of enemy supplies and equipment to forward areas was delayed by disrupting command and control systems. Enemy movement was successfully channeled into predesignated ambush areas. Enemy supplies and equipment were contaminated. A high rate of casualties were inflicted on enemy forces.

**TASK:** Disrupt Enemy Movement and Operations Using Tactical Nuclear Weapons (34-OPFOR-1002)

**CONDITION:** Orders have been received to use tactical nuclear weapons in the enemy's rear. Key locations have been identified.

**STANDARD:** Tactical nuclear missiles were delivered on target. Movement of equipment and supplies was disrupted or delayed to forward areas. Enemy equipment and supplies were destroyed. A high rate of nuclear casualties was inflicted among enemy troops.

**TASK:** Disrupt Friendly Defensive Operations (34-OPFOR-1014)

**CONDITION:** Friendly forces are establishing local defensive positions and obstacles. OPFOR element receives orders to harass and disrupt these efforts. OPFOR has offensive air support and NBC weapons available.

**STANDARD:** OPFOR element located and penetrated friendly positions and caused a halt or disruption in work being completed on defenses.

TASK: Counter Passage of Lines (34-OPFOR-1016)

**CONDITION:** Friendly units are in defense positions but are expected to attempt a passage of lines. Friendly forces have close air support and NBC capabilities. The OPFOR element receives orders to disrupt the friendly passage of lines.

**STANDARD:** The friendly force passage of lines was delayed by the OPFOR element for a minimum of two hours.

TASK: Conduct Air Attacks (34-OPFOR-1006)

**CONDITION:** OPFOR elements in the rear area have forwarded the coordinates of enemy facilities/elements. OPFOR aircraft have been dispatched to attack enemy installations or convoys.

**STANDARD:** Support sites, command and control facilities, and/or convoys were located. Attack runs on designated targets were conducted. Enemy equipment, supplies, and vehicles were destroyed and enemy personnel were killed.

TASK: Maintain Contact (34-OPFOR-1011)

**CONDITION:** OPFOR element is tactically engaged with enemy base defense forces. Enemy forces are withdrawing under pressure.

**STANDARD:** The enemy forces were engaged decisively. As the enemy withdrew, the unit or force advanced maintaining contact.

TASK: Conduct Sniper Operations (34-OPFOR-1005)

**CONDITION:** OPFOR element has received a sniper mission from headquarters. Snipers are assigned missions in the enemy rear area along major supply routes and near support sites.

**STANDARD:** Infiltrated enemy area of operations and set up a well concealed location. Vehicle drivers or personnel on foot were engaged with short bursts of semiautomatic fire. Selected targets were killed or wounded. Prevented position from being discovered and evacuated the area without being detected. Results of the operation were reported to OPFOR headquarters.

TASK: Attack (34-OPFOR-1010)

**CONDITION:** Enemy rear area support base has been located. PIR's and other intelligence requirements have been obtained by OPFOR patrols. Element has automatic and anti-armor weapons, and light mortars. Element is approximately the size of two platoons.

**STANDARD:** An attack plan was developed. An attack was initiated using a scheme of maneuver that exploited enemy flanks, gaps, and weaknesses. Covered and concealed routes were used to approach enemy areas. Employed indirect fire to support attack. Penetrated enemy defenses. Destroyed equipment and supplies, inflicted casualties, isolated the support base, and blocked reinforcements. The enemy unit was forced to displace.

ELEMENTS: COMPANY THREE C&J PLT HQ EW PLT HQ AIR RECON PLATOON HQ EW PLATOON HQ COMPANY HEADQUARTERS

 TASK:
 Prepare for a Chemical Attack
 (03-3-C202.34-0001)

 (FM 3-4)
 (FM 3-100)

ITERATION:	1M	2M	ЗM	4M	5M	(Circle)
COMMANDER/LEADER ASSESSM	ENT:		т	Р	U	(Circle)

**CONDITIONS:** The opposing force is using chemical warfare or intelligence indicates its use is imminent. Higher headquarters directs implementation of actions to minimize casualties and equipment. This task is always performed in MOPP4.

**TASK STANDARDS:** Platoon personnel assumed mission oriented protective posture-4 (MOPP-4) within eight minutes, and completed their preparation efforts prior to the attack or its effects reaching thief location. Personnel, equipment, food, and water were protected and the mission continued.

TASK STEPS AND PERFORMANCE MEASURES	GO	NO-GO
* 1. Issue a warning order.		
<ul> <li>2. Start defensive preparations for a chemical attack.</li> <li>a. Assume MOPP-4 within eight minutes after notification.</li> <li>b. Attach M9 detector paper to right arm and left wrist; to either right or left ankle; and to vehicles.</li> <li>c. Conduct MOPP field sanitation procedures.</li> <li>d. Emplace chemical agent alarms upwind of position.</li> </ul>		
<ul> <li>3. Prepare fighting positions/shelters.</li> <li>a. Use existing natural or manmade facilities as fighting positions and shelters (such as caves, ditches, culverts, and tunnels).</li> <li>b. Dig fighting positions and bunkers with overhead cover.</li> <li>NOTE: Fighting positions should have overhead cover consisting of at least a minimum of 18 inches of soil, if time permits.</li> </ul>		
<ul> <li>* 4. Check personnel and fighting positions.</li> <li>a. Ensure personnel are at MOPP-4.</li> <li>b. Ensure individual and platoon fighting positions are hardened with sandbags and overhead cover.</li> <li>c. Ensure personnel practice proper field sanitation measures and personal hygiene.</li> <li>d. Ensures individual and platoon fighting positions are hardened with sandbags and overhead cover.</li> </ul>		
* 5. Takes additional actions consistent with the tactical situation by increasing, decreasing, or modifying MOPP level as appropriate.		

TASK PERFORMANCE / EVALUATION SUMMARY BLOCK							
ITERATION	1M	2M	3M	4M	5M		TOTAL
TOTAL TASK STEPS EVALUATED							
TOTAL TASK STEPS "GO"							
TRAINING STATUS "GO"/"NO-GO"							

#### SUPPORTING INDIVIDUAL TASKS

Task Number	Task Title	References
031-503-1015(SL1)	PROTECT YOURSELF FROM NBC INJURY/CONTAMINATION WITH THE APPROPRIATE MISSION-ORIENTED PROTECTIVE POSTURE (MOPP) GEAR	STP 21-1-SMCT
031-503-1019(SL1)	REACT TO CHEMICAL OR BIOLOGICAL HAZARD OR ATTACK	STP 21-1-SMCT
031-503-1023(SL2)	PROTECT YOURSELF FROM NBC INJURY/CONTAMINATION WHEN CHANGING MISSION-ORIENTED PROTECTIVE POSTURE (MOPP) GEAR	STP 21-24-SMCT
031-503-1035(SL1)	PROTECT YOURSELF FROM CHEMICAL/BIOLOGICAL CONTAMINATION USING YOUR ASSIGNED PROTECTIVE MASK	STP 21-1-SMCT
031-503-1037(SL1)	DETECT CHEMICAL AGENTS USING M8 OR M9 DETECTOR PAPER	STP 21-1-SMCT
031-503-2001(SL2)	IDENTIFY CHEMICAL AGENTS USING M256-SERIES CHEMICAL AGENT DETECTOR KIT	STP 21-24-SMCT
031-503-3008(SL2)	IMPLEMENT MISSION-ORIENTED PROTECTIVE POSTURE	STP 21-24-SMCT
031-503-3010(SL2)	SUPERVISE EMPLOYMENT OF NUCLEAR, BIOLOGICAL, OR CHEMICAL MARKERS	STP 21-24-SMCT
031-503-4002(SL2)	SUPERVISE UNIT PREPARATION FOR NBC ATTACK	STP 21-24-SMCT
850-001-2000(SL2)	Employ Accident Prevention Measures and Risk Mgt Process	STP 21-24-SMCT
850-001-3001(SL3) 850-001-4001(SL4)	Control Mission Safety Hazard Integrate Risk Mgt Into Platoon	STP 21-24-SMCT STP 21-24-SMCT

# SUPPORTING COLLECTIVE TASKS: NONE

#### **OPFOR TASKS AND STANDARDS**

**TASK:** Disrupt Enemy Movement and Operations Using Persistent and Non-Persistent Chemical Weapons (34-OPFOR-1001)

**CONDITION:** Conventional artillery weapons or aircraft are available to deliver chemical weapons. Routes and key bases in the rear area have been selected.

**STANDARD:** Chemical agents were delivered into targeted areas. The movement of enemy supplies and equipment to forward areas was delayed by disrupting command and control systems. Enemy movement was successfully channeled into predesignated ambush areas. Enemy supplies and equipment were contaminated. A high rate of casualties were inflicted on enemy forces.

TASK: Disrupt Friendly Defensive Operations (34-OPFOR-1014)

**CONDITION:** Friendly forces are establishing local defensive positions and obstacles. OPFOR element receives orders to harass and disrupt these efforts. OPFOR has offensive air support and NBC weapons available.

**STANDARD:** OPFOR element located and penetrated friendly positions and caused a halt or disruption in work being completed on defenses.

TASK: Breach an Obstacle (34-OPFOR-1015)

**CONDITION:** OPFOR lead element encounters an obstacle blocking its avenue of approach as it advances toward friendly forces.

**STANDARD:** OPFOR lead element breached the obstacle before the OPFOR main body reached the site.

TASK: Counter Passage of Lines (34-OPFOR-1016)

**CONDITION:** Friendly units are in defense positions but are expected to attempt a passage of lines. Friendly forces have close air support and NBC capabilities. The OPFOR element receives orders to disrupt the friendly passage of lines.

**STANDARD:** The friendly force passage of lines was delayed by the OPFOR element for a minimum of two hours.

TASK: Conduct Air Attacks (34-OPFOR-1006)

**CONDITION:** OPFOR elements in the rear area have forwarded the coordinates of enemy facilities/elements. OPFOR aircraft have been dispatched to attack enemy installations or convoys.

**STANDARD:** Support sites, command and control facilities, and/or convoys were located. Attack runs on designated targets were conducted. Enemy equipment, supplies, and vehicles were destroyed and enemy personnel were killed.

TASK: Conduct Sniper Operations (34-OPFOR-1005)

**CONDITION:** OPFOR element has received a sniper mission from headquarters. Snipers are assigned missions in the enemy rear area along major supply routes and near support sites.

**STANDARD:** Infiltrated enemy area of operations and set up a well concealed location. Vehicle drivers or personnel on foot were engaged with short bursts of semiautomatic fire. Selected targets were killed or wounded. Prevented position from being discovered and evacuated the area without being detected. Results of the operation were reported to OPFOR headquarters.

ELEMENTS: COMPANY COMPANY HEADQUARTERS THREE C&J PLT HQ EW PLT HQ AIR RECON PLATOON HQ EW PLATOON HQ

TASK:	Respond to ( <u>FM 3-100</u> ) (FM 3-5)	a Chemical Attack	(03-3-C203.34-00 (FM 3-3)	01)		(FN	/I 3-4)			
		ITERATION:		1M	2M	3M	4M	5M	(Circ	;le)
	COMMANDER/LEADER ASSESSMENT:				Т	Р	U	(Circ	le)	

**CONDITIONS:** The unit is deployed in mission oriented protective posture-2 (MOPP-2). Intelligence indicates the opposing force has initiated chemical warfare. Automatic alarm sounds, or detector paper changes color, causing the unit to react. This task is always performed in MOPP4.

**TASK STANDARDS:** Soldiers sounded the alarm (vocal/nonvocal), immediately assumed mission oriented protective posture-4 (MOPP-4), and used available shelter to prevent further exposure to contamination. The unit reacted to the chemical alarm within 15 seconds.

TASK STEPS AND PERFORMANCE MEASURES	GO	NO-GO
<ul> <li>* 1. Unit Leaders ensure that soldiers react to the sound of the chemical agent alarm or recognize the indicators for a chemical attack. <ul> <li>a. Don protective mask within the allotted time for the type of mask.</li> <li>b. Give the alarm vocal/nonvocal.</li> <li>c. Assume MOPP-4 as soon as possible.</li> <li>d. Seek additional shelter if available.</li> <li>e. Administer a nerve agent antidote (buddy aid) to members with symptoms of nerve agent poisoning.</li> <li>f. Administer nerve agent antidote to self (if applicable).</li> <li>g. Check platoon members to ensure protective measures are followed.</li> </ul> </li> </ul>		
<ul> <li>2. Take additional protective measures.</li> <li>a. Protect exposed equipment and supplies.</li> <li>b. Monitor the area by testing with detector kits.</li> <li>c. Use prevention procedures such as marking contaminated areas.</li> </ul>		
<ul> <li>3. Conduct basic decontaminate skills.</li> <li>a. Conduct skin decontamination.</li> <li>b. Conduct wipedown of personnel equipment with M258A1 decontamination kit.</li> <li>c. Conduct operator's spraydown of equipment.</li> </ul>		
<ul> <li>* 4. Initiate unmasking procedures and report to higher headquarters.</li> <li>a. Ensure casualties are provided medical care.</li> <li>b. Report casualties.</li> <li>c. Submit NBC-1 report to higher headquarters immediately.</li> <li>d. Continue mission or request movement to alternate location.</li> </ul>		

TASK PERFORMANCE / EVALUATION SUMMARY BLOCK							
ITERATION 1M 2M 3M 4M 5M TOTAL							TOTAL
TOTAL TASK STEPS EVALUATED							
TOTAL TASK STEPS "GO"							
TRAINING STATUS "GO"/"NO-GO"							

# SUPPORTING INDIVIDUAL TASKS

Task Number	Task Title	References
031-503-1013(SL1)	DECONTAMINATE YOURSELF AND INDIVIDUAL EQUIPMENT USING	STP 21-1-SMCT
031-503-1015(SL1)	CHEMICAL DECONTAMINATING KITS PROTECT YOURSELF FROM NBC INJURY/CONTAMINATION WITH THE APPROPRIATE MISSION-ORIENTED PROTECTIVE POSTURE (MOPP) GEAR	STP 21-1-SMCT
031-503-1019(SL1)	REACT TO CHEMICAL OR BIOLOGICAL HAZARD OR ATTACK	STP 21-1-SMCT
031-503-1035(SL1)	PROTECT YOURSELF FROM CHEMICAL/BIOLOGICAL CONTAMINATION USING YOUR ASSIGNED PROTECTIVE MASK	STP 21-1-SMCT
031-503-1037(SL1)	DETECT CHEMICAL AGENTS USING M8 OR M9 DETECTOR PAPER	STP 21-1-SMCT
031-503-2001(SL2)	IDENTIFY CHEMICAL AGENTS USING M256-SERIES CHEMICAL AGENT DETECTOR KIT	STP 21-24-SMCT
031-503-3002(SL2)	CONDUCT UNMASKING PROCEDURES	STP 21-24-SMCT
031-503-3004(SL2)	SUPERVISE THE CROSSING OF A CONTAMINATED AREA	STP 21-24-SMCT
031-503-3005(SL2)	SUBMIT NBC 1 REPORT	STP 21-24-SMCT
031-503-3008(SL2)	IMPLEMENT MISSION-ORIENTED PROTECTIVE POSTURE	STP 21-24-SMCT
031-503-3010(SL2)	SUPERVISE EMPLOYMENT OF NUCLEAR, BIOLOGICAL, OR CHEMICAL MARKERS	STP 21-24-SMCT
081-831-0101(SL2)	REQUEST MEDICAL EVACUATION	STP 21-24-SMCT
081-831-1000(SL1)	EVALUATE A CASUALTY	STP 21-1-SMCT
081-831-1044(SL1)	PERFORM FIRST AID FOR NERVE AGENT INJURY	STP 21-1-SMCT
081-831-1046(SL1)	TRANSPORT A CASUALTY	STP 21-1-SMCT
081-831-1054(SL2)	EVACUATE CASUALTIES	STP 21-24-SMCT
805C-PAD-2060(SL2	Report Casualties	STP 21-24-SMCT
850-001-2000(SL2)	Employ Accident Prevention Measures and Risk Mgt Process	STP 21-24-SMCT
850-001-3001(SL3)	Control Mission Safety Hazard	STP 21-24-SMCT
850-001-4001(SL4)	Integrate Risk Mgt Into Platoon	STP 21-24-SMCT

SUPPORTING COLLECTIVE TASKS: NONE

# **OPFOR TASKS AND STANDARDS**

**TASK:** Disrupt Enemy Movement and Operations Using Persistent and Non-Persistent Chemical Weapons (34-OPFOR-1001)

**CONDITION:** Conventional artillery weapons or aircraft are available to deliver chemical weapons. Routes and key bases in the rear area have been selected.

**STANDARD:** Chemical agents were delivered into targeted areas. The movement of enemy supplies and equipment to forward areas was delayed by disrupting command and control systems. Enemy movement was successfully channeled into predesignated ambush areas. Enemy supplies and equipment were contaminated. A high rate of casualties were inflicted on enemy forces.

TASK: Disrupt Enemy Movement and Operations Using Tactical Nuclear Weapons (34-OPFOR-1002)

**CONDITION:** Orders have been received to use tactical nuclear weapons in the enemy's rear. Key locations have been identified.

**STANDARD:** Tactical nuclear missiles were delivered on target. Movement of equipment and supplies was disrupted or delayed to forward areas. Enemy equipment and supplies were destroyed. A high rate of nuclear casualties was inflicted among enemy troops.

TASK: Disrupt Friendly Defensive Operations (34-OPFOR-1014)

**CONDITION:** Friendly forces are establishing local defensive positions and obstacles. OPFOR element receives orders to harass and disrupt these efforts. OPFOR has offensive air support and NBC weapons available.

**STANDARD:** OPFOR element located and penetrated friendly positions and caused a halt or disruption in work being completed on defenses.

TASK: Breach an Obstacle (34-OPFOR-1015)

**CONDITION:** OPFOR lead element encounters an obstacle blocking its avenue of approach as it advances toward friendly forces.

**STANDARD:** OPFOR lead element breached the obstacle before the OPFOR main body reached the site.

**TASK:** Counter Passage of Lines (34-OPFOR-1016)

**CONDITION:** Friendly units are in defense positions but are expected to attempt a passage of lines. Friendly forces have close air support and NBC capabilities. The OPFOR element receives orders to disrupt the friendly passage of lines.

**STANDARD:** The friendly force passage of lines was delayed by the OPFOR element for a minimum of two hours.

TASK: Conduct Air Attacks (34-OPFOR-1006)

**CONDITION:** OPFOR elements in the rear area have forwarded the coordinates of enemy facilities/elements. OPFOR aircraft have been dispatched to attack enemy installations or convoys.

**STANDARD:** Support sites, command and control facilities, and/or convoys were located. Attack runs on designated targets were conducted. Enemy equipment, supplies, and vehicles were destroyed and enemy personnel were killed.

TASK: Conduct Sniper Operations (34-OPFOR-1005)

**CONDITION:** OPFOR element has received a sniper mission from headquarters. Snipers are assigned missions in the enemy rear area along major supply routes and near support sites.

**STANDARD:** Infiltrated enemy area of operations and set up a well concealed location. Vehicle drivers or personnel on foot were engaged with short bursts of semiautomatic fire. Selected targets were killed or wounded. Prevented position from being discovered and evacuated the area without being detected. Results of the operation were reported to OPFOR headquarters.

## ELEMENTS: COMPANY HEADQUARTERS THREE C&J PLT HQ EW PLT HQ AIR RECON PLATOON HQ EW PLATOON HQ COMPANY

 TASK:
 Prepare for a Friendly Nuclear Strike (03-3-C205.34-0001)

 (FM 3-4)
 (FM 3-3)

ITERATION:	1	2	3	4	5	М	(Circle)
COMMANDER/LEADER ASSESSMENT:			Т	Р	U		(Circle)

**CONDITIONS:** The platoon receives a STRIKEWARN (Strike Warning) message from higher headquarters directing specific actions to implemented. Some iterations of this task should be performed in MOPP4.

**TASK STANDARDS:** The platoon completed preparations within 30 minutes of friendly nuclear strike warning.

TASK STEPS AND PERFORMANCE MEASURES	GO	NO-GO
<ol> <li>Radio operator acknowledges warning.</li> <li>a. Authenticate the call.</li> <li>b. Acknowledge warning by return message.</li> </ol>		
<ul> <li>* 2. Issue warning order.</li> <li>a. Warn subordinate elements and affected units.</li> <li>b. Ensure subordinates execute actions as directed.</li> </ul>		
<ul> <li>3. Complete actions before detonation occurs.</li> <li>a. Place vehicles and equipment for best terrain shielding.</li> <li>b. Disconnect nonessential electronic equipment.</li> <li>c. Tie down essential antennas.</li> <li>d. Take down nonessential antennas and antennae leads.</li> <li>e. Improve shelters with consideration for blast, thermal, and radiation effects.</li> </ul>		
<ul> <li>NOTE: Add sandbags to shelters, foxholes, or tents in the direction of the strike.</li> <li>Cover openings or position them away from the strike.</li> <li>f. Zero dosimeters (two are normally issued to each platoon).</li> <li>g. Secure loose, flammable or explosive items, and food or water containers to protect them from nuclear weapons effects.</li> </ul>		

TASK PERFORMANCE / EVALUATION SUMMARY BLOCK							
ITERATION	1	2	3	4	5	М	TOTAL
TOTAL TASK STEPS EVALUATED							
TOTAL TASK STEPS "GO"							
TRAINING STATUS "GO"/"NO-GO"							

"\*" indicates a leader task step.

### SUPPORTING INDIVIDUAL TASKS

Task Number	Task Title	References
031-503-1015(SL1)	PROTECT YOURSELF FROM NBC	STP 21-1-SMCT
	INJURY/CONTAMINATION WITH THE	
	APPROPRIATE MISSION-ORIENTED	
	PROTECTIVE POSTURE (MOPP) GEAR	
031-503-1018(SL1)	REACT TO NUCLEAR HAZARD OR ATTACK	STP 21-1-SMCT
031-503-1023(SL2)	PROTECT YOURSELF FROM NBC	STP 21-24-SMCT
	INJURY/CONTAMINATION WHEN	
	CHANGING MISSION-ORIENTED	
	PROTECTIVE POSTURE (MOPP) GEAR	
031-503-3006	SUPERVISE RADIATION MONITORING	STP 21-24-SMCT
031-503-3010(SL2)	SUPERVISE EMPLOYMENT OF NUCLEAR,	STP 21-24-SMCT
	BIOLOGICAL, OR CHEMICAL MARKERS	
031-503-4002(SL2)	SUPERVISE UNIT PREPARATION FOR	STP 21-24-SMCT
	NBC ATTACK	
850-001-2000(SL2)	Employ Accident Prevention Measures and	STP 21-24-SMCT
	Risk Mgt Process	
850-001-3001(SL3)	Control Mission Safety Hazard	STP 21-24-SMCT
850-001-4001(SL4)	Integrate Risk Mgt Into Platoon	STP 21-24-SMCT

## SUPPORTING COLLECTIVE TASKS: NONE

## **OPFOR TASKS AND STANDARDS**

**TASK:** Disrupt Enemy Movement and Operations Using Tactical Nuclear Weapons (34-OPFOR-1002)

**CONDITION:** Orders have been received to use tactical nuclear weapons in the enemy's rear. Key locations have been identified.

**STANDARD:** Tactical nuclear missiles were delivered on target. Movement of equipment and supplies was disrupted or delayed to forward areas. Enemy equipment and supplies were destroyed. A high rate of nuclear casualties was inflicted among enemy troops.

TASK: Conduct Air Attacks (34-OPFOR-1006)

**CONDITION:** OPFOR elements in the rear area have forwarded the coordinates of enemy facilities/elements. OPFOR aircraft have been dispatched to attack enemy installations or convoys.

**STANDARD:** Support sites, command and control facilities, and/or convoys were located. Attack runs on designated targets were conducted. Enemy equipment, supplies, and vehicles were destroyed and enemy personnel were killed.

TASK: Maintain Contact (34-OPFOR-1011)

**CONDITION:** OPFOR element is tactically engaged with enemy base defense forces. Enemy forces are withdrawing under pressure.

**STANDARD:** The enemy forces were engaged decisively. As the enemy withdrew, the unit or force advanced maintaining contact.

TASK: Conduct Sniper Operations (34-OPFOR-1005)

**CONDITION:** OPFOR element has received a sniper mission from headquarters. Snipers are assigned missions in the enemy rear area along major supply routes and near support sites.

**STANDARD:** Infiltrated enemy area of operations and set up a well concealed location. Vehicle drivers or personnel on foot were engaged with short bursts of semiautomatic fire. Selected targets were killed or wounded. Prevented position from being discovered and evacuated the area without being detected. Results of the operation were reported to OPFOR headquarters.

TASK: Attack (34-OPFOR-1010)

**CONDITION:** Enemy rear area support base has been located. PIR's and other intelligence requirements have been obtained by OPFOR patrols. Element has automatic and anti-armor weapons, and light mortars. Element is approximately the size of two platoons.

**STANDARD:** An attack plan was developed. An attack was initiated using a scheme of maneuver that exploited enemy flanks, gaps, and weaknesses. Covered and concealed routes were used to approach enemy areas. Employed indirect fire to support attack. Penetrated enemy defenses. Destroyed equipment and supplies, inflicted casualties, isolated the support base, and blocked reinforcements. The enemy unit was forced to displace.

## ELEMENTS: THREE C&J PLT HQ EW PLT HQ AIR RECON PLATOON HQ EW PLATOON HQ COMPANY HEADQUARTERS

TASK: Prepare for Nuclear Attack (FM 3-4)	(03-3-C206.34-0001) (FM 3-100)			(F	M 3-3)			
ITERATION:		1	2	3	4	5	М	(Circle)
COMMANDER/LEADER ASSESSMENT:			Т	Р	U		(Circle)	

**CONDITIONS:** The platoon receives notice that a nuclear attack is probable and must implement actions to minimize casualties and damage to equipment. Some iterations of this task should be performed in MOPP4.

**TASK STANDARDS:** The platoon hardened and shielded positions and equipment, and conducted periodic monitoring. The time required to prepare is increased when conducting this task in mission oriented protective posture-4 (MOPP-4).

TASK STEPS AND PERFORMANCE MEASURES	GO	NO-GO
* 1. Issue a warning order to subordinate units, ensuring all soldiers understand the order.		
<ol> <li>Begin defensive preparation for a nuclear attack.         <ul> <li>a. Place vehicles and equipment for best terrain shielding (hill masses, slopes, culverts, depressions).</li> <li>b. Turn off and disconnect nonessential electronic equipment IAW unit SOP or other guidance.</li> <li>c. Tie down essential antennas.</li> <li>d. Take down nonessential antenna leads in accordance with unit SOP or other guidance.</li> <li>e. Improve shelters with consideration for blast, thermal, and radiation effects.</li> <li>f. Zero dosimeter(s).</li> <li>g. Secure loose, flammable or explosive items, and food or water containers to protect them from nuclear weapons effects.</li> <li>h. Take cover in hardened shelters (if available).</li> <li>i. Use field expedient shelters.</li> </ul> </li> </ol>		
<ul> <li>3. Monitor and report.</li> <li>a. Continue periodic monitoring.</li> <li>b. Report all dose rate and dosimeter readings to higher headquarters.</li> </ul>		

TASK PERFORMANCE / EVALUATION SUMMARY BLOCK							
ITERATION 1 2 3 4 5 M TOTAL							TOTAL
TOTAL TASK STEPS EVALUATED							
TOTAL TASK STEPS "GO"							
TRAINING STATUS "GO"/"NO-GO"							

"\*" indicates a leader task step.

## SUPPORTING INDIVIDUAL TASKS

Task Number	Task Title	References
031-503-1015(SL1)	PROTECT YOURSELF FROM NBC	STP 21-1-SMCT
	INJURY/CONTAMINATION WITH THE APPROPRIATE MISSION-ORIENTED	
	PROTECTIVE POSTURE (MOPP) GEAR	
031-503-1018(SL1)	REACT TO NUCLEAR HAZARD OR ATTACK	STP 21-1-SMCT
031-503-1023(SL2)	PROTECT YOURSELF FROM NBC	STP 21-24-SMCT
	INJURY/CONTAMINATION WHEN	
	CHANGING MISSION-ORIENTED	
	PROTECTIVE POSTURE (MOPP) GEAR	
031-503-2023(SL2)	MEASURE RADIATION DOSE RATE AND TOTAL DOSE	STP 21-24-SMCT
031-503-3005(SL2)	SUBMIT NBC 1 REPORT	STP 21-24-SMCT
031-503-3010(SL2)	SUPERVISE EMPLOYMENT OF NUCLEAR,	STP 21-24-SMCT
001 000 0010(022)	BIOLOGICAL, OR CHEMICAL MARKERS	011 21 21 01101
031-503-4002(SL2)	SUPERVISE UNIT PREPARATION FOR	STP 21-24-SMCT
	NBC ATTACK	
031-506-1053(SL2)	<b>REPORT NBC INFORMATION USING NBC 4</b>	STP 21-24-SMCT
850-001-2000(SL2)		STP 21-24-SMCT
850-001-3001(SL3)		STP 21-24-SMCT
850-001-4001(SL4)	Integrate Risk Mgt Into Platoon	STP 21-24-SMCT
071-326-0513(SL1) 081-831-1007(SL1) 850-001-2000(SL2) 850-001-3001(SL3)	REPORT Select Temporary Fighting Positions PERFORM FIRST AID FOR BURNS Employ Accident Prevention Measures and Risk Mgt Process Control Mission Safety Hazard	STP 21-1-SMCT STP 21-1-SMCT STP 21-24-SMCT STP 21-24-SMCT

## SUPPORTING COLLECTIVE TASKS: NONE

# **OPFOR TASKS AND STANDARDS**

TASK: Disrupt Enemy Movement and Operations Using Tactical Nuclear Weapons (34-OPFOR-1002)

**CONDITION:** Orders have been received to use tactical nuclear weapons in the enemy's rear. Key locations have been identified.

**STANDARD:** Tactical nuclear missiles were delivered on target. Movement of equipment and supplies was disrupted or delayed to forward areas. Enemy equipment and supplies were destroyed. A high rate of nuclear casualties was inflicted among enemy troops.

TASK: Conduct Air Attacks (34-OPFOR-1006)

**CONDITION:** OPFOR elements in the rear area have forwarded the coordinates of enemy facilities/elements. OPFOR aircraft have been dispatched to attack enemy installations or convoys.

**STANDARD:** Support sites, command and control facilities, and/or convoys were located. Attack runs on designated targets were conducted. Enemy equipment, supplies, and vehicles were destroyed and enemy personnel were killed.

**TASK:** Conduct Sniper Operations (34-OPFOR-1005)

**CONDITION:** OPFOR element has received a sniper mission from headquarters. Snipers are assigned missions in the enemy rear area along major supply routes and near support sites.

**STANDARD:** Infiltrated enemy area of operations and set up a well concealed location. Vehicle drivers or personnel on foot were engaged with short bursts of semiautomatic fire. Selected targets were killed or wounded. Prevented position from being discovered and evacuated the area without being detected. Results of the operation were reported to OPFOR headquarters.

## ELEMENTS: COMPANY HEADQUARTERS THREE C&J PLT HQ EW PLT HQ AIR RECON PLATOON HQ EW PLATOON HQ COMPANY

 
 TASK:
 Cross a Radiologically Contaminated Area (FM 3-3)
 (03-3-C208.34-0001) (FM 3-100)

 (FM 3-3)
 (FM 3-100)
 (FM 3-4)

ITERATION:	1M	2M	ЗM	4M	5M	(Circle)
COMMANDER/LEADER ASSESS	MENT:		Т	Р	U	(Circle)

**CONDITIONS:** The platoon receives orders to cross a radiologically contaminated area. Approximate boundaries of the area are known or marked. This task is always performed in MOPP4.

**TASK STANDARDS:** The platoon crossed the contaminated area using the shortest possible route without receiving radiation casualties or spreading contamination.

TASK STEPS AND PERFORMANCE MEASURES	GO	NO-GO
<ul> <li>* 1. Prepare the platoon for the crossing.</li> <li>a. Direct individuals who may be exposed to radioactive dust particles to cover their noses and mouths with handkerchiefs or clean rags, roll sleeves down, and wear gloves.</li> <li>b. Receive operational exposure guidance from commander (turn back dose and dose rate).</li> <li>c. Ensure radiac equipment operators check instruments.</li> </ul>		
<ul> <li>2. Prepare for crossing.</li> <li>a. Identify extra shielding requirements (for example, vehicles use sandbags on the floor).</li> <li>b. Place externally stored equipment inside or cover it with available material.</li> <li>c. Start continuous monitoring.</li> </ul>		
<ul> <li>3. Cross the area.</li> <li>a. Avoid stirring up dust.</li> <li>b. Keep out of dust cloud by increasing the intervals and distances between vehicles.</li> <li>c. Conduct movement as rapidly as possible (tracked vehicles should be buttoned up).</li> </ul>		
<ul> <li>4. Perform hasty decontamination of personnel and equipment.</li> <li>a. Check for casualties.</li> <li>b. Report casualties (if applicable).</li> <li>c. Conduct necessary decontamination.</li> <li>d. Evacuate casualties.</li> <li>e. Continue the mission.</li> </ul>		

TASK PERFORMANCE / EVALUATION SUMMARY BLOCK								
ITERATION	1M	2M	3M	4M	5M		TOTAL	
TOTAL TASK STEPS EVALUATED								
TOTAL TASK STEPS "GO"								
TRAINING STATUS "GO"/"NO-GO"								

### SUPPORTING INDIVIDUAL TASKS

Task Number	Task Title	References
031-503-1015(SL1)	PROTECT YOURSELF FROM NBC	STP 21-1-SMCT
	INJURY/CONTAMINATION WITH THE APPROPRIATE MISSION-ORIENTED	
	PROTECTIVE POSTURE (MOPP) GEAR	
031-503-1018(SL1)	REACT TO NUCLEAR HAZARD OR ATTACK	STP 21-1-SMCT
031-503-1023(SL2)	PROTECT YOURSELF FROM NBC INJURY/CONTAMINATION WHEN	STP 21-24-SMCT
	CHANGING MISSION-ORIENTED	
	PROTECTIVE POSTURE (MOPP) GEAR	
031-503-2023(SL2)	MEASURE RADIATION DOSE RATE AND	STP 21-24-SMCT
031-503-3004(SL2)	TOTAL DOSE SUPERVISE THE CROSSING OF A	STP 21-24-SMCT
031-000-000+(OLZ)	CONTAMINATED AREA	011 21-24-0M01
031-503-3010(SL2)	SUPERVISE EMPLOYMENT OF NUCLEAR,	STP 21-24-SMCT
074 000 0500/01 4)	BIOLOGICAL, OR CHEMICAL MARKERS	
071-326-0503(SL1)	Move Over, Through, or Around Obstacles (Except Minefields)	STP 21-1-SMCT
071-329-1006(SL1)	Navigate from One Point on the Ground to	STP 21-1-SMCT
	Another Point While Dismounted	
071-329-1030(SL1)	Navigate from One Point on the Ground to Another Point While Mounted	STP 21-1-SMCT
805C-PAD-2060(SL2	Report Casualties	STP 21-24-SMCT
850-001-2000(SL2)	Employ Accident Prevention Measures and	STP 21-24-SMCT
950 001 2001/81 2)	Risk Mgt Process	STP 21-24-SMCT
850-001-3001(SL3) 850-001-4001(SL4)	Control Mission Safety Hazard Integrate Risk Mgt Into Platoon	STP 21-24-SMCT STP 21-24-SMCT

# SUPPORTING COLLECTIVE TASKS: NONE

## **OPFOR TASKS AND STANDARDS**

TASK: Conduct Hasty Ambush (34-OPFOR-1003)

**CONDITION:** OPFOR element is moving in a concealed area when an enemy element is reported moving along an adjacent route.

**STANDARD:** The ambush site was prepared before the arrival of enemy element. The enemy force was surprised and casualties were inflicted within the designated kill zone. Delayed enemy march element from reaching its specified destination. Withdrew, on order, within two minutes of ambush initiation. Reported results of mission to headquarters.

TASK: Counter Passage of Lines (34-OPFOR-1016)

**CONDITION:** Friendly units are in defense positions but are expected to attempt a passage of lines. Friendly forces have close air support and NBC capabilities. The OPFOR element receives orders to disrupt the friendly passage of lines.

**STANDARD:** The friendly force passage of lines was delayed by the OPFOR element for a minimum of two hours.

TASK: Conduct Deliberate Ambush (34-OPFOR-1004)

**CONDITION:** OPFOR element is operating along an enemy major supply route. Intelligence has reported an enemy convoy approaching the element. Headquarters has ordered complete destruction of the march element. The march element is approximately fifteen minutes from the ambush point. OPFOR element possesses automatic weapons, anti-armor weapons, and command detonated mines.

**STANDARD:** Prepared ambush site before arrival of enemy convoy. Surprised enemy forces. Forced enemy march element to halt in kill zone. Killed, wounded, or captured enemy personnel and destroyed all vehicles and equipment. Consolidated and withdrew from the area on order. Results of the mission were reported to headquarters.

TASK: Conduct Air Attacks (34-OPFOR-1006)

**CONDITION:** OPFOR elements in the rear area have forwarded the coordinates of enemy facilities/elements. OPFOR aircraft have been dispatched to attack enemy installations or convoys.

**STANDARD:** Support sites, command and control facilities, and/or convoys were located. Attack runs on designated targets were conducted. Enemy equipment, supplies, and vehicles were destroyed and enemy personnel were killed.

TASK: Conduct Sniper Operations (34-OPFOR-1005)

**CONDITION:** OPFOR element has received a sniper mission from headquarters. Snipers are assigned missions in the enemy rear area along major supply routes and near support sites.

**STANDARD:** Infiltrated enemy area of operations and set up a well concealed location. Vehicle drivers or personnel on foot were engaged with short bursts of semiautomatic fire. Selected targets were killed or wounded. Prevented position from being discovered and evacuated the area without being detected. Results of the operation were reported to OPFOR headquarters.

ELEMENTS: THREE C&J PLT HQ EW PLT HQ AIR RECON PLATOON HQ EW PLATOON HQ COMPANY HEADQUARTERS

 TASK:
 React to Smoke Operations
 (03-3-C209.34-0001)

 (FM 3-50)
 (FM 3-50-1)

ITERATION:	1	2	3	4	5	М	(Circle)
COMMANDER/LEADER ASSESS	IENT:		Т	Ρ	U		(Circle)

**CONDITIONS:** The threat impedes direct platoon observation by using smoke as an obscuring measure, or the platoon needs to conceal its activities from threat observation. Some iterations of this task should be performed in MOPP4.

**TASK STANDARDS:** The platoon exploited the threat smoke or employed organic smoke to conceal its own activities and continued the mission. The time required to prepare is increased when conducting this task in mission oriented protective posture-4(MOPP-4).

TASK STEPS AND PERFORMANCE MEASURES	GO	NO-GO
<ol> <li>Do not allow smoke to impede performance of mission.         <ul> <li>a. Perform mission in the presence of smoke.</li> <li>b. Use threat smoke to conceal own activities.</li> <li>c. Move to alternate positions to reduce the effects of the threat's use of smoke.</li> <li>d. Consider using countersmoke to conceal own activities.</li> </ul> </li> </ol>		
<ul> <li>2. Employ organic smoke grenade launchers, smoke pots, and smoke hand grenades.</li> <li>a. Coordinate smoke operations with unit commander or supported unit.</li> <li>b. Determine wind direction and speed.</li> <li>c. Determine where to release smoke and where it will travel.</li> <li>d. Determine duration of smoke operations.</li> <li>e. Determine the effects of weather conditions of their smoke plan.</li> <li>f. Ensure smoke covers a larger area than the unit position.</li> <li>g. Request smoke support from other units (if organic systems will not accomplish the task).</li> </ul>		
<ul> <li>3. Use target acquisition and guidance systems.</li> <li>a. Determine what available target and acquisition systems are effective in smoke and use them.</li> <li>b. Request target acquisition and guidance systems that are effective in smoke.</li> </ul>		
<ul> <li>* 4. Request resupply of smoke munitions when required.</li> <li>a. Request smoke grenades and smoke pots.</li> <li>b. Distribute smoke grenades and smoke pots.</li> </ul>		

TASK PERFORMANCE / EVALUATION SUMMARY BLOCK							
ITERATION	1	2	3	4	5	М	TOTAL
TOTAL TASK STEPS EVALUATED							
TOTAL TASK STEPS "GO"							
TRAINING STATUS "GO"/"NO-GO"							

## SUPPORTING INDIVIDUAL TASKS

Task Number	Task Title	References
071-326-0503(SL1)	Move Over, Through, or Around Obstacles (Except Minefields)	STP 21-1-SMCT
071-326-0510(SL1)	React to Indirect Fire While Dismounted	STP 21-1-SMCT
071-326-3002(SL1)	React to Indirect Fire While Mounted	STP 21-1-SMCT
850-001-2000(SL2)	Employ Accident Prevention Measures and Risk Mgt Process	STP 21-24-SMCT
850-001-3001(SL3) 850-001-4001(SL4)	Control Mission Safety Hazard Integrate Risk Mgt Into Platoon	STP 21-24-SMCT STP 21-24-SMCT

# SUPPORTING COLLECTIVE TASKS: NONE

## **OPFOR TASKS AND STANDARDS**

TASK: Conduct Aerial Reconnaissance (34-OPFOR-1007)

**CONDITION:** OPFOR HQ requires intelligence on the location and identification of enemy elements. Aircraft is dispatched to take photographs and conduct a visual inspection of enemy area.

**STANDARD:** Located and photographed enemy positions in assigned sectors, to include: support and storage bases and command and control facilities. Visual checks were conducted when possible. The enemy was not engaged. Priority Intelligence Requests and other Information Requirements were reported to OPFOR HQ.

**TASK:** Disrupt Enemy Movement and Operations Using Persistent and Non-Persistent Chemical Weapons (34-OPFOR-1001)

**CONDITION:** Conventional artillery weapons or aircraft are available to deliver chemical weapons. Routes and key bases in the rear area have been selected.

**STANDARD:** Chemical agents were delivered into targeted areas. The movement of enemy supplies and equipment to forward areas was delayed by disrupting command and control systems. Enemy movement was successfully channeled into predesignated ambush areas. Enemy supplies and equipment were contaminated. A high rate of casualties were inflicted on enemy forces.

TASK: Conduct Hasty Ambush (34-OPFOR-1003)

**CONDITION:** OPFOR element is moving in a concealed area when an enemy element is reported moving along an adjacent route.

**STANDARD:** The ambush site was prepared before the arrival of enemy element. The enemy force was surprised and casualties were inflicted within the designated kill zone. Delayed enemy march element from reaching its specified destination. Withdrew, on order, within two minutes of ambush initiation. Reported results of mission to headquarters.

TASK: Conduct Deliberate Ambush (34-OPFOR-1004)

**CONDITION:** OPFOR element is operating along an enemy major supply route. Intelligence has reported an enemy convoy approaching the element. Headquarters has ordered complete destruction of the march element. The march element is approximately fifteen minutes from the ambush point. OPFOR element possesses automatic weapons, anti-armor weapons, and command detonated mines.

**STANDARD:** Prepared ambush site before arrival of enemy convoy. Surprised enemy forces. Forced enemy march element to halt in kill zone. Killed, wounded, or captured enemy personnel and destroyed all vehicles and equipment. Consolidated and withdrew from the area on order. Results of the mission were reported to headquarters.

TASK: Conduct Air Attacks (34-OPFOR-1006)

**CONDITION:** OPFOR elements in the rear area have forwarded the coordinates of enemy facilities/elements. OPFOR aircraft have been dispatched to attack enemy installations or convoys.

**STANDARD:** Support sites, command and control facilities, and/or convoys were located. Attack runs on designated targets were conducted. Enemy equipment, supplies, and vehicles were destroyed and enemy personnel were killed.

**TASK:** Maintain Contact (34-OPFOR-1011)

**CONDITION:** OPFOR element is tactically engaged with enemy base defense forces. Enemy forces are withdrawing under pressure.

**STANDARD:** The enemy forces were engaged decisively. As the enemy withdrew, the unit or force advanced maintaining contact.

TASK: Conduct Sniper Operations (34-OPFOR-1005)

**CONDITION:** OPFOR element has received a sniper mission from headquarters. Snipers are assigned missions in the enemy rear area along major supply routes and near support sites.

**STANDARD:** Infiltrated enemy area of operations and set up a well concealed location. Vehicle drivers or personnel on foot were engaged with short bursts of semiautomatic fire. Selected targets were killed or wounded. Prevented position from being discovered and evacuated the area without being detected. Results of the operation were reported to OPFOR headquarters.

TASK: Attack (34-OPFOR-1010)

**CONDITION:** Enemy rear area support base has been located. PIR's and other intelligence requirements have been obtained by OPFOR patrols. Element has automatic and anti-armor weapons, and light mortars. Element is approximately the size of two platoons.

**STANDARD:** An attack plan was developed. An attack was initiated using a scheme of maneuver that exploited enemy flanks, gaps, and weaknesses. Covered and concealed routes were used to approach enemy areas. Employed indirect fire to support attack. Penetrated enemy defenses. Destroyed equipment and supplies, inflicted casualties, isolated the support base, and blocked reinforcements. The enemy unit was forced to displace.

TASK: Conduct Raid (34-OPFOR-1009)

**CONDITION:** OPFOR element has occupied an objective rally point and has orders to conduct a raid on a rear area base.

**STANDARD:** Enemy forces were surprised. Assaulted enemy support base and accomplished assigned tasks. Specified equipment and supplies were destroyed. Decisive engagement was avoided. All personnel were withdrawn from the area within the prescribed time. The collected intelligence data satisfied the Priority Intelligence Requirements.

#### ELEMENTS: COMPANY HEADQUARTERS THREE C&J PLT HQ EW PLT HQ AIR RECON PLATOON HQ EW PLATOON HQ

**TASK:** Respond to the Residual Effects of a Nuclear Attack (03-3-C222.34-0001)<br/>(FM 3-4)(FM 3-100)(FM 3-3)

ITERATION:	1M	2M	3M	4M	5M	(Circle)
COMMANDER/LEADER ASSESSM	ENT:		Т	Р	U	(Circle)

**CONDITIONS:** The platoon is located within a predicted fallout area. The mission does not allow for movement from the fallout area. This task is always performed in MOPP4.

**TASK STANDARDS:** The platoon took actions to minimize exposure to residual radiation.

TASK STEPS AND PERFORMANCE MEASURES	GO	NO-GO
<ul> <li>* 1. Prepare unit for fallout.</li> <li>a. Ensure individuals cover their noses and mouths with handkerchiefs or clean rags, roll sleeves down, and wear gloves.</li> <li>b. Cover equipment, munitions, petroleum, oil, lubricants, food, and water containers or place them inside shelters or vehicles.</li> <li>c. Use shelters, closed vehicles, or available shielding to protect personnel from fallout.</li> <li>d. Ensure continuous monitoring is maintained using available nuclear, biological, and chemical detection and identification equipment.</li> </ul>		
<ol> <li>Monitor fallout.         <ul> <li>Maintain total dose information, using available total dose instruments.</li> <li>Ensure exposure is minimized while commander determines if relocation to a clean area is necessary or possible.</li> <li>Calculate optimum time of exit.</li> <li>Send NBC-4 reports to higher headquarters as required, using secure means when possible.</li> </ul> </li> </ol>		
<ul> <li>* 3. Develop a contingency plan.</li> <li>a. Use guidance from higher headquarters based on the mission and previous radiation exposure.</li> <li>b. Ensure entry/exit procedures are followed to minimize vehicle contamination.</li> <li>b. Plan for rotation of individuals to minimize exposure.</li> </ul>		

TASK PERFORMANCE / EVALUATION SUMMARY BLOCK							
ITERATION	1 <b>M</b>	2M	3M	4M	5M		TOTAL
TOTAL TASK STEPS EVALUATED							
TOTAL TASK STEPS "GO"							
TRAINING STATUS "GO"/"NO-GO"							

"\*" indicates a leader task step.

## SUPPORTING INDIVIDUAL TASKS

Task Number	Task Title	References
031-503-1015(SL1)	PROTECT YOURSELF FROM NBC INJURY/CONTAMINATION WITH THE APPROPRIATE MISSION-ORIENTED	STP 21-1-SMCT
031-503-1018(SL1)	PROTECTIVE POSTURE (MOPP) GEAR REACT TO NUCLEAR HAZARD OR ATTACK	STP 21-1-SMCT
031-503-2023(SL2)	MEASURE RADIATION DOSE RATE AND TOTAL DOSE	STP 21-24-SMCT
031-503-3006	SUPERVISE RADIATION MONITORING	STP 21-24-SMCT
031-503-4002(SL2)	SUPERVISE UNIT PREPARATION FOR NBC ATTACK	STP 21-24-SMCT
031-503-4003	CONTROL UNIT RADIATION EXPOSURE	STP 21-24-SMCT
031-506-1053(SL2)	REPORT NBC INFORMATION USING NBC 4 REPORT	STP 21-24-SMCT
081-831-1005(SL1)	PERFORM FIRST AID TO PREVENT OR CONTROL SHOCK	STP 21-1-SMCT
081-831-1007(SL1)	PERFORM FIRST AID FOR BURNS	STP 21-1-SMCT
805C-PAD-2060(SL2	Report Casualties	STP 21-24-SMCT
805C-PAD-2461(SL2	Maintain Accountability of Personnel (Status Report)	STP 21-24-SMCT
850-001-2000(SL2)	Employ Accident Prevention Measures and Risk Mgt Process	STP 21-24-SMCT
850-001-3001(SL3)	Control Mission Safety Hazard	STP 21-24-SMCT
850-001-4001(SL4)	Integrate Risk Mgt Into Platoon	STP 21-24-SMCT

## SUPPORTING COLLECTIVE TASKS: NONE

## **OPFOR TASKS AND STANDARDS**

**TASK:** Disrupt Enemy Movement and Operations Using Tactical Nuclear Weapons (34-OPFOR-1002)

**CONDITION:** Orders have been received to use tactical nuclear weapons in the enemy's rear. Key locations have been identified.

**STANDARD:** Tactical nuclear missiles were delivered on target. Movement of equipment and supplies was disrupted or delayed to forward areas. Enemy equipment and supplies were destroyed. A high rate of nuclear casualties was inflicted among enemy troops.

TASK: Conduct Air Attacks (34-OPFOR-1006)

**CONDITION:** OPFOR elements in the rear area have forwarded the coordinates of enemy facilities/elements. OPFOR aircraft have been dispatched to attack enemy installations or convoys.

**STANDARD:** Support sites, command and control facilities, and/or convoys were located. Attack runs on designated targets were conducted. Enemy equipment, supplies, and vehicles were destroyed and enemy personnel were killed.

TASK: Conduct Sniper Operations (34-OPFOR-1005)

**CONDITION:** OPFOR element has received a sniper mission from headquarters. Snipers are assigned missions in the enemy rear area along major supply routes and near support sites.

**STANDARD:** Infiltrated enemy area of operations and set up a well concealed location. Vehicle drivers or personnel on foot were engaged with short bursts of semiautomatic fire. Selected targets were killed or wounded. Prevented position from being discovered and evacuated the area without being detected. Results of the operation were reported to OPFOR headquarters.

## ELEMENTS: COMPANY HEADQUARTERS THREE C&J PLT HQ EW PLT HQ AIR RECON PLATOON HQ EW PLATOON HQ COMPANY

**TASK:** Respond to the Initial Effects of a Nuclear Attack (03-3-C223.34-0001)<br/>(FM 3-4)(FM 3-100)(FM 3-4)(FM 3-100)

ITERATION:	1M	2M	ЗM	4M	5M	(Circle)
COMMANDER/LEADER ASSESSM	IENT:		Т	Р	U	(Circle)

**CONDITIONS:** Platoon members observe a brilliant flash of light and/or a mushroom shaped cloud. This task is always performed in MOPP4.

**TASK STANDARDS:** The platoon took actions to minimize exposure to the initial effects of a nuclear detonation in its area and continued its mission.

TASK STEPS AND PERFORMANCE MEASURES	GO	NO-GO
<ol> <li>Take immediate protective actions to a nuclear attack without warning.         <ul> <li>a. Close eyes and drop to the ground in a prone position, with head toward blast if possible (if in the hatch of an armored vehicle, immediately drop down inside the vehicle).</li> <li>b. Keep head down and helmet on.</li> <li>c. Remain down until all debris stops falling.</li> <li>d. Identify the best shelter and move to it (if possible).</li> </ul> </li> </ol>		
<ul> <li>2. Take protective measures from the blast and radiation.</li> <li>a. Assume MOPP-4 immediately while under shelter.</li> <li>b. Keep clothing loosely fitted while keeping headgear on at all times.</li> <li>c. Protect eyes and minimize exposed skin areas.</li> </ul>		
<ul> <li>* 3. Reorganize the platoon.</li> <li>a. Reestablish chain of command.</li> <li>b. Reestablish communications.</li> <li>c. Send NBC-1 (Nuclear) report.</li> <li>d. Treat casualties.</li> <li>e. Evacuate casualties.</li> <li>f. Report casualties.</li> <li>g. Evaluate facilities for protection.</li> <li>h. Implement continuous monitoring.</li> <li>i. Submit damage assessment to higher headquarters.</li> <li>j. Initiate area damage control plan as required.</li> <li>k. Extinguish all fires before they spread out of control.</li> </ul>		
<ul> <li>* 4. Ensure weapon systems are operational.</li> <li>a. Field-strip.</li> <li>b. Clean.</li> <li>c. Inspect for serviceability.</li> </ul>		
<ol> <li>Right overturned vehicles.</li> <li>a. Check loss of coolant, fuel, and battery fluids.</li> </ol>		

TASK STEPS AND PERFORMANCE MEASURES	GO	NO-GO
<ul> <li>Perform operator maintenance to restore moderately damaged vehicles to combat use.</li> </ul>		
<ul> <li>6. Improve cover (if applicable).</li> <li>a. Choose dense covering material.</li> <li>b. Cover in depth.</li> <li>c. Provide strong support.</li> <li>d. Cover as much of unneeded openings as practical.</li> </ul>		

TASK PERFORMANCE / EVALUATION SUMMARY BLOCK							
ITERATION	1 <b>M</b>	2M	3M	4M	5M		TOTAL
TOTAL TASK STEPS EVALUATED							
TOTAL TASK STEPS "GO"							
TRAINING STATUS "GO"/"NO-GO"							

# SUPPORTING INDIVIDUAL TASKS

Task Number	Task Title	References
031-503-1013(SL1)	DECONTAMINATE YOURSELF AND INDIVIDUAL EQUIPMENT USING	STP 21-1-SMCT
031-503-1015(SL1)	CHEMICAL DECONTAMINATING KITS PROTECT YOURSELF FROM NBC INJURY/CONTAMINATION WITH THE	STP 21-1-SMCT
031-503-1018(SL1)	APPROPRIATE MISSION-ORIENTED PROTECTIVE POSTURE (MOPP) GEAR REACT TO NUCLEAR HAZARD OR ATTACK	STP 21-1-SMCT
031-503-1023(SL2)	PROTECT YOURSELF FROM NBC INJURY/CONTAMINATION WHEN	STP 21-24-SMCT
031-503-2023(SL2)	CHANGING MISSION-ORIENTED PROTECTIVE POSTURE (MOPP) GEAR MEASURE RADIATION DOSE RATE AND	STP 21-24-SMCT
031-505-2025(SL2)	TOTAL DOSE	31F 21-24-3101C1
031-503-3005(SL2)	SUBMIT NBC 1 REPORT	STP 21-24-SMCT
031-503-3006	SUPERVISE RADIATION MONITORING	STP 21-24-SMCT
031-503-3008(SL2)	IMPLEMENT MISSION-ORIENTED PROTECTIVE POSTURE	STP 21-24-SMCT
031-503-3010(SL2)	SUPERVISE EMPLOYMENT OF NUCLEAR, BIOLOGICAL, OR CHEMICAL MARKERS	STP 21-24-SMCT
031-503-4002(SL2)	SUPERVISE UNIT PREPARATION FOR NBC ATTACK	STP 21-24-SMCT
031-503-4003	CONTROL UNIT RADIATION EXPOSURE	STP 21-24-SMCT
081-831-0101(SL2)	REQUEST MEDICAL EVACUATION	STP 21-24-SMCT
081-831-1000(SL1)	EVALUATE A CASUALTY	STP 21-1-SMCT
081-831-1005(SL1)	PERFORM FIRST AID TO PREVENT OR CONTROL SHOCK	STP 21-1-SMCT
081-831-1007(SL1)	PERFORM FIRST AID FOR BURNS	STP 21-1-SMCT
081-831-1016	PUT ON A FIELD OR PRESSURE DRESSING	STP 21-1-SMCT
081-831-1017	PUT ON A TOURNIQUET	STP 21-1-SMCT

# SUPPORTING INDIVIDUAL TASKS

Task Number	Task Title	References
081-831-1025(SL1)	PERFORM FIRST AID FOR AN OPEN ABDOMINAL WOUND	STP 21-1-SMCT
081-831-1033(SL1)	PERFORM FIRST AID FOR AN OPEN HEAD WOUND	STP 21-1-SMCT
081-831-1034(SL1)	PERFORM FIRST AID FOR A SUSPECTED FRACTURE	STP 21-1-SMCT
081-831-1042(SL1)	PERFORM MOUTH-TO-MOUTH RESUSCITATION	STP 21-1-SMCT
081-831-1046(SL1)	TRANSPORT A CASUALTY	STP 21-1-SMCT
081-831-1054(SL2)	EVACUATE CASUALTIES	STP 21-24-SMCT
091-CLT-3009(SL4)	Supervise Maintenance Operations	STP 21-24-SMCT
091-CLT-4029(SL2)	Supervise Preventive Maintenance Checks and Services (PMCS)	STP 21-24-SMCT
101-92Y-0006(SL2)	Inspect equipment for accountability, cleanliness, and serviceability	STP 21-24-SMCT
805C-PAD-2060(SL2	Report Casualties	STP 21-24-SMCT
805C-PAD-2461(SL2	Maintain Accountability of Personnel (Status Report)	STP 21-24-SMCT
850-001-2000(SL2)	Employ Accident Prevention Measures and Risk Mgt Process	STP 21-24-SMCT
850-001-3001(SL3)	Control Mission Safety Hazard	STP 21-24-SMCT
850-001-4001(SL4)	Integrate Risk Mgt Into Platoon	STP 21-24-SMCT

# SUPPORTING COLLECTIVE TASKS: NONE

## **OPFOR TASKS AND STANDARDS**

**TASK:** Disrupt Enemy Movement and Operations Using Tactical Nuclear Weapons (34-OPFOR-1002)

**CONDITION:** Orders have been received to use tactical nuclear weapons in the enemy's rear. Key locations have been identified.

**STANDARD:** Tactical nuclear missiles were delivered on target. Movement of equipment and supplies was disrupted or delayed to forward areas. Enemy equipment and supplies were destroyed. A high rate of nuclear casualties was inflicted among enemy troops.

TASK: Conduct Air Attacks (34-OPFOR-1006)

**CONDITION:** OPFOR elements in the rear area have forwarded the coordinates of enemy facilities/elements. OPFOR aircraft have been dispatched to attack enemy installations or convoys.

**STANDARD:** Support sites, command and control facilities, and/or convoys were located. Attack runs on designated targets were conducted. Enemy equipment, supplies, and vehicles were destroyed and enemy personnel were killed.

**TASK:** Conduct Sniper Operations (34-OPFOR-1005)

**CONDITION:** OPFOR element has received a sniper mission from headquarters. Snipers are assigned missions in the enemy rear area along major supply routes and near support sites.

**STANDARD:** Infiltrated enemy area of operations and set up a well concealed location. Vehicle drivers or personnel on foot were engaged with short bursts of semiautomatic fire. Selected targets were killed or wounded. Prevented position from being discovered and evacuated the area without being detected. Results of the operation were reported to OPFOR headquarters.

**ELEMENTS: COMPANY HEADQUARTERS** THREE C&J PLT HQ EW PLT HQ AIR RECON PLATOON HQ **EW PLATOON HQ** COMPANY TASK: Conduct Operational Decontamination (03-3-C224.34-0001) (FM 3-5) (FM 3-100) (STP 21-1-SMCT) (STP 3-54B2-4-SM-TG-PROP) (STP 3-54B2-SM) **ITERATION:** 1M 2M 3M 4M 5M

COMMANDER/LEADER ASSESSMENT:	Т	Р	U	(Circle)

(Circle)

**CONDITIONS:** The platoon is conducting combat operations within a chemically contaminated area. Time and the tactical situation will permit the unit to conduct MOPP gear exchange. The supply sergeant has delivered replacement overgarments and decontaminates within the vicinity of the platoon's location. Site security has been established. This task is always performed in MOPP4.

**TASK STANDARDS:** All personnel decontaminated their individual gear, conducted the MOPP gear exchange (using the buddy system) without sustaining additional casualties from nuclear, biological, and chemical (NBC) contamination, and continued the mission.

TASK STEPS AND PERFORMANCE MEASURES	GO	NO-GO
<ul> <li>* 1. Move unit to clear area (rendezvous point) selected by higher headquarters.</li> <li>a. Select site for MOPP gear exchange.</li> <li>b. Select site large enough to accommodate elements involved in the MOPP gear exchange (one to three meter spacing is sufficient for each buddy team).</li> <li>c. Select site with overhead concealment.</li> </ul>		
<ul> <li>2. Decontaminate individual fighting gear.</li> <li>a. Prepare equipment decontaminant with a mixture of two parts sub tropical bleach and three parts earth (for dry mix).</li> <li>b. Place decontaminated individual fighting equipment on an uncontaminated surface (plastics, poncho, or other similar material).</li> </ul>		
* 3. Prepare to implement MOPP gear exchange.		
<ul> <li>* 4. Implement the procedures for MOPP gear exchange.</li> <li>a. Direct soldiers to pick up new MOPP gear.</li> <li>b. Direct soldiers to pair up as buddy teams (buddy #1 and buddy #2) in a circle.</li> <li>c. Direct MOPP gear exchange from the center of the circle.</li> </ul>		
<ul> <li>* 5. Direct procedures for hood removal.</li> <li>a. Direct buddy #1 to prepare/undo #2 hoods for decontamination and hood roll.</li> <li>b. Direct buddy #1 to decontaminate the hood and exposed parts of buddy #2 mask including canister and hose on M24/25 series, using decon wipe two first, decon wipe one last.</li> <li>c. Direct buddy #1 to start with buddy #2 mask eyeless outserts, using decon wipe two first. Then start at the top of the hood and work toward bottom of the hood repeating the same procedure with decon wipe one.</li> </ul>		

TASK STEPS AND PERFORMANCE MEASURES	GO	NO-GO
d. Direct buddy #1 to roll buddy #2 hood.		
<ul> <li>* 6. Direct procedures for overgarment removal.</li> <li>a. Direct buddy #1 to unbutton the snaps on the back and front of buddy #2's jacket to include the cord and zipper.</li> <li>b. Direct buddy #1 to pull buddy #2's jacket off one arm at a time, turning the jacket inside out. Have buddy #2 to make a fist as each sleeve is removed to prevent the gloves from coming off.</li> <li>c. Direct buddy #1 to place buddy #2's jacket on the ground nearby with the black side (uncontaminated side) up. Buddy #2 will use it to stand on later while redressing.</li> <li>d. Direct buddy #1 to remove buddy #2's trousers by opening the trouser cuffs, the waist snap, zipper, and if necessary, the waist tabs of buddy #2's trousers.</li> <li>e. Direct buddy #1 to grab buddy #2's trousers.</li> <li>f. Direct buddy #1 to discard buddy #2's trousers.</li> </ul>		
<ul> <li>* 7. Direct procedures for removal of the over boots and gloves. <ul> <li>a. Direct buddy #2 to stand next to his jacket.</li> <li>b. Direct buddy #1 to untie or cut the strings of buddy #2's over boots.</li> <li>c. Direct buddy #1 to remove the over boots from buddy #2's feet one at a time. As buddy #1 removes a boot, have buddy #2 step onto his own jacket.</li> <li>d. Direct buddy #2 to remove his gloves. [Buddy #1 will assist buddy #2, if necessary to prevent buddy #2 from touching the outside of the gloves].</li> </ul> NOTE: Do not reverse roles at this time.</li></ul>		
<ul> <li>* 8. Direct procedures for new overgarment replacement.</li> <li>a. Direct buddy #1 to open new package of overgarment without touching the inside of package or the new overgarment.</li> <li>b. Direct buddy #1 to hold the new package of overgarment firmly while buddy #2 removes the new overgarment from the package without touching the outside of the package.</li> <li>c. Direct buddy #2 to put on his trousers and jacket and fastens the overgarment, leaving the trouser legs open.</li> </ul>		
<ul> <li>* 9. Direct procedures for new over boot and glove replacements.</li> <li>a. Direct buddy #1 to open a new package of over boots without touching the inside of the package or the new over boots.</li> <li>b. Direct buddy #1 to hold the new package of over boots firmly while buddy #2 removes the new over boots from the package without touching the inside of the package.</li> <li>c. Direct buddy #2 to put on his over boots and fastens the trouser leg.</li> <li>d. Direct buddy #1 to hold the new package of gloves without touching the inside of the package or the new gloves.</li> <li>e. Direct Buddy #1 to hold the new package of gloves firmly while buddy #2 removes a new pair of gloves from the package without touching the outside of the package.</li> <li>f. Direct buddy #2 to put on his new gloves.</li> <li>NOTE: Do not reverse roles at this time. Buddy #1 completes this step before securing buddy #2's hood.</li> </ul>		
*10. Direct procedures for new hood replacement.		

TASK STEPS AND PERFORMANCE MEASURES	GO	NO-GO
<ul> <li>a. Direct buddy #1 to secure buddy #2's hood by unrolling the hood and attaching the straps and tightening the neck cord.</li> <li>b. Direct buddy #1 to check buddy #2's hood and overgarment to ensure all zippers, ties, and snaps are closed.</li> <li>NOTE: At this point, buddy #1 and buddy #2 will reverse roles and repeat steps five through ten.</li> </ul>		
<ul><li>11. Clear the decontamination site.</li><li>a. Clean up site.</li><li>b. Mark the site.</li></ul>		
<ul> <li>12. Report to higher headquarters.</li> <li>a. Request permission to perform unmasking procedures if, through testing, no hazard is detected.</li> <li>b. Secure individual equipment.</li> <li>c. Determine the adequacy of decontamination and adjusts MOPP level as required (after obtaining approval from higher headquarters).</li> <li>d. Report completion of MOPP gear exchange to higher headquarters.</li> <li>e. Move to an assembly area.</li> </ul>		
13. Continue the mission.		

TASK PERFORMANCE / EVALUATION SUMMARY BLOCK							
ITERATION	1 <b>M</b>	2M	3M	4M	5M		TOTAL
TOTAL TASK STEPS EVALUATED							
TOTAL TASK STEPS "GO"							
TRAINING STATUS "GO"/"NO-GO"							

# SUPPORTING INDIVIDUAL TASKS

Task Number	Task Title	References
031-503-1013(SL1)	DECONTAMINATE YOURSELF AND	STP 21-1-SMCT
	INDIVIDUAL EQUIPMENT USING	
	CHEMICAL DECONTAMINATING KITS	
031-503-1015(SL1)	PROTECT YOURSELF FROM NBC	STP 21-1-SMCT
	INJURY/CONTAMINATION WITH THE	
	APPROPRIATE MISSION-ORIENTED	
	PROTECTIVE POSTURE (MOPP) GEAR	
031-503-1023(SL2)	PROTECT YOURSELF FROM NBC	STP 21-24-SMCT
	INJURY/CONTAMINATION WHEN	
	CHANGING MISSION-ORIENTED	
	PROTECTIVE POSTURE (MOPP) GEAR	
031-503-1024	REPLACE CANISTER ON YOUR M40-	STP 21-1-SMCT
	SERIES PROTECTIVE MASK	
031-503-1034	DECONTAMINATE YOUR INDIVIDUAL	STP 21-1-SMCT
	EQUIPMENT USING THE M295 INDIVIDUAL	
	EQUIPMENT DECONTAMINATION KIT	
	(IEDK)	

## SUPPORTING INDIVIDUAL TASKS

Task Number	Task Title	References
031-503-1035(SL1)	PROTECT YOURSELF FROM CHEMICAL/BIOLOGICAL CONTAMINATION USING YOUR ASSIGNED PROTECTIVE	STP 21-1-SMCT
	MASK	
031-503-1036(SL1)	MAINTAIN YOUR ASSIGNED PROTECTIVE MASK	STP 21-1-SMCT
031-503-1037(SL1)	DETECT CHEMICAL AGENTS USING M8 OR M9 DETECTOR PAPER	STP 21-1-SMCT
031-503-2001(SL2)	IDENTIFY CHEMICAL AGENTS USING M256-SERIES CHEMICAL AGENT DETECTOR KIT	STP 21-24-SMCT
031-503-3002(SL2)	CONDUCT UNMASKING PROCEDURES	STP 21-24-SMCT
031-503-3006	SUPERVISE RADIATION MONITORING	STP 21-24-SMCT
031-503-3008(SL2)	IMPLEMENT MISSION-ORIENTED PROTECTIVE POSTURE	STP 21-24-SMCT
031-503-3010(SL2)	SUPERVISE EMPLOYMENT OF NUCLEAR, BIOLOGICAL, OR CHEMICAL MARKERS	STP 21-24-SMCT
031-506-1053(SL2)	REPORT NBC INFORMATION USING NBC 4 REPORT	STP 21-24-SMCT
031-507-3003	SUPERVISE HASTY DECONTAMINATION	STP 21-24-SMCT
071-329-1000	IDENTIFY TOPOGRAPHIC SYMBOLS ON A MILITARY MAP	STP 21-1-SMCT
071-329-1001	IDENTIFY TERRAIN FEATURES ON A MAP	STP 21-1-SMCT
071-329-1004	DETERMINE THE ELEVATION OF A POINT ON THE GROUND USING A MAP	STP 21-24-SMCT
071-329-1008	MEASURE DISTANCE ON A MAP	STP 21-1-SMCT
081-831-1044(SL1)	PERFORM FIRST AID FOR NERVE AGENT INJURY	STP 21-1-SMCT
091-CLT-3009(SL4)	Supervise Maintenance Operations	STP 21-24-SMCT
091-CLT-4029(SL2)	Supervise Preventive Maintenance Checks and Services (PMCS)	STP 21-24-SMCT
101-92Y-0006(SL2)	Inspect equipment for accountability, cleanliness, and serviceability	STP 21-24-SMCT
113-571-1022	PERFORM VOICE COMMUNICATIONS	STP 21-1-SMCT
113-573-8006	USE AN AUTOMATED SIGNAL OPERATION INSTRUCTION (SOI)	STP 21-24-SMCT
113-600-2001(SL1)	Communicate Via a Tactical Telephone	STP 21-1-SMCT
113-637-2001(SL1)	Communicate via a Tactical Radio	STP 21-1-SMCT
850-001-2000(SL2)	Employ Accident Prevention Measures and Risk Mgt Process	STP 21-24-SMCT
850-001-3001(SL3)	Control Mission Safety Hazard	STP 21-24-SMCT
850-001-4001(SL4)	Integrate Risk Mgt Into Platoon	STP 21-24-SMCT

# SUPPORTING COLLECTIVE TASKS: NONE

# OPFOR TASKS AND STANDARDS

TASK: Disrupt Enemy Movement and Operations Using Tactical Nuclear Weapons (34-OPFOR-1002)

**CONDITION:** Orders have been received to use tactical nuclear weapons in the enemy's rear. Key locations have been identified.

**STANDARD:** Tactical nuclear missiles were delivered on target. Movement of equipment and supplies was disrupted or delayed to forward areas. Enemy equipment and supplies were destroyed. A high rate of nuclear casualties was inflicted among enemy troops.

TASK: Counter Passage of Lines (34-OPFOR-1016)

**CONDITION:** Friendly units are in defense positions but are expected to attempt a passage of lines. Friendly forces have close air support and NBC capabilities. The OPFOR element receives orders to disrupt the friendly passage of lines.

**STANDARD:** The friendly force passage of lines was delayed by the OPFOR element for a minimum of two hours.

TASK: Conduct Hasty Ambush (34-OPFOR-1003)

**CONDITION:** OPFOR element is moving in a concealed area when an enemy element is reported moving along an adjacent route.

**STANDARD:** The ambush site was prepared before the arrival of enemy element. The enemy force was surprised and casualties were inflicted within the designated kill zone. Delayed enemy march element from reaching its specified destination. Withdrew, on order, within two minutes of ambush initiation. Reported results of mission to headquarters.

TASK: Conduct Air Attacks (34-OPFOR-1006)

**CONDITION:** OPFOR elements in the rear area have forwarded the coordinates of enemy facilities/elements. OPFOR aircraft have been dispatched to attack enemy installations or convoys.

**STANDARD:** Support sites, command and control facilities, and/or convoys were located. Attack runs on designated targets were conducted. Enemy equipment, supplies, and vehicles were destroyed and enemy personnel were killed.

TASK: Maintain Contact (34-OPFOR-1011)

**CONDITION:** OPFOR element is tactically engaged with enemy base defense forces. Enemy forces are withdrawing under pressure.

**STANDARD:** The enemy forces were engaged decisively. As the enemy withdrew, the unit or force advanced maintaining contact.

TASK: Conduct Sniper Operations (34-OPFOR-1005)

**CONDITION:** OPFOR element has received a sniper mission from headquarters. Snipers are assigned missions in the enemy rear area along major supply routes and near support sites.

**STANDARD:** Infiltrated enemy area of operations and set up a well concealed location. Vehicle drivers or personnel on foot were engaged with short bursts of semiautomatic fire. Selected targets were killed or wounded. Prevented position from being discovered and evacuated the area without being detected. Results of the operation were reported to OPFOR headquarters.

TASK: Attack (34-OPFOR-1010)

**CONDITION:** Enemy rear area support base has been located. PIR's and other intelligence requirements have been obtained by OPFOR patrols. Element has automatic and anti-armor weapons, and light mortars. Element is approximately the size of two platoons.

**STANDARD:** An attack plan was developed. An attack was initiated using a scheme of maneuver that exploited enemy flanks, gaps, and weaknesses. Covered and concealed routes were used to approach enemy areas. Employed indirect fire to support attack. Penetrated enemy defenses. Destroyed equipment and supplies, inflicted casualties, isolated the support base, and blocked reinforcements. The enemy unit was forced to displace.

ELEMENTS: COMPANY HEADQUARTERS THREE C&J PLT HQ EW PLT HQ AIR RECON PLATOON HQ EW PLATOON HQ COMPANY TASK: Conduct Chemical Reconnaissance (03-3-C225.34-0001)

( <u>FM 3-19</u> ) (ARM PH-32) (FM 3-3) (FM 3-5)		(FM 3-100)						
	ITERATION:		1M	2M	ЗM	4M	5M	(Circle)
	COMMANDER/I	_EADER ASSESSN	IENT:		Т	Р	U	(Circle)

**CONDITIONS:** The platoon is conducting operations in an area where chemical warfare has been initiated and needs to determine the presence of chemical hazards in the area of operational concern. The commander receives a mission that identifies priority areas. This task is always performed in MOPP4.

**TASK STANDARDS:** The platoon identified, marked, and ensured the battalion command post knew the location of all chemical agents in the assigned reconnaissance area. The location of contamination was marked and recorded within 100 meters accuracy of actual location.

<ul> <li>* 1. Issue guidance to subordinate leaders.</li> <li>* 2. Begin preparations for the chemical reconnaissance. <ul> <li>a. Perform map reconnaissance of the route and specific area for reconnaissance.</li> <li>b. Determine reconnaissance technique to use.</li> <li>c. Plan for decontamination following the reconnaissance operation (if decontamination is necessary).</li> </ul> </li> <li>* NOTE: Ensure decontaminants and additional MOPP gear are available for decontamination following the reconnaissance operation. <ul> <li>d. Coordinate for fire support (indirect or attack helicopter if available).</li> <li>e. Brief personnel on proper reporting and recording procedures.</li> <li>f. Issue operations order or fragmentary order to subordinate leaders.</li> </ul> </li> <li>3. Prepare for chemical reconnaissance mission. <ul> <li>a. Prepare vehicle and equipment for chemical reconnaissance.</li> <li>b. Perform precombat checks on vehicles and equipment.</li> <li>c. Load chemical agent detection equipment.</li> </ul> </li> </ul>	GO	NO-GO
<ul> <li>a. Perform map reconnaissance of the route and specific area for reconnaissance.</li> <li>b. Determine reconnaissance technique to use.</li> <li>c. Plan for decontamination following the reconnaissance operation (if decontamination is necessary).</li> <li>* NOTE: Ensure decontaminants and additional MOPP gear are available for decontamination following the reconnaissance operation.</li> <li>d. Coordinate for fire support (indirect or attack helicopter if available).</li> <li>e. Brief personnel on proper reporting and recording procedures.</li> <li>f. Issue operations order or fragmentary order to subordinate leaders.</li> <li>3. Prepare for chemical reconnaissance mission.</li> <li>a. Prepare vehicle and equipment for chemical reconnaissance.</li> <li>b. Perform precombat checks on vehicles and equipment.</li> </ul>		
<ul> <li>3. Prepare for chemical reconnaissance mission.</li> <li>a. Prepare vehicle and equipment for chemical reconnaissance.</li> <li>b. Perform precombat checks on vehicles and equipment.</li> </ul>		
<ul> <li>NOTE: Chemical detection equipment should include: M8A1 automatic chemical agent alarm; M256A1 detector kit; M8 and M9 detector paper; M272 water test kit.</li> <li>d. Remove all external gear and equipment not needed or required for the mission.</li> <li>e. Attach M9 paper to troops and vehicles.</li> <li>f. Cover exposed equipment with plastic or canvas.</li> <li>g. Cover internal area of vehicle for team members who dismount vehicle.</li> <li>* NOTE: In order to limit performance degradation, the unit leader should conduct MOPP analysis to determine the MOPP level appropriate for movement to the reconnaissance start point and to determine when the unit assumes MOPP-4.</li> </ul>		

TASK STEPS AND PERFORMANCE MEASURES	GO	NO-GO
<ul> <li>a. Use proper movement techniques in accordance with mission, equipment, terrain, troops-time and civilian considerations.</li> <li>b. Use chemical agent detection equipment and paper to locate contamination around and within the designated area.</li> <li>c. Maintain 25 to 100 meter intervals spread across the axis of advance, depending on terrain.</li> <li>d. Stop vehicles at selected intervals or in areas with visual indications of a chemical attack to check for contamination.</li> <li>e. Check the area for the following visual indications of chemical contamination: <ul> <li>(1) Dead/discolored vegetation</li> <li>(2) Discolored soil</li> <li>(3) Unusual liquid droplets</li> <li>(4) Oily film on water</li> <li>(5) Craters caused by bursting munitions</li> <li>(6) Absence of insect life</li> <li>(7) Dead animals/birds</li> </ul> </li> <li>f. Submit NBC-4 chemical report of findings to higher headquarters.</li> <li>g. Mark contaminated area in accordance with OPORD or standing operating procedures instructions.</li> </ul>		
<ul> <li>* 5. Coordinate the reconnaissance recovery operations.</li> <li>a. Check personnel and vehicles for contamination.</li> <li>b. Segregate contaminated personnel and equipment.</li> <li>c. Move to preselected decontamination site if necessary.</li> <li>d. Coordinate for hasty decontamination if necessary.</li> <li>e. Coordinate for deliberate decontamination to include reconstitution if applicable.</li> </ul>		
<ol> <li>Conducts reconnaissance recovery operations.</li> <li>e. Conduct operational decontamination (if necessary).</li> </ol>		
7. Move to a designated location or return to higher headquarters for debriefing.		

TASK PERFORMANCE / EVALUATION SUMMARY BLOCK							
ITERATION	1M	2M	3M	4M	5M		TOTAL
TOTAL TASK STEPS EVALUATED							
TOTAL TASK STEPS "GO"							
TRAINING STATUS "GO"/"NO-GO"							

# SUPPORTING INDIVIDUAL TASKS

Task Title	References
DECONTAMINATE YOURSELF AND	STP 21-1-SMCT
INDIVIDUAL EQUIPMENT USING	
CHEMICAL DECONTAMINATING KITS	
PROTECT YOURSELF FROM NBC	STP 21-1-SMCT
INJURY/CONTAMINATION WITH THE	
APPROPRIATE MISSION-ORIENTED	
PROTECTIVE POSTURE (MOPP) GEAR	
	DECONTAMINATE YOURSELF AND INDIVIDUAL EQUIPMENT USING CHEMICAL DECONTAMINATING KITS PROTECT YOURSELF FROM NBC INJURY/CONTAMINATION WITH THE APPROPRIATE MISSION-ORIENTED

## SUPPORTING INDIVIDUAL TASKS

Task Number	Task Title	References
031-503-1019(SL1)	REACT TO CHEMICAL OR BIOLOGICAL HAZARD OR ATTACK	STP 21-1-SMCT
031-503-1023(SL2)	PROTECT YOURSELF FROM NBC INJURY/CONTAMINATION WHEN CHANGING MISSION-ORIENTED PROTECTIVE POSTURE (MOPP) GEAR	STP 21-24-SMCT
031-503-1035(SL1)	PROTECT YOURSELF FROM CHEMICAL/BIOLOGICAL CONTAMINATION USING YOUR ASSIGNED PROTECTIVE MASK	STP 21-1-SMCT
031-503-1036(SL1)	MAINTAIN YOUR ASSIGNED PROTECTIVE MASK	STP 21-1-SMCT
031-503-1037(SL1)	DETECT CHEMICAL AGENTS USING M8 OR M9 DETECTOR PAPER	STP 21-1-SMCT
031-503-2001(SL2)	IDENTIFY CHEMICAL AGENTS USING M256-SERIES CHEMICAL AGENT DETECTOR KIT	STP 21-24-SMCT
031-503-3002(SL2)	CONDUCT UNMASKING PROCEDURES	STP 21-24-SMCT
031-503-3004(SL2)	SUPERVISE THE CROSSING OF A CONTAMINATED AREA	STP 21-24-SMCT
031-503-3008(SL2)	IMPLEMENT MISSION-ORIENTED PROTECTIVE POSTURE	STP 21-24-SMCT
031-503-3010(SL2)	SUPERVISE EMPLOYMENT OF NUCLEAR, BIOLOGICAL, OR CHEMICAL MARKERS	STP 21-24-SMCT
031-506-1053(SL2)	REPORT NBC INFORMATION USING NBC 4 REPORT	STP 21-24-SMCT
071-326-0503(SL1)	Move Over, Through, or Around Obstacles (Except Minefields)	STP 21-1-SMCT
850-001-2000(SL2)	Employ Accident Prevention Measures and Risk Mgt Process	STP 21-24-SMCT
850-001-3001(SL3)	Control Mission Safety Hazard	STP 21-24-SMCT
850-001-4001 (SL4)	Integrate Risk Mgt Into Platoon	STP 21-24-SMCT

# SUPPORTING COLLECTIVE TASKS: NONE

## **OPFOR TASKS AND STANDARDS**

**TASK:** Conduct Electronic Warfare (34-OPFOR-1012)

**CONDITION:** OPFOR employs collection and direction finding assets (ground and air), to monitor and locate enemy forces.

**STANDARD:** The positions of enemy command, intelligence, and logistics units were located. The locations of the positions were forwarded to OPFOR headquarters. Jamming signals were used against enemy radio receivers. Enemy radio nets were monitored and all information of intelligence value was reported to OPFOR HQ.

**TASK:** Conduct Aerial Reconnaissance (34-OPFOR-1007)

**CONDITION:** OPFOR HQ requires intelligence on the location and identification of enemy elements. Aircraft is dispatched to take photographs and conduct a visual inspection of enemy area.

**STANDARD:** Located and photographed enemy positions in assigned sectors, to include: support and storage bases and command and control facilities. Visual checks were conducted when possible. The enemy was not engaged. Priority Intelligence Requests and other Information Requirements were reported to OPFOR HQ.

TASK: Conduct Hasty Ambush (34-OPFOR-1003)

**CONDITION:** OPFOR element is moving in a concealed area when an enemy element is reported moving along an adjacent route.

**STANDARD:** The ambush site was prepared before the arrival of enemy element. The enemy force was surprised and casualties were inflicted within the designated kill zone. Delayed enemy march element from reaching its specified destination. Withdrew, on order, within two minutes of ambush initiation. Reported results of mission to headquarters.

TASK: Conduct Deliberate Ambush (34-OPFOR-1004)

**CONDITION:** OPFOR element is operating along an enemy major supply route. Intelligence has reported an enemy convoy approaching the element. Headquarters has ordered complete destruction of the march element. The march element is approximately fifteen minutes from the ambush point. OPFOR element possesses automatic weapons, anti-armor weapons, and command detonated mines.

**STANDARD:** Prepared ambush site before arrival of enemy convoy. Surprised enemy forces. Forced enemy march element to halt in kill zone. Killed, wounded, or captured enemy personnel and destroyed all vehicles and equipment. Consolidated and withdrew from the area on order. Results of the mission were reported to headquarters.

TASK: Conduct Air Attacks (34-OPFOR-1006)

**CONDITION:** OPFOR elements in the rear area have forwarded the coordinates of enemy facilities/elements. OPFOR aircraft have been dispatched to attack enemy installations or convoys.

**STANDARD:** Support sites, command and control facilities, and/or convoys were located. Attack runs on designated targets were conducted. Enemy equipment, supplies, and vehicles were destroyed and enemy personnel were killed.

**TASK:** Conduct Sniper Operations (34-OPFOR-1005)

**CONDITION:** OPFOR element has received a sniper mission from headquarters. Snipers are assigned missions in the enemy rear area along major supply routes and near support sites.

**STANDARD:** Infiltrated enemy area of operations and set up a well concealed location. Vehicle drivers or personnel on foot were engaged with short bursts of semiautomatic fire. Selected targets were killed or wounded. Prevented position from being discovered and evacuated the area without being detected. Results of the operation were reported to OPFOR headquarters.

TASK: Conduct Raid (34-OPFOR-1009)

**CONDITION:** OPFOR element has occupied an objective rally point and has orders to conduct a raid on a rear area base.

**STANDARD:** Enemy forces were surprised. Assaulted enemy support base and accomplished assigned tasks. Specified equipment and supplies were destroyed. Decisive engagement was avoided. All personnel were withdrawn from the area within the prescribed time. The collected intelligence data satisfied the Priority Intelligence Requirements.

ELEMENTS: COMPANY HEADQUARTERS THREE C&J PLT HQ EW PLT HQ AIR RECON PLATOON HQ EW PLATOON HQ COMPANY

**TASK:** Cross a Chemically Contaminated Area (03-3-C226.34-0001)(FM 3-3)

ITERATION:	1M	2M	ЗM	4M	5M	(Circle)
COMMANDER/LEADER ASSESSM	ENT:		т	Р	U	(Circle)

**CONDITIONS:** Time and mission dictate a contaminated area cannot be bypassed without unacceptable delay. The platoon has sufficient time to cross and decontaminate itself. Approximate boundary of the contaminated area is known or marked. This task is always performed in MOPP4.

**TASK STANDARDS:** The platoon crossed a contaminated area without sustaining casualties from a chemical agent.

TASK STEPS AND PERFORMANCE MEASURES	GO	NO-GO
<ul> <li>* 1. Select a route.</li> <li>a. Use NBC-5 (Chemical) report and/or recon reports to select a route.</li> <li>b. Select route that minimizes exposure consistent with the mission.</li> <li>c. Obtain route clearance and approval.</li> </ul>		
<ol> <li>Prepare for crossing the area.         <ul> <li>Assume MOPP-4 for crossing the area.</li> <li>Ensure all drivers, vehicle commanders, and leaders know route of march and/or have strip maps.</li> <li>Button up vehicles (mounted movement).</li> <li>Place externally stored equipment inside or cover with available material.</li> <li>Attached M9 detector paper to personnel and vehicles to provide warning of contamination.</li> </ul> </li> </ol>		
<ul> <li>3. Cross the area.</li> <li>a. Avoid low ground, overhanging branches, and brush to the extent allowed by the tactical situation.</li> <li>b. Conduct dismounted movement, if necessary, as rapidly as possible.</li> <li>c. Cross area as quickly and carefully as possible.</li> </ul>		
<ul> <li>4. Exit the contaminated area.</li> <li>a. Check for casualties.</li> <li>b. Report casualties (if applicable).</li> <li>c. Conduct necessary decontamination.</li> <li>d. Continue the mission.</li> </ul>		

TASK PERFORMANCE / EVALUATION SUMMARY BLOCK							
ITERATION	1M	2M	3M	4M	5M		TOTAL
TOTAL TASK STEPS EVALUATED							
TOTAL TASK STEPS "GO"							
TRAINING STATUS "GO"/"NO-GO"							

# SUPPORTING INDIVIDUAL TASKS

Task Number	Task Title	References
031-503-1013(SL1)	DECONTAMINATE YOURSELF AND INDIVIDUAL EQUIPMENT USING	STP 21-1-SMCT
031-503-1015(SL1)	CHEMICAL DECONTAMINATING KITS PROTECT YOURSELF FROM NBC INJURY/CONTAMINATION WITH THE APPROPRIATE MISSION-ORIENTED PROTECTIVE POSTURE (MOPP) GEAR	STP 21-1-SMCT
031-503-1019(SL1)	REACT TO CHEMICAL OR BIOLOGICAL HAZARD OR ATTACK	STP 21-1-SMCT
031-503-1023(SL2)	PROTECT YOURSELF FROM NBC INJURY/CONTAMINATION WHEN CHANGING MISSION-ORIENTED PROTECTIVE POSTURE (MOPP) GEAR	STP 21-24-SMCT
031-503-1035(SL1)	PROTECT YOURSELF FROM CHEMICAL/BIOLOGICAL CONTAMINATION USING YOUR ASSIGNED PROTECTIVE MASK	STP 21-1-SMCT
031-503-1036(SL1)	MAINTAIN YOUR ASSIGNED PROTECTIVE MASK	STP 21-1-SMCT
031-503-1037(SL1)	DETECT CHEMICAL AGENTS USING M8 OR M9 DETECTOR PAPER	STP 21-1-SMCT
031-503-2001(SL2)	IDENTIFY CHEMICAL AGENTS USING M256-SERIES CHEMICAL AGENT DETECTOR KIT	STP 21-24-SMCT
031-503-3002(SL2)	CONDUCT UNMASKING PROCEDURES	STP 21-24-SMCT
031-503-3004	SUPERVISE THE CROSSING OF A CONTAMINATED AREA	STP 21-24-SMCT
031-503-3004(SL2)	SUPERVISE THE CROSSING OF A CONTAMINATED AREA	STP 21-24-SMCT
031-503-3008(SL2)	IMPLEMENT MISSION-ORIENTED PROTECTIVE POSTURE	STP 21-24-SMCT
031-503-3010(SL2)	SUPERVISE EMPLOYMENT OF NUCLEAR, BIOLOGICAL, OR CHEMICAL MARKERS	STP 21-24-SMCT
031-506-1053(SL2)	REPORT NBC INFORMATION USING NBC 4 REPORT	STP 21-24-SMCT
04-3303.01-0034	Navigate Using a Map and Compass	STP 21-II-MQS STP 21-I-MQS
071-326-0503(SL1)	Move Over, Through, or Around Obstacles (Except Minefields)	STP 21-1-SMCT
071-329-1006(SL1)	Navigate from One Point on the Ground to Another Point While Dismounted	STP 21-1-SMCT
071-329-1030(SL1)	Navigate from One Point on the Ground to Another Point While Mounted	STP 21-1-SMCT

## SUPPORTING INDIVIDUAL TASKS

Task Number	Task Title	References
081-831-1000(SL1)	EVALUATE A CASUALTY	STP 21-1-SMCT
081-831-1044(SL1)	PERFORM FIRST AID FOR NERVE AGENT INJURY	STP 21-1-SMCT
081-831-1054(SL2)	EVACUATE CASUALTIES	STP 21-24-SMCT
805C-PAD-2060(SL2	Report Casualties	STP 21-24-SMCT
850-001-2000(SL2)	Employ Accident Prevention Measures and Risk Mgt Process	STP 21-24-SMCT
850-001-3001(SL3)	Control Mission Safety Hazard	STP 21-24-SMCT
850-001-4001(SL4)	Integrate Risk Mgt Into Platoon	STP 21-24-SMCT

# SUPPORTING COLLECTIVE TASKS: NONE

## **OPFOR TASKS AND STANDARDS**

**TASK:** Disrupt Enemy Movement and Operations Using Persistent and Non-Persistent Chemical Weapons (34-OPFOR-1001)

**CONDITION:** Conventional artillery weapons or aircraft are available to deliver chemical weapons. Routes and key bases in the rear area have been selected.

**STANDARD:** Chemical agents were delivered into targeted areas. The movement of enemy supplies and equipment to forward areas was delayed by disrupting command and control systems. Enemy movement was successfully channeled into predesignated ambush areas. Enemy supplies and equipment were contaminated. A high rate of casualties were inflicted on enemy forces.

TASK: Conduct Aerial Reconnaissance (34-OPFOR-1007)

**CONDITION:** OPFOR HQ requires intelligence on the location and identification of enemy elements. Aircraft is dispatched to take photographs and conduct a visual inspection of enemy area.

**STANDARD:** Located and photographed enemy positions in assigned sectors, to include: support and storage bases and command and control facilities. Visual checks were conducted when possible. The enemy was not engaged. Priority Intelligence Requests and other Information Requirements were reported to OPFOR HQ.

TASK: Conduct Hasty Ambush (34-OPFOR-1003)

**CONDITION:** OPFOR element is moving in a concealed area when an enemy element is reported moving along an adjacent route.

**STANDARD:** The ambush site was prepared before the arrival of enemy element. The enemy force was surprised and casualties were inflicted within the designated kill zone. Delayed enemy march element from reaching its specified destination. Withdrew, on order, within two minutes of ambush initiation. Reported results of mission to headquarters.

**TASK:** Conduct Deliberate Ambush (34-OPFOR-1004)

**CONDITION:** OPFOR element is operating along an enemy major supply route. Intelligence has reported an enemy convoy approaching the element. Headquarters has ordered complete destruction of the march element. The march element is approximately fifteen minutes from the ambush point. OPFOR element possesses automatic weapons, anti-armor weapons, and command detonated mines.

**STANDARD:** Prepared ambush site before arrival of enemy convoy. Surprised enemy forces. Forced enemy march element to halt in kill zone. Killed, wounded, or captured enemy personnel and destroyed all vehicles and equipment. Consolidated and withdrew from the area on order. Results of the mission were reported to headquarters.

TASK: Conduct Air Attacks (34-OPFOR-1006)

**CONDITION:** OPFOR elements in the rear area have forwarded the coordinates of enemy facilities/elements. OPFOR aircraft have been dispatched to attack enemy installations or convoys.

**STANDARD:** Support sites, command and control facilities, and/or convoys were located. Attack runs on designated targets were conducted. Enemy equipment, supplies, and vehicles were destroyed and enemy personnel were killed.

TASK: Conduct Sniper Operations (34-OPFOR-1005)

**CONDITION:** OPFOR element has received a sniper mission from headquarters. Snipers are assigned missions in the enemy rear area along major supply routes and near support sites.

**STANDARD:** Infiltrated enemy area of operations and set up a well concealed location. Vehicle drivers or personnel on foot were engaged with short bursts of semiautomatic fire. Selected targets were killed or wounded. Prevented position from being discovered and evacuated the area without being detected. Results of the operation were reported to OPFOR headquarters.

#### ELEMENTS: COMPANY HEADQUARTERS THREE C&J PLT HQ EW PLT HQ AIR RECON PLATOON HQ EW PLATOON HQ

## TASK: Camouflage Vehicles and Equipment (05-2-C301.34-0001) (FM 20-3)

ITERATION:	1	2	3	4	5	М	(Circle)
COMMANDER/LEADER ASSESSM	IENT:		т	Р	U		(Circle)

**CONDITIONS:** The enemy has air and ground surveillance capability, to include infrared sensors. Camouflage resources are available. Some iterations of this task should be performed in MOPP4.

**TASK STANDARDS:** Vehicles, equipment, and individual fighting positions were camouflaged so they could not be detected. The element's location or identity could not be determined through aerial photographs or ground surveillance radar.

TASK STEPS AND PERFORMANCE MEASURES	GO	NO-GO
<ul> <li>* 1. Select concealed vehicle positions and traffic routes.</li> <li>a. Ensure vehicle operators: use concealed routes whenever possible; follow and parallel hedges, woods, fences, cultivated fields, and other natural terrain features.</li> <li>b. Ensure vehicle's track signature continues past the park location to another logical spot.</li> </ul>		
<ul> <li>2. Maneuver vehicles along concealed routes.</li> <li>a. Use existing tracks.</li> <li>b. Avoid movement near terrain features (such as hilltops and road intersections) that may be used as reference point by enemy ground and aerial fires.</li> <li>c. Obliterate vehicle tracks where they turn to conceal vehicle positions.</li> </ul>		
<ol> <li>Conceal vehicles and equipment.         <ul> <li>a. Position vehicles under natural cover or in shadows.</li> <li>b. Position vehicles so the shape blends with surroundings.</li> <li>c. Use natural materials to break up and combine with a shape or shadow.</li> <li>d. Blend natural materials with the surrounding area.</li> <li>e. Replace cut vegetation when it withers or changes color.</li> <li>f. Use nets to create shadows.</li> <li>g. Use camouflage screening systems to enhance natural materials.</li> <li>h. Keep heat source (generators, engines, and mess area) under screening systems, even when using natural concealment.</li> <li>i. Cover shiny object such as windshields, headlights, cab windows, and wet vehicle bodies.</li> <li>j. Dig in (if in desert or open terrain) when the situation permits.</li> <li>k. Conceal vehicle track signatures in snow covered terrain.</li> <li>l. Disguise vehicle track equipment to change appearance or to resemble something of lesser or greater threat to the enemy.</li> </ul> </li> </ol>		
<ul> <li>* 4. Enforce camouflage discipline.</li> <li>a. Ensure the unit's activities do not change the area's appearance or reveals the presence of military equipment.</li> </ul>		

TASK STEPS AND PERFORMANCE MEASURES	GO	NO-GO
<ul> <li>b. Enforce measures to maintain blackout conditions at night.</li> <li>c. Ensure measures are taken to eliminate/reduce noise by muffling or masking with terrain, defilading positions, or shields.</li> </ul>		
<ul> <li>d. Ensure the prompt and complete police of debris or spoil from the area.</li> <li>* 5. Know when opposing force surveillance is overhead.</li> <li>a. Receive information from higher headquarters.</li> <li>b. Disseminate information to subordinates.</li> </ul>		
c. Incorporate information into the tactical plan.		

TASK PERFORMANCE / EVALUATION SUMMARY BLOCK							
ITERATION	1	2	3	4	5	м	TOTAL
TOTAL TASK STEPS EVALUATED							
TOTAL TASK STEPS "GO"							
TRAINING STATUS "GO"/"NO-GO"							

# SUPPORTING INDIVIDUAL TASKS

Task Number	Task Title	References
052-191-1361(SL1)	CAMOUFLAGE YOURSELF AND YOUR	STP 21-1-SMCT
	INDIVIDUAL EQUIPMENT	
052-191-1362(SL1)	CAMOUFLAGE EQUIPMENT	STP 21-1-SMCT
071-331-0815(SL1)	Practice Noise, Light, and Litter Discipline	STP 21-1-SMCT
301-371-1050(SL1)	IMPLEMENT OPERATIONS SECURITY	STP 21-1-SMCT
	(OPSEC) MEASURES	
850-001-2000(SL2)	Employ Accident Prevention Measures and	STP 21-24-SMCT
	Risk Mgt Process	
850-001-3001(SL3)	Control Mission Safety Hazard	STP 21-24-SMCT
850-001-4001(SL4)	Integrate Risk Mgt Into Platoon	STP 21-24-SMCT

# SUPPORTING COLLECTIVE TASKS: NONE

## **OPFOR TASKS AND STANDARDS**

**TASK:** Conduct Aerial Reconnaissance (34-OPFOR-1007)

**CONDITION:** OPFOR HQ requires intelligence on the location and identification of enemy elements. Aircraft is dispatched to take photographs and conduct a visual inspection of enemy area.

**STANDARD:** Located and photographed enemy positions in assigned sectors, to include: support and storage bases and command and control facilities. Visual checks were conducted when possible. The enemy was not engaged. Priority Intelligence Requests and other Information Requirements were reported to OPFOR HQ.

TASK: Gather Intelligence (34-OPFOR-1008)

**CONDITION:** OPFOR elements, operating in the rear area, are planning attacks on enemy bases. Information is needed before plans are finalized.

**STANDARD:** All Priority Intelligence Requests and other intelligence requirements were identified. Passed through any outpost, defensive wire, or warning device undetected. Moved to an observation point that offered cover and concealment and was close enough to gather required information. Gathered data which answered intelligence requirements. Withdrew from area undetected. All information of value was reported to OPFOR headquarters.

TASK: Conduct Electronic Warfare (34-OPFOR-1012)

**CONDITION:** OPFOR employs collection and direction finding assets (ground and air), to monitor and locate enemy forces.

**STANDARD:** The positions of enemy command, intelligence, and logistics units were located. The locations of the positions were forwarded to OPFOR headquarters. Jamming signals were used against enemy radio receivers. Enemy radio nets were monitored and all information of intelligence value was reported to OPFOR HQ.

**TASK:** Disrupt Enemy Movement and Operations Using Tactical Nuclear Weapons (34-OPFOR-1002)

**CONDITION:** Orders have been received to use tactical nuclear weapons in the enemy's rear. Key locations have been identified.

**STANDARD:** Tactical nuclear missiles were delivered on target. Movement of equipment and supplies was disrupted or delayed to forward areas. Enemy equipment and supplies were destroyed. A high rate of nuclear casualties was inflicted among enemy troops.

**TASK:** Counter Passage of Lines (34-OPFOR-1016)

**CONDITION:** Friendly units are in defense positions but are expected to attempt a passage of lines. Friendly forces have close air support and NBC capabilities. The OPFOR element receives orders to disrupt the friendly passage of lines.

**STANDARD:** The friendly force passage of lines was delayed by the OPFOR element for a minimum of two hours.

TASK: Conduct Hasty Ambush (34-OPFOR-1003)

**CONDITION:** OPFOR element is moving in a concealed area when an enemy element is reported moving along an adjacent route.

**STANDARD:** The ambush site was prepared before the arrival of enemy element. The enemy force was surprised and casualties were inflicted within the designated kill zone. Delayed enemy march element from reaching its specified destination. Withdrew, on order, within two minutes of ambush initiation. Reported results of mission to headquarters.

**TASK:** Disrupt Enemy Movement and Operations Using Persistent and Non-Persistent Chemical Weapons (34-OPFOR-1001)

**CONDITION:** Conventional artillery weapons or aircraft are available to deliver chemical weapons. Routes and key bases in the rear area have been selected. **STANDARD:** Chemical agents were delivered into targeted areas. The movement of enemy supplies and equipment to forward areas was delayed by disrupting command and control systems. Enemy movement was successfully channeled into predesignated ambush areas. Enemy supplies and equipment were contaminated. A high rate of casualties were inflicted on enemy forces.

TASK: Maintain Contact (34-OPFOR-1011)

**CONDITION:** OPFOR element is tactically engaged with enemy base defense forces. Enemy forces are withdrawing under pressure.

**STANDARD:** The enemy forces were engaged decisively. As the enemy withdrew, the unit or force advanced maintaining contact.

TASK: Conduct Air Attacks (34-OPFOR-1006)

**CONDITION:** OPFOR elements in the rear area have forwarded the coordinates of enemy facilities/elements. OPFOR aircraft have been dispatched to attack enemy installations or convoys.

**STANDARD:** Support sites, command and control facilities, and/or convoys were located. Attack runs on designated targets were conducted. Enemy equipment, supplies, and vehicles were destroyed and enemy personnel were killed.

TASK: Conduct Sniper Operations (34-OPFOR-1005)

**CONDITION:** OPFOR element has received a sniper mission from headquarters. Snipers are assigned missions in the enemy rear area along major supply routes and near support sites.

**STANDARD:** Infiltrated enemy area of operations and set up a well concealed location. Vehicle drivers or personnel on foot were engaged with short bursts of semiautomatic fire. Selected targets were killed or wounded. Prevented position from being discovered and evacuated the area without being detected. Results of the operation were reported to OPFOR headquarters.

TASK: Attack (34-OPFOR-1010)

**CONDITION:** Enemy rear area support base has been located. PIR's and other intelligence requirements have been obtained by OPFOR patrols. Element has automatic and anti-armor weapons, and light mortars. Element is approximately the size of two platoons.

**STANDARD:** An attack plan was developed. An attack was initiated using a scheme of maneuver that exploited enemy flanks, gaps, and weaknesses. Covered and concealed routes were used to approach enemy areas. Employed indirect fire to support attack. Penetrated enemy defenses. Destroyed equipment and supplies, inflicted casualties, isolated the support base, and blocked reinforcements. The enemy unit was forced to displace.

**TASK:** Conduct Raid (34-OPFOR-1009)

**CONDITION:** OPFOR element has occupied an objective rally point and has orders to conduct a raid on a rear area base.

**STANDARD:** Enemy forces were surprised. Assaulted enemy support base and accomplished assigned tasks. Specified equipment and supplies were destroyed. Decisive engagement was avoided. All personnel were withdrawn from the area within the prescribed time. The collected intelligence data satisfied the Priority Intelligence Requirements.

#### ELEMENTS: THREE C&J PLT HQ EW PLT HQ AIR RECON PLATOON HQ EW PLATOON HQ COMPANY HEADQUARTERS COMPANY

# **TASK:** Disable Critical Equipment/Material (05-3-0210.34-0001)(GTA 5-2-XX-10)

ITERATION:	1	2	3	4	5	Μ	(Circle)
COMMANDER/LEADER ASSESSM	IENT:		Т	Р	U		(Circle)

**CONDITIONS:** An enemy assault threatens the platoon position. The platoon leader is ordered to evacuate the position and disable those items the platoon cannot haul or move. Some iterations of this task should be performed in MOPP4.

**TASK STANDARDS:** The platoon disabled all critical items that could not be hauled or moved and evacuated the position.

TASK STEPS AND PERFORMANCE MEASURES	GO	NO-GO
<ul> <li>* 1. Prioritize equipment to disable.</li> <li>a. Use information in the unit standing operating procedures for guidance on disabling equipment.</li> <li>b. Identify critical equipment as communication (radios and keying material), transportation assets (tracked/wheeled vehicles) and intelligence and electronic warfare equipment.</li> <li>c. Prioritize disabling of the equipment based on its value to the enemy.</li> </ul>		
<ul> <li>* 2. Determine the best method for disabling tracked and wheeled vehicles and direct unit members to: <ul> <li>a. Smash vital elements, such as the gearbox, starter battery, engine block, transmission, instrument panel, and any communications equipment.</li> <li>b. Drain the hydraulic system and cut hoses.</li> <li>c. Use a bayonet or other cutting tool to slash all tires.</li> <li>d. Drain the oil, and run the engine until it seizes.</li> <li>e. Use explosives to disable transportation assets (such as tracked/wheeled vehicles and trailers).</li> </ul> </li> </ul>		
<ul> <li>* 3. Determine the best available method for disabling communication and intelligence and electronic warfare equipment.</li> </ul>		
<ul> <li>4. Disable critical equipment during the evacuation IAW the platoon leader's plan.</li> <li>a. Smash vital elements using an ax, pick, sledgehammer, or any heavy implement. Smash all dials, knobs, and gauges, and demolish all antennas.</li> <li>b. Use explosives (if available) to disable communication equipment.</li> </ul>		
* 5. Submit status reports to the company IAW the unit standing operating procedures.		

TASK PERFORMANCE / EVALUATION SUMMARY BLOCK							
ITERATION	1	2	3	4	5	М	TOTAL
TOTAL TASK STEPS EVALUATED							
TOTAL TASK STEPS "GO"							
TRAINING STATUS "GO"/"NO-GO"							

## SUPPORTING INDIVIDUAL TASKS

Task Number	Task Title	References
301-371-1050(SL1)	IMPLEMENT OPERATIONS SECURITY	STP 21-1-SMCT
	(OPSEC) MEASURES	
301-371-1052(SL1)	PROTECT CLASSIFIED INFORMATION	STP 21-1-SMCT
	AND MATERIAL	
805C-PAD-3591(SL3	Protect Classified Information and Materials	STP 21-24-SMCT
850-001-2000(SL2)	Employ Accident Prevention Measures and	STP 21-24-SMCT
	Risk Mgt Process	
850-001-3001(SL3)	Control Mission Safety Hazard	STP 21-24-SMCT
850-001-4001(SL4)	Integrate Risk Mgt Into Platoon	STP 21-24-SMCT

## SUPPORTING COLLECTIVE TASKS: NONE

# **OPFOR TASKS AND STANDARDS**

TASK: Maintain Contact (34-OPFOR-1011)

**CONDITION:** OPFOR element is tactically engaged with enemy base defense forces. Enemy forces are withdrawing under pressure.

**STANDARD:** The enemy forces were engaged decisively. As the enemy withdrew, the unit or force advanced maintaining contact.

**TASK:** Disrupt Enemy Movement and Operations Using Persistent and Non-Persistent Chemical Weapons (34-OPFOR-1001)

**CONDITION:** Conventional artillery weapons or aircraft are available to deliver chemical weapons. Routes and key bases in the rear area have been selected.

**STANDARD:** Chemical agents were delivered into targeted areas. The movement of enemy supplies and equipment to forward areas was delayed by disrupting command and control systems. Enemy movement was successfully channeled into predesignated ambush areas. Enemy supplies and equipment were contaminated. A high rate of casualties were inflicted on enemy forces.

TASK: Conduct Raid (34-OPFOR-1009)

**CONDITION:** OPFOR element has occupied an objective rally point and has orders to conduct a raid on a rear area base.

**STANDARD:** Enemy forces were surprised. Assaulted enemy support base and accomplished assigned tasks. Specified equipment and supplies were destroyed. Decisive engagement was avoided. All personnel were withdrawn from the area within the prescribed time. The collected intelligence data satisfied the Priority Intelligence Requirements.

**ELEMENTS: COMPANY** THREE C&J PLT HQ EW PLT HQ AIR RECON PLATOON HQ **EW PLATOON HQ** COMPANY HEADQUARTERS **TASK:** Construct Wire Entanglements (05-3-0301.34-0001) (<u>5660-00-921-5561</u>) (FM 5-100) (FM 5-102) (FM 5-34) **ITERATION:** 1 2 3 4 5 Μ

ITERATION:	1	2	3	4	5	М	(Circle)
COMMANDER/LEADER ASSESSM	IENT:		Т	Р	U		(Circle)

**CONDITIONS:** The commander orders the construction of wire entanglements to enhance the terrain in support of the defensive scheme. The squad has wire obstacle materials available. Some iterations of this task should be performed in MOPP4.

**TASK STANDARDS:** The obstacles blocked, channelized, or delayed the enemy and forced it to change its scheme of maneuver, In Accordance With (IAW) the maneuver commander's intent. The time required to perform this task is increased when conducting it in mission oriented protective posture-4 (MOPP-4).

TASK STEPS AND PERFORMANCE MEASURES	GO	NO-GO
<ul> <li>* 1. Prepare to construct a wire entanglement. Reconnoiter the site to consider needed security, potential action on contact, and the accessibility of materials. Organize the work party.</li> </ul>		
* 2. Site the obstacle between existing or reinforcing obstacles to prevent bypass. The obstacle is covered by direct or indirect fire, out of grenade range (40 to 100 meters) from friendly positions, irregular in shape, and denies cover to breaching enemy forces.		
<ul> <li>3. Construct triple standard concertina. <ul> <li>a. Work from the enemy to friendly side.</li> <li>b. Space pickets at 3.8 meter (five pace) intervals (stagger rear row).</li> </ul> </li> <li>NOTE: one meter = 1.3 paces. <ul> <li>c. Secure the bottom concertina rolls with horizontal wire.</li> <li>d. Anchor the end pickets 1.5 meters (two paces) from end.</li> <li>e. Secure the top concertina roll with wire at 3.8 meter (five pace) intervals.</li> <li>f. Complete within the time standard of: one squad-hour per 100 meters in daylight; two squad-hours per 100 meters during darkness.</li> </ul> </li> </ul>		
<ul> <li>4. Construct a knife rest.</li> <li>a. Prepare a knife rest three to five meters in length.</li> <li>b. Secure the knife rest to the ground (three to five meters between cross members, a minimum of one meter in height, and tightly lashed together).</li> <li>c. Complete within the time standard of: one squad-hour per knife rest for daytime; two squad-hours per knife rest during darkness.</li> </ul>		
<ul><li>5. Construct a double-apron.</li><li>a. Lay the fence center line.</li><li>b. Space long pickets at 3.0 meter (four pace) intervals.</li></ul>		

TASK STEPS AND PERFORMANCE MEASURES	GO	NO-GO
<ul> <li>c. Space anchor pickets at 1.5 meters (two paces) each way from the center line and midway between long pickets.</li> <li>d. Install all wires (12) working from the enemy side to friendly side.</li> <li>e. Tie wire (as a minimum at the beginning and end of each roll).</li> <li>f. Complete within the time standard of: three squad hours per 100 meters for daytime; 4.5 squad hours per 100 meters during darkness.</li> </ul>		
<ul> <li>6. Construct a concertina roadblock. <ul> <li>a. Space pickets at 3.8 meter (five pace) intervals.</li> <li>b. Place concertina wire on pickets.</li> <li>c. Anchor horizontal wires to anchor stakes 1.5 meters (two paces) from each end of the concertina wire.</li> <li>d. Ensure the obstacle is no less than 10 meters deep.</li> <li>e. Complete within the time standard of: for every entanglement 15 meters wide and 10 meters deep, allow one squad-hour during daytime and two squad-hours during darkness.</li> </ul> </li> </ul>		
* 7. Submit intermediate status and completion reports to higher headquarters.		

TASK PERFORMANCE / EVALUATION SUMMARY BLOCK							
ITERATION	1	2	3	4	5	М	TOTAL
TOTAL TASK STEPS EVALUATED							
TOTAL TASK STEPS "GO"							
TRAINING STATUS "GO"/"NO-GO"							

## SUPPORTING INDIVIDUAL TASKS

Task Number	Task Title	References
01-1940.00-1001	Supervise Construction of Obstacles	STP 21-II-MQS
		STP 21-I-MQS
052-195-3066(SL3)	DIRECT CONSTRUCTION OF	STP 21-24-SMCT
	NONEXPLOSIVE OBSTACLES	
159-200-2020(SL4)	Integrate threat capabilities into mission	STP 21-24-SMCT
	planning.	
850-001-2000(SL2)	Employ Accident Prevention Measures and	STP 21-24-SMCT
	Risk Mgt Process	
850-001-3001(SL3)	Control Mission Safety Hazard	STP 21-24-SMCT
850-001-4001(SL4)	Integrate Risk Mgt Into Platoon	STP 21-24-SMCT

# SUPPORTING COLLECTIVE TASKS: NONE

# **OPFOR TASKS AND STANDARDS**

**TASK:** Gather Intelligence (34-OPFOR-1008)

**CONDITION:** OPFOR elements, operating in the rear area, are planning attacks on enemy bases. Information is needed before plans are finalized.

**STANDARD:** All Priority Intelligence Requests and other intelligence requirements were identified. Passed through any outpost, defensive wire, or warning device undetected. Moved to an observation point that offered cover and concealment and was close enough to gather required information. Gathered data which answered intelligence requirements. Withdrew from area undetected. All information of value was reported to OPFOR headquarters.

TASK: Disrupt Enemy Movement and Operations Using Tactical Nuclear Weapons (34-OPFOR-1002)

**CONDITION:** Orders have been received to use tactical nuclear weapons in the enemy's rear. Key locations have been identified.

**STANDARD:** Tactical nuclear missiles were delivered on target. Movement of equipment and supplies was disrupted or delayed to forward areas. Enemy equipment and supplies were destroyed. A high rate of nuclear casualties was inflicted among enemy troops.

TASK: Conduct Aerial Reconnaissance (34-OPFOR-1007)

**CONDITION:** OPFOR HQ requires intelligence on the location and identification of enemy elements. Aircraft is dispatched to take photographs and conduct a visual inspection of enemy area.

**STANDARD:** Located and photographed enemy positions in assigned sectors, to include: support and storage bases and command and control facilities. Visual checks were conducted when possible. The enemy was not engaged. Priority Intelligence Requests and other Information Requirements were reported to OPFOR HQ.

TASK: Conduct Hasty Ambush (34-OPFOR-1003)

**CONDITION:** OPFOR element is moving in a concealed area when an enemy element is reported moving along an adjacent route.

**STANDARD:** The ambush site was prepared before the arrival of enemy element. The enemy force was surprised and casualties were inflicted within the designated kill zone. Delayed enemy march element from reaching its specified destination. Withdrew, on order, within two minutes of ambush initiation. Reported results of mission to headquarters.

TASK: Breach an Obstacle (34-OPFOR-1015)

**CONDITION:** OPFOR lead element encounters an obstacle blocking its avenue of approach as it advances toward friendly forces.

**STANDARD:** OPFOR lead element breached the obstacle before the OPFOR main body reached the site.

**TASK:** Disrupt Enemy Movement and Operations Using Persistent and Non-Persistent Chemical Weapons (34-OPFOR-1001)

**CONDITION:** Conventional artillery weapons or aircraft are available to deliver chemical weapons. Routes and key bases in the rear area have been selected.

**STANDARD:** Chemical agents were delivered into targeted areas. The movement of enemy supplies and equipment to forward areas was delayed by disrupting command and control systems. Enemy movement was successfully channeled into predesignated ambush areas. Enemy supplies and equipment were contaminated. A high rate of casualties were inflicted on enemy forces.

TASK: Conduct Air Attacks (34-OPFOR-1006)

**CONDITION:** OPFOR elements in the rear area have forwarded the coordinates of enemy facilities/elements. OPFOR aircraft have been dispatched to attack enemy installations or convoys.

**STANDARD:** Support sites, command and control facilities, and/or convoys were located. Attack runs on designated targets were conducted. Enemy equipment, supplies, and vehicles were destroyed and enemy personnel were killed.

TASK: Conduct Sniper Operations (34-OPFOR-1005)

**CONDITION:** OPFOR element has received a sniper mission from headquarters. Snipers are assigned missions in the enemy rear area along major supply routes and near support sites.

**STANDARD:** Infiltrated enemy area of operations and set up a well concealed location. Vehicle drivers or personnel on foot were engaged with short bursts of semiautomatic fire. Selected targets were killed or wounded. Prevented position from being discovered and evacuated the area without being detected. Results of the operation were reported to OPFOR headquarters.

TASK: Conduct Raid (34-OPFOR-1009)

**CONDITION:** OPFOR element has occupied an objective rally point and has orders to conduct a raid on a rear area base.

**STANDARD:** Enemy forces were surprised. Assaulted enemy support base and accomplished assigned tasks. Specified equipment and supplies were destroyed. Decisive engagement was avoided. All personnel were withdrawn from the area within the prescribed time. The collected intelligence data satisfied the Priority Intelligence Requirements.

ELEMENTS: COMPANY COMPANY HEADQUARTERS THREE C&J PLT HQ EW PLT HQ AIR RECON PLATOON HQ EW PLATOON HQ

TASK:	Construct a ( <u>FM 5-102</u> ) (FM 5-34)	a Protective Obstacle	(05-3-C230.34-0 (FM 17-15)	0001)		(F	M 5-10	0)		
		ITERATION:		1	2	3	4	5	М	(Circle)
		COMMANDER/LEA	DER ASSESSME	ENT:		т	Р	U		(Circle)

**CONDITIONS:** The platoon is conducting defensive or assembly area operations in a tactical environment and is stationary. There is a need to construct a protective obstacle across or along a probable threat avenue of approach. The company commander has authorized the construction of the obstacle. Sufficient time, manpower, and materials are available. Threat contact is not expected until after the "Defend No Later Than" time specified in the operations order or operations plan. Some iterations of this task should be performed in MOPP4.

**TASK STANDARDS:** The obstacle delayed, stopped, or channeled the enemy advance on the chosen avenue of approach. The time required to prepare is increased when conducting this task in mission oriented protective posture-4 (MOPP-4).

TASK STEPS AND PERFORMANCE MEASURES	GO	NO-GO
<ul> <li>* 1. Determine the location for the proposed obstacle.</li> <li>a. Conduct a reconnaissance to determine the most effective location for the obstacle.</li> <li>b. Base the decision on setting the obstacle on likely threat avenues of approach.</li> <li>c. Ensure the proposed location can be continuously overmatched by elements of the platoon.</li> <li>d. Ensure the proposed obstacle site ties into existing obstacles.</li> <li>e. Identify the type of obstacle to accomplish the commander's intent from the categories of: demolition, constructed, land mines, contamination, or expedient.</li> </ul>		
<ul> <li>* 2. Coordinate construction of the obstacle.</li> <li>a. Ensure obstacle complements other defensive measures.</li> <li>b. Ensure obstacle will not hamper the platoon or company's scheme of maneuver.</li> <li>c. Report initiation of obstacle construction.</li> <li>d. Report completion of the obstacle.</li> </ul>		
<ul> <li>3. Emplace the obstacle.</li> <li>a. Emplace the obstacle to the specifications and location directed by the platoon leader.</li> <li>b. Continue work until the obstacle achieves the desired intent against the type of threat expected along the avenue.</li> </ul>		
<ul><li>4. Continuously over watch the obstacle.</li><li>a. Detect and deny OPFOR attempts to recon the obstacle.</li><li>b. Detect OPFOR attempts to breach the obstacle.</li></ul>		

TASK STEPS AND PERFORMANCE MEASURES	GO	NO-GO
c. Deny OPFOR breach of obstacle by the use of effective fire.		

TASK PERFORMANCE / EVALUATION SUMMARY BLOCK								
ITERATION	1	2	3	4	5	М	TOTAL	
TOTAL TASK STEPS EVALUATED								
TOTAL TASK STEPS "GO"								
TRAINING STATUS "GO"/"NO-GO"								

### SUPPORTING INDIVIDUAL TASKS

Task Number	Task Title	References
01-1940.00-1001	Supervise Construction of Obstacles	STP 21-II-MQS
		STP 21-I-MQS
052-195-3066(SL3)	DIRECT CONSTRUCTION OF NONEXPLOSIVE OBSTACLES	STP 21-24-SMCT
071-008-0007(SL1)	Engage Targets with an M16A1 or M16A2 Rifle Using an AN/PAS-13 Series Thermal Sight	STP 21-1-SMCT
071-010-0006(SL1)	Engage Targets with an M249 Machine Gun	STP 21-1-SMCT
071-315-2308(SL1)	Engage Targets with an M16A1 or M16A2 Rifle Using a Night Vision Sight AN/PVS-4	STP 21-1-SMCT
071-325-4425(SL1)	Employ an M18A1 Claymore Mine	STP 21-1-SMCT
071-326-5703(SL1)	Construct Individual Fighting Positions	STP 21-1-SMCT
071-326-5704(SL2)	Supervise Construction of a Fighting Position	STP 21-24-SMCT
071-326-5705(SL2)	Establish an Observation Post	STP 21-24-SMCT
071-331-0804(SL1)	Perform Surveillance Without the Aid of Electronic Devices	STP 21-1-SMCT
071-331-0852	CLEAR A FIELD OF FIRE	STP 21-1-SMCT
071-410-0019(SL3)	Control Organic Fires	STP 21-24-SMCT
071-430-0002(SL2)	Conduct a Defense by a Squad	STP 21-24-SMCT
071-430-0006(SL4)	Conduct a Defense by a Platoon	STP 21-24-SMCT
071-710-0006(SL1)	Plan Use of Night Vision Devices	STP 21-1-SMCT
159-200-2020(SL4)	Integrate threat capabilities into mission planning.	STP 21-24-SMCT
850-001-2000(SL2)	Employ Accident Prevention Measures and Risk Mgt Process	STP 21-24-SMCT
850-001-3001(SL3)	Control Mission Safety Hazard	STP 21-24-SMCT
850-001-4001(SL4)	Integrate Risk Mgt Into Platoon	STP 21-24-SMCT

### SUPPORTING COLLECTIVE TASKS: NONE

### **OPFOR TASKS AND STANDARDS**

TASK: Gather Intelligence (34-OPFOR-1008)

**CONDITION:** OPFOR elements, operating in the rear area, are planning attacks on enemy bases. Information is needed before plans are finalized.

**STANDARD:** All Priority Intelligence Requests and other intelligence requirements were identified. Passed through any outpost, defensive wire, or warning device undetected. Moved to an observation point that offered cover and concealment and was close enough to gather required information. Gathered data which answered intelligence requirements. Withdrew from area undetected. All information of value was reported to OPFOR headquarters.

**TASK:** Disrupt Enemy Movement and Operations Using Tactical Nuclear Weapons (34-OPFOR-1002)

**CONDITION:** Orders have been received to use tactical nuclear weapons in the enemy's rear. Key locations have been identified.

**STANDARD:** Tactical nuclear missiles were delivered on target. Movement of equipment and supplies was disrupted or delayed to forward areas. Enemy equipment and supplies were destroyed. A high rate of nuclear casualties was inflicted among enemy troops.

TASK: Conduct Aerial Reconnaissance (34-OPFOR-1007)

**CONDITION:** OPFOR HQ requires intelligence on the location and identification of enemy elements. Aircraft is dispatched to take photographs and conduct a visual inspection of enemy area.

**STANDARD:** Located and photographed enemy positions in assigned sectors, to include: support and storage bases and command and control facilities. Visual checks were conducted when possible. The enemy was not engaged. Priority Intelligence Requests and other Information Requirements were reported to OPFOR HQ.

TASK: Conduct Hasty Ambush (34-OPFOR-1003)

**CONDITION:** OPFOR element is moving in a concealed area when an enemy element is reported moving along an adjacent route.

**STANDARD:** The ambush site was prepared before the arrival of enemy element. The enemy force was surprised and casualties were inflicted within the designated kill zone. Delayed enemy march element from reaching its specified destination. Withdrew, on order, within two minutes of ambush initiation. Reported results of mission to headquarters.

TASK: Breach an Obstacle (34-OPFOR-1015)

**CONDITION:** OPFOR lead element encounters an obstacle blocking its avenue of approach as it advances toward friendly forces.

**STANDARD:** OPFOR lead element breached the obstacle before the OPFOR main body reached the site.

**TASK:** Disrupt Enemy Movement and Operations Using Persistent and Non-Persistent Chemical Weapons (34-OPFOR-1001)

**CONDITION:** Conventional artillery weapons or aircraft are available to deliver chemical weapons. Routes and key bases in the rear area have been selected.

**STANDARD:** Chemical agents were delivered into targeted areas. The movement of enemy supplies and equipment to forward areas was delayed by disrupting command and control systems. Enemy movement was successfully channeled into predesignated ambush areas. Enemy supplies and equipment were contaminated. A high rate of casualties were inflicted on enemy forces.

TASK: Conduct Sniper Operations (34-OPFOR-1005)

**CONDITION:** OPFOR element has received a sniper mission from headquarters. Snipers are assigned missions in the enemy rear area along major supply routes and near support sites.

**STANDARD:** Infiltrated enemy area of operations and set up a well concealed location. Vehicle drivers or personnel on foot were engaged with short bursts of semiautomatic fire. Selected targets were killed or wounded. Prevented position from being discovered and evacuated the area without being detected. Results of the operation were reported to OPFOR headquarters.

TASK: Conduct Air Attacks (34-OPFOR-1006)

**CONDITION:** OPFOR elements in the rear area have forwarded the coordinates of enemy facilities/elements. OPFOR aircraft have been dispatched to attack enemy installations or convoys.

**STANDARD:** Support sites, command and control facilities, and/or convoys were located. Attack runs on designated targets were conducted. Enemy equipment, supplies, and vehicles were destroyed and enemy personnel were killed.

TASK: Conduct Raid (34-OPFOR-1009)

**CONDITION:** OPFOR element has occupied an objective rally point and has orders to conduct a raid on a rear area base.

**STANDARD:** Enemy forces were surprised. Assaulted enemy support base and accomplished assigned tasks. Specified equipment and supplies were destroyed. Decisive engagement was avoided. All personnel were withdrawn from the area within the prescribed time. The collected intelligence data satisfied the Priority Intelligence Requirements.

ELEMENTS: THREE C&J PLT HQ EW PLT HQ AIR RECON PLATOON HQ EW PLATOON HQ COMPANY COMPANY HEADQUARTERS

TASK: Prepare Crew Served	Weapons Fighting Positions	s (05	-5-03	02.34-	0001)			
( <u>FM 7-7</u> )	(FM 23-67)			(F	M 7-20	))		
ITERATI	ON:	1	2	3	4	5	М	(Circle)
СОММА	NDER/LEADER ASSESSME	ENT:		Т	Р	U		(Circle)

**CONDITIONS:** The crew must construct a crew-served fighting position using organic equipment. The location of the fighting position is selected. Some iterations of this task should be performed in MOPP4.

**TASK STANDARDS:** The crew constructed a crew-served weapon fighting position which provided coverage of the sector of fire and the final protective fire line. It provided protection from direct and indirect fire. The position did not restrict the operational capability of the weapon system. The time required to perform this task is increased when conducting it in mission oriented protective posture-4 (MOPP-4).

TASK STEPS AND PERFORMANCE MEASURES	GO	NO-GO
1. Construct a machine gun position having a primary and secondary sector of fire.		
Report intermediate status and completion to the squad leader.		
a. Construct the position so the gun fires to the front or oblique (firing across		
the unit's front) with the oblique being the primary sector of fire.		
b. Dig the position in an inverted "T" shape with a firing platform in each		
corner.		
c. Use the tripod on the side with primary sector of fire and the bipod legs with		
the secondary sector of fire		
d. Use earth removed during construction of the position to provide frontal and		
flank protection if it does not interfere with sectors of fire. It should be high		
enough to cover both soldiers when operating the weapon.		
e. Shape the hole so both the gunner and assistant gunner can get to the		
weapon.		
f. Reduce the weapon's height by digging the tripod platform down as much		
as possible yet keep the weapon traversable across the entire sector of fire.		
g. When there is a three soldier crew for a machine gun, the ammunition		
bearer digs a one soldier fighting position to the flank. Connect this position		
to the gun position by a crawl trench.		
h. Dig the hole to armpit depth and slope the floor outward toward each end of		
the hole.		
i. Dig grenade sumps approximately the width and depth of one entrenching		
tool at both ends of the hole.		
j. Build an overhead cover over the middle of the position 18 inches thick		
when possible.		
k. If time permits, improve the position by adding cover, digging trenches to		
adjacent positions, and maintaining camouflage.		
<ol> <li>Complete the position in seven man-hours without overhead cover, or 12 man-hours with overhead cover.</li> </ol>		
man-nours with overnead cover.	I	I I

TASK STEPS AND PERFORMANCE MEASURES	GO	NO-GO
<ol> <li>Construct a machine gun position without a secondary sector of fire. Report intermediate status and completion to the squad leader.         <ul> <li>a. Dig the position in a "V" shape with the firing position in the apex of the "V".</li> <li>b. Construct the position following procedures in subtasks 1.d to 1.k.</li> <li>Complete it in six man-hours without overhead cover, or 11 man-hours with overhead cover.</li> </ul> </li> </ol>		

TASK PERFORMANCE / EVALUATION SUMMARY BLOCK								
ITERATION	1	2	3	4	5	М	TOTAL	
TOTAL TASK STEPS EVALUATED								
TOTAL TASK STEPS "GO"								
TRAINING STATUS "GO"/"NO-GO"								

### SUPPORTING INDIVIDUAL TASKS

Task Number	Task Title	References
052-191-1361(SL1)	CAMOUFLAGE YOURSELF AND YOUR INDIVIDUAL EQUIPMENT	STP 21-1-SMCT
071-022-0015(SL1)	Prepare a Range Card for a Caliber .50 M2 Machine Gun	STP 21-1-SMCT
071-312-3007(SL1)	Prepare a Range Card for an M60 Machine Gun	STP 21-1-SMCT
071-312-4032(SL1)	Prepare a Range Card for an M249 Machine Gun	STP 21-1-SMCT
071-326-5704(SL2)	Supervise Construction of a Fighting Position	STP 21-24-SMCT
071-331-0852	CLEAR A FIELD OF FIRE	STP 21-1-SMCT
071-430-0002(SL2)	Conduct a Defense by a Squad	STP 21-24-SMCT
071-430-0006(SL4)	Conduct a Defense by a Platoon	STP 21-24-SMCT
159-200-2020(SL4)	Integrate threat capabilities into mission planning.	STP 21-24-SMCT
850-001-2000(SL2)	Employ Accident Prevention Measures and Risk Mgt Process	STP 21-24-SMCT
850-001-3001(SL3)	Control Mission Safety Hazard	STP 21-24-SMCT
850-001-4001(SL4)	Integrate Risk Mgt Into Platoon	STP 21-24-SMCT

### SUPPORTING COLLECTIVE TASKS: NONE

### **OPFOR TASKS AND STANDARDS**

TASK: Conduct Raid (34-OPFOR-1009)

**CONDITION:** OPFOR element has occupied an objective rally point and has orders to conduct a raid on a rear area base.

**STANDARD:** Enemy forces were surprised. Assaulted enemy support base and accomplished assigned tasks. Specified equipment and supplies were destroyed. Decisive engagement was avoided. All personnel were withdrawn from the area within the prescribed time. The collected intelligence data satisfied the Priority Intelligence Requirements.

TASK: Disrupt Friendly Defensive Operations (34-OPFOR-1014)

**CONDITION:** Friendly forces are establishing local defensive positions and obstacles. OPFOR element receives orders to harass and disrupt these efforts. OPFOR has offensive air support and NBC weapons available.

**STANDARD:** OPFOR element located and penetrated friendly positions and caused a halt or disruption in work being completed on defenses.

TASK: Disrupt Enemy Movement and Operations Using Tactical Nuclear Weapons (34-OPFOR-1002)

**CONDITION:** Orders have been received to use tactical nuclear weapons in the enemy's rear. Key locations have been identified.

**STANDARD:** Tactical nuclear missiles were delivered on target. Movement of equipment and supplies was disrupted or delayed to forward areas. Enemy equipment and supplies were destroyed. A high rate of nuclear casualties was inflicted among enemy troops.

TASK: Conduct Aerial Reconnaissance (34-OPFOR-1007)

**CONDITION:** OPFOR HQ requires intelligence on the location and identification of enemy elements. Aircraft is dispatched to take photographs and conduct a visual inspection of enemy area.

**STANDARD:** Located and photographed enemy positions in assigned sectors, to include: support and storage bases and command and control facilities. Visual checks were conducted when possible. The enemy was not engaged. Priority Intelligence Requests and other Information Requirements were reported to OPFOR HQ.

TASK: Conduct Hasty Ambush (34-OPFOR-1003)

**CONDITION:** OPFOR element is moving in a concealed area when an enemy element is reported moving along an adjacent route.

**STANDARD:** The ambush site was prepared before the arrival of enemy element. The enemy force was surprised and casualties were inflicted within the designated kill zone. Delayed enemy march element from reaching its specified destination. Withdrew, on order, within two minutes of ambush initiation. Reported results of mission to headquarters.

**TASK:** Disrupt Enemy Movement and Operations Using Persistent and Non-Persistent Chemical Weapons (34-OPFOR-1001)

**CONDITION:** Conventional artillery weapons or aircraft are available to deliver chemical weapons. Routes and key bases in the rear area have been selected.

**STANDARD:** Chemical agents were delivered into targeted areas. The movement of enemy supplies and equipment to forward areas was delayed by disrupting command and control systems. Enemy movement was successfully channeled into predesignated ambush areas. Enemy supplies and equipment were contaminated. A high rate of casualties were inflicted on enemy forces.

TASK: Conduct Sniper Operations (34-OPFOR-1005)

**CONDITION:** OPFOR element has received a sniper mission from headquarters. Snipers are assigned missions in the enemy rear area along major supply routes and near support sites.

**STANDARD:** Infiltrated enemy area of operations and set up a well concealed location. Vehicle drivers or personnel on foot were engaged with short bursts of semiautomatic fire. Selected targets were killed or wounded. Prevented position from being discovered and evacuated the area without being detected. Results of the operation were reported to OPFOR headquarters.

#### TASK: Attack (34-OPFOR-1010)

**CONDITION:** Enemy rear area support base has been located. PIR's and other intelligence requirements have been obtained by OPFOR patrols. Element has automatic and anti-armor weapons, and light mortars. Element is approximately the size of two platoons.

**STANDARD:** An attack plan was developed. An attack was initiated using a scheme of maneuver that exploited enemy flanks, gaps, and weaknesses. Covered and concealed routes were used to approach enemy areas. Employed indirect fire to support attack. Penetrated enemy defenses. Destroyed equipment and supplies, inflicted casualties, isolated the support base, and blocked reinforcements. The enemy unit was forced to displace.

TASK: Conduct Air Attacks (34-OPFOR-1006)

**CONDITION:** OPFOR elements in the rear area have forwarded the coordinates of enemy facilities/elements. OPFOR aircraft have been dispatched to attack enemy installations or convoys.

**STANDARD:** Support sites, command and control facilities, and/or convoys were located. Attack runs on designated targets were conducted. Enemy equipment, supplies, and vehicles were destroyed and enemy personnel were killed.

ELEMENTS: COMPANY COMPANY HEADQUARTERS THREE C&J PLT HQ EW PLT HQ AIR RECON PLATOON HQ EW PLATOON HQ

**TASK:** Establish Company Defensive Position(07-2-C314.34-0001)(FM 7-10)(FM 7-8)

ITERATION:	1	2	3	4	5	М	(Circle)
COMMANDER/LEADER ASSESSM	IENT:		Т	Р	U		(Circle)

**CONDITIONS:** The company has received an OPORD/FRAGO (Operations Order/Fragmentary Order) mission requiring the unit to provide its own security and defense. Opposing force elements consisting of a motorized rifle company or airborne equivalent have been active in friendly rear areas. Some iterations of this task should be performed in MOPP4.

**TASK STANDARDS:** The company completed all preparations for the defense within the time specified by the OPORD. The company was not surprised by the OPFOR, suffered no casualties from friendly fire, and repelled OPFOR attacks. The time required to prepare is increased when conducting this task in MOPP 4.

ND PERFORMANCE MEASURES GO	NO-GO
ccordance with the OPORD/FRAGO. ndaries for subordinate elements. or company elements. nate, and supplementary positions. areas. n including target reference points forward, within, rensive position.	
key company leaders. naissance plan.	
nsive plans. cealed routes to and between all positions. oproach. port to cover dead space and likely avenues of apany command post, observation posts (OPs), lity collection point. zones the enemy may use for air assault.	
ctors. nost dangerous and likely avenues of approach. In fields of fire and observation of enemy ground ealment. ion laterally and in depth.	
alment.	

TASK STEPS AND PERFORMANCE MEASURES	GO	NO-GO
<ul> <li>a. Establish OPs and air guards.</li> <li>b. Conduct patrols in areas that cannot be observed.</li> <li>c. Emplace early warning devices.</li> <li>d. Conduct stand-to in accordance with SOP or operations order.</li> </ul>		
<ul> <li>* 6. Position key weapons and establish fields of fire.</li> <li>a. Orient to provide all-around security.</li> <li>b. Ensure weapons cover most dangerous avenues of approach, engagement areas, or selected kill zones based on defensive technique.</li> <li>c. Effect mutual support between elements.</li> <li>d. Ensure anti-armor weapons cover likely armor avenues of approach.</li> <li>e. Register indirect fire and final protective fires on the most dangerous dismounted avenue of approach (where possible).</li> </ul>		
<ul> <li>* 7. Check positions for potential problems.</li> <li>a. Walk positions and adjust for fields of fire.</li> <li>b. Walk the terrain in front of positions to determine if personnel accomplished their assigned tasks.</li> </ul>		
<ul> <li>* 8. Coordinate with flank elements.</li> <li>a. Establish responsibility for overlapping enemy avenues of approach.</li> <li>b. Exchange information on OP locations, patrols, unit signals, and passage points.</li> <li>c. Coordinates withdrawal plan.</li> </ul>		
<ul> <li>9. Establishes communications if available.</li> <li>a. Use wire as primary communications if possible.</li> <li>b. Ensure platoon/company command post has communication with OPs, higher and subordinate leaders, adjacent units, and fire support.</li> <li>c. Conduct periodic communications checks to ensure all communications equipment is operational.</li> <li>d. Plan and provide alternate means of communications.</li> </ul>		
<ul> <li>10. Emplace minefields and obstacles.</li> <li>a. Request and receive clearance to lay protective minefields.</li> <li>b. Emplace mines/obstacles IAW company obstacle plan, and record minefield on standard minefield form.</li> <li>c. Cover mines/obstacles by observation, direct, and indirect fires.</li> <li>d. Report location of mines/obstacles to all elements, and forward standard minefield record to next higher command as soon as possible.</li> </ul>		
<ul> <li>11. Defend against an enemy assault (enemy contact).</li> <li>a. Detect and report enemy contact.</li> <li>b. Withdraw OPs on order or IAW the company SOP.</li> <li>c. Increase the intensity of defensive fires as the enemy elements close within range of each individual or weapons system.</li> </ul>		
<ul> <li>*12. Defend against an enemy assault (indirect fire).</li> <li>a. Call for and engage the attacking force with indirect fire IAW company SOP.</li> <li>b. Request FPFs from supporting indirect fire units as the enemy nears the final protective lines.</li> </ul>		
<ul> <li>*13. Defend against an enemy assault (obstacle).</li> <li>a. Execute the obstacle plan IAW the battalion OPORD or FRAGO.</li> <li>b. Increase the intensity of defensive fires as the enemy elements close within range of additional weapons.</li> </ul>		

TASK STEPS AND PERFORMANCE MEASURES	GO	NO-GO
<ul> <li>14. Consolidate and reorganize during lulls in the fighting.</li> <li>a. Execute platoon consolidation and reorganization.</li> <li>b. Treat and evacuate casualties.</li> <li>c. Transmit status report and request replacement personnel.</li> <li>d. Request resupply.</li> <li>e. Replace damaged barrier and obstacles.</li> <li>f. Restore communication.</li> </ul>		
<ul> <li>g. Post OPs that were withdrawn during the engagement.</li> <li>h. Resume security and patrolling activities.</li> </ul>		
<ul> <li>15. Continue to defend.</li> <li>a. Force the enemy to withdraw.</li> <li>b. Disengage by order of higher headquarters.</li> <li>c. Order the reposition of platoons to alternate or supplementary positions as needed.</li> </ul>		

TASK PERFORMANCE / EVALUATION SUMMARY BLOCK							
ITERATION	1	2	3	4	5	м	TOTAL
TOTAL TASK STEPS EVALUATED							
TOTAL TASK STEPS "GO"							
TRAINING STATUS "GO"/"NO-GO"							

## SUPPORTING INDIVIDUAL TASKS

Task Number	Task Title	References
01-3301.02-0011	Defend a Company Position	STP 21-II-MQS
		STP 21-I-MQS
04-3302.01-0003	Conduct a Reconnaissance	STP 21-II-MQS
		STP 21-I-MQS
04-3306.01-0008	Analyze Terrain	STP 21-II-MQS
		STP 21-I-MQS
052-195-3066(SL3)	DIRECT CONSTRUCTION OF	STP 21-24-SMCT
	NONEXPLOSIVE OBSTACLES	
061-283-6003(SL2)	ADJUST INDIRECT FIRE	STP 21-24-SMCT
071-008-0007(SL1)	Engage Targets with an M16A1 or M16A2	STP 21-1-SMCT
	Rifle Using an AN/PAS-13 Series Thermal	
	Sight	
071-010-0006(SL1)	Engage Targets with an M249 Machine Gun	STP 21-1-SMCT
071-022-0015(SL1)	Prepare a Range Card for a Caliber .50 M2 Machine Gun	STP 21-1-SMCT
071-100-0003(SL1)	Engage Targets with an M4 or M4A1 Carbine	STP 21-1-SMCT
071-311-2130(SL1)	Engage Targets with an M203 Grenade Launcher	STP 21-1-SMCT
071-312-3007(SL1)	Prepare a Range Card for an M60 Machine Gun	STP 21-1-SMCT
071-312-3031(SL1)	Engage Targets with an M60 Machine Gun	STP 21-1-SMCT
071-312-4032(SL1)	Prepare a Range Card for an M249 Machine Gun	STP 21-1-SMCT
071-315-2308(SL1)	Engage Targets with an M16A1 or M16A2 Rifle Using a Night Vision Sight AN/PVS-4	STP 21-1-SMCT

# SUPPORTING INDIVIDUAL TASKS

Task Number	Task Title	References
071-325-4407(SL1)	Employ Hand Grenades	STP 21-1-SMCT
071-325-4425(SL1)	Employ an M18A1 Claymore Mine	STP 21-1-SMCT
071-326-0510(SL1)	React to Indirect Fire While Dismounted	STP 21-1-SMCT
071-326-3002(SL1)	React to Indirect Fire While Mounted	STP 21-1-SMCT
071-326-5703(SL1)	Construct Individual Fighting Positions	STP 21-1-SMCT
071-326-5704(SL2)	Supervise Construction of a Fighting Position	STP 21-24-SMCT
071-326-5705(SL2)	Establish an Observation Post	STP 21-24-SMCT
071-326-5775(SL4)	Coordinate with an Adjacent Platoon	STP 21-24-SMCT
071-331-0804(SL1)	Perform Surveillance Without the Aid of Electronic Devices	STP 21-1-SMCT
071-331-0815(SL1)	Practice Noise, Light, and Litter Discipline	STP 21-1-SMCT
071-410-0019(SL3)	Control Organic Fires	STP 21-24-SMCT
071-430-0002(SL2)	Conduct a Defense by a Squad	STP 21-24-SMCT
071-430-0003(SL3)	Consolidate a Squad Following Enemy Contact While in the Defense	STP 21-24-SMCT
071-430-0004(SL3)	Reorganize a Squad Following Enemy Contact While in the Defense	STP 21-24-SMCT
071-430-0006(SL4)	Conduct a Defense by a Platoon	STP 21-24-SMCT
071-430-0007(SL4)	Consolidate a Platoon Following Enemy	STP 21-24-SMCT
	Contact While in the Defense	
071-430-0008(SL4)	Reorganize a Platoon Following Enemy Contact While in the Defense	STP 21-24-SMCT
071-710-0006(SL1)	Plan Use of Night Vision Devices	STP 21-1-SMCT
081-831-0101(SL2)	REQUEST MEDICAL EVACUATION	STP 21-24-SMCT
081-831-1000(SL1)	EVALUATE A CASUALTY	STP 21-1-SMCT
081-831-1005(SL1)	PERFORM FIRST AID TO PREVENT OR CONTROL SHOCK	STP 21-1-SMCT
081-831-1025(SL1)	PERFORM FIRST AID FOR AN OPEN ABDOMINAL WOUND	STP 21-1-SMCT
081-831-1026(SL1)	PERFORM FIRST AID FOR AN OPEN CHEST WOUND	STP 21-1-SMCT
081-831-1032(SL1)	PERFORM FIRST AID FOR BLEEDING OF AN EXTREMITY	STP 21-1-SMCT
081-831-1033(SL1)	PERFORM FIRST AID FOR AN OPEN HEAD WOUND	STP 21-1-SMCT
081-831-1034(SL1)	PERFORM FIRST AID FOR A SUSPECTED FRACTURE	STP 21-1-SMCT
081-831-1042(SL1)	PERFORM MOUTH-TO-MOUTH RESUSCITATION	STP 21-1-SMCT
081-831-1046(SL1)	TRANSPORT A CASUALTY	STP 21-1-SMCT
081-831-1054(SL2)	EVACUATE CASUALTIES	STP 21-24-SMCT
101-92Y-0002(SL3)	Plan Tactical Re-Supply Operations	STP 21-24-SMCT
159-200-2020(SL4)	Integrate threat capabilities into mission planning.	STP 21-24-SMCT
191-379-5402(SL4)	PREPARE A PATROL DISTRIBUTION PLAN	STP 21-24-SMCT
191-380-0109(SL4)	PLAN PATROL ACTIVITIES	STP 21-24-SMCT
441-091-2000(SL2)	Defend Against Air Attack (Active)	STP 21-24-SMCT
441-091-3000(SL3)	Supervise the Implementation of Air Defense	STP 21-24-SMCT
	Measures	
805C-PAD-2060(SL2	Report Casualties	STP 21-24-SMCT
805C-PAD-2461(SL2	Maintain Accountability of Personnel (Status	STP 21-24-SMCT
Ň	Report)	

### SUPPORTING INDIVIDUAL TASKS

Task Number	Task Title	References
850-001-2000(SL2)	Employ Accident Prevention Measures and	STP 21-24-SMCT
	Risk Mgt Process	
850-001-3001(SL3)	Control Mission Safety Hazard	STP 21-24-SMCT
850-001-4001(SL4)	Integrate Risk Mgt Into Platoon	STP 21-24-SMCT

### SUPPORTING COLLECTIVE TASKS: NONE

### **OPFOR TASKS AND STANDARDS**

**TASK:** Conduct Raid (34-OPFOR-1009)

**CONDITION:** OPFOR element has occupied an objective rally point and has orders to conduct a raid on a rear area base.

**STANDARD:** Enemy forces were surprised. Assaulted enemy support base and accomplished assigned tasks. Specified equipment and supplies were destroyed. Decisive engagement was avoided. All personnel were withdrawn from the area within the prescribed time. The collected intelligence data satisfied the Priority Intelligence Requirements.

**TASK:** Conduct Electronic Warfare (34-OPFOR-1012)

**CONDITION:** OPFOR employs collection and direction finding assets (ground and air), to monitor and locate enemy forces.

**STANDARD:** The positions of enemy command, intelligence, and logistics units were located. The locations of the positions were forwarded to OPFOR headquarters. Jamming signals were used against enemy radio receivers. Enemy radio nets were monitored and all information of intelligence value was reported to OPFOR HQ.

**TASK:** Disrupt Enemy Movement and Operations Using Tactical Nuclear Weapons (34-OPFOR-1002)

**CONDITION:** Orders have been received to use tactical nuclear weapons in the enemy's rear. Key locations have been identified.

**STANDARD:** Tactical nuclear missiles were delivered on target. Movement of equipment and supplies was disrupted or delayed to forward areas. Enemy equipment and supplies were destroyed. A high rate of nuclear casualties was inflicted among enemy troops.

TASK: Conduct Hasty Ambush (34-OPFOR-1003)

**CONDITION:** OPFOR element is moving in a concealed area when an enemy element is reported moving along an adjacent route.

**STANDARD:** The ambush site was prepared before the arrival of enemy element. The enemy force was surprised and casualties were inflicted within the designated kill zone. Delayed enemy march element from reaching its specified destination. Withdrew, on order, within two minutes of ambush initiation. Reported results of mission to headquarters.

**TASK:** Disrupt Friendly Defensive Operations (34-OPFOR-1014)

**CONDITION:** Friendly forces are establishing local defensive positions and obstacles. OPFOR element receives orders to harass and disrupt these efforts. OPFOR has offensive air support and NBC weapons available.

**STANDARD:** OPFOR element located and penetrated friendly positions and caused a halt or disruption in work being completed on defenses.

**TASK:** Disrupt Enemy Movement and Operations Using Persistent and Non-Persistent Chemical Weapons (34-OPFOR-1001)

**CONDITION:** Conventional artillery weapons or aircraft are available to deliver chemical weapons. Routes and key bases in the rear area have been selected.

**STANDARD:** Chemical agents were delivered into targeted areas. The movement of enemy supplies and equipment to forward areas was delayed by disrupting command and control systems. Enemy movement was successfully channeled into predesignated ambush areas. Enemy supplies and equipment were contaminated. A high rate of casualties were inflicted on enemy forces.

**TASK:** Maintain Contact (34-OPFOR-1011)

**CONDITION:** OPFOR element is tactically engaged with enemy base defense forces. Enemy forces are withdrawing under pressure.

**STANDARD:** The enemy forces were engaged decisively. As the enemy withdrew, the unit or force advanced maintaining contact.

TASK: Conduct Sniper Operations (34-OPFOR-1005)

**CONDITION:** OPFOR element has received a sniper mission from headquarters. Snipers are assigned missions in the enemy rear area along major supply routes and near support sites.

**STANDARD:** Infiltrated enemy area of operations and set up a well concealed location. Vehicle drivers or personnel on foot were engaged with short bursts of semiautomatic fire. Selected targets were killed or wounded. Prevented position from being discovered and evacuated the area without being detected. Results of the operation were reported to OPFOR headquarters.

TASK: Attack (34-OPFOR-1010)

**CONDITION:** Enemy rear area support base has been located. PIR's and other intelligence requirements have been obtained by OPFOR patrols. Element has automatic and anti-armor weapons, and light mortars. Element is approximately the size of two platoons.

**STANDARD:** An attack plan was developed. An attack was initiated using a scheme of maneuver that exploited enemy flanks, gaps, and weaknesses. Covered and concealed routes were used to approach enemy areas. Employed indirect fire to support attack. Penetrated enemy defenses. Destroyed equipment and supplies, inflicted casualties, isolated the support base, and blocked reinforcements. The enemy unit was forced to displace.

TASK: Conduct Air Attacks (34-OPFOR-1006)

**CONDITION:** OPFOR elements in the rear area have forwarded the coordinates of enemy facilities/elements. OPFOR aircraft have been dispatched to attack enemy installations or convoys.

**STANDARD:** Support sites, command and control facilities, and/or convoys were located. Attack runs on designated targets were conducted. Enemy equipment, supplies, and vehicles were destroyed and enemy personnel were killed.

ARTEP 34-398-30-MTP

ELEMENTS: EW PLATOON HQ COMPANY THREE C&J PLT HQ COMPANY HEADQUARTERS AIR RECON PLATOON HQ EW PLT HQ

 TASK:
 Defend Unit Position
 (07-3-C212.34-0001)
 (FM 7-7)
 (

**ITERATION:** 

1

	-	_	-	-	-	 ()
COMMANDER/LEADER ASSESSI	MENT:		Т	Р	U	(Circle)

2

3

(FM 7-70)

4

5

М

(Circle)

**CONDITIONS:** The platoon occupies prepared defensive positions. Intelligence reports indicate small opposing force elements have been sighted in the operational area and patrols have increased in sector. Opposing force attacks the platoon. Some iterations of this task should be performed in MOPP4.

**TASK STANDARDS:** Main defensive positions are not over ran by opposing force. The platoon denied enemy penetration of the defensive positions and engaged attacking units forcing enemy withdrawal.

TASK STEPS AND PERFORMANCE MEASURES	GO	NO-GO
<ol> <li>Observation post (OP) personnel detect and correctly identify enemy.</li> <li>a. Report enemy activity before main body is engaged.</li> <li>b. Report using "size, activity, location, unit, time, and equipment" format.</li> </ol>		
<ul> <li>2. Alert unit personnel and occupy fighting positions.</li> <li>a. Actuate alert plan in accordance with unit tactical standing operating procedures.</li> <li>b. Occupy fighting positions within one minute of initial warning.</li> </ul>		
<ul> <li>* 3. Report enemy contact.</li> <li>a. Report enemy contact using "size, activity, location, unit, time, and equipment" format to company headquarters within one minute of contact.</li> <li>b. Render additional situation reports as situation changes.</li> </ul>		
<ul><li>4. OP personnel return to unit's position.</li><li>a. Use covered and concealed routes back to defensive position.</li><li>b. Do not become decisively engaged.</li></ul>		
<ul> <li>* 5. Request indirect fire and/or close air support if available and applicable.</li> <li>a. Initiate call for fire procedure within one minute of target acquisition.</li> <li>b. Adjust fire within 30 seconds of round impact.</li> </ul>		
<ul> <li>6. React to enemy.</li> <li>a. Execute obstacle plan in accordance with the OPORD/FRAGO (for example: detonate demolitions, detonate claymore mines on order, or trigger line).</li> <li>b. Fire organic weapons as enemy comes into range or as ordered.</li> <li>c. Control distribution and rate of fire to ensure a continuous volume of effective fire is placed on the enemy.</li> <li>d. Reposition vehicles, squads, and individuals to alternate and supplementary positions using covered and concealed routes, as needed.</li> <li>e. Initiate final protective fires, if required.</li> <li>f. Direct counterattacks of reserves to eject enemy penetrations, if required.</li> </ul>		

TASK STEPS AND PERFORMANCE MEASURES	GO	NO-GO
<ul> <li>g. Defend position until enemy is repelled or receives orders from higher headquarters to disengage .</li> <li>h. Sustain no friendly casualties due to friendly fire.</li> </ul>		
<ul> <li>7. React to indirect fire.</li> <li>a. Initiate alert by any member yelling, "Incoming." Also alert subordinate elements by other communications means available.</li> <li>b. Seek protection under the overhead cover of fighting positions. If in open, personnel move to fighting position or out of area.</li> <li>c. Move vehicles out of impact area to alternate positions if applicable.</li> </ul>		
<ul> <li>* 8. Reorganize the platoon.</li> <li>a. Reestablish unit chain of command.</li> <li>b. Submit situation report to company commander.</li> <li>c. Cross levels unit to fill critical positions caused by casualties.</li> <li>d. Redistribute ammunition.</li> <li>e. Reoccupy OPs, key weapons, and positions immediately.</li> <li>f. Treat and evacuate casualties as necessary.</li> <li>g. Submit casualty reports.</li> <li>h. Update personnel roster.</li> <li>i. Process Enemy Prisoners of War/captured materials.</li> </ul>		
<ul> <li>* 9. Consolidate platoon.</li> <li>a. Reposition OPs.</li> <li>b. Reestablish communication with elements.</li> <li>c. Reposition personnel.</li> <li>d. Reassign sectors of fire to cover all gaps.</li> <li>e. Implement sleep/alert plan.</li> </ul>		
<ul><li>10. Continue mission.</li><li>a. Continue as soon as tactical situation permits.</li><li>b. Continue on orders from company commander.</li></ul>		

TASK PERFORMANCE / EVALUATION SUMMARY BLOCK							
ITERATION	1	2	3	4	5	М	TOTAL
TOTAL TASK STEPS EVALUATED							
TOTAL TASK STEPS "GO"							
TRAINING STATUS "GO"/"NO-GO"							

# SUPPORTING INDIVIDUAL TASKS

Task Number	Task Title	References
061-283-6003(SL2)	ADJUST INDIRECT FIRE	STP 21-24-SMCT
071-008-0007(SL1)	Engage Targets with an M16A1 or M16A2	STP 21-1-SMCT
	Rifle Using an AN/PAS-13 Series Thermal	
	Sight	
071-010-0006(SL1)	Engage Targets with an M249 Machine Gun	STP 21-1-SMCT
071-022-0015(SL1)	Prepare a Range Card for a Caliber .50 M2	STP 21-1-SMCT
	Machine Gun	
071-100-0003(SL1)	Engage Targets with an M4 or M4A1 Carbine	STP 21-1-SMCT

### SUPPORTING INDIVIDUAL TASKS

Task Number	Task Title	References
071-311-2130(SL1)	Engage Targets with an M203 Grenade	STP 21-1-SMCT
	Launcher	
071-312-4032(SL1)	Prepare a Range Card for an M249 Machine	STP 21-1-SMCT
	Gun	
071-313-3454(SL1)	Engage Targets with a Caliber .50 M2 Machine Gun	STP 21-1-SMCT
071-315-2308(SL1)	Engage Targets with an M16A1 or M16A2 Rifle Using a Night Vision Sight AN/PVS-4	STP 21-1-SMCT
071-325-4407(SL1)	Employ Hand Grenades	STP 21-1-SMCT
071-325-4425(SL1)	Employ an M18A1 Claymore Mine	STP 21-1-SMCT
071-326-0510(SL1)	React to Indirect Fire While Dismounted	STP 21-1-SMCT
071-326-0511(SL1)	React to Flares	STP 21-1-SMCT
071-326-3002(SL1)	React to Indirect Fire While Mounted	STP 21-1-SMCT
071-326-5502(SL2)	Issue a Fragmentary Order	STP 21-24-SMCT
071-326-5505(SL2)	Issue an Oral Operation Order	STP 21-24-SMCT
071-326-5703(SL1)	Construct Individual Fighting Positions	STP 21-1-SMCT
071-326-5704(SL2)	Supervise Construction of a Fighting Position	STP 21-24-SMCT
071-326-5705(SL2)	Establish an Observation Post	STP 21-24-SMCT
071-326-5775(SL4)	Coordinate with an Adjacent Platoon	STP 21-24-SMCT
071-410-0002(SL1)	React to Direct Fire While Mounted	STP 21-1-SMCT
071-430-0002(SL2)	Conduct a Defense by a Squad	STP 21-24-SMCT
071-430-0003(SL3)	Consolidate a Squad Following Enemy Contact While in the Defense	STP 21-24-SMCT
071-430-0004(SL3)	Reorganize a Squad Following Enemy Contact While in the Defense	STP 21-24-SMCT
071-430-0006(SL4)	Conduct a Defense by a Platoon	STP 21-24-SMCT
071-430-0007(SL4)	Consolidate a Platoon Following Enemy	STP 21-24-SMCT
	Contact While in the Defense	
071-430-0008(SL4)	Reorganize a Platoon Following Enemy Contact While in the Defense	STP 21-24-SMCT
805C-PAD-2060(SL2	Report Casualties	STP 21-24-SMCT
850-001-2000(SL2)	Employ Accident Prevention Measures and Risk Mgt Process	STP 21-24-SMCT
850-001-3001(SL3)	Control Mission Safety Hazard	STP 21-24-SMCT
850-001-4001(SL4)	Integrate Risk Mgt Into Platoon	STP 21-24-SMCT

### SUPPORTING COLLECTIVE TASKS: NONE

### **OPFOR TASKS AND STANDARDS**

TASK: Conduct Raid (34-OPFOR-1009)

**CONDITION:** OPFOR element has occupied an objective rally point and has orders to conduct a raid on a rear area base.

**STANDARD:** Enemy forces were surprised. Assaulted enemy support base and accomplished assigned tasks. Specified equipment and supplies were destroyed. Decisive engagement was avoided. All personnel were withdrawn from the area within the prescribed time. The collected intelligence data satisfied the Priority Intelligence Requirements.

### **TASK:** Attack (34-OPFOR-1010)

**CONDITION:** Enemy rear area support base has been located. PIR's and other intelligence requirements have been obtained by OPFOR patrols. Element has automatic and anti-armor weapons, and light mortars. Element is approximately the size of two platoons.

**STANDARD:** An attack plan was developed. An attack was initiated using a scheme of maneuver that exploited enemy flanks, gaps, and weaknesses. Covered and concealed routes were used to approach enemy areas. Employed indirect fire to support attack. Penetrated enemy defenses. Destroyed equipment and supplies, inflicted casualties, isolated the support base, and blocked reinforcements. The enemy unit was forced to displace.

TASK: Conduct Air Attacks (34-OPFOR-1006)

**CONDITION:** OPFOR elements in the rear area have forwarded the coordinates of enemy facilities/elements. OPFOR aircraft have been dispatched to attack enemy installations or convoys.

**STANDARD:** Support sites, command and control facilities, and/or convoys were located. Attack runs on designated targets were conducted. Enemy equipment, supplies, and vehicles were destroyed and enemy personnel were killed.

TASK: Gather Intelligence (34-OPFOR-1008)

**CONDITION:** OPFOR elements, operating in the rear area, are planning attacks on enemy bases. Information is needed before plans are finalized.

**STANDARD:** All Priority Intelligence Requests and other intelligence requirements were identified. Passed through any outpost, defensive wire, or warning device undetected. Moved to an observation point that offered cover and concealment and was close enough to gather required information. Gathered data which answered intelligence requirements. Withdrew from area undetected. All information of value was reported to OPFOR headquarters.

TASK: Disrupt Enemy Movement and Operations Using Tactical Nuclear Weapons (34-OPFOR-1002)

**CONDITION:** Orders have been received to use tactical nuclear weapons in the enemy's rear. Key locations have been identified.

**STANDARD:** Tactical nuclear missiles were delivered on target. Movement of equipment and supplies was disrupted or delayed to forward areas. Enemy equipment and supplies were destroyed. A high rate of nuclear casualties was inflicted among enemy troops.

TASK: Conduct Aerial Reconnaissance (34-OPFOR-1007)

**CONDITION:** OPFOR HQ requires intelligence on the location and identification of enemy elements. Aircraft is dispatched to take photographs and conduct a visual inspection of enemy area.

**STANDARD:** Located and photographed enemy positions in assigned sectors, to include: support and storage bases and command and control facilities. Visual checks were conducted when possible. The enemy was not engaged. Priority Intelligence Requests and other Information Requirements were reported to OPFOR HQ.

**TASK:** Disrupt Enemy Movement and Operations Using Persistent and Non-Persistent Chemical Weapons (34-OPFOR-1001)

**CONDITION:** Conventional artillery weapons or aircraft are available to deliver chemical weapons. Routes and key bases in the rear area have been selected. **STANDARD:** Chemical agents were delivered into targeted areas. The movement of enemy supplies and equipment to forward areas was delayed by disrupting command and control systems. Enemy movement was successfully channeled into predesignated ambush areas. Enemy supplies and equipment were contaminated. A high rate of casualties were inflicted on enemy forces.

**TASK:** Disrupt Friendly Defensive Operations (34-OPFOR-1014)

**CONDITION:** Friendly forces are establishing local defensive positions and obstacles. OPFOR element receives orders to harass and disrupt these efforts. OPFOR has offensive air support and NBC weapons available.

**STANDARD:** OPFOR element located and penetrated friendly positions and caused a halt or disruption in work being completed on defenses.

TASK: Maintain Contact (34-OPFOR-1011)

**CONDITION:** OPFOR element is tactically engaged with enemy base defense forces. Enemy forces are withdrawing under pressure.

**STANDARD:** The enemy forces were engaged decisively. As the enemy withdrew, the unit or force advanced maintaining contact.

TASK: Conduct Sniper Operations (34-OPFOR-1005)

**CONDITION:** OPFOR element has received a sniper mission from headquarters. Snipers are assigned missions in the enemy rear area along major supply routes and near support sites.

**STANDARD:** Infiltrated enemy area of operations and set up a well concealed location. Vehicle drivers or personnel on foot were engaged with short bursts of semiautomatic fire. Selected targets were killed or wounded. Prevented position from being discovered and evacuated the area without being detected. Results of the operation were reported to OPFOR headquarters.

TASK: Conduct Electronic Warfare (34-OPFOR-1012)

**CONDITION:** OPFOR employs collection and direction finding assets (ground and air), to monitor and locate enemy forces.

**STANDARD:** The positions of enemy command, intelligence, and logistics units were located. The locations of the positions were forwarded to OPFOR headquarters. Jamming signals were used against enemy radio receivers. Enemy radio nets were monitored and all information of intelligence value was reported to OPFOR HQ.

ELEMENTS: THREE C&J PLT HQ EW PLT HQ AIR RECON PLATOON HQ EW PLATOON HQ COMPANY HEADQUARTERS COMPANY

 TASK:
 Establish Unit Defense
 (07-3-C219.34-0001)

 (FM 7-8)
 (FM 7-7)

ITERATION:	1	2	3	4	5	М	(Circle)
COMMANDER/LEADER ASSESSI	MENT:		т	Р	U		(Circle)

(FM 7-70)

**CONDITIONS:** The platoon has received an operations order/fragmentary order with a mission to occupy part of a larger unit's defensive sector or is isolated and must provide its own security/defense. The platoon may be opposed by as much as a motorized rifle company. Some iterations of this task are performed in mission oriented protective posture-4 (MOPP-4). Some iterations of this task should be performed in MOPP4.

**TASK STANDARDS:** The platoon completed all preparations for the defense not later than the time specified in the order and was not surprised by the enemy. The time required to prepare is increased when conducting this task in mission oriented protective posture-4.

TASK STEPS AND PERFORMANCE MEASURES	GO	NO-GO
<ul> <li>* 1. Perform a reconnaissance of the tentative defensive position. <ul> <li>a. Search area to ensure it is free of enemy, mines, and booby traps.</li> <li>b. Establish local security.</li> <li>c. Survey area for nuclear, biological, and chemical contamination.</li> <li>d. Designate sectors and general locations for operations, vehicles, automatic weapons, and antiarmor weapons based on mission, equipment, terrain, troops-time and civilian considerations.</li> </ul></li></ul>		
<ol> <li>Designated security or Observation Post (OP) team[s] move to assigned position[s].</li> <li>* NOTE: At night, the designation of positions must be more exact than during daylight. Leaders may reconnoiter the area first, position the OPs, and then have the guides bring other members into position.         <ul> <li>a. Emplace the chemical alarm system within five minutes of occupying the observation post.</li> <li>b. Position the OP within range of supporting small-arms fire.</li> <li>c. Provide cover and concealment for OP personnel.</li> <li>d. Designate covered and concealed routes to and from OP(s).</li> <li>e. Establish communications from the OP to unit command post (primary means should be wire; supplemented by messenger and radio).</li> <li>f. Disseminate locations of all friendly personnel in sector.</li> </ul> </li> </ol>		
<ul> <li>* 3. Designate targets to support OP(s).</li> <li>a. Identify Target Reference Points.</li> <li>b. Include OP targets within fire plan.</li> <li>4. OP team(s) provides early warning.</li> <li>a. Provide continuous early warning out to a range that warns of enemy observation, direct fire, or assault on the main body.</li> <li>b. Detect all enemy activity within the vicinity of the unit position.</li> </ul>		

TASK STEPS AND PERFORMANCE MEASURES	GO	NO-GO
c. Adjust illumination or high explosive rounds on enemy targets.		
d. Emplace expedient early warning devices before dark, if possible.		
e. Demonstrate correct use of current challenge and password.		
f. Select alternate OP sites when required due to changing visibility or enemy		
activity.		
* 5. Designates primary, alternate, and supplementary fighting positions for key		
weapons/vehicles, while emplacing the rest of the platoon.		
a. Position machine guns to obtain grazing fire along the most likely		
dismounted avenue of approach.		
b. Position antiarmor weapons to cover likely armor avenues of approach or		
assigned engagement area.		
<ul> <li>Ensure positions are mutually supporting along armor and dismounted infantry avenues of approach.</li> </ul>		
d. Position M203 grenade launchers to cover dead space in terrain outside		
hand-grenade range.		
<ul> <li>* 6. Place fighting positions to engage targets in designated sectors of fire covering the most dangerous avenues of approach first.</li> </ul>		
a. Determine sector of fire based on the type and range of the weapon.		
b. Assign all personnel to a fighting position.		
<ul> <li>* 7. Coordinate/contact adjacent units.</li> <li>a. Establish boundary responsibilities.</li> </ul>		
b. Discover and eliminate any gaps in defensive sector.		
c. Ensure observation and fires overlap.		
8. Occupy defensive position.		
* NOTE: Establish task priorities. Normally these are in the unit standing operating		
procedures, but can be modified as needed (based on mission, equipment, terrain,		
troops-time and civilian considerations) by the platoon leader or the company commander.		
a. Physically occupy assigned positions.		
b. Physically reconnoiter in front of each position to become familiar with the		
terrain, locate dead space, and to view the terrain from the enemy		
perspective.		
c. Prepare and forward crew-served weapons range cards to the squad leader		
within 15 minutes of positioning.		
d. Install aiming stakes.		
e. Clear fields of fire.		
f. Emplace obstacles in accordance with company obstacle plan.		
<ul> <li>g. Dig fighting positions to armpit depth with 18 inches of parapet.</li> </ul>		
h. Construct overhead cover for fighting position.		
i. Camouflage positions/vehicles from aerial and ground observation. Ensure		
fighting positions cannot be detected from a distance of more than 35 meters from the front of the position.		
j. Stockpile ammunition, food, and water.		
k. Construct alternate and supplementary positions.		
I. Ensure all platoon members know the platoon command post location.		
<ul> <li>* 9. The fire support team or forward observer plans for the employment of indirect fires.</li> </ul>		
a. Plan fires along enemy avenues of approach.		
b. Plan fires at known or likely enemy positions.		
c. Plan final protective fires.		

TASK STEPS AND PERFORMANCE MEASURES	GO	NO-GO
d. Register and adjust target reference points (if available and the situation		
permits).		
10. The radio telephone operator establishes communications.		
a. Use wire as primary communications if available.		
<ul> <li>Ensure platoon/company command post has communications with operations, higher and subordinate leaders, adjacent units, and fire support.</li> </ul>		
c. Conduct periodic communications checks to ensure all communications are		
operational.		
d. Plan and provide alternate means of communications.		
*11. Prepare sector sketch.		
a. Identify the main terrain features and the range to them.		
b. Identify location of squad fighting positions.		
<ul> <li>c. Indicate primary and secondary sectors of fire for each position.</li> <li>d. Identify the weapon type and the fire control measures for each position</li> </ul>		
(final protective fire, principal direction of fire, final protective line).		
e. Identify location of OPs and squad leader's position.		
f. Mark dead space on sketch.		
g. Identify location of obstacles.		
<ul> <li>h. Indicate direction of north.</li> <li>i. Forward a copy of the sector sketch to the platoon leader within 30 minutes</li> </ul>		
of being assigned a sector.		
*12. Prepare a platoon sector sketch.		
a. Indicate the platoon sector or engagement area.		
b. Denote squad positions (primary, alternate, and supplementary) and		
sectors of fire.		
<ul> <li>Indicate locations of vehicles, antiarmor, and automatic weapons positions with the primary sectors of fire, final protective line, or principal direction of</li> </ul>		
fire for primary vehicle weapons system, automatic weapons, and target		
reference points.		
d. Identify location of OPs and patrol routes [if any have been planned].		
<ul> <li>e. Indicate maximum engagement lines for primary weapon systems.</li> <li>f. Identify location of indirect fire targets and final protective fires (if any have</li> </ul>		
been allocated).		
g. Indicate direction of north.		
h. Place unit identification up to company level.		
i. Indicate date-time group.		
j. Identify position of the platoon command post.		
<ul> <li>Forward a copy of the platoon sketch to the company commander within one hour of assigning squad leaders sectors.</li> </ul>		
<ol> <li>Continue to improve defensive positions.</li> <li>a. Improve in accordance with standing operating procedures work priorities.</li> </ol>		
b. Improve as directed by higher headquarters.		

TASK PERFORMANCE / EVALUATION SUMMARY BLOCK							
ITERATION	1	2	3	4	5	м	TOTAL
TOTAL TASK STEPS EVALUATED							
TOTAL TASK STEPS "GO"							
TRAINING STATUS "GO"/"NO-GO"							

### SUPPORTING INDIVIDUAL TASKS

Task Number	Task Title	References
052-191-1361(SL1)	CAMOUFLAGE YOURSELF AND YOUR INDIVIDUAL EQUIPMENT	STP 21-1-SMCT
052-191-1362(SL1)	CAMOUFLAGE EQUIPMENT	STP 21-1-SMCT
052-195-3066(SL3)	DIRECT CONSTRUCTION OF	STP 21-24-SMCT
	NONEXPLOSIVE OBSTACLES	
061-283-6003(SL2)	ADJUST INDIRECT FIRE	STP 21-24-SMCT
071-022-0015(SL1)	Prepare a Range Card for a Caliber .50 M2	STP 21-1-SMCT
	Machine Gun	
071-030-0002(SL1)	Prepare a Range Card for an MK19 Machine	STP 21-1-SMCT
074 040 4000(014)	Gun Branara a Danara Card far an M240 Mashina	
071-312-4032(SL1)	Prepare a Range Card for an M249 Machine Gun	STP 21-1-SMCT
071-325-4407(SL1)	Employ Hand Grenades	STP 21-1-SMCT
071-325-4425(SL1)	Employ an M18A1 Claymore Mine	STP 21-1-SMCT
071-326-0513(SL1)	Select Temporary Fighting Positions	STP 21-1-SMCT
071-326-5703(SL1)	Construct Individual Fighting Positions	STP 21-1-SMCT
071-326-5704(SL2)	Supervise Construction of a Fighting Position	STP 21-24-SMCT
071-326-5705(SL2)	Establish an Observation Post	STP 21-24-SMCT
071-326-5775(SL4)	Coordinate with an Adjacent Platoon	STP 21-24-SMCT
071-331-0804(SL1)	Perform Surveillance Without the Aid of	STP 21-1-SMCT
	Electronic Devices	
071-430-0002(SL2)	Conduct a Defense by a Squad	STP 21-24-SMCT
071-430-0006(SL4)	Conduct a Defense by a Platoon	STP 21-24-SMCT
071-710-0006(SL1)	Plan Use of Night Vision Devices	STP 21-1-SMCT
071-720-0015(SL3)	Conduct an Area Reconnaissance by a Platoon	STP 21-24-SMCT
113-600-2001(SL1)	Communicate Via a Tactical Telephone	STP 21-1-SMCT
159-200-2020(SL4)	Integrate threat capabilities into mission	STP 21-24-SMCT
	planning.	
191-380-0109(SL4)	PLAN PATROL ACTIVITIES	STP 21-24-SMCT
850-001-2000(SL2)	Employ Accident Prevention Measures and Risk Mgt Process	STP 21-24-SMCT
850-001-3001(SL3)	Control Mission Safety Hazard	STP 21-24-SMCT
850-001-4001(SL4)	Integrate Risk Mgt Into Platoon	STP 21-24-SMCT

### SUPPORTING COLLECTIVE TASKS: NONE

### **OPFOR TASKS AND STANDARDS**

TASK: Conduct Raid (34-OPFOR-1009)

**CONDITION:** OPFOR element has occupied an objective rally point and has orders to conduct a raid on a rear area base.

**STANDARD:** Enemy forces were surprised. Assaulted enemy support base and accomplished assigned tasks. Specified equipment and supplies were destroyed. Decisive engagement was avoided. All personnel were withdrawn from the area within the prescribed time. The collected intelligence data satisfied the Priority Intelligence Requirements.

**TASK:** Gather Intelligence (34-OPFOR-1008)

**CONDITION:** OPFOR elements, operating in the rear area, are planning attacks on enemy bases. Information is needed before plans are finalized.

**STANDARD:** All Priority Intelligence Requests and other intelligence requirements were identified. Passed through any outpost, defensive wire, or warning device undetected. Moved to an observation point that offered cover and concealment and was close enough to gather required information. Gathered data which answered intelligence requirements. Withdrew from area undetected. All information of value was reported to OPFOR headquarters.

TASK: Disrupt Enemy Movement and Operations Using Tactical Nuclear Weapons (34-OPFOR-1002)

**CONDITION:** Orders have been received to use tactical nuclear weapons in the enemy's rear. Key locations have been identified.

**STANDARD:** Tactical nuclear missiles were delivered on target. Movement of equipment and supplies was disrupted or delayed to forward areas. Enemy equipment and supplies were destroyed. A high rate of nuclear casualties was inflicted among enemy troops.

TASK: Conduct Aerial Reconnaissance (34-OPFOR-1007)

**CONDITION:** OPFOR HQ requires intelligence on the location and identification of enemy elements. Aircraft is dispatched to take photographs and conduct a visual inspection of enemy area.

**STANDARD:** Located and photographed enemy positions in assigned sectors, to include: support and storage bases and command and control facilities. Visual checks were conducted when possible. The enemy was not engaged. Priority Intelligence Requests and other Information Requirements were reported to OPFOR HQ.

**TASK:** Disrupt Enemy Movement and Operations Using Persistent and Non-Persistent Chemical Weapons (34-OPFOR-1001)

**CONDITION:** Conventional artillery weapons or aircraft are available to deliver chemical weapons. Routes and key bases in the rear area have been selected.

**STANDARD:** Chemical agents were delivered into targeted areas. The movement of enemy supplies and equipment to forward areas was delayed by disrupting command and control systems. Enemy movement was successfully channeled into predesignated ambush areas. Enemy supplies and equipment were contaminated. A high rate of casualties were inflicted on enemy forces.

TASK: Maintain Contact (34-OPFOR-1011)

**CONDITION:** OPFOR element is tactically engaged with enemy base defense forces. Enemy forces are withdrawing under pressure.

**STANDARD:** The enemy forces were engaged decisively. As the enemy withdrew, the unit or force advanced maintaining contact.

TASK: Attack (34-OPFOR-1010)

**CONDITION:** Enemy rear area support base has been located. PIR's and other intelligence requirements have been obtained by OPFOR patrols. Element has automatic and anti-armor weapons, and light mortars. Element is approximately the size of two platoons.

**STANDARD:** An attack plan was developed. An attack was initiated using a scheme of maneuver that exploited enemy flanks, gaps, and weaknesses. Covered and concealed routes were used to approach enemy areas. Employed indirect fire to support attack. Penetrated enemy defenses. Destroyed equipment and supplies, inflicted casualties, isolated the support base, and blocked reinforcements. The enemy unit was forced to displace.

### ELEMENTS: EW PLT HQ FOUR ELEC WARFARE TMS THREE C&J PLT HQ THREE TRANS/ANAL TMS COMM SECTION

**TASK:** Install/Operate/Maintain Frequency Modulated Radio Retransmission Station (11-5-0104.34-0001)

( <u>FM 24-18)</u> (FM 24-19) (FM 24-35-1) (TM 11-5820-401-10-1)	(FM 11-32) (FM 24-33) (FM 3-4) (TM 11-5820-401-1	2)		(F	M 20-3 M 24-3 M 3-5)	ý 5)		
ITERATION:		1	2	3	4	5	М	(Circle)
COMMANDER/L	EADER ASSESSME	NT:		т	Р	U		(Circle)

**CONDITIONS:** Team is deployed in accordance with operations order. A general area has been assigned for setup of the retransmission station. Some iterations of this task should be performed in MOPP4.

**TASK STANDARDS:** The frequency modulated retransmission team installed and operated the system in accordance with times in the operation plan/operation order. Performance in MOPP-4 increases time required to complete the task.

TASK STEPS AND PERFORMANCE MEASURES	GO	NO-GO
SAFETY NOTE: Follow all appropriate safety guidelines and regulations. All appropriate safety guidelines and regulations will be followed. ALL COMMANDERS WHO USE THE OE-254/RC-292 ANTENNA FAMILIES MUST COMPLY WITH THE FOLLOWING:		
<ol> <li>Follow procedures outlined in TM 11-5985-357-13. Wear protective equipment when erecting and assembling the antennas (eye goggles, helmet, gloves).</li> <li>Install element tip protectors (NSN: 5985-00-930-7223) or other suitable tip caps including locally modified tennis balls, rubber tubing, and so forth, over the tip ends as authorized in CECOM Message 031800Z Feb 89.</li> <li>Prohibit unauthorized modifications (that is, the use of camouflage poles in lieu of the OE-254 mast sections).</li> <li>Prohibit raising the antenna past its maximum safe height.</li> <li>Inspect all OE-254 antenna masts for the presence of "through" cracks around the notch before and after erection. Remove all antenna masts from service if "through" cracks of 1 inch or greater are identified and order replacement part for these masts.</li> <li>Use a gin pole or other suitable device to lift the antenna feed cone with elements off the ground to erect. This will reduce the stress placed on the antenna during erection.</li> <li>Do not place an individual under the antenna during the erection process.</li> <li>place the notches on the backside of the antenna.</li> </ol>		
<ul> <li>* 1. Team chief selects site for equipment placement.</li> <li>a. Select site for antenna.</li> <li>b. Ensure location provides the best cover and concealment possible.</li> <li>c. Ensure location provides the best possible physical security.</li> <li>d. Ensure location has access to at least one escape route.</li> </ul>		

TASK STEPS AND PERFORMANCE MEASURES	GO	NO-GO
<ul> <li>Establish/maintain physical security/control of communications security materials and documents containing essential elements of friendly information.</li> </ul>		
<ul> <li>2. Team installs and operates a secure retransmission station.</li> <li>a. Perform before operations preventive maintenance checks and services.</li> <li>b. Set assigned frequencies.</li> <li>c. Check installation of secure equipment.</li> <li>d. Load variables in secure equipment.</li> <li>e. Initiate secure voice procedures.</li> <li>f. Establish communications with distant stations.</li> <li>g. Establish two-way retransmission.</li> </ul>		
<ul> <li>3. The Team installs generator set if required. <ul> <li>a. Conduct pre operational checks.</li> <li>b. Ground generator.</li> <li>c. Establish fuel point.</li> <li>d. Establish fire point.</li> <li>e. Start generator.</li> <li>f. Accomplish transition to generator power without unnecessary interruption of communications.</li> <li>g. Attempt to reduce generator noise by sandbagging or other appropriate means.</li> </ul> </li> </ul>		
<ul> <li>4. The team extends the range of the retrans station if required.</li> <li>a. Select site for antenna installation.</li> <li>b. Assemble antenna components.</li> <li>c. When using RC-292 antenna, ensure the number of antenna sections used for the radiating and ground plane elements conform to the operating frequency.</li> <li>d. Erect antenna using team method.</li> <li>e. Accomplish the transmission from whip to RC-292/OE-254 antenna without unnecessary interruption of service.</li> </ul>		
<ul> <li>5. The team employs preventive electronic counter countermeasures procedures. <ul> <li>a. Transmit quickly and precisely.</li> <li>b. Use low power when possible.</li> <li>c. Use antenna with shortest feasible range.</li> <li>d. Select site that will mask signal from enemy interception.</li> <li>e. Use proper radio telephone operator procedures.</li> <li>f. Encrypt all essential elements of friendly information category data.</li> <li>g. Authenticate when using non secure communications means.</li> </ul> </li> </ul>		
<ul> <li>6. The team implements remedial electronic counter countermeasures techniques. <ul> <li>a. Recognize jamming/interface.</li> <li>b. Determine if interference is from internal or external source.</li> <li>c. Determine if interference is intentional or unintentional.</li> <li>d. Notify immediate supervisor of suspected jamming.</li> <li>e. Continue to operate.</li> <li>f. Increase transmitter power.</li> <li>g. Reroute traffic using alternate means.</li> <li>h. Relocate antenna.</li> <li>i. Request changes of frequency.</li> <li>j. Submit MIJI FEEDER voice template message report.</li> </ul> </li> </ul>		

TASK PERFORMANCE / EVALUATION SUMMARY BLOCK							
ITERATION	1	2	3	4	5	М	TOTAL
TOTAL TASK STEPS EVALUATED							
TOTAL TASK STEPS "GO"							
TRAINING STATUS "GO"/"NO-GO"							

#### SUPPORTING INDIVIDUAL TASKS

Task Number	Task Title	References
113-571-1022	PERFORM VOICE COMMUNICATIONS	STP 21-1-SMCT
113-573-8006	USE AN AUTOMATED SIGNAL OPERATION INSTRUCTION (SOI)	STP 21-24-SMCT
113-637-2001(SL1)	Communicate via a Tactical Radio	STP 21-1-SMCT
850-001-2000(SL2)	Employ Accident Prevention Measures and Risk Mgt Process	STP 21-24-SMCT
850-001-3001(SL3) 850-001-4001(SL4)	Control Mission Safety Hazard Integrate Risk Mgt Into Platoon	STP 21-24-SMCT STP 21-24-SMCT

### SUPPORTING COLLECTIVE TASKS: NONE

### **OPFOR TASKS AND STANDARDS**

**TASK:** Conduct Electronic Warfare (34-OPFOR-1012)

**CONDITION:** OPFOR employs collection and direction finding assets (ground and air), to monitor and locate enemy forces.

**STANDARD:** The positions of enemy command, intelligence, and logistics units were located. The locations of the positions were forwarded to OPFOR headquarters. Jamming signals were used against enemy radio receivers. Enemy radio nets were monitored and all information of intelligence value was reported to OPFOR HQ.

**TASK:** Disrupt Enemy Movement and Operations Using Persistent and Non-Persistent Chemical Weapons (34-OPFOR-1001)

**CONDITION:** Conventional artillery weapons or aircraft are available to deliver chemical weapons. Routes and key bases in the rear area have been selected.

**STANDARD:** Chemical agents were delivered into targeted areas. The movement of enemy supplies and equipment to forward areas was delayed by disrupting command and control systems. Enemy movement was successfully channeled into predesignated ambush areas. Enemy supplies and equipment were contaminated. A high rate of casualties were inflicted on enemy forces.

TASK: Conduct Hasty Ambush (34-OPFOR-1003)

**CONDITION:** OPFOR element is moving in a concealed area when an enemy element is reported moving along an adjacent route.

**STANDARD:** The ambush site was prepared before the arrival of enemy element. The enemy force was surprised and casualties were inflicted within the designated kill zone. Delayed enemy march element from reaching its specified destination. Withdrew, on order, within two minutes of ambush initiation. Reported results of mission to headquarters.

**TASK:** Conduct Air Attacks (34-OPFOR-1006)

**CONDITION:** OPFOR elements in the rear area have forwarded the coordinates of enemy facilities/elements. OPFOR aircraft have been dispatched to attack enemy installations or convoys.

**STANDARD:** Support sites, command and control facilities, and/or convoys were located. Attack runs on designated targets were conducted. Enemy equipment, supplies, and vehicles were destroyed and enemy personnel were killed.

ELEMENTS: COMPANY HEADQUARTERS COMM SECTION THREE C&J PLT HQ THREE TRANS/ANAL TMS THREE VOICE COLL TMS THREE HF/VHF ECM TMS FIVE EW TEAMS FOUR ELEC WARFARE TMS ANALYSIS SECTION AIR RECON PLATOON HQ MSN PLANNING ELEMENT TWO GROUND CONTROL EL LAUNCH/RECOVERY SEC EW PLATOON HQ EW PLT HQ

**TASK:** Operate/Maintain/Troubleshoot Platform with Appliqué, Precision Lightweight GPS Receiver (PLGR) and SINCGARS System Improvement Program (SIP) (11-5-0201.34-0001)

	SAINO Oysteini impit	Svement i logiani (	, iii)	(11.0	0201.	04 000	,,		
( <u>FM 24-19</u> )		(FM 11-50)			(F	M 20-3	3)		
(FM 24-35)		(FM 24-35-1)			(F	M 25-1	00)		
(FM 3-4)		(FM 3-5)			,		,		
	ITERATION:		1	2	3	4	5	М	(Circle)
	COMMANDER/LI	EADER ASSESSM	ENT:		т	Р	U		(Circle)

**CONDITIONS:** The unit has been deployed. The platform/communication team has been directed to support the maneuver command post with communications. Team has all required hardware and software plus ancillary equipment needed to provide support. Signal operating instructions/signal supplemental instructions and communications security materials are on hand and current. Some iterations of this task should be performed in MOPP4.

**TASK STANDARDS:** Crew/operator successfully initialized and was operating the radios and platform components in a planned network within 30 minutes. Crew/operator demonstrated knowledge of currently accepted troubleshooting procedures. Appliqué and radio set problems were located and minor repairs were completed within five minutes. For problems that were outside the capability of the crew/operator, crew/operator called unit maintenance within eight to 10 minutes of problem/fault discovery. Performance in mission oriented protective posture-4 increases the time required to complete the task.

TASK STEPS AND PERFORMANCE MEASURES	GO	NO-GO
SAFETY: Follow all appropriate safety guidelines and regulations. NOTE: Sequence of start-up procedures may vary, depending on platform configuration and software being used.		
<ol> <li>initialize the Appliqué.         <ul> <li>a. Perform visual inspection.</li> <li>(1) Check for loose hardware, dents, cracks, and scratches on computer and keyboard.</li> <li>(2) Check for cracks and scratches on monitor glass.</li> <li>(3) Check for broken or missing keys on keyboard.</li> <li>(4) Check cables for frayed or broken wires.</li> <li>(5) Check connectors for cracked shells, missing parts, and corrosion.</li> <li>b. Perform mechanical inspection.</li> <li>(1) Press keys to ensure they can be depressed and don't stick.</li> </ul> </li> </ol>		

TASK STEPS AND PERFORMANCE MEASURES	GO	NO-GO
<ul> <li>(2) Manipulate track ball to ensure it is operable.</li> <li>(3) Make sure air vents are not blocked.</li> <li>c. Turn power switch to ON.</li> <li>d. Perform enhanced position location and reporting system start-up procedures in accordance with user's guide for software version being employed.</li> <li>e. Check communication status in accordance with user's guide and software</li> </ul>		
version being used. 2. Install the precision lightweight global positioning system receiver.		
<ul> <li>a. Inventory and inspect components.</li> <li>b. Perform preventive maintenance checks and services on precision lightweight global positioning system receiver.</li> <li>c. Install memory battery (if not already installed), then install primary batteries.</li> </ul>		
<ul> <li>Connect EXT antenna cable to precision lightweight global positioning system receiver antenna connector.</li> </ul>		
<ul> <li>Connect precision lightweight global positioning system receiver/Appliqué interface cable to precision lightweight global positioning system receiver interface port connector.</li> </ul>		
<ul> <li>f. Connect EXT PWR cable to precision lightweight global positioning system receiver power connector.</li> <li>g. Ensure all connectors are properly connected and cables are routed to prevent damage.</li> </ul>		
<ul> <li>h. Power up vehicle.</li> <li>i. Turn precision lightweight global positioning system receiver on.</li> <li>j. Observe precision lightweight global positioning system receiver self-test and comply with user guide for software version being employed.</li> <li>k. Set up precision lightweight global positioning system receiver, if required.</li> <li>l. Enter current position, if required.</li> <li>m. Load communications security variables, if required.</li> </ul>		
<ol><li>Use the ANCD to load communications security variables into the precision lightweight global positioning system receiver.</li></ol>		
<ol><li>Use the ANCD to load communications security variables into the single channel ground and airborne radio system SIP.</li></ol>		
<ol> <li>Implement Appliqué troubleshooting procedures in accordance with user's guide for software version being used.</li> </ol>		
<ol><li>Implement troubleshooting procedures for single channel ground and airborne radio system SIP (w/INC) in accordance with operator's guide for the radio.</li></ol>		

TASK PERFORMANCE / EVALUATION SUMMARY BLOCK								
ITERATION	1	2	3	4	5	м	TOTAL	
TOTAL TASK STEPS EVALUATED								
TOTAL TASK STEPS "GO"								
TRAINING STATUS "GO"/"NO-GO"								

### SUPPORTING INDIVIDUAL TASKS

Task Number	Task Title	References
071-329-1006(SL1)	Navigate from One Point on the Ground to	STP 21-1-SMCT
	Another Point While Dismounted	
071-329-1030(SL1)	Navigate from One Point on the Ground to	STP 21-1-SMCT
	Another Point While Mounted	
091-CLT-4029(SL2)	Supervise Preventive Maintenance Checks	STP 21-24-SMCT
	and Services (PMCS)	
850-001-2000(SL2)	Employ Accident Prevention Measures and	STP 21-24-SMCT
	Risk Mgt Process	
850-001-3001(SL3)	Control Mission Safety Hazard	STP 21-24-SMCT
850-001-4001(SL4)	Integrate Risk Mgt Into Platoon	STP 21-24-SMCT

### SUPPORTING COLLECTIVE TASKS: NONE

#### **OPFOR TASKS AND STANDARDS**

TASK: Conduct Electronic Warfare (34-OPFOR-1012)

**CONDITION:** OPFOR employs collection and direction finding assets (ground and air), to monitor and locate enemy forces.

**STANDARD:** The positions of enemy command, intelligence, and logistics units were located. The locations of the positions were forwarded to OPFOR headquarters. Jamming signals were used against enemy radio receivers. Enemy radio nets were monitored and all information of intelligence value was reported to OPFOR HQ.

**TASK:** Disrupt Enemy Movement and Operations Using Tactical Nuclear Weapons (34-OPFOR-1002)

**CONDITION:** Orders have been received to use tactical nuclear weapons in the enemy's rear. Key locations have been identified.

**STANDARD:** Tactical nuclear missiles were delivered on target. Movement of equipment and supplies was disrupted or delayed to forward areas. Enemy equipment and supplies were destroyed. A high rate of nuclear casualties was inflicted among enemy troops.

**TASK:** Disrupt Enemy Movement and Operations Using Persistent and Non-Persistent Chemical Weapons (34-OPFOR-1001)

**CONDITION:** Conventional artillery weapons or aircraft are available to deliver chemical weapons. Routes and key bases in the rear area have been selected.

**STANDARD:** Chemical agents were delivered into targeted areas. The movement of enemy supplies and equipment to forward areas was delayed by disrupting command and control systems. Enemy movement was successfully channeled into predesignated ambush areas. Enemy supplies and equipment were contaminated. A high rate of casualties were inflicted on enemy forces.

TASK: Conduct Hasty Ambush (34-OPFOR-1003)

**CONDITION:** OPFOR element is moving in a concealed area when an enemy element is reported moving along an adjacent route.

**STANDARD:** The ambush site was prepared before the arrival of enemy element. The enemy force was surprised and casualties were inflicted within the designated kill zone. Delayed enemy march element from reaching its specified destination. Withdrew, on order, within two minutes of ambush initiation. Reported results of mission to headquarters.

**TASK:** Conduct Air Attacks (34-OPFOR-1006)

**CONDITION:** OPFOR elements in the rear area have forwarded the coordinates of enemy facilities/elements. OPFOR aircraft have been dispatched to attack enemy installations or convoys.

**STANDARD:** Support sites, command and control facilities, and/or convoys were located. Attack runs on designated targets were conducted. Enemy equipment, supplies, and vehicles were destroyed and enemy personnel were killed.

**ELEMENTS: COMPANY HEADQUARTERS** THREE C&J PLT HQ EW PLT HQ **EW PLATOON HQ** COMPANY THREE TRANS/ANAL TMS AIR RECON PLATOON HQ **TASK:** Process Captured Documents and Equipment (19-3-3105.34-0001) (STANAG 2084) (AR 380-20) (STP 34-97B14-SM-TG) **ITERATION:** 1 2 3 4 5 Μ (Circle)

COMMANDER/LEADER ASSESSMENT: T P U (Circle)

**CONDITIONS:** Enemy equipment and documents have been captured. Some iterations of this task should be performed in MOPP4.

**TASK STANDARDS:** The element processed all captured documents and equipment based on disposition instructions within the time standards established by higher headquarters.

TASK STEPS AND PERFORMANCE MEASURES	GO	NO-GO
<ol> <li>Tag all captured documents and equipment.         <ul> <li>Annotate type of document or equipment (for example, maps, photos, rifles, or radios).</li> <li>Annotate date and time of capture.</li> <li>Annotate place of capture (grid coordinates).</li> <li>Annotate capturing unit.</li> <li>Annotate circumstances of capture.</li> <li>Annotate prisoner's name (if taken from enemy prisoners of war).</li> </ul> </li> </ol>		
<ul> <li>* 2. Report capture of documents or equipment to higher headquarters.</li> <li>a. Report type of document or equipment.</li> <li>b. Report date and time of capture.</li> <li>c. Report capturing unit.</li> <li>d. Report place of capture (grid coordinates).</li> </ul>		
<ul> <li>3. Dispose of documents and equipment according to guidance from higher headquarters.</li> <li>a. Destroy, secure, evacuate, or abandon the equipment.</li> <li>b. Evacuate documents through the chain of command to intelligence personnel.</li> </ul>		

TASK PERFORMANCE / EVALUATION SUMMARY BLOCK							
ITERATION	1	2	3	4	5	м	TOTAL
TOTAL TASK STEPS EVALUATED							
TOTAL TASK STEPS "GO"							
TRAINING STATUS "GO"/"NO-GO"							

"\*" indicates a leader task step.

#### SUPPORTING INDIVIDUAL TASKS

Task Number	Task Title	References
301-371-1000(SL1)	REPORT INTELLIGENCE INFORMATION	STP 21-1-SMCT
301-371-1200(SL2)	PROCESS CAPTURED MATERIEL	STP 21-24-SMCT
850-001-2000(SL2)	Employ Accident Prevention Measures and	STP 21-24-SMCT
	Risk Mgt Process	
850-001-3001(SL3)	Control Mission Safety Hazard	STP 21-24-SMCT
850-001-4001(SL4)	Integrate Risk Mgt Into Platoon	STP 21-24-SMCT

#### SUPPORTING COLLECTIVE TASKS: NONE

#### **OPFOR TASKS AND STANDARDS**

**TASK:** Disrupt Enemy Movement and Operations Using Tactical Nuclear Weapons (34-OPFOR-1002)

**CONDITION:** Orders have been received to use tactical nuclear weapons in the enemy's rear. Key locations have been identified.

**STANDARD:** Tactical nuclear missiles were delivered on target. Movement of equipment and supplies was disrupted or delayed to forward areas. Enemy equipment and supplies were destroyed. A high rate of nuclear casualties was inflicted among enemy troops.

**TASK:** Surrender to Capturing Unit on the Battlefield (34-OPFOR-1017)

**CONDITION:** Friendly forces capture OPFOR element in whole or in part during operations. OPFOR soldiers have documents/equipment of tactical value with them when captured.

**STANDARD:** OPFOR soldiers prevented capture of documents/equipment and consistently hindered efforts of friendly forces to search, segregate, and secure them.

#### ELEMENTS: AIR RECON PLATOON HQ THREE C&J PLT HQ EW PLT HQ EW PLATOON HQ COMPANY COMPANY HEADQUARTERS

(	(19-3-3106.34-0001) (AR 380-20) (STP 34-97E1-SM)		(A	.R 381∙	·20)		
ITERATION:	1	2	3	4	5	М	(Circle)
COMMANDER/LEAI	DER ASSESSMENT:		Т	Ρ	U		(Circle)

**CONDITIONS:** Enemy soldiers surrendered or were captured. Some iterations of this task should be performed in MOPP4.

**TASK STANDARDS:** Took charge of and evaluated enemy prisoners of war in accordance with unit standing operating procedures and the five S's and T (search, silence, segregate, speed, safeguard, and tag).

TASK STEPS AND PERFORMANCE MEASURES	GO	NO-GO
<ol> <li>Search enemy prisoners of war.         <ul> <li>a. Remove all weapons and documents with intelligence value.</li> <li>b. Return personal items of no military intelligence value such as protective clothing and equipment.</li> <li>c. Give prisoners receipts for personal property taken.</li> </ul> </li> </ol>		
<ol> <li>Segregate enemy prisoners of war.</li> <li>a. Segregate enemy prisoners of war by rank, sex, deserters, civilians, nationality, and ideology when possible.</li> <li>b. Turn wounded enemy prisoners of war over to medical personnel for evacuation through medical channels.</li> </ol>		
<ul> <li>3. Silence enemy prisoners of war.</li> <li>a. Prevent enemy prisoners of war leaders from giving orders.</li> <li>b. Prevent enemy prisoners of war from planning escape.</li> <li>c. Do not talk in front of enemy prisoners of war except to issue orders and maintain discipline.</li> </ul>		
<ul> <li>4. Safeguard enemy prisoners of war.</li> <li>a. Remove enemy prisoners of war from dangers of the battlefield.</li> <li>b. Do not allow anyone to abuse enemy prisoners of war.</li> <li>c. Treat enemy prisoners of war humanely.</li> </ul>		
<ul> <li>5. Tag the enemy prisoners of war with DA Form 5976 (Enemy Prisoner of War Capture Tag). <ul> <li>a. Annotate the following information: (1) Date and time of capture. (2) Capturing unit. (3) Grid coordinates of capture. (4) Circumstance of capture.</li> <li>b. Attached Part A to enemy prisoners of war.</li> <li>c. Retain Part B for unit records.</li> <li>d. Attached Part C to property.</li> </ul> </li> </ul>		
6. Speed enemy prisoners of war to the rear.		

TASK STEPS AND PERFORMANCE MEASURES	GO	NO-GO
<ul> <li>a. Notify higher headquarters the company has an enemy prisoners of war.</li> <li>b. Remove enemy prisoners of war rearward to the nearest military police collection point.</li> <li>c. Exploit intelligence information.</li> </ul>		

TASK PERFORMANCE / EVALUATION SUMMARY BLOCK							
ITERATION	1	2	3	4	5	М	TOTAL
TOTAL TASK STEPS EVALUATED							
TOTAL TASK STEPS "GO"							
TRAINING STATUS "GO"/"NO-GO"							

#### SUPPORTING INDIVIDUAL TASKS

Task Number	Task Title	References
181-105-1001(SL1)	Comply with the Law of War and the Geneva and Hague Conventions	STP 21-1-SMCT
181-105-2001(SL2)	Enforce the Law of War and the Geneva and Hague Conventions	STP 21-24-SMCT
181-105-2002(SL2)	Conduct Combat Operations According to the Law of War	STP 21-24-SMCT
191-376-4102(SL2)	Escort EPW/CI to Rear Areas	STP 21-24-SMCT
191-378-6079(SL3)	SUPERVISE THE ESCORT OF EPWCI TO COLLECTING POINT/HOLDING AREA ENCLOSURE	STP 21-24-SMCT
191-379-4405(SL2)	PLAN MOVEMENT OF EPW/CI	STP 21-24-SMCT
850-001-2000(SL2)	Employ Accident Prevention Measures and Risk Mgt Process	STP 21-24-SMCT
850-001-3001(SL3)	Control Mission Safety Hazard	STP 21-24-SMCT
850-001-4001(SL4)	Integrate Risk Mgt Into Platoon	STP 21-24-SMCT
S1-9060.00-3000	Conduct Company and Battalion Operations According to the Laws of War	STP 21-II-MQS
	-	STP 21-I-MQS
S3-9060.00-1000	Conduct Small Unit Combat Operations According to the Law of War	STP 21-II-MQS
	-	STP 21-I-MQS

#### SUPPORTING COLLECTIVE TASKS: NONE

#### **OPFOR TASKS AND STANDARDS**

TASK: Disrupt Enemy Movement and Operations Using Tactical Nuclear Weapons (34-OPFOR-1002)

**CONDITION:** Orders have been received to use tactical nuclear weapons in the enemy's rear. Key locations have been identified.

**STANDARD:** Tactical nuclear missiles were delivered on target. Movement of equipment and supplies was disrupted or delayed to forward areas. Enemy equipment and supplies were destroyed. A high rate of nuclear casualties was inflicted among enemy troops.

TASK: Conduct Air Attacks (34-OPFOR-1006)

**CONDITION:** OPFOR elements in the rear area have forwarded the coordinates of enemy facilities/elements. OPFOR aircraft have been dispatched to attack enemy installations or convoys.

**STANDARD:** Support sites, command and control facilities, and/or convoys were located. Attack runs on designated targets were conducted. Enemy equipment, supplies, and vehicles were destroyed and enemy personnel were killed.

**TASK:** Surrender to Capturing Unit on the Battlefield (34-OPFOR-1017)

**CONDITION:** Friendly forces capture OPFOR element in whole or in part during operations. OPFOR soldiers have documents/equipment of tactical value with them when captured.

**STANDARD:** OPFOR soldiers prevented capture of documents/equipment and consistently hindered efforts of friendly forces to search, segregate, and secure them.

TASK: Attack (34-OPFOR-1010)

**CONDITION:** Enemy rear area support base has been located. PIR's and other intelligence requirements have been obtained by OPFOR patrols. Element has automatic and anti-armor weapons, and light mortars. Element is approximately the size of two platoons.

**STANDARD:** An attack plan was developed. An attack was initiated using a scheme of maneuver that exploited enemy flanks, gaps, and weaknesses. Covered and concealed routes were used to approach enemy areas. Employed indirect fire to support attack. Penetrated enemy defenses. Destroyed equipment and supplies, inflicted casualties, isolated the support base, and blocked reinforcements. The enemy unit was forced to displace.

TASK: Conduct Hasty Ambush (34-OPFOR-1003)

**CONDITION:** OPFOR element is moving in a concealed area when an enemy element is reported moving along an adjacent route.

**STANDARD:** The ambush site was prepared before the arrival of enemy element. The enemy force was surprised and casualties were inflicted within the designated kill zone. Delayed enemy march element from reaching its specified destination. Withdrew, on order, within two minutes of ambush initiation. Reported results of mission to headquarters.

TASK: Maintain Contact (34-OPFOR-1011)

**CONDITION:** OPFOR element is tactically engaged with enemy base defense forces. Enemy forces are withdrawing under pressure.

**STANDARD:** The enemy forces were engaged decisively. As the enemy withdrew, the unit or force advanced maintaining contact.

ELEMENTS: THREE C&J PLT HQ EW PLT HQ EW PLATOON HQ COMPANY HEADQUARTERS AIR RECON PLATOON HQ COMPANY

TASK: Use Passive A	ir Defense Measures (44-3-C22	20.34-00	01)					
( <u>FM 44-8</u> )	(FM 101-5-1)			(F	M 20-3	8)		
(FM 44-30)	(FM 55-30)							
ІТ	ERATION:	1	2	3	4	5	М	(Circle)
C	OMMANDER/LEADER ASSESS	MENT:		т	Р	U		(Circle)

**CONDITIONS:** The platoon is in a tactical situation. Hostile aerial platforms (rotary-wing, fixed-wing, unmanned aerial vehicles) have been operating in the general area. Platoon weapons control status is "WEAPONS HOLD". Some iterations of this task should be performed in MOPP4.

**TASK STANDARDS:** Opposing force aerial platforms (rotary-wing, fixed-wing, unmanned aerial vehicles) did not detect the unit. The time required to perform this task in MOPP-4 and or blackout conditions is increased.

TASK STEPS AND PERFORMANCE MEASURES	GO	NO-GO
<ul> <li>* 1. Use passive air defense measures in a tactical situation.</li> <li>a. Use all available resources (camouflage, cover, concealment, dispersion, etc.) to hide personnel and equipment to limit vulnerability. Air situational awareness is achieved by unit monitoring.</li> <li>b. Cover or shade reflective items, particularly windshields and optics.</li> <li>c. Establish and rehearse air attack alarms.</li> <li>d. Disperse vehicles, tents, and supplies to reduce vulnerability to air attack.</li> <li>e. Construct field fortifications with organic equipment as necessary to protect personnel and vulnerable mission-essential equipment.</li> <li>f. Man observation posts (daytime or nighttime) to provide warning of approaching aerial platforms (rotary-wing, fixed-wing, unmanned aerial vehicles).</li> <li>g. Establish a listening watch on the air defense early warning net, if equipment is available and operational.</li> </ul>		
<ul> <li>* 2. Use passive air defense measures in a convoy.</li> <li>a. Convoy commander briefs all unit personnel.</li> <li>b. Camouflage vehicles and equipment before moving out.</li> <li>c. Select column interval based on instructions, mission, and terrain.</li> <li>d. Place crew-served weapons throughout the convoy to cover front, rear, and flanks (avenues of approach).</li> <li>e. Assign soldiers to air guard duties with specific search sectors covering 360 degrees.</li> <li>f. Visually identify threat aerial platforms (rotary-wing, fixed-wing, unmanned aerial vehicles).</li> <li>g. Report all aircraft actions to higher headquarters</li> <li>h. Establish and rehearse air attack alarms.</li> </ul>		
<ul> <li>3. Use passive air defense measures when occupying or displacing.</li> <li>a. Maintain vehicle interval specified in the movement order.</li> <li>b. Stagger vehicles to avoid linear patterns.</li> </ul>		

TASK STEPS AND PERFORMANCE MEASURES	GO	NO-GO
<ul> <li>c. Assign air guards to sectors of search that cover 360 degrees and maintain coverage until convoy completes the movement.</li> <li>d. Visually identify threat aerial platforms (rotary-wing, fixed-wing, unmanned aerial vehicles).</li> <li>c. Depart all eigereft actions to higher beadquarters.</li> </ul>		
e. Report all aircraft actions to higher headquarters.		
<ol> <li>Establish vehicle order of precedence.</li> </ol>		

TASK PERFORMANCE / EVALUATION SUMMARY BLOCK							
ITERATION	1	2	3	4	5	М	TOTAL
TOTAL TASK STEPS EVALUATED							
TOTAL TASK STEPS "GO"							
TRAINING STATUS "GO"/"NO-GO"							

#### SUPPORTING INDIVIDUAL TASKS

Task Number	Task Title	References
01-9001.19-0001	Take Charge of a Platoon or Equivalent Organization	STP 21-II-MQS
	-	STP 21-I-MQS
03-9003.02-0001	Manage Accident Risk in Unit Operations	STP 21-II-MQS
	-	STP 21-I-MQS
03-9003.03-0001	Supervise the Management of Accident Risk in Unit Operations	STP 21-II-MQS
		STP 21-I-MQS
04-3303.02-0014	Prepare Platoon or Company Combat Orders	STP 21-II-MQS
		STP 21-I-MQS
052-191-1361(SL1)	CAMOUFLAGE YOURSELF AND YOUR INDIVIDUAL EQUIPMENT	STP 21-1-SMCT
052-191-1362(SL1)	CAMOUFLAGE EQUIPMENT	STP 21-1-SMCT
071-326-3013(SL3)	CONDUCT A TACTICAL ROAD MARCH	STP 21-24-SMCT
071-326-5703(SL1)	Construct Individual Fighting Positions	STP 21-1-SMCT
071-326-5704(SL2)	Supervise Construction of a Fighting Position	STP 21-24-SMCT
071-326-5705(SL2)	Establish an Observation Post	STP 21-24-SMCT
071-331-0804(SL1)	Perform Surveillance Without the Aid of	STP 21-1-SMCT
	Electronic Devices	
071-331-0815(SL1)	Practice Noise, Light, and Litter Discipline	STP 21-1-SMCT
113-637-2001(SL1)	Communicate via a Tactical Radio	STP 21-1-SMCT
850-001-2000(SL2)	Employ Accident Prevention Measures and	STP 21-24-SMCT
	Risk Mgt Process	
850-001-3001(SL3)	Control Mission Safety Hazard	STP 21-24-SMCT
850-001-4001(SL4)	Integrate Risk Mgt Into Platoon	STP 21-24-SMCT

### SUPPORTING COLLECTIVE TASKS: NONE

### **OPFOR TASKS AND STANDARDS**

TASK: Conduct Air Attacks (34-OPFOR-1006)

**CONDITION:** OPFOR elements in the rear area have forwarded the coordinates of enemy facilities/elements. OPFOR aircraft have been dispatched to attack enemy installations or convoys.

**STANDARD:** Support sites, command and control facilities, and/or convoys were located. Attack runs on designated targets were conducted. Enemy equipment, supplies, and vehicles were destroyed and enemy personnel were killed.

TASK: Conduct Aerial Reconnaissance (34-OPFOR-1007)

**CONDITION:** OPFOR HQ requires intelligence on the location and identification of enemy elements. Aircraft is dispatched to take photographs and conduct a visual inspection of enemy area.

**STANDARD:** Located and photographed enemy positions in assigned sectors, to include: support and storage bases and command and control facilities. Visual checks were conducted when possible. The enemy was not engaged. Priority Intelligence Requests and other Information Requirements were reported to OPFOR HQ.

**TASK:** Disrupt Enemy Movement and Operations Using Tactical Nuclear Weapons (34-OPFOR-1002)

**CONDITION:** Orders have been received to use tactical nuclear weapons in the enemy's rear. Key locations have been identified.

**STANDARD:** Tactical nuclear missiles were delivered on target. Movement of equipment and supplies was disrupted or delayed to forward areas. Enemy equipment and supplies were destroyed. A high rate of nuclear casualties was inflicted among enemy troops.

TASK: Attack (34-OPFOR-1010)

**CONDITION:** Enemy rear area support base has been located. PIR's and other intelligence requirements have been obtained by OPFOR patrols. Element has automatic and anti-armor weapons, and light mortars. Element is approximately the size of two platoons.

**STANDARD:** An attack plan was developed. An attack was initiated using a scheme of maneuver that exploited enemy flanks, gaps, and weaknesses. Covered and concealed routes were used to approach enemy areas. Employed indirect fire to support attack. Penetrated enemy defenses. Destroyed equipment and supplies, inflicted casualties, isolated the support base, and blocked reinforcements. The enemy unit was forced to displace.

TASK: Conduct Hasty Ambush (34-OPFOR-1003)

**CONDITION:** OPFOR element is moving in a concealed area when an enemy element is reported moving along an adjacent route.

**STANDARD:** The ambush site was prepared before the arrival of enemy element. The enemy force was surprised and casualties were inflicted within the designated kill zone. Delayed enemy march element from reaching its specified destination. Withdrew, on order, within two minutes of ambush initiation. Reported results of mission to headquarters.

**TASK:** Maintain Contact (34-OPFOR-1011)

**CONDITION:** OPFOR element is tactically engaged with enemy base defense forces. Enemy forces are withdrawing under pressure.

**STANDARD:** The enemy forces were engaged decisively. As the enemy withdrew, the unit or force advanced maintaining contact.

**TASK:** Disrupt Enemy Movement and Operations Using Persistent and Non-Persistent Chemical Weapons (34-OPFOR-1001)

**CONDITION:** Conventional artillery weapons or aircraft are available to deliver chemical weapons. Routes and key bases in the rear area have been selected.

**STANDARD:** Chemical agents were delivered into targeted areas. The movement of enemy supplies and equipment to forward areas was delayed by disrupting command and control systems. Enemy movement was successfully channeled into predesignated ambush areas. Enemy supplies and equipment were contaminated. A high rate of casualties were inflicted on enemy forces.

**ELEMENTS:** THREE C&J PLT HQ EW PLT HQ **EW PLATOON HQ** COMPANY HEADQUARTERS AIR RECON PLATOON HQ COMPANY

TASK: Take Active Combined Arms Air Defense Measures Against Hostile Aerial Platforms (44-3-C221.34-0001) (FM 44-8)

(FM 44-30)

ITERATION:	1	2	3	4	5	М	(Circle)
COMMANDER/LEADER ASSESSM	IENT:		Т	Ρ	U		(Circle)

CONDITIONS: Unit receives early warning of aerial platforms (rotary-wing, fixed-wing, unmanned aerial vehicles) in the area. Unit personnel detect unknown or hostile aerial platforms (rotary-wing, fixed-wing, unmanned aerial vehicles). Unit is in a tactical environment at weapons control status of "Weapons Tight." Some iterations of this task should be performed in MOPP4.

TASK STANDARDS: Unit destroyed or forced the attacking aerial platforms (rotary-wing, fixed-wing, unmanned aerial vehicles) away from friendly positions.

TASK STEPS AND PERFORMANCE MEASURES	GO	NO-GO
<ul> <li>* 1. Direct combined arms air defense measures against hostile aerial platforms not attacking a stationary unit.</li> <li>a. Give air attack alarm.</li> <li>b. Occupy defensive positions.</li> <li>c. Search assigned sectors for aerial platforms.</li> <li>d. Identify and report presence of aerial platforms in the area and send report to higher headquarters (follow-up).</li> <li>NOTE: When making the decision of whether or not to fire at non-attacking hostile aerial platforms with small arms, take into consideration the assigned mission and tactical situation. Unit must positively, visually identify aerial platforms prior to engaging with small arms unless the aircraft is committing a hostile act.</li> </ul>		
<ul> <li>DANGER: Munitions cannot distinguish between friend and foe. Review all airspace control measures. You must perform all precautionary measures to ensure the munitions you fire do not cause injury or death to friendly forces or damage to allied equipment. Even computerized systems require close observation.</li> <li>e. Leader makes engagement decision.</li> <li>f. Unit engages the aerial platforms with all available small arms (rifles and machine guns).</li> <li>NOTE: Expect the firing signature from small arms to disclose unit position.</li> <li>g. Engagement causes no fratricide.</li> <li>h. Reload weapons following engagement.</li> </ul>		

TASK STEP	GO	NO-GO				
<ul><li>(2) Select aim points in football</li><li>91 meters.</li><li>(3) Once the lead distance is end</li></ul>	field lengths: one for stimated, the riflement	are the same as for helicopters. botball field equals approximately an and machine gunners aim and has flown past that point. Maintain				
the aim point, not the lead dista cycle starts.						
	et hits is not necessa , a coordinated high	s in a static position. ary. Accuracy in relation to the aim -volume of fire the aircraft has to				
TYPE AERIAL PLATFORMS	COURSE	AIM POINT				
Jet/Cruise Missile aerial platforms nose	Crossing	Two football fields in front of				
Jet/Cruise Missile aerial platforms nose	Overhead	Two football fields in front of				
Jet/Cruise Missile	Directly at you	Slightly above aerial platforms				
Helicopter/UAV of nose	Crossing	One-half football field in front				
Helicopter/UAV body	Directly at you	Slightly above helicopter/UAV				
Helicopter/UAV body	Hovering	Slightly above helicopter/UAV				
i. Evaluate situation and commander.	d move unit position	as directed by the unit				
* 2. Direct small arms air defer attacking a moving target.	nse measures again	st hostile aerial platforms not				
a. Give air attack alarm.		or vehicle operators continue to				
move the unit. c. Move vehicles to cove						
crew-served weapons increase dispersion.						
<ul> <li>d. Engage non-attacking</li> <li>e. Visually identify threa</li> </ul>		ected.				
<ul> <li>f. Report all aerial platform</li> <li>g. Senior leader orders</li> </ul>	the unit to engage.					
<ul> <li>h. Engage the aerial pla i. Reload weapons follo</li> </ul>						
stationary unit.		gainst aerial platforms attacking				
<ul> <li>a. Give air attack alarm.</li> <li>b. All available personnel immediately engage attacking aerial platforms per tactical standing operating procedures.</li> </ul>						
-		nt. ntinue to scan their assigned				
sectors. e. Report any aircraft ac						
f. Report casualties to h	ngner neadquarters			I		

TASK STEPS AND PERFORMANCE MEASURES	GO	NO-GO
g. Evaluate situation and move unit position as directed by the tactical situation or tactical standing operating procedures.		
<ul> <li>* 4. Direct small unit air defense measures during convoy movement. <ul> <li>a. Alert vehicle commanders of impending attack.</li> <li>b. Disperse vehicles, alternately, to shoulders on the road (off road, if possible). Turn to covered, concealed position if terrain permits.</li> <li>c. Maintain vehicle intervals or increase interval or dispersion. Use evasive driving techniques.</li> <li>d. Dismount and take up firing positions.</li> <li>e. Prepare personnel to fire on orders of the senior individual present or automatically return fire (per engagement procedures) if an aircraft is attacking.</li> <li>f. Identify the aerial platforms.</li> <li>g. Engage the aerial platforms with all available small arms (rifles and machine guns).</li> <li>h. Reload weapons following the attack.</li> <li>i. Report attack to higher headquarters.</li> <li>j. Report casualties to higher headquarters.</li> </ul> </li> </ul>		

TASK PERFORMANCE / EVALUATION SUMMARY BLOCK							
ITERATION	1	2	3	4	5	М	TOTAL
TOTAL TASK STEPS EVALUATED							
TOTAL TASK STEPS "GO"							
TRAINING STATUS "GO"/"NO-GO"							

## SUPPORTING INDIVIDUAL TASKS

Task Number	Task Title	References
01-9001.19-0001	Take Charge of a Platoon or Equivalent Organization	STP 21-II-MQS
	C C C C C C C C C C C C C C C C C C C	STP 21-I-MQS
03-9003.02-0001	Manage Accident Risk in Unit Operations	STP 21-II-MQS
		STP 21-I-MQS
03-9003.03-0001	Supervise the Management of Accident Risk in Unit Operations	STP 21-II-MQS
		STP 21-I-MQS
04-3303.02-0014	Prepare Platoon or Company Combat Orders	STP 21-II-MQS
		STP 21-I-MQS
071-008-0007(SL1)	Engage Targets with an M16A1 or M16A2 Rifle Using an AN/PAS-13 Series Thermal Sight	STP 21-1-SMCT
071-010-0006(SL1)	Engage Targets with an M249 Machine Gun	STP 21-1-SMCT
071-022-0003(SL1)	Load a Caliber .50 M2 Machine Gun	STP 21-1-SMCT
071-100-0003(SL1)	Engage Targets with an M4 or M4A1 Carbine	STP 21-1-SMCT
071-100-0006(SL1)	Load an M4 or M4A1 Carbine	STP 21-1-SMCT
071-312-4027(SL1)	Load an M249 Machine Gun	STP 21-1-SMCT
071-313-3454(SL1)	Engage Targets with a Caliber .50 M2 Machine Gun	STP 21-1-SMCT

#### SUPPORTING INDIVIDUAL TASKS

Task Number	Task Title	References
071-315-2308(SL1)	Engage Targets with an M16A1 or M16A2 Rifle Using a Night Vision Sight AN/PVS-4	STP 21-1-SMCT
071-326-0513(SL1)	Select Temporary Fighting Positions	STP 21-1-SMCT
071-326-3013(SL3)	CONDUCT A TACTICAL ROAD MARCH	STP 21-24-SMCT
071-331-0804(SL1)	Perform Surveillance Without the Aid of Electronic Devices	STP 21-1-SMCT
071-410-0019(SL3)	Control Organic Fires	STP 21-24-SMCT
113-637-2001(SL1)	Communicate via a Tactical Radio	STP 21-1-SMCT
441-091-2000(SL2)	Defend Against Air Attack (Active)	STP 21-24-SMCT
805C-PAD-2060(SL2	Report Casualties	STP 21-24-SMCT
850-001-2000(SL2)	Employ Accident Prevention Measures and Risk Mgt Process	STP 21-24-SMCT
850-001-3001(SL3)	Control Mission Safety Hazard	STP 21-24-SMCT
850-001-4001(SL4)	Integrate Risk Mgt Into Platoon	STP 21-24-SMCT

#### SUPPORTING COLLECTIVE TASKS: NONE

#### **OPFOR TASKS AND STANDARDS**

TASK: Conduct Air Attacks (34-OPFOR-1006)

**CONDITION:** OPFOR elements in the rear area have forwarded the coordinates of enemy facilities/elements. OPFOR aircraft have been dispatched to attack enemy installations or convoys.

**STANDARD:** Support sites, command and control facilities, and/or convoys were located. Attack runs on designated targets were conducted. Enemy equipment, supplies, and vehicles were destroyed and enemy personnel were killed.

**TASK:** Conduct Aerial Reconnaissance (34-OPFOR-1007)

**CONDITION:** OPFOR HQ requires intelligence on the location and identification of enemy elements. Aircraft is dispatched to take photographs and conduct a visual inspection of enemy area.

**STANDARD:** Located and photographed enemy positions in assigned sectors, to include: support and storage bases and command and control facilities. Visual checks were conducted when possible. The enemy was not engaged. Priority Intelligence Requests and other Information Requirements were reported to OPFOR HQ.

TASK: Conduct Electronic Warfare (34-OPFOR-1012)

**CONDITION:** OPFOR employs collection and direction finding assets (ground and air), to monitor and locate enemy forces.

**STANDARD:** The positions of enemy command, intelligence, and logistics units were located. The locations of the positions were forwarded to OPFOR headquarters. Jamming signals were used against enemy radio receivers. Enemy radio nets were monitored and all information of intelligence value was reported to OPFOR HQ.

TASK: Disrupt Enemy Movement and Operations Using Tactical Nuclear Weapons (34-OPFOR-1002)

**CONDITION:** Orders have been received to use tactical nuclear weapons in the enemy's rear. Key locations have been identified.

**STANDARD:** Tactical nuclear missiles were delivered on target. Movement of equipment and supplies was disrupted or delayed to forward areas. Enemy equipment and supplies were destroyed. A high rate of nuclear casualties was inflicted among enemy troops.

TASK: Attack (34-OPFOR-1010)

**CONDITION:** Enemy rear area support base has been located. PIR's and other intelligence requirements have been obtained by OPFOR patrols. Element has automatic and anti-armor weapons, and light mortars. Element is approximately the size of two platoons.

**STANDARD:** An attack plan was developed. An attack was initiated using a scheme of maneuver that exploited enemy flanks, gaps, and weaknesses. Covered and concealed routes were used to approach enemy areas. Employed indirect fire to support attack. Penetrated enemy defenses. Destroyed equipment and supplies, inflicted casualties, isolated the support base, and blocked reinforcements. The enemy unit was forced to displace.

TASK: Maintain Contact (34-OPFOR-1011)

**CONDITION:** OPFOR element is tactically engaged with enemy base defense forces. Enemy forces are withdrawing under pressure.

**STANDARD:** The enemy forces were engaged decisively. As the enemy withdrew, the unit or force advanced maintaining contact.

**TASK:** Disrupt Enemy Movement and Operations Using Persistent and Non-Persistent Chemical Weapons (34-OPFOR-1001)

**CONDITION:** Conventional artillery weapons or aircraft are available to deliver chemical weapons. Routes and key bases in the rear area have been selected.

**STANDARD:** Chemical agents were delivered into targeted areas. The movement of enemy supplies and equipment to forward areas was delayed by disrupting command and control systems. Enemy movement was successfully channeled into predesignated ambush areas. Enemy supplies and equipment were contaminated. A high rate of casualties were inflicted on enemy forces.

#### ELEMENTS: COMPANY HEADQUARTERS COMPANY EW PLT HQ THREE C&J PLT HQ EW PLATOON HQ AIR RECON PLATOON HQ

TASK: Conduct Assembly Area Activities (17-2-2000.34-0001)

ITERATION:	1	2	3	4	5	Μ	(Circle)
COMMANDER/LEADER ASSESSM	IENT:		Т	Р	U		(Circle)

**CONDITIONS:** The company/troop receives an OPORD/FRAGO directing it to occupy an assembly area, either independently or as part of a larger unit, in preparation for follow-on missions. The order and/or unit standing operating procedures specify required assembly area activities, readiness condition levels, and priorities of work. Contact is not expected. Some iterations of this task should be performed in MOPP4.

**TASK STANDARDS:** The company/troop entered the assembly area without stopping or blocking the route of march, established local security, and maintained appropriate readiness condition levels. The unit performed all specified assembly area procedures and executed priorities of work as specified in the OPORD/FRAGO/SOP or by the commander. If available, the troop uses digital equipment to accomplish the mission. No friendly unit suffered casualties or equipment damage as a result of fratricide.

TASK STEPS AND PERFORMANCE MEASURES	GO	NO-GO
<ul> <li>* 1. Commander designates and briefs quartering party personnel.</li> <li>a. Assigns quartering party personnel in accordance with higher commander's</li> </ul>		
guidance, SOP, and/or tactical requirements.		
NOTE: The quartering party leader is usually the troop 1SG, a platoon sergeant, or		
the senior platoon leader.		
<ul> <li>b. Briefs quartering party leader on the following:</li> <li>(1) Location, boundaries, and orientation of assembly area;</li> </ul>		
(1) Eocation, boundaries, and onentation of assembly area, (2) Designated platoon areas;		
<ul><li>(3) Designated factor areas,</li><li>(3) Designated factical command post and support element areas</li></ul>		
(4) Designated entrances/exits of assembly area;		
(5) Route the main body will take to assembly area;		
(6) Tentative arrival time of unit at release point;		
(7) Order of march the unit will be in when it reaches release point (if		
moving as part of larger element);		
(8) Additional equipment/personnel needed to conduct quartering party		
activities in accordance with OPORD/mission, enemy, terrain, troops,		
time available, and civilian considerations (METT-TC)/higher		
commander's guidance, if necessary;		
(9) Coordination requirements with higher unit's quartering party leader (if		
conducting quartering party activities as part of a higher unit quartering party);		
<ul> <li>(10) Time and composition of last known enemy activity along route or in tentative assembly area;</li> </ul>		
(11) Known friendly activity along route or in tentative assembly area.		
* 2. Quartering party leader assembles, briefs, and inspects quartering party personnel.		

TASK STEPS AND PERFORMANCE MEASURES	GO	NO-GO
<ul> <li>a. Assembles required personnel in accordance with OPORD, METT-TC, or commander's guidance.</li> <li>b. Briefs quartering party personnel on mission.</li> <li>c. Inspects quartering party personnel and equipment.</li> </ul>		
<ul> <li>* 3. Quartering party leader coordinates with higher unit quartering party leader, as necessary.</li> <li>NOTE: Quartering party should include nuclear, biological, and chemical</li> </ul>		
reconnaissance assets/equipment to conduct assessment of proposed assembly area.		
4. Quartering party moves to assembly area site.		
* 5. Quartering party leader reports arrival at assembly area (FM voice/digital).		
<ul> <li>6. Quartering party conducts quartering party activities. <ul> <li>a. Reconnoiters area for suitability in accordance with commander's guidance or METT-TC, ensuring, ideally, the site provides: <ul> <li>(1) Concealment from air and ground observation;</li> <li>(2) Cover from direct fire;</li> <li>(3) Space for dispersion of vehicles, personnel, and equipment;</li> <li>(4) Entrances, exits, and an internal roadway that provides two way vehicle movement, a firm road surface, and good drainage.</li> </ul> </li> <li>b. Organizes and improves area in accordance with commander's guidance and METT-TC. <ul> <li>(1) Selects and marks vehicle positions.</li> <li>(2) Improves and marks entrances and exits, as necessary.</li> <li>(3) Reduces and/or marks obstacles within capabilities.</li> <li>c. Emplaces manned observation posts, electronic surveillance equipment, and nuclear, biological, and chemical detection equipment, as necessary.</li> <li>e. Posts guides at release point or entrance to assembly area.</li> </ul> </li> </ul></li></ul>		
<ul><li>a. Clears release point without stopping.</li><li>b. Follows directions from guides and moves into designated vehicle positions.</li><li>c. Orients weapons systems to cover tentative sectors of responsibility.</li><li>d. Reports initial occupation to higher headquarters (FM voice/digital).</li></ul>		
<ul> <li>* 8. Commander initiates assembly area activities.</li> <li>a. Reviews organization and suitability of assembly area with quartering party leader.</li> <li>b. Checks suitability of command post location.</li> <li>c. Ensures overlapping observation and direct fire coverage.</li> <li>NOTE: 360-degree observation and direct fire weapons coverage is mandatory if the unit is occupying the assembly area by itself.</li> <li>d. Directs platoon leaders to prepare platoon fire plans.</li> <li>e. Coordinates indirect fire support.</li> <li>f. Determines and implements priorities of work.</li> <li>g. Reconnoiters routes of withdrawal.</li> <li>h. Directs platoon leaders to compile and submit platoon situation reports.</li> <li>i. Coordinates with adjacent units (if any) to ensure there is overlapping observation and direct fire weapons coverage of area.</li> <li>j. Establishes mounted and dismounted observation posts, as necessary.</li> <li>k. Establishes dismounted patrols, as necessary.</li> </ul>		

TASK STEPS AND PERFORMANCE MEASURES	GO	NO-GO
<ul> <li>m. Directs emplacement of hasty obstacles and sensors to reduce dead space, as necessary.</li> </ul>		
<ul> <li>n. Directs emplacement of biological and chemical alarms and platoon early warning systems.</li> </ul>		
<ul> <li>Directs camouflaging of vehicles and equipment.</li> </ul>		
<ul> <li>p. Establishes communications security in accordance with OPORD/SOP/higher commander's guidance.</li> </ul>		
NOTE: This may include employment of digital systems, wire communications, or use		
of low power on SINCGARS radios. q. Establishes noise, light, and litter discipline.		
<ul> <li>r. Establishes readiness condition (REDCON) level in accordance with OPORD/METT-TC/higher commander's guidance.</li> </ul>		
<ul> <li>(1) RECON-1 (full alert).</li> <li>NOTE: A period of maximum preparedness, REDCON-1 ensures all crewmen are</li> </ul>		
alert and prepared for action immediately. Vehicles are loaded and secured, and		
weapons are manned. Digital link up, if applicable, is complete. Vehicles are ready to move immediately, with engines running and observation posts pulled in.		
<ul><li>(2) REDCON-2 (full alert).</li><li>NOTE: Equipment is stowed. Digital link up, if applicable, is complete. Platoon</li></ul>		
vehicles and weapons are manned. Observation posts and chemical alarms are		
pulled in. Engines are off. All vehicles are ready to move within 15 minutes of notification.		
OR		
<ul> <li>(3) REDCON-3 (reduced alert).</li> <li>NOTE: Fifty percent of each crew stands down for feeding, rest, maintenance, or troop leading procedures. Remaining personnel man vehicles, weapons, and observation posts; monitor radios; and continue with assembly area procedures.</li> <li>Digital link within unit is maintained. Vehicles are ready to move within 30 minutes of notification.</li> </ul>		
OR		
(4) REDCON-4 (minimum alert).		
NOTE: One man per vehicle monitors radios/phones; remainder of each crew stands down for feeding, rest, maintenance, or troop leading procedures. One vehicle per platoon has crew served weapons manned. Digital link is maintained with platoon leaders/platoon sergeants, as applicable. Observation posts are manned. Vehicles are ready to move within 1 hour of notification.		
<ul> <li>* 9. Commander reports establishment of assembly area to higher headquarters and submits consolidated situation report (FM voice or digital).</li> </ul>		
<ul> <li>*10. Commander prepares troop fire plan.</li> <li>a. Develops troop fire plan using platoon fire plans and information from higher headquarters and adjacent units.</li> </ul>		
<ul> <li>b. Ensures fire plan affords overlapping sectors of observation and fire (including supporting fires) within the unit and with adjacent units.</li> <li>c. Sends copy of fire plan to the higher headquarters commander (messenger/digital).</li> </ul>		
<ol> <li>Unit conducts priorities of work.</li> <li>a. Establishes and maintains security in accordance with commander's guidance, OPORD/FRAGO, and/or unit SOP.</li> </ol>		

TASK STEPS AND PERFORMANCE MEASURES	GO	NO-GO
<ul> <li>b. Performs necessary vehicle and equipment maintenance procedures including the following: <ul> <li>(1) Reports equipment deficiencies through the platoon sergeant to the 1SG/supply sergeant, organizational maintenance personnel, and/or higher echelon maintenance personnel;</li> <li>(2) Within capabilities, recovers or evacuates damaged vehicles and equipment;</li> <li>(3) Performs emergency repairs and operator maintenance, as necessary;</li> <li>(4) Performs and/or assists with scheduled maintenance.</li> <li>c. Coordinates and conducts resupply, including refueling and rearmament.</li> <li>d. Develops and implements sleep plan.</li> </ul> </li> </ul>		
<ul> <li>12. Unit performs field sanitation operations, as required.</li> <li>a. Maintains adequate supply of potable water.</li> <li>b. Establishes latrines and hand washing facilities.</li> <li>c. Performs personal hygiene activities.</li> <li>d. If a dining facility section is present, establishes mess facilities and ensures safe food preparation, storage, and disposal.</li> </ul>		
<ul> <li>13. Unit continues to improve the assembly area, as necessary.</li> <li>a. Improves camouflage.</li> <li>b. Improves positions for survivability.</li> <li>c. Clears fields of fire.</li> <li>d. Emplaces obstacles and barriers.</li> <li>e. Continues liaison with locals, as necessary.</li> </ul>		
<ul> <li>14. Unit prepares to depart the assembly area.</li> <li>a. Conducts police call to ensure no equipment, supplies, or other items of tactical or intelligence value are left behind.</li> <li>b. Troop commander progressively increases readiness levels, as required, based on higher commander's guidance or SOP.</li> </ul>		

TASK PERFORMANCE / EVALUATION SUMMARY BLOCK							
ITERATION	1	2	3	4	5	М	TOTAL
TOTAL TASK STEPS EVALUATED							
TOTAL TASK STEPS "GO"							
TRAINING STATUS "GO"/"NO-GO"							

## SUPPORTING INDIVIDUAL TASKS

Task Number	Task Title	References
031-503-1037(SL1)	DETECT CHEMICAL AGENTS USING M8	STP 21-1-SMCT
	OR M9 DETECTOR PAPER	
052-191-1361(SL1)	CAMOUFLAGE YOURSELF AND YOUR	STP 21-1-SMCT
	INDIVIDUAL EQUIPMENT	
052-191-1362(SL1)	CAMOUFLAGE EQUIPMENT	STP 21-1-SMCT
052-195-3066(SL3)	DIRECT CONSTRUCTION OF	STP 21-24-SMCT
	NONEXPLOSIVE OBSTACLES	
071-022-0015(SL1)	Prepare a Range Card for a Caliber .50 M2 Machine Gun	STP 21-1-SMCT

## SUPPORTING INDIVIDUAL TASKS

Task Number	Task Title	References
071-312-4032(SL1)	Prepare a Range Card for an M249 Machine Gun	STP 21-1-SMCT
071-325-4425(SL1)	Employ an M18A1 Claymore Mine	STP 21-1-SMCT
071-326-0513(SL1)	Select Temporary Fighting Positions	STP 21-1-SMCT
071-326-5703(SL1)	Construct Individual Fighting Positions	STP 21-1-SMCT
071-326-5704(SL2)	Supervise Construction of a Fighting Position	STP 21-24-SMCT
071-326-5705(SL2)	Establish an Observation Post	STP 21-24-SMCT
071-326-5775(SL4)	Coordinate with an Adjacent Platoon	STP 21-24-SMCT
071-326-5805(SL3)	Conduct a Route Reconnaissance Mission	STP 21-24-SMCT
071-329-1006(SL1)	Navigate from One Point on the Ground to Another Point While Dismounted	STP 21-1-SMCT
071-329-1019(SL2)	Use a Map Overlay	STP 21-24-SMCT
071-329-1030(SL1)	Navigate from One Point on the Ground to Another Point While Mounted	STP 21-1-SMCT
071-331-0815(SL1)	Practice Noise, Light, and Litter Discipline	STP 21-1-SMCT
071-410-0012(SL3)	Conduct Occupation of an Assembly Area	STP 21-24-SMCT
071-710-0006(SL1)	Plan Use of Night Vision Devices	STP 21-1-SMCT
081-831-1047(SL4)	SUPERVISE THE IMPLEMENTATION OF PREVENTIVE MEDICINE POLICIES	STP 21-24-SMCT
081-831-1053(SL1)	PRACTICE INDIVIDUAL PREVENTIVE MEDICINE COUNTERMEASURES	STP 21-1-SMCT
081-831-9000(SL2)	IMPLEMENT PREVENTIVE MEDICINE MEASURES (PMM)	STP 21-24-SMCT
091-CLT-4029(SL2)	Supervise Preventive Maintenance Checks and Services (PMCS)	STP 21-24-SMCT
101-92Y-0001(SL4)	Supervise Supply Activities	STP 21-24-SMCT
101-92Y-0002(SL3)	Plan Tactical Re-Supply Operations	STP 21-24-SMCT
101-CLT-0198(SL4)	Supervise Tactical Feeding Operation	STP 21-24-SMCT
113-600-2001(SL1)	Communicate Via a Tactical Telephone	STP 21-1-SMCT
113-637-2001(SL1)	Communicate via a Tactical Radio	STP 21-1-SMCT
151-357-0001(SL4)	Supervise CSS Functions During Platoon Operations	STP 21-24-SMCT
441-091-3000(SL3)	Supervise the Implementation of Air Defense Measures	STP 21-24-SMCT
805C-PAD-4595(SL4	Supervise Cross-leveling of Personnel	STP 21-24-SMCT
850-001-2000(SL2)	Employ Accident Prevention Measures and Risk Mgt Process	STP 21-24-SMCT
850-001-3001(SL3)	Control Mission Safety Hazard	STP 21-24-SMCT
850-001-4001(SL4)	Integrate Risk Mgt Into Platoon	STP 21-24-SMCT

#### SUPPORTING COLLECTIVE TASKS

Task Number 17-3-2000.17-RSTP

Conduct Assembly Area Activities

References

### OPFOR TASKS AND STANDARDS

**TASK:** Disrupt Enemy Movement and Operations Using Persistent and Non-Persistent Chemical Weapons (34-OPFOR-1001)

**Task Title** 

**CONDITION:** Conventional artillery weapons or aircraft are available to deliver chemical weapons. Routes and key bases in the rear area have been selected.

**STANDARD:** Chemical agents were delivered into targeted areas. The movement of enemy supplies and equipment to forward areas was delayed by disrupting command and control systems. Enemy movement was successfully channeled into predesignated ambush areas. Enemy supplies and equipment were contaminated. A high rate of casualties were inflicted on enemy forces.

TASK: Conduct Sniper Operations (34-OPFOR-1005)

**CONDITION:** OPFOR element has received a sniper mission from headquarters. Snipers are assigned missions in the enemy rear area along major supply routes and near support sites.

**STANDARD:** Infiltrated enemy area of operations and set up a well concealed location. Vehicle drivers or personnel on foot were engaged with short bursts of semiautomatic fire. Selected targets were killed or wounded. Prevented position from being discovered and evacuated the area without being detected. Results of the operation were reported to OPFOR headquarters.

TASK: Conduct Air Attacks (34-OPFOR-1006)

**CONDITION:** OPFOR elements in the rear area have forwarded the coordinates of enemy facilities/elements. OPFOR aircraft have been dispatched to attack enemy installations or convoys.

**STANDARD:** Support sites, command and control facilities, and/or convoys were located. Attack runs on designated targets were conducted. Enemy equipment, supplies, and vehicles were destroyed and enemy personnel were killed.

TASK: Conduct Aerial Reconnaissance (34-OPFOR-1007)

**CONDITION:** OPFOR HQ requires intelligence on the location and identification of enemy elements. Aircraft is dispatched to take photographs and conduct a visual inspection of enemy area.

**STANDARD:** Located and photographed enemy positions in assigned sectors, to include: support and storage bases and command and control facilities. Visual checks were conducted when possible. The enemy was not engaged. Priority Intelligence Requests and other Information Requirements were reported to OPFOR HQ.

TASK: Conduct Raid (34-OPFOR-1009)

**CONDITION:** OPFOR element has occupied an objective rally point and has orders to conduct a raid on a rear area base.

**STANDARD:** Enemy forces were surprised. Assaulted enemy support base and accomplished assigned tasks. Specified equipment and supplies were destroyed. Decisive engagement was avoided. All personnel were withdrawn from the area within the prescribed time. The collected intelligence data satisfied the Priority Intelligence Requirements.

TASK: Attack (34-OPFOR-1010)

**CONDITION:** Enemy rear area support base has been located. PIR's and other intelligence requirements have been obtained by OPFOR patrols. Element has automatic and anti-armor weapons, and light mortars. Element is approximately the size of two platoons.

**STANDARD:** An attack plan was developed. An attack was initiated using a scheme of maneuver that exploited enemy flanks, gaps, and weaknesses. Covered and concealed routes were used to approach enemy areas. Employed indirect fire to support attack. Penetrated enemy defenses. Destroyed equipment and supplies, inflicted casualties, isolated the support base, and blocked reinforcements. The enemy unit was forced to displace.

TASK: Conduct Electronic Warfare (34-OPFOR-1012)

**CONDITION:** OPFOR employs collection and direction finding assets (ground and air), to monitor and locate enemy forces.

**STANDARD:** The positions of enemy command, intelligence, and logistics units were located. The locations of the positions were forwarded to OPFOR headquarters. Jamming signals were used against enemy radio receivers. Enemy radio nets were monitored and all information of intelligence value was reported to OPFOR HQ.

TASK: Engage with Indirect Fires (34-OPFOR-1033)

**CONDITION:** OPFOR unit or observation post is deployed observing a likely avenue of approach. Threat forces are conducting tactical movement along the avenue of approach. OPFOR has communications with supporting indirect fire assets.

**STANDARD:** Threat forces are detected without giving away OPFOR locations. Detected threat forces are engaged with indirect fires resulting in threat losses, suppression, or neutralization.

ELEMENTS: COMPANY COMPANY HEADQUARTERS THREE C&J PLT HQ EW PLT HQ EW PLATOON HQ AIR RECON PLATOON HQ

TASK:	Treat Casualties ( <u>FM 21-11)</u> (FM 3-4) (STP 21-24-SMCT)	(08-2-0003.34-0001) (AR 350-41) (FM 3-5)				R 600- TP 21-	-8-1) -1-SMC	CT)	
	ITERA	TION:	1	2	3	4	5	М	(Circle)
	COMM	ANDER/LEADER ASSESSM	ENT:		Т	Р	U		(Circle)

**CONDITIONS:** The unit has sustained casualties and has no organic medical treatment personnel. Threat force contact has been broken. Soldiers are wounded and may have chemical contamination or non-battle injuries. Some unit members are assigned the additional duty of combat lifesavers. Unit personnel are performing first aid (self-aid/buddy aid) treatment and combat lifesavers are providing enhanced first aid treatment until medical treatment personnel arrive. This task is performed simultaneously with other reorganization tasks. Higher headquarters tactical standing operating procedures and operations order are available. Simplified collective-protective equipment is on hand and/or field expedient and natural shelters are available. NOTE: This task should not be trained in MOPP-4 except when treating nuclear, biological, and chemical casualties. Some iterations of this task should be performed in MOPP4.

**TASK STANDARDS:** Unit personnel provided first aid treatment for casualties in accordance with FM 21-11 and combat lifesaver certification standards. In mission oriented protective posture-4, performance degradation factors increase the time required to provide treatment and limits the type of treatment provided.

TASK STEPS AND PERFORMANCE MEASURES	GO	NO-GO
* 1. Supervise first aid treatment of casualties.		
a. Develop treatment plan.		
b. Monitor treatment and ensure all casualties are treated.		
<ul> <li>c. Direct employment of combat lifesavers to treat casualties.</li> </ul>		
d. Report casualties.		
<ul> <li>Coordinate replenishment of class VIII supplies with higher headquarters logistics element.</li> </ul>		
f. Direct distribution of class VIII supplies and equipment.		
<ul> <li>g. Enforce quality control procedures for class VIII items issued to unit elements.</li> </ul>		
2. Survey casualties.		
a. Check for responsiveness.		
b. Check for breathing.		
c. Check for bleeding.		
d. Check for head injury.		
e. Check for shock.		
<ol> <li>Check for fractures, to include cervical spine and back fractures.</li> </ol>		
g. Check for burns.		
3. Administer life-saving first aid treatment		
a. Clear all objects from throat of casualty.		

TASK STEPS AND PERFORMANCE MEASURES	GO	NO-GO
<ul> <li>b. Use jaw thrust method to open airway if cervical spine injury is suspected.</li> <li>c. Perform mouth-to-mouth resuscitation to restore casualty's breathing.</li> </ul>		
<ul> <li>4. Control hemorrhage.</li> <li>a. Apply dressing and bandages.</li> <li>b. Apply manual direct pressure to wound.</li> <li>c. Elevate extremities.</li> <li>d. Apply pressure dressing to wound. Apply tourniquet as last resort.</li> </ul>		
<ul> <li>5. Dress wounds.</li> <li>a. Apply occlusive dressing to an open chest wound, if possible.</li> <li>b. Apply dressing to an open abdominal wound.</li> <li>c. Apply dressing to an open head wound.</li> </ul>		
<ul> <li>6. Splint suspected fractures.</li> <li>a. Employ available materials to splint injury.</li> <li>b. Splint fracture in position found.</li> <li>c. Restrict movement of extremities.</li> <li>d. Check circulation for impairment.</li> </ul>		
<ul> <li>7. Provide first aid treatment to casualties with burns.</li> <li>a. Extinguish thermal burn agent(s).</li> <li>b. Remove chemical burn agent(s).</li> <li>c. Eliminate electrical burn source.</li> <li>d. Uncover burn unless stuck to clothing or a chemical environment exists.</li> <li>e. Apply field dressing, if appropriate.</li> </ul>		
<ul> <li>8. Provide first aid treatment for environmental injuries.</li> <li>a. Administer treatment for heat injuries.</li> <li>b. Administer first aid for frostbite.</li> </ul>		
<ul> <li>9. Provide first aid treatment for chemical casualties.</li> <li>a. Take immediate protective steps to protect self and warn others.</li> <li>b. Protect casualty from further contamination.</li> <li>c. Administer nerve agent antidote.</li> <li>d. Administer convulsent antidote for nerve agent, if required.</li> <li>e. Decontaminate casualty, if necessary.</li> </ul>		
<ul> <li>10. Prevent shock.</li> <li>a. Position casualty in the correct anti-shock position.</li> <li>b. Loosen clothing and equipment.</li> <li>c. Prevent casualty from chilling or overheating.</li> <li>d. Calm casualty by reassurance.</li> </ul>		
<ul> <li>11. Unit combat lifesavers perform enhanced first aid treatment. <ul> <li>a. Evaluate casualty for condition and type treatment needed.</li> <li>b. Measure casualty's vital signs.</li> <li>c. Insert oropharyngeal airway in an unconscious casualty.</li> <li>d. Apply a splint to a fractured limb.</li> <li>e. Administer first aid to chemical agent casualties.</li> <li>f. Initiate an intravenous infusion for hypovolemic shock.</li> <li>g. Identify environmental injuries.</li> <li>h. Treat environmental injuries.</li> <li>i. Manage battle fatigue casualties.</li> </ul> </li> </ul>		

TASK PERFORMANCE / EVALUATION SUMMARY BLOCK								
ITERATION	1	2	3	4	5	М	TOTAL	
TOTAL TASK STEPS EVALUATED								
TOTAL TASK STEPS "GO"								
TRAINING STATUS "GO"/"NO-GO"								

#### SUPPORTING INDIVIDUAL TASKS

Task Number	Task Title	References
081-831-0101(SL2)	REQUEST MEDICAL EVACUATION	STP 21-24-SMCT
081-831-1000(SL1)	EVALUATE A CASUALTY	STP 21-1-SMCT
081-831-1003(SL1)	PERFORM FIRST AID TO CLEAR AN	STP 21-1-SMCT
	OBJECT STUCK IN THE THROAT OF A	
	CONSCIOUS CASUALTY	
081-831-1005(SL1)	PERFORM FIRST AID TO PREVENT OR	STP 21-1-SMCT
	CONTROL SHOCK	
081-831-1007(SL1)	PERFORM FIRST AID FOR BURNS	STP 21-1-SMCT
081-831-1008(SL1)	PERFORM FIRST AID FOR HEAT INJURIES	STP 21-1-SMCT
081-831-1025(SL1)	PERFORM FIRST AID FOR AN OPEN	STP 21-1-SMCT
	ABDOMINAL WOUND	
081-831-1026(SL1)	PERFORM FIRST AID FOR AN OPEN	STP 21-1-SMCT
	CHEST WOUND	
081-831-1032(SL1)	PERFORM FIRST AID FOR BLEEDING OF	STP 21-1-SMCT
081-831-1033(SL1)	PERFORM FIRST AID FOR AN OPEN HEAD	STP 21-1-SMCT
081-831-1034(SL1)	WOUND PERFORM FIRST AID FOR A SUSPECTED	STP 21-1-SMCT
001-031-1034(SL1)	FRACTURE	31F 21-1-3WG1
081-831-1042(SL1)	PERFORM MOUTH-TO-MOUTH	STP 21-1-SMCT
001 001 1042(021)	RESUSCITATION	
081-831-1044(SL1)	PERFORM FIRST AID FOR NERVE AGENT	STP 21-1-SMCT
001 001 101 (021)	INJURY	
081-831-1045(SL1)	PERFORM FIRST AID FOR COLD INJURIES	STP 21-1-SMCT
081-831-1046(SL1)	TRANSPORT A CASUALTY	STP 21-1-SMCT
081-831-1054(SL2)	EVACUATE CASUALTIES	STP 21-24-SMCT
805C-PAD-2060(SL2	Report Casualties	STP 21-24-SMCT
850-001-2000(SL2)	Employ Accident Prevention Measures and	STP 21-24-SMCT
	Risk Mgt Process	
850-001-3001(SL3)	Control Mission Safety Hazard	STP 21-24-SMCT
850-001-4001(SL4)	Integrate Risk Mgt Into Platoon	STP 21-24-SMCT

## SUPPORTING COLLECTIVE TASKS: NONE

#### **OPFOR TASKS AND STANDARDS**

**TASK:** Disrupt Enemy Movement and Operations Using Persistent and Non-Persistent Chemical Weapons (34-OPFOR-1001)

**CONDITION:** Conventional artillery weapons or aircraft are available to deliver chemical weapons. Routes and key bases in the rear area have been selected.

**STANDARD:** Chemical agents were delivered into targeted areas. The movement of enemy supplies and equipment to forward areas was delayed by disrupting command and control systems. Enemy movement was successfully channeled into predesignated ambush areas. Enemy supplies and equipment were contaminated. A high rate of casualties were inflicted on enemy forces.

**TASK:** Disrupt Enemy Movement and Operations Using Tactical Nuclear Weapons (34-OPFOR-1002)

**CONDITION:** Orders have been received to use tactical nuclear weapons in the enemy's rear. Key locations have been identified.

**STANDARD:** Tactical nuclear missiles were delivered on target. Movement of equipment and supplies was disrupted or delayed to forward areas. Enemy equipment and supplies were destroyed. A high rate of nuclear casualties was inflicted among enemy troops.

TASK: Disrupt Friendly Defensive Operations (34-OPFOR-1014)

**CONDITION:** Friendly forces are establishing local defensive positions and obstacles. OPFOR element receives orders to harass and disrupt these efforts. OPFOR has offensive air support and NBC weapons available.

**STANDARD:** OPFOR element located and penetrated friendly positions and caused a halt or disruption in work being completed on defenses.

TASK: Breach an Obstacle (34-OPFOR-1015)

**CONDITION:** OPFOR lead element encounters an obstacle blocking its avenue of approach as it advances toward friendly forces.

**STANDARD:** OPFOR lead element breached the obstacle before the OPFOR main body reached the site.

TASK: Counter Passage of Lines (34-OPFOR-1016)

**CONDITION:** Friendly units are in defense positions but are expected to attempt a passage of lines. Friendly forces have close air support and NBC capabilities. The OPFOR element receives orders to disrupt the friendly passage of lines.

**STANDARD:** The friendly force passage of lines was delayed by the OPFOR element for a minimum of two hours.

TASK: Conduct Terrorist and Saboteur Attacks (34-OPFOR-1013)

**CONDITION:** OPFOR dispatches small team(s) into enemy rear area to disrupt support operations.

**STANDARD:** Rear support bases and command and control facilities were located. Rear area support operations were delayed and disrupted. Rear area bases were infiltrated to conduct sabotage and terrorist activities. Supplies and equipment were destroyed and casualties were inflicted.

TASK: Conduct Raid (34-OPFOR-1009)

**CONDITION:** OPFOR element has occupied an objective rally point and has orders to conduct a raid on a rear area base.

**STANDARD:** Enemy forces were surprised. Assaulted enemy support base and accomplished assigned tasks. Specified equipment and supplies were destroyed. Decisive engagement was avoided. All personnel were withdrawn from the area within the prescribed time. The collected intelligence data satisfied the Priority Intelligence Requirements.

ELEMENTS: COMPANY HEADQUARTERS THREE C&J PLT HQ EW PLT HQ AIR RECON PLATOON HQ EW PLATOON HQ COMPANY

TASK:	Transport Casualtie ( <u>FM 8-10</u> ) (AR 600-8-1) (FM 20-400) (FM 3-5)	s (08-2-C316.34-0001) (051-E-0006) (FM 100-5) (FM 21-11) (FM 57-38)		(F	AR 385 M 12-6 M 3-4)	6)		
	ITERA	T <b>ION:</b> 1	2	3	4	5	М	(Circle)
	СОММ	ANDER/LEADER ASSESSMENT	:	т	Р	U		(Circle)

**CONDITIONS:** Unit personnel are wounded and some may be chemically contaminated. Threat force contact has been broken. Unit defenses have been reorganized. Casualties are transported from defensive positions to designated casualty collection points. All methods of transport are employed. Some wounded enemy prisoners of war casualties may require transport. This task is performed simultaneously with other reorganization tasks. The tactical standing operating procedures (SOP) and higher headquarters OPORD are available. Simplified collective-protective equipment is on hand and/or field expedient and natural shelters are available. Some iterations of this task should be performed in MOPP4.

**TASK STANDARDS:** Casualties were transported as soon as the tactical situation permitted in accordance with the tactical standing operating procedures, OPORD, the provisions of the Geneva Conventions, and FM 8-10-16. At

MOPP-4, performance degradation factors increase the time required to transport casualties.

TASK STEPS AND PERFORMANCE MEASURES	GO	NO-GO
<ul> <li>* 1. Supervise transport of casualties.</li> <li>a. Monitor casualty transport operations for compliance with FM 8-10 and tactical standing operating procedures.</li> <li>b. Identify casualty collection points.</li> <li>c. Identify transport requirements.</li> <li>d. Supervise preparation of casualties for transport.</li> <li>e. Coordinate transport of casualties from unit area with higher headquarters personnel element in accordance with FM 8-10 and tactical standing operating procedures.</li> <li>f. Coordinate security requirements for the pickup site with sub elements and higher headquarters operations element.</li> <li>g. Disseminate transport information to unit personnel.</li> <li>h. Forward casualty feeder report and witness statements to higher headquarters personnel element in accordance with FM 12-6 and tactical standing operating procedures.</li> </ul>		
<ol> <li>Prepare casualties for transport.         <ul> <li>a. Provide first aide treatment to casualties.</li> <li>b. Report casualties, as required.</li> <li>c. Collect classified documents such as signal operating instructions/signal supplemental instructions, maps, overlays, and key lists.</li> <li>d. Secure custody of organizational equipment in accordance with tactical standing operating procedures.</li> </ul> </li> </ol>		

TASK STEPS AND PERFORMANCE MEASURES	GO	NO-GO
<ul> <li>Forward casualty feeder reports to unit headquarters in accordance with tactical standing operating procedures.</li> </ul>		
<ol> <li>Transport casualties to casualty collection points using manual carries.         <ol> <li>Select type of manual carry appropriate to situation and injury.</li> <li>Transport casualty without causing further injury in accordance with FM 8- 10.</li> </ol> </li> </ol>		
<ul> <li>4. Transport casualties to casualty collection points using litter carries. <ul> <li>a. Identify litter team(s).</li> <li>b. Construct improvised litter from available material, as required.</li> <li>c. Secure casualty on litter.</li> <li>d. Transport casualty without causing further injury in accordance with FM 8-10.</li> </ul> </li> </ul>		
<ul> <li>5. Transport casualties to a medical treatment facility using available vehicles.</li> <li>a. Load maximum number of casualties in accordance with FM 8-10.</li> <li>b. Secure casualties in vehicle.</li> <li>c. Transport casualties without causing further injury in accordance with FM 8-10.</li> </ul>		
<ul> <li>6. Request aero-medical evacuation.</li> <li>a. Transmit request in accordance with FM 8-10, OPORD, and tactical standing operating procedures.</li> <li>b. Select landing site, which provides sufficient space for helicopter hover, landing, and takeoff in accordance with FM 8-10 and FM 57-38.</li> <li>c. Supervise removal of all dangerous objects likely to be blown about prior to aircraft arrival.</li> <li>d. Supervise security of landing site in accordance with the tactical standing operating procedures.</li> </ul>		
<ul> <li>7. Assist in loading ambulance.</li> <li>a. Employ proper carrying and loading techniques in accordance with FM 8-10.</li> <li>b. Load casualties in the sequence directed by crew.</li> <li>c. Load casualties without causing unnecessary discomfort.</li> <li>d. Employ safety procedures in accordance with AR 385-10, FM 8-10, and tactical standing operating procedures.</li> <li>e. Employ environmental protection procedures in accordance with AR 200-1 and tactical standing operating procedures.</li> </ul>		
<ul> <li>8. Transport chemically contaminated casualties. <ul> <li>a. Assume MOPP-4.</li> <li>b. Mark contaminated casualties in accordance with the tactical standing operating procedures.</li> <li>c. Notify supporting MTF that contaminated casualties are en route to their location.</li> <li>d. Transport casualties directly to a designated decontamination and treatment station.</li> <li>e. Protect casualties from further contamination during transport.</li> </ul> </li> </ul>		
<ul> <li>9. Transport enemy prisoner of war casualties.</li> <li>a. Maintain security of enemy prisoner of war casualties in accordance with tactical standing operating procedures.</li> <li>b. Search enemy prisoner of war casualties for weapons and ordinance prior to evacuation.</li> </ul>		

TASK STEPS AND PERFORMANCE MEASURES	GO	NO-GO
c. Transport enemy prisoners of war casualties in accordance with the provisions of the Geneva Conventions and the tactical standing operating procedures.		

TASK PERFORMANCE / EVALUATION SUMMARY BLOCK								
ITERATION	1	2	3	4	5	м	TOTAL	
TOTAL TASK STEPS EVALUATED								
TOTAL TASK STEPS "GO"								
TRAINING STATUS "GO"/"NO-GO"								

### SUPPORTING INDIVIDUAL TASKS

Task Number	Task Title	References
031-503-1015(SL1)	PROTECT YOURSELF FROM NBC INJURY/CONTAMINATION WITH THE	STP 21-1-SMCT
	APPROPRIATE MISSION-ORIENTED	
	PROTECTIVE POSTURE (MOPP) GEAR	
031-503-1023(SL2)	PROTECT YOURSELF FROM NBC	STP 21-24-SMCT
	INJURY/CONTAMINATION WHEN	
	CHANGING MISSION-ORIENTED	
	PROTECTIVE POSTURE (MOPP) GEAR	
031-503-1035(SL1)	PROTECT YOURSELF FROM	STP 21-1-SMCT
	CHEMICAL/BIOLOGICAL CONTAMINATION	
	USING YOUR ASSIGNED PROTECTIVE MASK	
031-503-3008(SL2)	IMASK IMPLEMENT MISSION-ORIENTED	STP 21-24-SMCT
031-000-000(OLZ)	PROTECTIVE POSTURE	011 21-24-01001
081-831-0101(SL2)	REQUEST MEDICAL EVACUATION	STP 21-24-SMCT
081-831-1000(SL1)	EVALUATE A CASUALTY	STP 21-1-SMCT
081-831-1046(SL1)	TRANSPORT A CASUALTY	STP 21-1-SMCT
081-831-1054(SL2)	EVACUATE CASUALTIES	STP 21-24-SMCT
191-376-4102(SL2)	Escort EPW/CI to Rear Areas	STP 21-24-SMCT
441-091-2000(SL2)	Defend Against Air Attack (Active)	STP 21-24-SMCT
441-091-3000(SL3)	Supervise the Implementation of Air Defense Measures	STP 21-24-SMCT
805C-PAD-2060(SL2	Report Casualties	STP 21-24-SMCT
850-001-2000(SL2)	Employ Accident Prevention Measures and Risk Mgt Process	STP 21-24-SMCT
850-001-3001(SL3)	Control Mission Safety Hazard	STP 21-24-SMCT
850-001-4001(SL4)	Integrate Risk Mgt Into Platoon	STP 21-24-SMCT
		5 <u>21 21 6</u> 61

## SUPPORTING COLLECTIVE TASKS: NONE

## **OPFOR TASKS AND STANDARDS**

TASK: Conduct Hasty Ambush (34-OPFOR-1003)

**CONDITION:** OPFOR element is moving in a concealed area when an enemy element is reported moving along an adjacent route.

**STANDARD:** The ambush site was prepared before the arrival of enemy element. The enemy force was surprised and casualties were inflicted within the designated kill zone. Delayed enemy march element from reaching its specified destination. Withdrew, on order, within two minutes of ambush initiation. Reported results of mission to headquarters.

**TASK:** Disrupt Enemy Movement and Operations Using Tactical Nuclear Weapons (34-OPFOR-1002)

**CONDITION:** Orders have been received to use tactical nuclear weapons in the enemy's rear. Key locations have been identified.

**STANDARD:** Tactical nuclear missiles were delivered on target. Movement of equipment and supplies was disrupted or delayed to forward areas. Enemy equipment and supplies were destroyed. A high rate of nuclear casualties was inflicted among enemy troops.

TASK: Conduct Terrorist and Saboteur Attacks (34-OPFOR-1013)

**CONDITION:** OPFOR dispatches small team(s) into enemy rear area to disrupt support operations.

**STANDARD:** Rear support bases and command and control facilities were located. Rear area support operations were delayed and disrupted. Rear area bases were infiltrated to conduct sabotage and terrorist activities. Supplies and equipment were destroyed and casualties were inflicted.

TASK: Disrupt Friendly Defensive Operations (34-OPFOR-1014)

**CONDITION:** Friendly forces are establishing local defensive positions and obstacles. OPFOR element receives orders to harass and disrupt these efforts. OPFOR has offensive air support and NBC weapons available.

**STANDARD:** OPFOR element located and penetrated friendly positions and caused a halt or disruption in work being completed on defenses.

TASK: Breach an Obstacle (34-OPFOR-1015)

**CONDITION:** OPFOR lead element encounters an obstacle blocking its avenue of approach as it advances toward friendly forces.

**STANDARD:** OPFOR lead element breached the obstacle before the OPFOR main body reached the site.

**TASK:** Disrupt Enemy Movement and Operations Using Persistent and Non-Persistent Chemical Weapons (34-OPFOR-1001)

**CONDITION:** Conventional artillery weapons or aircraft are available to deliver chemical weapons. Routes and key bases in the rear area have been selected.

**STANDARD:** Chemical agents were delivered into targeted areas. The movement of enemy supplies and equipment to forward areas was delayed by disrupting command and control systems. Enemy movement was successfully channeled into predesignated ambush areas. Enemy supplies and equipment were contaminated. A high rate of casualties were inflicted on enemy forces.

**TASK:** Conduct Deliberate Ambush (34-OPFOR-1004)

**CONDITION:** OPFOR element is operating along an enemy major supply route. Intelligence has reported an enemy convoy approaching the element. Headquarters has ordered complete destruction of the march element. The march element is approximately fifteen minutes from the ambush point. OPFOR element possesses automatic weapons, anti-armor weapons, and command detonated mines.

**STANDARD:** Prepared ambush site before arrival of enemy convoy. Surprised enemy forces. Forced enemy march element to halt in kill zone. Killed, wounded, or captured enemy personnel and destroyed all vehicles and equipment. Consolidated and withdrew from the area on order. Results of the mission were reported to headquarters.

ELEMENTS: COMPANY COMPANY HEADQUARTERS THREE C&J PLT HQ AIR RECON PLATOON HQ EW PLATOON HQ EW PLT HQ

TASK: Conduct Battlefie	eld Stress Reduction and P	revention P	rocedu	ures	(08-2-F	R303.3	34-0001)	
( <u>FM 22-51</u> )	(158-M-138	5)		· ·		1 600-6	3-10)	
(FM 26-2)	(FM 3-4)			(F	M 3-5)			
				_				
ITEF	RATION:	1	2	3	4	5	М	(Circle)
CON	MANDER/LEADER ASSE	ESSMENT:		Т	Ρ	U		(Circle)

**CONDITIONS:** Combat health support operations have commenced. Unit personnel are deployed in support of higher headquarters operations. The unit's sleep plan and SOP to manage battle fatigue have been developed. Personnel have been cross-trained on critical tasks. Operations are continuous over a prolonged period of time causing stressful situations for personnel. The commander has directed that battlefield stress management procedures be implemented. Simplified collective-protective equipment is on hand and/or field expedient and natural shelters are available. NOTE: Due to the technical knowledge and skills required to perform some military occupational specialty specific tasks, caution must be exercised when cross training personnel. For instance, nonmedical personnel cannot be cross trained to perform military occupational specialty specific medical tasks. Some iterations of this task should be performed in MOPP4.

**TASK STANDARDS:** Unit applied techniques to counter battlefield stress. At MOPP-4, performance degradation factors increase the need for stress prevention implementation.

TASK STEPS AND PERFORMANCE MEASURES	GO	NO-GO
<ul> <li>* 1. Perform stress prevention leader actions.</li> <li>a. Issue warning orders, OPORDs, and FRAGOs to the lowest possible level.</li> <li>b. Provide soldiers an accurate assessment of the friendly and enemy situation.</li> <li>c. Brief leader's intention to all unit personnel.</li> <li>d. Speak positively concerning the unit's missions, purpose, and abilities.</li> <li>e. Encourage a positive attitude throughout the unit.</li> <li>f. Institute an information dissemination plan designed to quell and prevent rumors.</li> <li>g. Inform personnel of availability of religious support.</li> </ul>		
<ul> <li>* 2. Implement sleep plan.</li> <li>a. Provide a safe and secure area away from vehicles and other high noise activities.</li> <li>b. Adjust the sleep plan as dictated by tactical situation.</li> <li>c. Enforce the sleep plan in accordance with the tactical standing operating procedures.</li> </ul>		
<ul> <li>* 3. Implement task rotation or restructuring procedures.</li> <li>a. Alternate cross trained unit personnel on critical tasks, as required.</li> <li>b. Rotate unit personnel between demanding and nondemanding tasks.</li> <li>c. Assign two soldiers to function independently on tasks requiring a high degree of accuracy.</li> <li>d. Adjust task rotation policies and procedures to the tactical situation.</li> </ul>		

TASK STEPS AND PERFORMANCE MEASURES	GO	NO-GO
<ul> <li>* 4. Implement stress coping and management techniques. <ul> <li>a. Integrate new members into the unit immediately.</li> <li>b. Assist soldiers in resolving home front problems.</li> <li>c. Implement a buddy system to observe signs of stress or battle fatigue among soldiers and leaders.</li> <li>d. Provide instruction on relaxation techniques to all personnel prior to deployment.</li> <li>e. Conduct after action debriefings.</li> <li>f. Schedule a critical event debriefing after any especially traumatic event in accordance with FM 22-51.</li> <li>g. Conduct unit award, decoration, recognition, and memorial ceremonies.</li> </ul> </li> </ul>		
<ul> <li>* 5. Implement stress control techniques.</li> <li>a. Implement a plan to deal with mild, seriously stressed, or battle fatigue cases.</li> <li>b. Assign soldiers showing signs of severe stress or battle fatigue to simple tasks.</li> <li>c. Direct personnel to be supportive of stressed or battle fatigue soldiers.</li> <li>d. Refer soldiers showing signs of serious stress or battle fatigue to supporting medical treatment facility for evaluation.</li> <li>e. Reintegrate "return-to-duty" soldiers into their specific element.</li> </ul>		
<ul> <li>6. Employ stress prevention measures. <ul> <li>a. Maintain a positive attitude concerning the unit's mission, purpose, and abilities.</li> <li>b. Comply with commander's sleep plan.</li> <li>c. Identify other soldiers with signs of stress or battle fatigue.</li> <li>d. Provide immediate buddy aid support.</li> <li>e. Report signs of stress or battle fatigue in other soldiers to immediate supervisor.</li> <li>f. Accept new unit members immediately.</li> <li>g. Practice relaxation techniques at appropriate times and places.</li> <li>h. Participate in buddy systems and after action debriefings.</li> </ul> </li> </ul>		

TASK PERFORMANCE / EVALUATION SUMMARY BLOCK							
ITERATION	1	2	3	4	5	М	TOTAL
TOTAL TASK STEPS EVALUATED							
TOTAL TASK STEPS "GO"							
TRAINING STATUS "GO"/"NO-GO"							

## SUPPORTING INDIVIDUAL TASKS

# Task Number

Task Number	Task Title	References
071-326-5502(SL2)	Issue a Fragmentary Order	STP 21-24-SMCT
071-326-5503(SL2)	Issue a Warning Order	STP 21-24-SMCT
071-326-5505(SL2)	Issue an Oral Operation Order	STP 21-24-SMCT
805C-PAD-4595(SL4	Supervise Cross-leveling of Personnel	STP 21-24-SMCT
850-001-2000(SL2)	Employ Accident Prevention Measures and	STP 21-24-SMCT
	Risk Mgt Process	
850-001-3001(SL3)	Control Mission Safety Hazard	STP 21-24-SMCT

#### SUPPORTING INDIVIDUAL TASKS

Task Number	Task Title	References
850-001-4001(SL4)	Integrate Risk Mgt Into Platoon	STP 21-24-SMCT
S3-9001.18-0001	Manage Organizational Stress	STP 21-II-MQS
		STP 21-I-MQS
S3-9001.18-0002	Minimize Combat Stress	STP 21-II-MQS
		STP 21-I-MQS

SUPPORTING COLLECTIVE TASKS: NONE

#### **OPFOR TASKS AND STANDARDS**

**TASK:** Disrupt Enemy Movement and Operations Using Persistent and Non-Persistent Chemical Weapons (34-OPFOR-1001)

**CONDITION:** Conventional artillery weapons or aircraft are available to deliver chemical weapons. Routes and key bases in the rear area have been selected.

**STANDARD:** Chemical agents were delivered into targeted areas. The movement of enemy supplies and equipment to forward areas was delayed by disrupting command and control systems. Enemy movement was successfully channeled into predesignated ambush areas. Enemy supplies and equipment were contaminated. A high rate of casualties were inflicted on enemy forces.

TASK: Conduct Air Attacks (34-OPFOR-1006)

**CONDITION:** OPFOR elements in the rear area have forwarded the coordinates of enemy facilities/elements. OPFOR aircraft have been dispatched to attack enemy installations or convoys.

**STANDARD:** Support sites, command and control facilities, and/or convoys were located. Attack runs on designated targets were conducted. Enemy equipment, supplies, and vehicles were destroyed and enemy personnel were killed.

ELEMENTS: COMPANY HEADQUARTERS THREE C&J PLT HQ EW PLT HQ AIR RECON PLATOON HQ EW PLATOON HQ COMPANY

TASK: Perform Field Sanitat	tion Functions (08-2-R315.	34-000	)1)					
( <u>FM 21-10</u> ) (FM 21-10-1)	(AR 385-10) (FM 3-4)			· ·	R 40-5 M 3-5)	,		
(11121-10-1)	(1 1 0 4)			(i	W 0 0)			
ITERATI	ON:	1	2	3	4	5	М	(Circle)
СОММА	NDER/LEADER ASSESSM	ENT:		Т	Р	U		(Circle)

**CONDITIONS:** Health hazards exist that require field sanitation measures. The unit is in the field without permanent sanitation or water facilities. The commander has selected and trained the unit field sanitation team. The combat health support plan, tactical standing operating procedures, and higher headquarters OPORD are available. All required sanitation equipment is available. Field sanitation measures are continuous and are performed simultaneously with other operational tasks. Simplified collective-protective equipment is on hand and/or field expedient and natural shelters are available. Some iterations of this task should be performed in MOPP4.

**TASK STANDARDS:** Field sanitation measures were accomplished in accordance with the tactical standing operating procedures, OPORD, and FM 21-10. Field sanitation team performed field sanitation measures in accordance with the tactical standing operating procedures, FM 21-10, and commander's guidance. At MOPP-4, only minimum essential sanitation activities are performed.

TASK STEPS AND PERFORMANCE MEASURES	GO	NO-GO
* 1. Commander directs field sanitation measures.		
a. Direct field sanitation activities to counter the medical threat.		
<ul> <li>Monitor field sanitation activities for compliance with FM 21-10 and tactical standing operating procedures.</li> </ul>		
c. Enforce individual field sanitation measures.		
<ul> <li>Request assistance from the supporting preventive medicine element for sanitation problems that are beyond the expertise of the unit's field</li> </ul>		
sanitation team in accordance with tactical standing operating procedures and OPORD.		
e. Correct field sanitation deficiencies.		
<ol> <li>Report field sanitation deficiencies which cannot be corrected by unit personnel to the field sanitation team.</li> </ol>		
g. Enforce safety procedures in accordance with AR 385-10 and tactical standing operating procedures.		
h. Enforce environmental protection procedures in accordance with AR 200-1 and tactical standing operating procedures		
2. Field sanitation team supervises unit field sanitation measures.		
<ul> <li>Maintain field sanitation basic load in accordance with AR 40-5 and FM 21- 10-1.</li> </ul>		
<ul> <li>Supervise distribution of field sanitation basic load items in accordance with AR 40-5 and FM 21-10-1.</li> </ul>		
<ul> <li>c. Test unit water supply for required chlorine residual level in accordance with FM 21-10-1 and tactical standing operating procedures.</li> </ul>		

TASK STEPS AND PERFORMANCE MEASURES	GO	NO-GO
d. Inspect water containers and trailers in accordance with FM 21-10-1 and		
tactical standing operating procedures.		
e. Monitor personnel to ensure use of personal protective measures against		
arthropods (skin, clothing, and bed net repellent) and rodents in accordance		
with applicable directives and commander's guidance.		
f. Conduct rodents surveys, as required.		
g. Monitor personnel for employment of correct hygiene measures.		
h. Monitor waste facilities and procedures for compliance with AR 40-5, FM		
21-10-1, and tactical standing operating procedures as required.		
<ol> <li>Inspect latrines and urinals in accordance with FM 21-10-1 and tactical</li> </ol>		
standing operating procedures.		
<ol><li>Inspect liquid and solid waste disposal facilities to ensure compliance with</li></ol>		
AR 40-5, FM 21-10-1, and tactical standing operating procedures.		
k. Inspect hand washing devices in accordance with FM 21-10-1 and tactical		
standing operating procedures.		
I. Inspect transport, storage, preparation, and service of food for compliance		
with FM 21-10-1 and tactical standing operating procedures.		
m. Provide advice, recommendations, and training requirements to the		
commander.		
n. Enforce safety procedures in accordance with AR 385-10 and tactical		
standing operating procedures.		
o. Enforce environmental protection procedures in accordance with AR 200-1		
and tactical standing operating procedures.		
<ol><li>Employ field sanitation measures.</li></ol>		
a. Maintain prescribed load of water purification materials in accordance with		
AR 40-5, FM 21-10, and tactical standing operating procedures.		
b. Prepare non potable water for personal use in accordance with FM 21-10		
and tactical standing operating procedures.		
<ul> <li>c. Consume only water designated as potable.</li> </ul>		
d. Maintain latrines and hand washing facilities in accordance with FM 21-10		
and tactical standing operating procedures.		
<ul> <li>Employ preventive measures against cold and heat injuries.</li> </ul>		
f. Employ personal hygiene measures.		
g. Employ preventive measures against arthropod and rodent infestation, to		
include using skin, clothing, and bed net repellent.		
h. Report field sanitation deficiencies to the field sanitation team.		
i. Employ safety procedures in accordance with AR 385-10 and tactical		
standing operating procedures.		
j. Employ environmental protection procedures in accordance with AR 200-1		
and tactical standing operating procedures.		

TASK PERFORMANCE / EVALUATION SUMMARY BLOCK							
ITERATION	1	2	3	4	5	м	TOTAL
TOTAL TASK STEPS EVALUATED							
TOTAL TASK STEPS "GO"							
TRAINING STATUS "GO"/"NO-GO"							

#### SUPPORTING INDIVIDUAL TASKS

Task Number	Task Title	References
03-8310.00-3021	Protect Yourself Against Biting Insects	STP 21-II-MQS
00 00 10100 0021	Protoct Podroch / Gamot Diang moooto	STP 21-I-MQS
03-8310.00-3022	Protect Yourself Against Diarrhea and Dysentery	STP 21-II-MQS
	_ ) ,	STP 21-I-MQS
03-8310.00-3023	Practice Personal Hygiene to Maintain Fitness	STP 21-II-MQS
		STP 21-I-MQS
04-3304.01-0002	Conduct Inspection	STP 21-II-MQS
		STP 21-I-MQS
04-8310.00-3017	Protect Yourself Against Cold	STP 21-II-MQS
		STP 21-I-MQS
04-8310.00-3018	Give First Aid for Frostbite	STP 21-II-MQS
04 0040 00 0040		STP 21-I-MQS
04-8310.00-3019	Protect Yourself Against Heat	STP 21-II-MQS STP 21-I-MQS
04-8310.00-3020	Give First Aid for Heat Injuries	STP 21-II-MQS
04-0310.00-3020	Give Thist Ald for Tleat injunes	STP 21-I-MQS
081-831-0102	SUPERVISE UNIT PREVENTIVE MEDICINE	STP 21-24-SMCT
001 001 0102	AND FIELD SANITATION PROCEDURES	011 21 21 01101
081-831-1008(SL1)	PERFORM FIRST AID FOR HEAT INJURIES	STP 21-1-SMCT
081-831-1045(SL1)	PERFORM FIRST AID FOR COLD INJURIES	STP 21-1-SMCT
081-831-1047(SL4)	SUPERVISE THE IMPLEMENTATION OF PREVENTIVE MEDICINE POLICIES	STP 21-24-SMCT
081-831-1053(SL1)	PRACTICE INDIVIDUAL PREVENTIVE	STP 21-1-SMCT
	MEDICINE COUNTERMEASURES	
081-831-1055(SL4)	ENSURE UNIT COMBAT LIFESAVER REQUIREMENTS ARE MET	STP 21-24-SMCT
081-831-9000(SL2)	IMPLEMENT PREVENTIVE MEDICINE MEASURES (PMM)	STP 21-24-SMCT
850-001-2000(SL2)	Employ Accident Prevention Measures and Risk Mgt Process	STP 21-24-SMCT
850-001-3001(SL3)	Control Mission Safety Hazard	STP 21-24-SMCT
850-001-4001(SL4)	Integrate Risk Mgt Into Platoon	STP 21-24-SMCT

#### SUPPORTING COLLECTIVE TASKS: NONE

#### **OPFOR TASKS AND STANDARDS**

TASK: Disrupt Enemy Movement and Operations Using Tactical Nuclear Weapons (34-OPFOR-1002)

**CONDITION:** Orders have been received to use tactical nuclear weapons in the enemy's rear. Key locations have been identified.

**STANDARD:** Tactical nuclear missiles were delivered on target. Movement of equipment and supplies was disrupted or delayed to forward areas. Enemy equipment and supplies were destroyed. A high rate of nuclear casualties was inflicted among enemy troops.

**TASK:** Disrupt Enemy Movement and Operations Using Persistent and Non-Persistent Chemical Weapons (34-OPFOR-1001)

**CONDITION:** Conventional artillery weapons or aircraft are available to deliver chemical weapons. Routes and key bases in the rear area have been selected.

**STANDARD:** Chemical agents were delivered into targeted areas. The movement of enemy supplies and equipment to forward areas was delayed by disrupting command and control systems. Enemy movement was successfully channeled into predesignated ambush areas. Enemy supplies and equipment were contaminated. A high rate of casualties were inflicted on enemy forces.

TASK: Conduct Hasty Ambush (34-OPFOR-1003)

**CONDITION:** OPFOR element is moving in a concealed area when an enemy element is reported moving along an adjacent route.

**STANDARD:** The ambush site was prepared before the arrival of enemy element. The enemy force was surprised and casualties were inflicted within the designated kill zone. Delayed enemy march element from reaching its specified destination. Withdrew, on order, within two minutes of ambush initiation. Reported results of mission to headquarters.

TASK: Conduct Air Attacks (34-OPFOR-1006)

**CONDITION:** OPFOR elements in the rear area have forwarded the coordinates of enemy facilities/elements. OPFOR aircraft have been dispatched to attack enemy installations or convoys.

**STANDARD:** Support sites, command and control facilities, and/or convoys were located. Attack runs on designated targets were conducted. Enemy equipment, supplies, and vehicles were destroyed and enemy personnel were killed.

TASK: Conduct Raid (34-OPFOR-1009)

**CONDITION:** OPFOR element has occupied an objective rally point and has orders to conduct a raid on a rear area base.

**STANDARD:** Enemy forces were surprised. Assaulted enemy support base and accomplished assigned tasks. Specified equipment and supplies were destroyed. Decisive engagement was avoided. All personnel were withdrawn from the area within the prescribed time. The collected intelligence data satisfied the Priority Intelligence Requirements.

## ELEMENTS: EW PLT HQ COMPANY HEADQUARTERS THREE C&J PLT HQ AIR RECON PLATOON HQ EW PLATOON HQ

 
 TASK:
 Perform Unit Graves Registration (GRREG) Operations (10-2-C318.34-0001) (FM 10-63-1) (FM 10-63) (FM 3-4) (FM 3-5)

ITERATION:	1	2	3	4	5	М	(Circle)
COMMANDER/LEADER ASSESSM	IENT:		Т	Р	U		(Circle)

**CONDITIONS:** The company has sustained fatalities. The tactical situation permits graves registration operations to be performed. Some remains may be contaminated. Tactical standing operating procedures is available. There are no graves registration personnel available. The task is performed by non-mortuary affairs personnel. The theater commander has authorized emergency burials. Note: At MOPP-4 only those tasks deemed mission essential by the commander are performed. Some iterations of this task should be performed in MOPP4.

**TASK STANDARDS:** Company either recovered the killed in action and evacuated them to a designated mortuary affairs collection point or performed an emergency burial. Personal possessions were not lost. Locations of emergency graves were recorded and reported to higher headquarters.

TASK STEPS AND PERFORMANCE MEASURES	GO	NO-GO
<ul> <li>* 1. Company commander designates a search and recovery team.</li> <li>a. Selects search and recovery team leaders.</li> <li>b. Issues guidance.</li> </ul>		
<ul> <li>* 2. Team leader prepares for the search.</li> <li>a. Performs a map or aerial reconnaissance of the search area.</li> <li>b. Identifies additional support requirements.</li> <li>c. Requests additional support requirements from higher headquarters.</li> <li>d. Identifies search pattern to be used.</li> <li>e. Coordinates nuclear, biological, and chemical and explosive ordinance disposal assistance with higher headquarters.</li> <li>f. Coordinates security of area with higher headquarters.</li> </ul>		
<ul> <li>* 3. Team leader supervises the search, recovery, and evacuation operations. <ul> <li>a. Briefs search and recovery team(s) on operational procedures.</li> <li>b. Issues personal effects bags, human remains pouches (if available), and nuclear, biological, and chemical agent tags.</li> <li>c. Assigns area of search.</li> <li>d. Monitors search and recovery team(s) operations for compliance with tactical standing operating procedures and commander's guidance.</li> <li>e. Coordinates evacuation operations with higher headquarters.</li> <li>f. Forwards situation report in accordance with tactical standing operating procedures.</li> </ul> </li> </ul>		
<ul> <li>4. Conduct the search.</li> <li>a. Check immediate area for mines or booby traps.</li> <li>b. Search assigned areas for remains and personal effects.</li> <li>c. Mark terrain locations of remains with pegs.</li> <li>d. Collect all disassociated personal effects.</li> </ul>		

TASK STEPS AND PERFORMANCE MEASURES	GO	NO-GO
<ul> <li>e. Record the eight digit grid coordinate of the recovery site.</li> <li>5. Recover remains. <ul> <li>a. Establish tentative identification.</li> <li>b. Attach nuclear, biological, and chemical tag or tag marked with a large "C" to contaminated or contagious remains.</li> <li>c. Attach personal effects to remains.</li> <li>d. Shroud remains with available materials.</li> <li>e. Prepare a recovery site sketch of the site.</li> <li>f. Prepare a map overlay of the recovery site.</li> </ul> </li> </ul>		
<ul> <li>6. Evacuate remains.</li> <li>a. Verify personal effects are attached to remains.</li> <li>b. Load remains in ground transportation feet first, in aircraft head first.</li> <li>c. Transport remains in a covered vehicle or aircraft to a designated mortuary affairs collection point.</li> </ul>		
<ul> <li>* 7. Team leader supervises emergency burials.</li> <li>a. Identifies specific burial site.</li> <li>b. Supervises marking of grave site.</li> <li>c. Supervises the burying of all recovered remains and their personal effects.</li> </ul>		
<ul> <li>8. Perform emergency burials.</li> <li>a. Prepare the grave site.</li> <li>b. Place remains in the grave.</li> <li>c. Mark all grave sites.</li> <li>d. Bury U.S. , Allied, and enemy forces remains and personal effects in separate grave site(s).</li> </ul>		

TASK PERFORMANCE / EVALUATION SUMMARY BLOCK							
ITERATION	1	2	3	4	5	М	TOTAL
TOTAL TASK STEPS EVALUATED							
TOTAL TASK STEPS "GO"							
TRAINING STATUS "GO"/"NO-GO"							

Task Number	Task Title	References
071-329-1006(SL1)	Navigate from One Point on the Ground to Another Point While Dismounted	STP 21-1-SMCT
071-329-1019(SL2)	Use a Map Overlay	STP 21-24-SMCT
071-329-1030(SL1)	Navigate from One Point on the Ground to Another Point While Mounted	STP 21-1-SMCT
091-CLT-4029(SL2)	Supervise Preventive Maintenance Checks and Services (PMCS)	STP 21-24-SMCT
101-515-1997(SL1)	Inter Isolated Remains (after receiving authorization)	STP 21-1-SMCT
101-515-1998(SL1)	Evacuate Isolated Remains	STP 21-1-SMCT
101-515-1999(SL1)	Recover Isolated Remains	STP 21-1-SMCT
850-001-2000(SL2)	Employ Accident Prevention Measures and Risk Mgt Process	STP 21-24-SMCT

## SUPPORTING INDIVIDUAL TASKS

Task Number 850-001-3001(SL3) 850-001-4001(SL4) Task Title Control Mission Safety Hazard Integrate Risk Mgt Into Platoon References STP 21-24-SMCT STP 21-24-SMCT

# SUPPORTING COLLECTIVE TASKS: NONE

#### **OPFOR TASKS AND STANDARDS**

TASK: Disrupt Enemy Movement and Operations Using Tactical Nuclear Weapons (34-OPFOR-1002)

**CONDITION:** Orders have been received to use tactical nuclear weapons in the enemy's rear. Key locations have been identified.

**STANDARD:** Tactical nuclear missiles were delivered on target. Movement of equipment and supplies was disrupted or delayed to forward areas. Enemy equipment and supplies were destroyed. A high rate of nuclear casualties was inflicted among enemy troops.

**TASK:** Disrupt Enemy Movement and Operations Using Persistent and Non-Persistent Chemical Weapons (34-OPFOR-1001)

**CONDITION:** Conventional artillery weapons or aircraft are available to deliver chemical weapons. Routes and key bases in the rear area have been selected.

**STANDARD:** Chemical agents were delivered into targeted areas. The movement of enemy supplies and equipment to forward areas was delayed by disrupting command and control systems. Enemy movement was successfully channeled into predesignated ambush areas. Enemy supplies and equipment were contaminated. A high rate of casualties were inflicted on enemy forces.

#### ELEMENTS: COMPANY HEADQUARTERS THREE C&J PLT HQ EW PLT HQ EW PLATOON HQ

TASK:	Receive Airdrop Resupply ( <u>FM 10-500-7)</u> (FM 10-500-1)	(10-2-C319.34-0001) (FM 100-27)			(F	M 10-2	27)		
	ITERATION:		1	2	3	4	5	М	(Circle)
	COMMANDER	R/LEADER ASSESSME	NT:		Т	Р	U		(Circle)

**CONDITIONS:** Since normal supply support transportation is unavailable, supplies and equipment are requested by airdrop. NOTE: Airdrop of supplies and equipment may be preplanned or immediate. Some iterations of this task should be performed in MOPP4.

**TASK STANDARDS:** Supplies, equipment, and rigging gear were derigged and recovered. The time to recover and derig is increased when in MOPP-4.

TASK STEPS AND PERFORMANCE MEASURES	GO	NO-GO
<ol> <li>Request supplies and equipment by airdrop.         <ul> <li>a. Identify supplies and equipment needed.</li> <li>b. Identify drop zone.</li> <li>c. State date and time of airdrop request.</li> <li>d. Forward request for pre planned or immediate airdrop to S4 section.</li> </ul> </li> </ol>		
<ul> <li>* 2. Company commander develops airdrop supply and equipment receipt plan.</li> <li>a. Designates a recovery officer and safety officer.</li> <li>b. Verifies delivery time and location with S4 section.</li> <li>c. Coordinates survey of drop zone or area of operations with either pathfinders, combat control team, or drop zone survey team through S2/S3 section.</li> <li>d. Prepares recovery and alternate plans.</li> <li>e. Identifies the number of people, equipment, and vehicles required for the recovery of supplies and equipment.</li> <li>f. Coordinates transportation and materials handling equipment support with the S4 section.</li> <li>g. Briefs personnel on the tactical situation, recovery plan, and alternative plans.</li> </ul>		
<ul> <li>3. Receive supplies and equipment. <ul> <li>a. Secure drop zone or area of operations.</li> <li>b. Derig supplies and equipment.</li> <li>c. Record shortage.</li> <li>d. Identify damaged items.</li> <li>e. Evacuate supplies and equipment.</li> <li>f. Retrieve airdrop rigging equipment.</li> <li>g. Bury or destroy airdrop rigging equipment that cannot be removed.</li> <li>h. Inspect the drop zone to make certain no serviceable airdrop equipment is left behind.</li> <li>i. Forward airdrop equipment to nearest collection point or other location as directed by the S4 section.</li> <li>j. Forward situation report to S2/S3 and S4 sections.</li> </ul> </li> </ul>		

TASK PERFORMANCE / EVALUATION SUMMARY BLOCK							
ITERATION	1	2	3	4	5	м	TOTAL
TOTAL TASK STEPS EVALUATED							
TOTAL TASK STEPS "GO"							
TRAINING STATUS "GO"/"NO-GO"							

## SUPPORTING INDIVIDUAL TASKS

Task Number	Task Title	References
101-92Y-0001(SL4)	Supervise Supply Activities	STP 21-24-SMCT
101-92Y-0002(SL3)	Plan Tactical Re-Supply Operations	STP 21-24-SMCT
113-637-2001(SL1)	Communicate via a Tactical Radio	STP 21-1-SMCT
151-357-0001(SL4)	Supervise CSS Functions During Platoon Operations	STP 21-24-SMCT
850-001-2000(SL2)	Employ Accident Prevention Measures and Risk Mgt Process	STP 21-24-SMCT
850-001-3001(SL3)	Control Mission Safety Hazard	STP 21-24-SMCT
850-001-4001(SL4)	Integrate Risk Mgt Into Platoon	STP 21-24-SMCT

## SUPPORTING COLLECTIVE TASKS: NONE

### **OPFOR TASKS AND STANDARDS**

TASK: Conduct Electronic Warfare (34-OPFOR-1012)

**CONDITION:** OPFOR employs collection and direction finding assets (ground and air), to monitor and locate enemy forces.

**STANDARD:** The positions of enemy command, intelligence, and logistics units were located. The locations of the positions were forwarded to OPFOR headquarters. Jamming signals were used against enemy radio receivers. Enemy radio nets were monitored and all information of intelligence value was reported to OPFOR HQ.

TASK: Disrupt Enemy Movement and Operations Using Tactical Nuclear Weapons (34-OPFOR-1002)

**CONDITION:** Orders have been received to use tactical nuclear weapons in the enemy's rear. Key locations have been identified.

**STANDARD:** Tactical nuclear missiles were delivered on target. Movement of equipment and supplies was disrupted or delayed to forward areas. Enemy equipment and supplies were destroyed. A high rate of nuclear casualties was inflicted among enemy troops.

**TASK:** Disrupt Enemy Movement and Operations Using Persistent and Non-Persistent Chemical Weapons (34-OPFOR-1001)

**CONDITION:** Conventional artillery weapons or aircraft are available to deliver chemical weapons. Routes and key bases in the rear area have been selected.

**STANDARD:** Chemical agents were delivered into targeted areas. The movement of enemy supplies and equipment to forward areas was delayed by disrupting command and control systems. Enemy movement was successfully channeled into predesignated ambush areas. Enemy supplies and equipment were contaminated. A high rate of casualties were inflicted on enemy forces.

**TASK:** Conduct Aerial Reconnaissance (34-OPFOR-1007)

**CONDITION:** OPFOR HQ requires intelligence on the location and identification of enemy elements. Aircraft is dispatched to take photographs and conduct a visual inspection of enemy area.

**STANDARD:** Located and photographed enemy positions in assigned sectors, to include: support and storage bases and command and control facilities. Visual checks were conducted when possible. The enemy was not engaged. Priority Intelligence Requests and other Information Requirements were reported to OPFOR HQ.

TASK: Conduct Hasty Ambush (34-OPFOR-1003)

**CONDITION:** OPFOR element is moving in a concealed area when an enemy element is reported moving along an adjacent route.

**STANDARD:** The ambush site was prepared before the arrival of enemy element. The enemy force was surprised and casualties were inflicted within the designated kill zone. Delayed enemy march element from reaching its specified destination. Withdrew, on order, within two minutes of ambush initiation. Reported results of mission to headquarters.

TASK: Maintain Contact (34-OPFOR-1011)

**CONDITION:** OPFOR element is tactically engaged with enemy base defense forces. Enemy forces are withdrawing under pressure.

**STANDARD:** The enemy forces were engaged decisively. As the enemy withdrew, the unit or force advanced maintaining contact.

**TASK:** Conduct Sniper Operations (34-OPFOR-1005)

**CONDITION:** OPFOR element has received a sniper mission from headquarters. Snipers are assigned missions in the enemy rear area along major supply routes and near support sites.

**STANDARD:** Infiltrated enemy area of operations and set up a well concealed location. Vehicle drivers or personnel on foot were engaged with short bursts of semiautomatic fire. Selected targets were killed or wounded. Prevented position from being discovered and evacuated the area without being detected. Results of the operation were reported to OPFOR headquarters.

TASK: Attack (34-OPFOR-1010)

**CONDITION:** Enemy rear area support base has been located. PIR's and other intelligence requirements have been obtained by OPFOR patrols. Element has automatic and anti-armor weapons, and light mortars. Element is approximately the size of two platoons.

**STANDARD:** An attack plan was developed. An attack was initiated using a scheme of maneuver that exploited enemy flanks, gaps, and weaknesses. Covered and concealed routes were used to approach enemy areas. Employed indirect fire to support attack. Penetrated enemy defenses. Destroyed equipment and supplies, inflicted casualties, isolated the support base, and blocked reinforcements. The enemy unit was forced to displace.

TASK: Conduct Air Attacks (34-OPFOR-1006)

**CONDITION:** OPFOR elements in the rear area have forwarded the coordinates of enemy facilities/elements. OPFOR aircraft have been dispatched to attack enemy installations or convoys.

**STANDARD:** Support sites, command and control facilities, and/or convoys were located. Attack runs on designated targets were conducted. Enemy equipment, supplies, and vehicles were destroyed and enemy personnel were killed.

# **ELEMENT: COMPANY HEADQUARTERS**

TASK: Provide Cor	mpany Supply Suppo	ort (10-2-C320.34	4-0001	I)					
( <u>DA PAM 71</u>	<u>D-2-1</u> )	(AR 710-2)			(F	M 3-4)			
(FM 34-35)		(FM 3-5)							
	ITERATION:		1	2	3	4	5	М	(Circle)
	COMMANDER/LEA	ADER ASSESSME	ENT:		Т	Р	U		(Circle)

**CONDITIONS:** Company headquarters is receiving requests for supplies from subordinate elements. Equipment and supplies are arriving through supply channels, but additional supplies may be required. Extra small arms and ammunition are stored in the supply area. The unit tactical SOP and battalion OPORD are available. The supply area has been established and supply support is a continuous task performed simultaneously with other support and operational tasks. Some iterations of this task should be performed in MOPP4.

**TASK STANDARDS:** Equipment and supplies were distributed without interfering with mission requirements as established by the tactical SOP and OPORD. At MOPP-4, unit supply support was reduced to minimum essential actions.

TASK STEPS AND PERFORMANCE MEASURES	GO	NO-GO
<ul> <li>* 1. Company commander directs unit supply operations.</li> <li>a. Inspects supply records and status to ensure compliance with supply regulations, directives, and tactical standing operating procedures.</li> <li>b. Directs inventory of supplies and equipment to calculate assets on hand.</li> <li>c. Inspects unit equipment, weapons, and ammunition storage areas for compliance with supply regulations, directives, and tactical standing operating procedures.</li> <li>d. Directs issue of supplies and equipment in accordance with battalion's guidance and tactical standing operating procedures or both sustainment controls.</li> </ul>		
<ul> <li>* 2. Supply sergeant supervises unit supply.</li> <li>a. Inspects supply status to determine total assets.</li> <li>b. Conducts inventory to calculate assets on hand.</li> <li>c. Develops supply storage plans.</li> <li>d. Monitors supply transactions to ensure compliance with established supply procedures.</li> <li>e. Supervises control of weapons and ammunition.</li> <li>f. Prepares input to the material condition status reports.</li> </ul>		
<ul> <li>3. Request additional supplies.</li> <li>a. Coordinate requirements with elements.</li> <li>b. Calculate resupply requirements.</li> <li>c. Record requests on appropriate document register.</li> <li>d. Forward resupply requests to S4 Section.</li> </ul>		
<ul> <li>4. Receive supplies.</li> <li>a. Inspect incoming supplies for quantity and condition.</li> <li>b. Record receipt on appropriate document register.</li> <li>c. Store supplies in accordance with storage plans.</li> <li>d. Notify requesting element of availability of supplies for issue.</li> </ul>		
5. Issue supplies.		

TASK STEPS AND PERFORMANCE MEASURES	GO	NO-GO
<ul> <li>a. Process supply requests in accordance with appropriate regulations, directives, and tactical standing operating procedures.</li> <li>b. Prepare transaction documents in accordance with appropriate regulations, directives, and tactical standing operating procedures.</li> <li>c. Issue supplies as prescribed by commander's guidance.</li> <li>d. Maintain prescribed copies of transactions in accordance with appropriate regulations and directives.</li> </ul>		
<ul> <li>6. Maintain small arms and ammunition.</li> <li>a. Control stored weapons and ammunition in accordance with appropriate regulations and command policies.</li> <li>b. Request ammunition resupply from S4 Section.</li> <li>c. Perform unit level maintenance on small arms.</li> <li>d. Forward weapons beyond organizational repair capabilities to support maintenance element.</li> </ul>		

TASK PERFORMANCE / EVALUATION SUMMARY BLOCK							
ITERATION	1	2	3	4	5	М	TOTAL
TOTAL TASK STEPS EVALUATED							
TOTAL TASK STEPS "GO"							
TRAINING STATUS "GO"/"NO-GO"							

Task Number	Task Title	References
03-5101.00-0281	Direct the Preparation and Maintenance of Unit Supply Records	STP 21-II-MQS
		STP 21-I-MQS
03-5101.00-0282	Direct the Storage of Unit Supplies, Weapons, Equipment, and Ammunition	STP 21-II-MQS
		STP 21-I-MQS
03-5101.00-0284	Inspect Unit Supply Records	STP 21-II-MQS
		STP 21-I-MQS
101-92Y-0001(SL4)	Supervise Supply Activities	STP 21-24-SMCT
101-92Y-0002(SL3)	Plan Tactical Re-Supply Operations	STP 21-24-SMCT
101-92Y-0003(SL2)	Enforce Compliance with Supply Discipline Procedures	STP 21-24-SMCT
101-92Y-0004(SL2)	Enforce Property Accountability Policies	STP 21-24-SMCT
101-92Y-0005(SL2)	Enforce Compliance with Property Accountability Policies	STP 21-24-SMCT
151-357-0001(SL4)	Supervise CSS Functions During Platoon Operations	STP 21-24-SMCT
850-001-2000(SL2)	Employ Accident Prevention Measures and Risk Mgt Process	STP 21-24-SMCT
850-001-3001(SL3)	Control Mission Safety Hazard	STP 21-24-SMCT
850-001-4001 (SL4)	Integrate Risk Mgt Into Platoon	STP 21-24-SMCT
S3-5101.00-0225	Discuss Command Supply Discipline Program	STP 21-II-MQS
		STP 21-I-MQS
S3-5101.00-0269	The US Army Supply System	STP 21-II-MQS
		STP 21-I-MQS

# SUPPORTING COLLECTIVE TASKS: NONE

#### **OPFOR TASKS AND STANDARDS**

**TASK:** Disrupt Enemy Movement and Operations Using Tactical Nuclear Weapons (34-OPFOR-1002)

**CONDITION:** Orders have been received to use tactical nuclear weapons in the enemy's rear. Key locations have been identified.

**STANDARD:** Tactical nuclear missiles were delivered on target. Movement of equipment and supplies was disrupted or delayed to forward areas. Enemy equipment and supplies were destroyed. A high rate of nuclear casualties was inflicted among enemy troops.

**TASK:** Disrupt Enemy Movement and Operations Using Persistent and Non-Persistent Chemical Weapons (34-OPFOR-1001)

**CONDITION:** Conventional artillery weapons or aircraft are available to deliver chemical weapons. Routes and key bases in the rear area have been selected.

**STANDARD:** Chemical agents were delivered into targeted areas. The movement of enemy supplies and equipment to forward areas was delayed by disrupting command and control systems. Enemy movement was successfully channeled into predesignated ambush areas. Enemy supplies and equipment were contaminated. A high rate of casualties were inflicted on enemy forces.

TASK: Conduct Hasty Ambush (34-OPFOR-1003)

**CONDITION:** OPFOR element is moving in a concealed area when an enemy element is reported moving along an adjacent route.

**STANDARD:** The ambush site was prepared before the arrival of enemy element. The enemy force was surprised and casualties were inflicted within the designated kill zone. Delayed enemy march element from reaching its specified destination. Withdrew, on order, within two minutes of ambush initiation. Reported results of mission to headquarters.

# **ELEMENT: COMPANY HEADQUARTERS**

TASK:	Maintain Co ( <u>FM 12-15</u> ) (TC 12-16)	ompany Strength	(12-2-C321.34-000 (FM 101-5)	1)		(F	M 12-6	5)		
		ITERATION:		1	2	3	4	5	М	(Circle)
COMMANDER/LEADER ASSESSMENT:				Т	Р	U		(Circle)		

**CONDITIONS:** Company has resumed combat operations. Casualties have occurred and replacements are arriving. During operations, the unit may encounter separate or multiple air, Level I threat, nuclear, biological, and chemical, and terrorist attacks. Casualty processing and replacement actions continue during lulls in combat operations. Task may occur in a field or military operations in urban terrain environment. Tactical SOP is available. Some iterations of this task should be performed in MOPP4.

**TASK STANDARDS:** All personnel reports, which account for company personnel, were submitted daily or as required. New personnel were absorbed into combat critical positions. The time required to prepare increases when conducting this task in MOPP-4.

TASK STEPS AND PERFORMANCE MEASURES	GO	NO-GO
<ol> <li>Collect strength information from subordinate sections.         <ul> <li>a. Log situation report and other personnel information.</li> <li>b. Verify strength data.</li> <li>c. Correct erroneous and incomplete data.</li> </ul> </li> </ol>		
<ul> <li>2. Process information.</li> <li>a. Consolidate subordinate element personnel information.</li> <li>b. Determine critical shortages and cross leveling requirements.</li> <li>c. Update the battle roster.</li> <li>d. Prepare hasty strength reports.</li> </ul>		
<ul> <li>3. Process replacements.</li> <li>a. Brief replacements on mission, tactical situation, company policies and procedures, specific duties, and site/company orientation.</li> <li>b. Add soldier's names to battle roster.</li> <li>c. Inspect critical clothing and equipment for shortages.</li> <li>d. Coordinate the issue of needed items.</li> <li>e. Arrange movement of replacements to platoon of assignment.</li> </ul>		
<ul> <li>* 4. First Sergeant disseminates strength information.</li> <li>a. Briefs commander on unit strength and replacement status.</li> <li>b. Forwards personnel situation report, hasty strength reports, Casualty Feeder Reports (DA Form 1156), and Witness Statements (DA Form 1155) to supporting S1 section.</li> <li>c. Informs subordinate sections of projected replacements.</li> </ul>		
<ul> <li>* 5. Company Commander performs strength management functions.</li> <li>a. Directs cross leveling.</li> <li>b. Verifies combat critical personnel requirements.</li> <li>c. Reviews strength management reports.</li> <li>d. Spot checks strength information processing.</li> <li>e. Briefs superiors on unit strength and replacement status.</li> </ul>		

TASK PERFORMANCE / EVALUATION SUMMARY BLOCK								
ITERATION	1	2	3	4	5	м	TOTAL	
TOTAL TASK STEPS EVALUATED								
TOTAL TASK STEPS "GO"								
TRAINING STATUS "GO"/"NO-GO"								

#### SUPPORTING INDIVIDUAL TASKS

Task Number	Task Title	References
01-9001.17-0003	Build a Cohesive Unit or Organization	STP 21-II-MQS
		STP 21-I-MQS
01-9001.19-0002	Take Charge of a Company, Staff Section, or Equivalent Sized Organization	STP 21-II-MQS
		STP 21-I-MQS
03-0170.01-1005	Perform Wartime Strength Accounting at Unit Level	STP 21-II-MQS
		STP 21-I-MQS
03-9001.11-0002	Establish a Positive Command Climate	STP 21-II-MQS
		STP 21-I-MQS
03-9001.12-0003	Communicate Effectively as a Commander or Staff Officer	STP 21-II-MQS
		STP 21-I-MQS
03-9001.14-0002	Motivate Subordinates to Accomplish Unit Missions	STP 21-II-MQS
		STP 21-I-MQS
805C-PAD-2461(SL2	Maintain Accountability of Personnel (Status Report)	STP 21-24-SMCT
805C-PAD-4595(SL4	Supervise Cross-leveling of Personnel	STP 21-24-SMCT
850-001-2000(SL2)	Employ Accident Prevention Measures and Risk Mgt Process	STP 21-24-SMCT
850-001-3001(SL3)	Control Mission Safety Hazard	STP 21-24-SMCT
850-001-4001(SL4)	Integrate Risk Mgt Into Platoon	STP 21-24-SMCT

#### SUPPORTING COLLECTIVE TASKS: NONE

#### **OPFOR TASKS AND STANDARDS**

**TASK:** Conduct Electronic Warfare (34-OPFOR-1012)

**CONDITION:** OPFOR employs collection and direction finding assets (ground and air), to monitor and locate enemy forces.

**STANDARD:** The positions of enemy command, intelligence, and logistics units were located. The locations of the positions were forwarded to OPFOR headquarters. Jamming signals were used against enemy radio receivers. Enemy radio nets were monitored and all information of intelligence value was reported to OPFOR HQ.

**TASK:** Disrupt Enemy Movement and Operations Using Persistent and Non-Persistent Chemical Weapons (34-OPFOR-1001)

**CONDITION:** Conventional artillery weapons or aircraft are available to deliver chemical weapons. Routes and key bases in the rear area have been selected.

**STANDARD:** Chemical agents were delivered into targeted areas. The movement of enemy supplies and equipment to forward areas was delayed by disrupting command and control systems. Enemy movement was successfully channeled into predesignated ambush areas. Enemy supplies and equipment were contaminated. A high rate of casualties were inflicted on enemy forces.

ELEMENTS: COMPANY COMPANY HEADQUARTERS THREE C&J PLT HQ EW PLT HQ AIR RECON PLATOON HQ EW PLATOON HQ

 
 TASK:
 Maintain Troop Morale and Combat Capability (12-2-C338.34-0001) (FM 26-2)
 (FM 22-9)

 ITERATION:
 1
 2
 3
 4
 5
 M
 (Circle)

COMMANDER/LEADER ASSESSMENT:	Т	Р	U	(Circle)
			-	()

**CONDITIONS:** Company is preparing to resume combat operations. During preparations, the unit may encounter separate or multiple air, level-1 threat, nuclear, biological, and chemical, and terrorist attacks. Preparations occur during lulls in combat operations. Task may occur in a field or military operations in urban terrain environment. tactical standing operating procedures is available. Some iterations of this task should be performed in MOPP4.

**TASK STANDARDS:** The company followed and applied techniques to counter performance degradation and to enhance combat effectiveness. The time required to prepare is increased when conducting this task in MOPP-4.

TASK STEPS AND PERFORMANCE MEASURES	GO	NO-GO
<ul> <li>* 1. Company commander executes actions to keep soldiers informed. <ul> <li>a. Issues warning orders, OPORDs, and FRAGOs to the lowest possible level.</li> <li>b. Provides soldiers an accurate assessment of the friendly and enemy situation.</li> <li>c. Informs soldiers of the leaders' intentions.</li> <li>d. Speaks positive concerning the unit's mission, purpose, and abilities.</li> <li>e. Encourages a positive attitude throughout the unit.</li> <li>f. Quell and prevent rumors.</li> <li>g. Disseminates command information including the availability of religious support.</li> </ul> </li> </ul>		
<ul> <li>* 2. Company commander and first sergeant implement the unit's sleep plan.</li> <li>a. Develop the unit's sleep plan.</li> <li>b. Provide and designate safe, secure areas away from vehicles and mission site for sleep.</li> <li>c. Provide opportunity for the maximum number of soldiers to sleep/rest when possible.</li> <li>d. Specify and provide time for leaders to sleep/rest.</li> <li>e. Adjust the plan to the tactical situation.</li> </ul>		
<ul> <li>* 3. Implement task rotation restructuring procedures.</li> <li>a. Cross train soldiers on critical tasks.</li> <li>b. Develop plans for the rotation of soldiers between demanding and nondemanding tasks.</li> <li>c. Assign two soldiers to function independently on tasks requiring a high degree of accuracy, e.g. mathematical computations (duplicate efforts).</li> </ul>		
<ul> <li>* 4. Implement stress coping and management techniques.</li> <li>a. Teach soldiers relaxation techniques prior to deployment.</li> </ul>		

TASK STEPS AND PERFORMANCE MEASURES	GO	NO-GO
<ul> <li>b. Ensure the unit implements a "buddy system" to observe signs of stress or battle fatigue among soldiers and leaders.</li> <li>c. Ensure soldiers use relaxation techniques when needed.</li> <li>d. Facilitate the acceptance of newly arrived soldiers into the unit.</li> <li>e. Reintegrate return-to-duty, stressed, or battle fatigued soldiers into the unit.</li> </ul>		
<ul> <li>* 5. Company commander/first sergeant implement stress treatment techniques.</li> <li>a. Develop a plan to deal with "mild" and more serious stress or battle fatigue cases.</li> <li>b. Assign soldiers who show signs of stress or battle fatigue to simpler tasks.</li> <li>c. Ensure soldiers are supportive, in speech and behavior, of soldiers suffering from stress or battle fatigue.</li> <li>d. Move stressed or battle fatigued soldiers (who do not show improvement after resting) to unit trains, supporting units, or medical facilities.</li> <li>e. Refer for medical evaluation or care, those soldiers who have serious signs of stress or battle fatigue or are not recuperating.</li> </ul>		
<ul> <li>6. Company command group provides morale, welfare, and recreation support. <ul> <li>a. Implement a sports programs as mission allows.</li> <li>b. Provide hot rations.</li> <li>c. Coordinate soldier mail support.</li> <li>d. Coordinate combat payments.</li> <li>e. Coordinate clothing exchange and personal hygiene area support.</li> <li>f. Coordinate issue and sale of soldier comfort, morale, and welfare items.</li> <li>g. Coordinate legal support.</li> <li>h. Advise higher headquarters on unit morale, welfare, and recreation status.</li> </ul> </li> </ul>		
<ul> <li>* 7. Maintain soldiers' fitness.</li> <li>a. Monitor soldiers' fitness.</li> <li>b. Conduct physical training (as the time and combat situation allow).</li> <li>c. Implement personal hygiene and field sanitation procedures.</li> <li>d. Correct problem areas.</li> <li>e. Brief the commander on soldier's fitness status.</li> </ul>		
<ul> <li>* 8. Company commander administers Uniform Code of Military Justice.         <ul> <li>a. Evaluates evidence and determines appropriate disposition of reported violations of the Uniform Code of Military Justice.</li> <li>b. Administers nonjudicial punishment.</li> <li>c. Forwards charges for trial by courts martial.</li> </ul> </li> </ul>		
<ul> <li>* 9. Company commander disposes of disciplinary infractions and misconduct by other than Judicial or nonjudicial proceedings. <ul> <li>a. Counsels soldiers for indebtedness.</li> <li>b. Counsels soldiers for nonsupport of dependents.</li> <li>c. Initiates letters of reprimand/admonition.</li> <li>d. Initiates administrative separations.</li> </ul> </li> </ul>		

TASK PERFORMANCE / EVALUATION SUMMARY BLOCK							
ITERATION	1	2	3	4	5	М	TOTAL
TOTAL TASK STEPS EVALUATED							
TOTAL TASK STEPS "GO"							
TRAINING STATUS "GO"/"NO-GO"							

	SUFF OR TING INDIVIDUAL TASKS	
Task Number	Task Title	References
01-9001.17-0003	Build a Cohesive Unit or Organization	STP 21-II-MQS
		STP 21-I-MQS
01-9001.19-0002	Take Charge of a Company, Staff Section, or	STP 21-II-MQS
01-9001.19-0002		31F 21-11-101Q3
	Equivalent Sized Organization	
		STP 21-I-MQS
01-9007.01-0250	Brief to Inform, Persuade, or Direct	STP 21-II-MQS
		STP 21-I-MQS
01-9080.10-3001	Administer Military Justice at Company Level	STP 21-II-MQS
	······································	STP 21-I-MQS
03-0001.00-0028	Develop a Physical Fitness Program at the	STP 21-II-MQS
03-0001.00-0028		
	Company or Battalion Level	
		STP 21-I-MQS
03-0150.00-1003	Recommend Enlisted Personnel for Reduction	STP 21-II-MQS
	for Inefficiency or Misconduct	
	·	STP 21-I-MQS
03-9001.11-0002	Establish a Positive Command Climate	STP 21-II-MQS
00 000 1111 0002		STP 21-I-MQS
02 0001 12 0002	Communicate Effectively on a Commander or	
03-9001.12-0003	Communicate Effectively as a Commander or	STP 21-II-MQS
	Staff Officer	
		STP 21-I-MQS
03-9001.14-0002	Motivate Subordinates to Accomplish Unit	STP 21-II-MQS
	Missions	
		STP 21-I-MQS
03-9001.15-0002	Conduct Subordinate Counseling	STP 21-II-MQS
00 0001.10 0002	Conduct Caboramate Councoming	STP 21-I-MQS
03-9001.15-0003	Develop a Unit Counseling Program	STP 21-II-MQS
03-9001.15-0003	Develop a Unit Counseling Program	
~~ ~~~ ~~ ~~ ~~ ~		STP 21-I-MQS
03-9003.02-0001	Manage Accident Risk in Unit Operations	STP 21-II-MQS
		STP 21-I-MQS
03-9003.03-0001	Supervise the Management of Accident Risk	STP 21-II-MQS
	in Unit Operations	
		STP 21-I-MQS
181-101-2023(SL2)	Enforce the Uniform Code of Military Justice	STP 21-24-SMCT
	(UCMJ)	
805C-PAD-1245(SL4	Support Unit And Family Readiness Through	STP 21-24-SMCT
003C-FAD-1243(3L4		31F 21-24-510CT
	The Army Family Team Building (AFTB)	
	Program	
805C-PAD-2044(SL2	Recommend Individual for Award and/or	STP 21-24-SMCT
	Decoration	
805C-PAD-4595(SL4	Supervise Cross-leveling of Personnel	STP 21-24-SMCT
850-001-2000(SL2)	Employ Accident Prevention Measures and	STP 21-24-SMCT
( ),	Risk Mgt Process	
850-001-3001(SL3)	Control Mission Safety Hazard	STP 21-24-SMCT
850-001-4001(SL4)	Integrate Risk Mgt Into Platoon	STP 21-24-SMCT
S1-0150.00-1001	Monitor the Suspension of Favorable	STP 21-II-MQS
	Personnel Actions - FLAG	
		STP 21-I-MQS
S3-0150.00-1002	Process Administrative Discharges	STP 21-II-MQS
	<b>.</b>	STP 21-I-MQS
S3-9001.18-0002	Minimize Combat Stress	STP 21-II-MQS
		STP 21-I-MQS

### SUPPORTING COLLECTIVE TASKS: NONE

#### **OPFOR TASKS AND STANDARDS**

**TASK:** Disrupt Enemy Movement and Operations Using Persistent and Non-Persistent Chemical Weapons (34-OPFOR-1001)

**CONDITION:** Conventional artillery weapons or aircraft are available to deliver chemical weapons. Routes and key bases in the rear area have been selected.

**STANDARD:** Chemical agents were delivered into targeted areas. The movement of enemy supplies and equipment to forward areas was delayed by disrupting command and control systems. Enemy movement was successfully channeled into predesignated ambush areas. Enemy supplies and equipment were contaminated. A high rate of casualties were inflicted on enemy forces.

TASK: Conduct Air Attacks (34-OPFOR-1006)

**CONDITION:** OPFOR elements in the rear area have forwarded the coordinates of enemy facilities/elements. OPFOR aircraft have been dispatched to attack enemy installations or convoys.

**STANDARD:** Support sites, command and control facilities, and/or convoys were located. Attack runs on designated targets were conducted. Enemy equipment, supplies, and vehicles were destroyed and enemy personnel were killed.

ELEMENTS: THREE C&J PLT HQ EW PLT HQ AIR RECON PLATOON HQ EW PLATOON HQ COMPANY COMPANY HEADQUARTERS

 TASK:
 Combat Battlefield Stress
 (12-3-C215.34-0001)

 (FM 22-9)
 (FM 26-2)

ITERATION:	1	2	3	4	5	М	(Circle)
COMMANDER/LEADER ASSESSMENT:			т	Р	U		(Circle)

**CONDITIONS:** Element is deployed performing its combat mission on a continuous or near continuous basis over prolonged periods of time. Some iterations of this task should be performed in MOPP4.

**TASK STANDARDS:** The element followed and applied techniques to counter degradation of morale, training, and physical condition of personnel.

TASK STEPS AND PERFORMANCE MEASURES	GO	NO-GO
<ul> <li>* 1. Perform leader actions.</li> <li>a. Keep soldiers informed.</li> <li>b. Issue warning orders, OPORDs, and FRAGOs to the lowest possible level.</li> <li>c. Provide soldiers an accurate assessment of the friendly and OPFOR situation.</li> <li>d. Tell the soldiers of the leader's intentions.</li> <li>e. Speak positively concerning the element's mission, purpose, and abilities.</li> <li>f. Maintain a positive attitude throughout the element.</li> <li>g. Quell and prevent rumors.</li> </ul>		
<ul> <li>* 2. Implement element sleep plan.</li> <li>a. Develop and enforce a specific work-rest-sleep plan.</li> <li>b. Provide safe, secure areas away from vehicles and other activities for sleep.</li> <li>c. Provide opportunity for the maximum number of soldiers to sleep or rest when possible.</li> <li>d. Specify and provide time for leaders to sleep or rest.</li> <li>e. Adjust the plan to the tactical situation.</li> <li>f. Ensure all soldiers receive a minimum of four hours uninterrupted sleep and/or five hours interrupted sleep per 24-hour period, preferably between the hours of 2400 and 0600.</li> <li>NOTE: This is the minimum requirement for sustained operations.</li> <li>g. Priority for sleep should go to those whose judgment and decision making are critical to mission accomplishment.</li> </ul>		
<ul> <li>* 3. Implement task rotation or restructuring procedures.</li> <li>a. Cross train soldiers on critical tasks.</li> <li>b. Develop a plan for rotation of soldiers between demanding and nondemanding tasks.</li> <li>c. Assign two soldiers to function independently on tasks requiring a high degree of accuracy (for example, mathematical computations (duplicate efforts).</li> </ul>		

TASK STEPS AND PERFORMANCE MEASURES	GO	NO-GO
<ul> <li>a. Implement a buddy system to observe signs of stress or battle fatigue among soldiers and leaders.</li> <li>NOTE: Indicators of stress or battle fatigue (list is not all inclusive): 1. Shaking, constant moving around. 2. Physical exhaustion. 3. Tension, head and back ache.</li> <li>4. Vacant stare. 5. Rapid talking, constant suggesting. 6. Memory loss (time, place, orders). 7. Social withdrawal, silence. 8. Rapid emotional shifts. 9. Arguing, starting fights. 10. Inattention to personal hygiene.</li> <li>b. Ensure soldiers use relaxation techniques when needed.</li> <li>NOTE: Relaxation techniques: 1. Take deep breaths, shrug shoulders. 2. Stretch your entire body. 3. Tense muscles for five seconds, then relax, start with toes and work upward to your head. 4. Think "relax," practice self suggestion techniques.</li> </ul>		
<ul> <li>* 5. Orient and ensure acceptance of newly arrived soldiers into the element.</li> <li>a. Where soldier works.</li> <li>b. With whom soldier works.</li> <li>c. Make soldier feel like part of the team.</li> <li>d. Inventory soldier's equipment.</li> <li>e. Issue any shortages.</li> <li>f. Brief new soldiers on present situation.</li> <li>g. Furnish and brief soldiers on tactical standing operating procedures.</li> <li>h. Inquire about personnel data and training skills.</li> </ul>		
* 6. Reintegrate return-to-duty, stress, or battle fatigued soldiers into the element.		

TASK PERFORMANCE / EVALUATION SUMMARY BLOCK							
ITERATION	1	2	3	4	5	М	TOTAL
TOTAL TASK STEPS EVALUATED							
TOTAL TASK STEPS "GO"							
TRAINING STATUS "GO"/"NO-GO"							

Task Number	Task Title	References
04-5030.00-2018	Check Soldiers Sleeping in Mission-Oriented Protective Posture 4	STP 21-II-MQS
		STP 21-I-MQS
071-326-5502(SL2)	Issue a Fragmentary Order	STP 21-24-SMCT
071-326-5503(SL2)	Issue a Warning Order	STP 21-24-SMCT
071-326-5505(SL2)	Issue an Oral Operation Order	STP 21-24-SMCT
081-831-1000(SL1)	EVALUATE A CASUALTY	STP 21-1-SMCT
081-831-1047(SL4)	SUPERVISE THE IMPLEMENTATION OF PREVENTIVE MEDICINE POLICIES	STP 21-24-SMCT
081-831-1053(SL1)	PRACTICE INDIVIDUAL PREVENTIVE MEDICINE COUNTERMEASURES	STP 21-1-SMCT
081-831-1054(SL2)	EVACUATE CASUALTIES	STP 21-24-SMCT
081-831-9000(SL2)	IMPLEMENT PREVENTIVE MEDICINE MEASURES (PMM)	STP 21-24-SMCT
805C-PAD-4595(SL4	Supervise Cross-leveling of Personnel	STP 21-24-SMCT
850-001-2000(SL2)	Employ Accident Prevention Measures and Risk Mgt Process	STP 21-24-SMCT
850-001-3001(SL3)	Control Mission Safety Hazard	STP 21-24-SMCT

### SUPPORTING INDIVIDUAL TASKS

Task Number	Task Title	References
850-001-4001(SL4)	Integrate Risk Mgt Into Platoon	STP 21-24-SMCT
S3-9001.18-0001	Manage Organizational Stress	STP 21-II-MQS
		STP 21-I-MQS
S3-9001.18-0002	Minimize Combat Stress	STP 21-II-MQS
		STP 21-I-MQS

### SUPPORTING COLLECTIVE TASKS: NONE

# **OPFOR TASKS AND STANDARDS**

TASK: Conduct Aerial Reconnaissance (34-OPFOR-1007)

**CONDITION:** OPFOR HQ requires intelligence on the location and identification of enemy elements. Aircraft is dispatched to take photographs and conduct a visual inspection of enemy area.

**STANDARD:** Located and photographed enemy positions in assigned sectors, to include: support and storage bases and command and control facilities. Visual checks were conducted when possible. The enemy was not engaged. Priority Intelligence Requests and other Information Requirements were reported to OPFOR HQ.

TASK: Conduct Air Attacks (34-OPFOR-1006)

**CONDITION:** OPFOR elements in the rear area have forwarded the coordinates of enemy facilities/elements. OPFOR aircraft have been dispatched to attack enemy installations or convoys.

**STANDARD:** Support sites, command and control facilities, and/or convoys were located. Attack runs on designated targets were conducted. Enemy equipment, supplies, and vehicles were destroyed and enemy personnel were killed.

ELEMENTS: THREE C&J PLT HQ EW PLT HQ EW PLATOON HQ AIR RECON PLATOON HQ

 TASK:
 Maintain Platoon Strength
 (12-3-C216.34-0001)

 (FM 12-15)
 (FM 12-6)

 (FM 3-5)
 (TC 12-16)

(							
ITERATION:	1	2	3	4	5	М	(Circle)
COMMANDER/LEADER ASSESSM	IENT:		Т	Ρ	U		(Circle)

(FM 3-3)

**CONDITIONS:** Platoon has resumed combat operations. Casualties have occurred and replacements are arriving. During operations, the unit may encounter separate or multiple air; level 1 threat; nuclear, biological, and chemical; and terrorist attacks. Casualty processing and replacement actions continue during lulls in combat operations. Task may occur in a field or military operations in urban terrain environment. Tactical standing operating procedures is available. Some iterations of this task should be performed in MOPP4.

**TASK STANDARDS:** A personnel status report that accounts for all platoon personnel was provided daily or as required. The time required to prepare is increased when conducting this task in MOPP-4.

TASK STEPS AND PERFORMANCE MEASURES	GO	NO-GO
<ol> <li>Take immediate action.</li> <li>a. Perform first aid on wounded soldiers.</li> <li>b. Request medical aid (as needed).</li> </ol>		
<ul> <li>* 2. Report personnel status of squad.</li> <li>a. Account for all assigned or attached personnel.</li> <li>b. Prepare DA Form 1156 (Casualty Feeder Report) for killed or wounded soldiers (body under U.S. control).</li> <li>c. Prepare DA Form 1155 (Witness Statement on individual) for captured or missing soldiers (body not under U.S. control).</li> <li>d. Forward reports and completed forms to the company command post.</li> </ul>		
<ul> <li>* 3. Platoon leader/platoon sergeant process strength information.</li> <li>a. Consolidate squad personnel reports.</li> <li>b. Record situation reports and other personnel information.</li> <li>c. Direct cross leveling training to fill critical positions caused by casualties.</li> <li>d. Collect casualty reports (DA Forms 1155 and 1156).</li> <li>e. Update battle roster/platoon strength accountability system.</li> <li>f. Determine critical replacement requirements.</li> <li>g. Prepare strength report in accordance with the unit standing operating procedures.</li> </ul>		
<ul> <li>* 4. Platoon leader/platoon sergeant process replacements.</li> <li>a. Brief replacements on mission, tactical situation, platoon policies and procedures, specific duties, and site/platoon orientation.</li> <li>b. Enter soldiers' name, MOS, and duty position onto platoon accountability system/battle roster.</li> <li>c. Inspect soldiers for combat critical clothing and equipment.</li> <li>d. Arrange for issue of missing required items of combat critical clothing and equipment.</li> <li>e. Implement buddy system.</li> </ul>		

TASK STEPS AND PERFORMANCE MEASURES	GO	NO-GO
f. Arrange for movement of soldiers to assignments.		
* 5. Platoon leader/platoon sergeant report personnel status.		
a. Forward completed DA Forms 1155 and 1156.		
<ul> <li>b. Transmit strength report and other requested personnel information.</li> </ul>		

TASK PERFORMANCE / EVALUATION SUMMARY BLOCK							
ITERATION 1 2 3 4 5 M TOTAL							
TOTAL TASK STEPS EVALUATED							
TOTAL TASK STEPS "GO"							
TRAINING STATUS "GO"/"NO-GO"							

Task Number	Task Title	References
01-9001.17-0002	Develop a Cohesive Platoon Sized Organization	STP 21-II-MQS
		STP 21-I-MQS
01-9007.01-0250	Brief to Inform, Persuade, or Direct	STP 21-II-MQS STP 21-I-MQS
03-9007.01-0020	Give Briefings	STP 21-II-MQS
00 0001.01 0020		STP 21-I-MQS
071-430-0007(SL4)	Consolidate a Platoon Following Enemy Contact While in the Defense	STP 21-24-SMCT
071-430-0008(SL4)	Reorganize a Platoon Following Enemy Contact While in the Defense	STP 21-24-SMCT
081-831-0101(SL2)	REQUEST MEDICAL EVACUATION	STP 21-24-SMCT
081-831-1000(SL1)	EVALUATE A CASUALTY	STP 21-1-SMCT
081-831-1003(SL1)	PERFORM FIRST AID TO CLEAR AN	STP 21-1-SMCT
	OBJECT STUCK IN THE THROAT OF A CONSCIOUS CASUALTY	
081-831-1005(SL1)	PERFORM FIRST AID TO PREVENT OR	STP 21-1-SMCT
	CONTROL SHOCK	
081-831-1007(SL1)	PERFORM FIRST AID FOR BURNS	STP 21-1-SMCT
081-831-1025(SL1)	PERFORM FIRST AID FOR AN OPEN ABDOMINAL WOUND	STP 21-1-SMCT
081-831-1026(SL1)	PERFORM FIRST AID FOR AN OPEN CHEST WOUND	STP 21-1-SMCT
081-831-1032(SL1)	PERFORM FIRST AID FOR BLEEDING OF AN EXTREMITY	STP 21-1-SMCT
081-831-1033(SL1)	PERFORM FIRST AID FOR AN OPEN HEAD WOUND	STP 21-1-SMCT
081-831-1034(SL1)	PERFORM FIRST AID FOR A SUSPECTED FRACTURE	STP 21-1-SMCT
081-831-1042(SL1)	PERFORM MOUTH-TO-MOUTH RESUSCITATION	STP 21-1-SMCT
081-831-1044(SL1)	PERFORM FIRST AID FOR NERVE AGENT INJURY	STP 21-1-SMCT
081-831-1046(SL1)	TRANSPORT A CASUALTY	STP 21-1-SMCT
081-831-1054(SL2)	EVACUATE CASUALTIES	STP 21-24-SMCT

## SUPPORTING INDIVIDUAL TASKS

Task Number	Task Title	References
805C-PAD-2060(SL2	Report Casualties	STP 21-24-SMCT
805C-PAD-2461(SL2	Maintain Accountability of Personnel (Status Report)	STP 21-24-SMCT
805C-PAD-4595(SL4	Supervise Cross-leveling of Personnel	STP 21-24-SMCT
850-001-2000(SL2)	Employ Accident Prevention Measures and Risk Mgt Process	STP 21-24-SMCT
850-001-3001(SL3)	Control Mission Safety Hazard	STP 21-24-SMCT
850-001-4001(SL4)	Integrate Risk Mgt Into Platoon	STP 21-24-SMCT

# SUPPORTING COLLECTIVE TASKS: NONE

#### OPFOR TASKS AND STANDARDS

**TASK:** Conduct Electronic Warfare (34-OPFOR-1012)

**CONDITION:** OPFOR employs collection and direction finding assets (ground and air), to monitor and locate enemy forces.

**STANDARD:** The positions of enemy command, intelligence, and logistics units were located. The locations of the positions were forwarded to OPFOR headquarters. Jamming signals were used against enemy radio receivers. Enemy radio nets were monitored and all information of intelligence value was reported to OPFOR HQ.

**TASK:** Disrupt Enemy Movement and Operations Using Persistent and Non-Persistent Chemical Weapons (34-OPFOR-1001)

**CONDITION:** Conventional artillery weapons or aircraft are available to deliver chemical weapons. Routes and key bases in the rear area have been selected.

**STANDARD:** Chemical agents were delivered into targeted areas. The movement of enemy supplies and equipment to forward areas was delayed by disrupting command and control systems. Enemy movement was successfully channeled into predesignated ambush areas. Enemy supplies and equipment were contaminated. A high rate of casualties were inflicted on enemy forces.

ELEMENTS: COMPANY THREE C&J PLT HQ EW PLT HQ EW PLATOON HQ AIR RECON PLATOON HQ COMPANY HEADQUARTERS

**TASK:** Rearm/Resupply (17-3-1030.34-0001)

ITERATION:	1	2	3	4	5	Μ	(Circle)
COMMANDER/LEADER ASSESSM	IENT:		т	Р	U		(Circle)

**CONDITIONS:** While conducting tactical operations as part of a company/troop, the platoon has been directed to receive supplies or has determined that resupply operations are necessary. The platoon has received an operation order/fragmentary order (OPORD/FRAGO) and has a standing operating procedure (SOP) with all required report formats. Enemy contact is not expected. Some iterations of this task should be performed in MOPP4.

**TASK STANDARDS:** The platoon successfully completes resupply operations to replenish its basic load of critical supplies while maintaining security at a level consistent with mission, enemy, troops, terrain, time available, and civilian considerations (METT-TC) factors.

TASK STEPS AND PERFORMANCE MEASURES	GO	NO-GO
<ol> <li>Platoon monitors supply status as required by SOP.         <ul> <li>Vehicle commanders maintain accurate supply status (by class) for each vehicle and reports status, as directed, to platoon sergeant (PSG).</li> <li>Based on guidance from the PSG, vehicle commanders should conduct cross-leveling before submitting resupply reports/requests (status reports cover the following):                 <ul></ul></li></ul></li></ol>		
<ol> <li>Platoon reports personnel status, requests replacements using proper formats, and processes reassignments/replacements as required.         <ul> <li>a. Vehicle commanders report personnel strength and losses to the platoon/team leader or PSG.</li> <li>b. PSG compiles vehicle reports and sends consolidated reports to the 1SG.</li> <li>c. Platoon leader/PSG reassigns remaining personnel to ensure key positions are filled and critical weapons are manned.</li> </ul> </li> </ol>		

TASK STEPS AND PERFORMANCE MEASURES	GO	NO-GO
<ul> <li>Platoon leader/PSG assigns replacements using the same criteria as in step 2c.</li> </ul>		
<ol> <li>Platoon reports vehicle, equipment, fuel, and ammunition status and requests resupply or other support as necessary.         <ul> <li>a. Vehicle commanders report vehicle and equipment status, including battle damage assessment.</li> <li>b. Vehicle commanders report maintenance, recovery, and evacuation support requirements.</li> <li>c. PSG compiles vehicle reports/requests and submits consolidated reports/requests to the 1SG.</li> </ul> </li> </ol>		
<ul> <li>* 4. Platoon leader/PSG conducts initial planning and coordination for combat service support (CSS).</li> <li>NOTE: This step may include coordination with higher headquarters for a logistics package (LOGPAC) to be conducted out of cycle from resupply of the rest of the unit.</li> </ul>		
<ul> <li>* 5. PSG coordinates LOGPAC support/activities with 1SG.</li> <li>a. Verifies platoon's personnel, vehicle, equipment, fuel, and ammunition status.</li> <li>b. If tailgate resupply is appropriate, coordinates for link up at the designated contact point.</li> <li>c. Submits specific resupply request.</li> <li>d. If service station resupply is appropriate, coordinates LOGPAC location and other resupply details.</li> </ul>		
<ol> <li>Platoon conducts resupply operations using the tailgate method.         <ul> <li>a. Vehicle commanders ensure there are accessible routes affording adequate cover and concealment into and out of vehicle positions.</li> <li>b. Vehicle commanders establish and maintain local security to provide early warning of enemy activity, if necessary.</li> <li>c. PSG meets LOGPAC at the designated linkup point and leads it to the first vehicle to be resupplied.</li> <li>d. LOGPAC halts to the rear of each vehicle in a covered and concealed position.</li> <li>e. Conducts resupply to replenish basic load of critical supplies as available</li> <li>f. PSG maintains control over LOGPAC during resupply and guides it to the next vehicle location when the operation is completed.</li> <li>g. Platoon leader/PSG monitors progress of resupply operations.</li> <li>h. PSG, when all vehicles have completed resupply, leads the LOGPAC to the linkup point or another point as designated by the 1SG.</li> <li>i. PSG coordinates with 1SG for additional requirements, as necessary.</li> <li>j. Platoon leader keeps commander informed of the status of resupply operations at all times.</li> </ul> </li> </ol>		
<ol> <li>Platoon conducts resupply operations using service station method.         <ul> <li>a. Platoon leader directs movement to the resupply point.</li> <li>b. Platoon leader establishes local security for LOGPAC activities.</li> <li>c. Platoon leader/PSG, if the platoon does not move together, determines order in which vehicles will be resupplied and when each vehicle will move.</li> <li>d. Platoon leader/PSG, if platoon moves together, determines order of movement to the resupply location.</li> <li>e. Moves to resupply location.</li> <li>f. Conducts resupply at each point to replenish basic load of critical supplies as available.</li> </ul> </li> </ol>		

TASK STEPS AND PERFORMANCE MEASURES	GO	NO-GO
g. Maintains adequate dispersion during resupply and rotates to different		
supply points as directed.		
<ul> <li>PSG coordinates with 1SG for additional requirements.</li> </ul>		
i. Returns to original positions when resupply is completed.		
j. Platoon leader reports status of resupply operations to higher headquarters.		
8. Platoon conducts refuel on the move IAW OPORD/FRAGO.		
a. Moves to the ROM site IAW OPORD/FRAGO and/or METT-TC factors.		
<ul> <li>Refuels IAW OPORD/FRAGO (OPORD/FRAGO should designate location, time, and amount of fuel per vehicle).</li> </ul>		
<ul> <li>Maintains local security and dispersion IAW OPORD/FRAGO and/or METT- TC factors.</li> </ul>		
d. Platoon leader reports status of ROM operation to higher headquarters.		

TASK PERFORMANCE / EVALUATION SUMMARY BLOCK								
ITERATION 1 2 3 4 5 M TOTAL							TOTAL	
TOTAL TASK STEPS EVALUATED								
TOTAL TASK STEPS "GO"								
TRAINING STATUS "GO"/"NO-GO"								

Task Number	Task Title	References
01-5700.02-0001	Enforce Platoon and Company Communications Security Measures	STP 21-II-MQS
	,	STP 21-I-MQS
01-9001.19-0001	Take Charge of a Platoon or Equivalent Organization	STP 21-II-MQS
	<sup>c</sup>	STP 21-I-MQS
03-0170.01-1005	Perform Wartime Strength Accounting at Unit Level	STP 21-II-MQS
		STP 21-I-MQS
04-3303.02-0014	Prepare Platoon or Company Combat Orders	STP 21-II-MQS
		STP 21-I-MQS
04-3303.02-0037	Navigate While Mounted	STP 21-II-MQS
		STP 21-I-MQS
071-329-1006(SL1)	Navigate from One Point on the Ground to Another Point While Dismounted	STP 21-1-SMCT
071-329-1030(SL1)	Navigate from One Point on the Ground to Another Point While Mounted	STP 21-1-SMCT
101-92Y-0001(SL4)	Supervise Supply Activities	STP 21-24-SMCT
101-92Y-0002(SL3)	Plan Tactical Re-Supply Operations	STP 21-24-SMCT
113-637-2001(SL1)	Communicate via a Tactical Radio	STP 21-1-SMCT
151-357-0001(SL4)	Supervise CSS Functions During Platoon Operations	STP 21-24-SMCT
551-88M-0001(SL3)	Lead a Convoy Serial/March Unit	STP 21-24-SMCT
805C-PAD-4595(SL4	Supervise Cross-leveling of Personnel	STP 21-24-SMCT
850-001-2000(SL2)	Employ Accident Prevention Measures and Risk Mgt Process	STP 21-24-SMCT
850-001-3001(SL3)	Control Mission Safety Hazard	STP 21-24-SMCT

#### SUPPORTING INDIVIDUAL TASKS

Task NumberTask Title850-001-4001(SL4)Integrate Risk Mgt Into Platoon

References STP 21-24-SMCT

# SUPPORTING COLLECTIVE TASKS: NONE

#### **OPFOR TASKS AND STANDARDS**

TASK: Disrupt Enemy Movement and Operations Using Tactical Nuclear Weapons (34-OPFOR-1002)

**CONDITION:** Orders have been received to use tactical nuclear weapons in the enemy's rear. Key locations have been identified.

**STANDARD:** Tactical nuclear missiles were delivered on target. Movement of equipment and supplies was disrupted or delayed to forward areas. Enemy equipment and supplies were destroyed. A high rate of nuclear casualties was inflicted among enemy troops.

TASK: Counter Passage of Lines (34-OPFOR-1016)

**CONDITION:** Friendly units are in defense positions but are expected to attempt a passage of lines. Friendly forces have close air support and NBC capabilities. The OPFOR element receives orders to disrupt the friendly passage of lines.

**STANDARD:** The friendly force passage of lines was delayed by the OPFOR element for a minimum of two hours.

TASK: Conduct Hasty Ambush (34-OPFOR-1003)

**CONDITION:** OPFOR element is moving in a concealed area when an enemy element is reported moving along an adjacent route.

**STANDARD:** The ambush site was prepared before the arrival of enemy element. The enemy force was surprised and casualties were inflicted within the designated kill zone. Delayed enemy march element from reaching its specified destination. Withdrew, on order, within two minutes of ambush initiation. Reported results of mission to headquarters.

TASK: Conduct Air Attacks (34-OPFOR-1006)

**CONDITION:** OPFOR elements in the rear area have forwarded the coordinates of enemy facilities/elements. OPFOR aircraft have been dispatched to attack enemy installations or convoys.

**STANDARD:** Support sites, command and control facilities, and/or convoys were located. Attack runs on designated targets were conducted. Enemy equipment, supplies, and vehicles were destroyed and enemy personnel were killed.

#### ELEMENTS: THREE C&J PLT HQ AIR RECON PLATOON HQ EW PLATOON HQ COMPANY HEADQUARTERS EW PLT HQ

**TASK:** Conduct Company-Level Maintenance Operations [For Unit without a Maintenance Element] (43-2-C336.34-0001)

( <u>FM 43-5</u> ) (DA PAM 738-750) (FM 3-5)	(AR 220-1) (FM 20-22) (STP 21-24-SMCT	· · · · · · · · · · · · · · · · · · ·		(A (F (S				
ITERATION:		1	2	3	4	5	М	(Circle)
COMMANDER	R/LEADER ASSESSMI	ENT:		т	Р	U		(Circle)

**CONDITIONS:** Company headquarters is receiving requests from elements for maintenance support. Equipment may be inoperative and require unit-level maintenance. The company is not authorized a maintenance section or mechanics. The commander has developed a maintenance plan. Some iterations of this task should be performed in MOPP4.

**TASK STANDARDS:** Unit vehicles and equipment were maintained in accordance with Department of the Army standards. Time required to conduct maintenance is increased when conducting this task in MOPP-4.

TASK STEPS AND PERFORMANCE MEASURES	GO	NO-GO
<ul> <li>* 1. Company commander/motor officer direct unit maintenance program.</li> <li>a. Monitor implementation of unit maintenance program.</li> <li>b. Identify company operational readiness levels by reviewing vehicle and equipment status reports.</li> <li>c. Approve use of controlled exchange when required repair parts are not available.</li> <li>d. Approve repairs using battle damage assessment repair procedures when established repair procedures cannot be used.</li> <li>e. Coordinate maintenance assistance with supporting unit maintenance section.</li> <li>f. Check material condition status report for accuracy and completeness.</li> <li>g. Identify current or anticipated maintenance problems to minimize their impact on unit readiness.</li> <li>h. Coordinate resolution of maintenance problems with the support maintenance unit.</li> </ul>		
<ul> <li>i. Forward material condition status reports to higher headquarters.</li> <li>* 2. Supervise operator maintenance. <ul> <li>a. Monitor performance of preventive maintenance checks and services.</li> <li>b. Inspect vehicles, weapons, and equipment to ensure correct preventive maintenance checks and services procedures are followed.</li> <li>c. Monitor primary load list for element's equipment.</li> <li>d. Request approval for battle damage assessment repair.</li> <li>e. Maintain maintenance status of vehicles, weapons, and equipment.</li> <li>f. Provide input for material condition status report.</li> </ul> </li> <li>3. Perform operator maintenance. <ul> <li>a. Perform preventive maintenance checks and services in accordance with appropriate technical manuals.</li> </ul> </li> </ul>		

TASK STEPS AND PERFORMANCE MEASURES	GO	NO-GO
<ul> <li>b. Notify element leader of maintenance problems beyond operator's capabilities.</li> <li>c. Assist maintenance team with repairs and services.</li> </ul>		
<ul> <li>4. Conduct transactions with supporting unit maintenance section.</li> <li>a. Identify category of maintenance.</li> <li>b. Request on site repair.</li> <li>c. Correct all operator level maintenance deficiencies.</li> <li>d. Verify completion of repairs.</li> <li>e. Pick up equipment upon completion of repairs/services.</li> </ul>		

TASK PERFORMANCE / EVALUATION SUMMARY BLOCK								
ITERATION 1 2 3 4 5 M TOTAL								
TOTAL TASK STEPS EVALUATED								
TOTAL TASK STEPS "GO"								
TRAINING STATUS "GO"/"NO-GO"								

# SUPPORTING INDIVIDUAL TASKS

Task Number	Task Title	References
01-4965.90-0001	Supervise Unit Maintenance Operations	STP 21-II-MQS
		STP 21-I-MQS
03-4651.90-0001	Supervise Training and Licensing of Unit Equipment Operators	STP 21-II-MQS
		STP 21-I-MQS
03-4966.90-0010	Supervise Preventive Maintenance Checks and Services	STP 21-II-MQS
		STP 21-I-MQS
03-4976.90-0501	Prepare a Materiel Condition Status Report	STP 21-II-MQS
		STP 21-I-MQS
03-4995.90-0010	Direct Vehicle and Equipment Recovery Operations	STP 21-II-MQS
	•	STP 21-I-MQS
03-9003.02-0001	Manage Accident Risk in Unit Operations	STP 21-II-MQS
		STP 21-I-MQS
03-9003.03-0001	Supervise the Management of Accident Risk in Unit Operations	STP 21-II-MQS
	1	STP 21-I-MQS
091-CLT-3009(SL4)	Supervise Maintenance Operations	STP 21-24-SMCT
091-CLT-4029(SL2)	Supervise Preventive Maintenance Checks and Services (PMCS)	STP 21-24-SMCT
850-001-2000(SL2)	Employ Accident Prevention Measures and Risk Mgt Process	STP 21-24-SMCT
850-001-3001(SL3)	Control Mission Safety Hazard	STP 21-24-SMCT
850-001-4001(SL4)	Integrate Risk Mgt Into Platoon	STP 21-24-SMCT

# SUPPORTING COLLECTIVE TASKS: NONE

#### **OPFOR TASKS AND STANDARDS**

**TASK:** Conduct Electronic Warfare (34-OPFOR-1012)

**CONDITION:** OPFOR employs collection and direction finding assets (ground and air), to monitor and locate enemy forces.

**STANDARD:** The positions of enemy command, intelligence, and logistics units were located. The locations of the positions were forwarded to OPFOR headquarters. Jamming signals were used against enemy radio receivers. Enemy radio nets were monitored and all information of intelligence value was reported to OPFOR HQ.

**TASK:** Disrupt Enemy Movement and Operations Using Tactical Nuclear Weapons (34-OPFOR-1002)

**CONDITION:** Orders have been received to use tactical nuclear weapons in the enemy's rear. Key locations have been identified.

**STANDARD:** Tactical nuclear missiles were delivered on target. Movement of equipment and supplies was disrupted or delayed to forward areas. Enemy equipment and supplies were destroyed. A high rate of nuclear casualties was inflicted among enemy troops.

TASK: Conduct Hasty Ambush (34-OPFOR-1003)

**CONDITION:** OPFOR element is moving in a concealed area when an enemy element is reported moving along an adjacent route.

**STANDARD:** The ambush site was prepared before the arrival of enemy element. The enemy force was surprised and casualties were inflicted within the designated kill zone. Delayed enemy march element from reaching its specified destination. Withdrew, on order, within two minutes of ambush initiation. Reported results of mission to headquarters.

TASK: Conduct Raid (34-OPFOR-1009)

**CONDITION:** OPFOR element has occupied an objective rally point and has orders to conduct a raid on a rear area base.

**STANDARD:** Enemy forces were surprised. Assaulted enemy support base and accomplished assigned tasks. Specified equipment and supplies were destroyed. Decisive engagement was avoided. All personnel were withdrawn from the area within the prescribed time. The collected intelligence data satisfied the Priority Intelligence Requirements.

**TASK:** Disrupt Enemy Movement and Operations Using Persistent and Non-Persistent Chemical Weapons (34-OPFOR-1001)

**CONDITION:** Conventional artillery weapons or aircraft are available to deliver chemical weapons. Routes and key bases in the rear area have been selected.

**STANDARD:** Chemical agents were delivered into targeted areas. The movement of enemy supplies and equipment to forward areas was delayed by disrupting command and control systems. Enemy movement was successfully channeled into predesignated ambush areas. Enemy supplies and equipment were contaminated. A high rate of casualties were inflicted on enemy forces.

ELEMENTS: THREE C&J PLT HQ COMPANY COMPANY HEADQUARTERS EW PLT HQ AIR RECON PLATOON HQ EW PLATOON HQ

TASK:	Receive External Sling Load Re	esupply (55-2-C32	25.34-	0001)					
	( <u>FM 10-27</u> )	(101-Y-0003)			•			-1)	
	(FM 10-15) (SUPPLY UPDATE)	(FM 10-27-4) (SUPPLY UPDATE	SB 70	18-48)	``	M 10-6 PDATE	'		
	(UPDATE 2-14)			JU- <del>-</del> U)	(0		10)		
	ITERATION:		1	2	3	4	5	М	(Circle)
					-	_			

COMMANDER/LEADER ASSESSMENT: T P U (Circle)

**CONDITIONS:** Company is alerted for incoming resupply by external sling load. S2/S3 (if immediate resupply) or S4 (if routine resupply) notifies the company of the anticipated type and amount of supplies or equipment and the scheduled delivery time. The company has personnel trained in sling load procedures. Helicopter(s) deliver supplies and/or equipment to a designated landing zone near the company's position. The landing zone is secured. Slings and other materials may or may not be returned with delivery helicopter(s) to unit of origin. Company tactical standing operating procedures and battalion operations order are available. Some iterations of this task should be performed in MOPP4.

**TASK STANDARDS:** Supplies and/or equipment were derigged and cleared from the landing zone. Time required to perform sling load operations increases when conducting this task in MOPP 4.

TASK STEPS AND PERFORMANCE MEASURES	GO	NO-GO
<ul> <li>* 1. Develop supply and/or equipment receipt plan.</li> <li>a. Verify quantity and type of supplies and/or equipment and delivery time with S2/S3 or S4.</li> <li>b. Coordinate Landing Zone (LZ) security and location with S2/S3.</li> <li>c. Appoint LZ officer or NCO.</li> <li>d. Coordinate additional motor transport and special equipment requirements with S4.</li> <li>e. Assign appropriate number and composition of ground crew(s) based on tactical situation, type and quantity of cargo, and size of LZ.</li> <li>f. Request required protective equipment from unit supply facility.</li> <li>g. Brief LZ officer or NCO on tactical situation, size of operation, preparation and clearance of LZ, protective equipment, and safety precautions.</li> <li>h. Disseminate plan to all company elements.</li> </ul>		
<ul> <li>* 2. LZ officer/NCO supervises external sling load resupply operations. <ul> <li>a. Identifies wind direction and speed.</li> <li>b. Transmits wind direction and speed to incoming aircraft as requested.</li> <li>c. Identifies aircraft approach direction.</li> <li>d. Prepares LZ emergency security and reaction plan.</li> <li>e. Identifies ground crew(s) rendezvous or rally point(s).</li> <li>f. Secures all required LZ marking and personnel protection equipment.</li> <li>g. Organizes ground crew team(s).</li> <li>h. Briefs ground crew team(s) on tactical situation, size of operation, preparation and clearance of LZ, emergency procedures, protective equipment, and safety precautions.</li> <li>i. Assigns individual team member duties.</li> </ul> </li> </ul>		

TASK STEPS AND PERFORMANCE MEASURES	GO	NO-GO
<ul> <li>j. Supervises derigging operations.</li> <li>k. Supervises loading of supplies and/or equipment on motor transport vehicles.</li> <li>l. Supervises LZ clearance activities.</li> <li>m. Enforces safety procedures.</li> </ul>		
<ul> <li>3. Perform LZ preparation activities.</li> <li>a. Remove all obstructions from LZ.</li> <li>b. Mark all unremovable obstructions.</li> <li>c. Clear all loose debris from the LZ.</li> <li>d. Set up all required visual markers.</li> <li>e. Position vehicles and other special equipment out of the LZ.</li> <li>f. Rehearse hand or arm and other visual signals.</li> </ul>		
<ul> <li>4. Derig external sling load supplies or equipment. <ul> <li>a. Wear hearing and eye protection.</li> <li>b. Employ safety precautions.</li> <li>c. Employ visual signals to guide helicopter to derigging point.</li> <li>d. Ground static discharge probe to cargo hook.</li> <li>e. Release load from helicopter.</li> <li>f. Provide "affirmative" signal to pilot for liftoff when load is unhooked and clear of helicopter.</li> </ul> </li> </ul>		
<ul> <li>5. Prepare slings and/or nets for air transport retrograde. <ul> <li>a. Remove cargo sling and/or nets from supplies or equipment.</li> <li>b. Secure all slings and/or nets in a cargo net.</li> <li>c. Employ proper hand signals to guide helicopter into position.</li> <li>d. Ground static discharge probe to net rings.</li> <li>e. Connect sling equipment to helicopter cargo hook.</li> <li>f. Provide "affirmative" signal to pilot for liftoff when net is secure and all personnel are clear.</li> </ul> </li> </ul>		
<ul> <li>6. Clear LZ.</li> <li>a. Load all supplies or equipment on vehicle(s).</li> <li>b. Load all slings and/or nets and markers on vehicle(s).</li> <li>c. Remove all loose debris from LZ.</li> </ul>		

TASK PERFORMANCE / EVALUATION SUMMARY BLOCK								
ITERATION	1	2	3	4	5	м	TOTAL	
TOTAL TASK STEPS EVALUATED								
TOTAL TASK STEPS "GO"								
TRAINING STATUS "GO"/"NO-GO"								

Task Number	Task Title	References
01-9001.19-0002	Take Charge of a Company, Staff Section, or Equivalent Sized Organization	STP 21-II-MQS
		STP 21-I-MQS
03-9003.02-0001	Manage Accident Risk in Unit Operations	STP 21-II-MQS
	-	STP 21-I-MQS

# SUPPORTING INDIVIDUAL TASKS

Task Number	Task Title	References
03-9003.03-0001	Supervise the Management of Accident Risk in Unit Operations	STP 21-II-MQS
		STP 21-I-MQS
101-92Y-0001(SL4)	Supervise Supply Activities	STP 21-24-SMCT
101-92Y-0002(SL3)	Plan Tactical Re-Supply Operations	STP 21-24-SMCT
151-357-0001(SL4)	Supervise CSS Functions During Platoon Operations	STP 21-24-SMCT
850-001-2000(SL2)	Employ Accident Prevention Measures and Risk Mgt Process	STP 21-24-SMCT
850-001-3001(SL3)	Control Mission Safety Hazard	STP 21-24-SMCT
850-001-4001(SL4)	Integrate Risk Mgt Into Platoon	STP 21-24-SMCT

### SUPPORTING COLLECTIVE TASKS: NONE

#### **OPFOR TASKS AND STANDARDS**

TASK: Conduct Sniper Operations (34-OPFOR-1005)

**CONDITION:** OPFOR element has received a sniper mission from headquarters. Snipers are assigned missions in the enemy rear area along major supply routes and near support sites.

**STANDARD:** Infiltrated enemy area of operations and set up a well concealed location. Vehicle drivers or personnel on foot were engaged with short bursts of semiautomatic fire. Selected targets were killed or wounded. Prevented position from being discovered and evacuated the area without being detected. Results of the operation were reported to OPFOR headquarters.

TASK: Conduct Aerial Reconnaissance (34-OPFOR-1007)

**CONDITION:** OPFOR HQ requires intelligence on the location and identification of enemy elements. Aircraft is dispatched to take photographs and conduct a visual inspection of enemy area.

**STANDARD:** Located and photographed enemy positions in assigned sectors, to include: support and storage bases and command and control facilities. Visual checks were conducted when possible. The enemy was not engaged. Priority Intelligence Requests and other Information Requirements were reported to OPFOR HQ.

TASK: Gather Intelligence (34-OPFOR-1008)

**CONDITION:** OPFOR elements, operating in the rear area, are planning attacks on enemy bases. Information is needed before plans are finalized.

**STANDARD:** All Priority Intelligence Requests and other intelligence requirements were identified. Passed through any outpost, defensive wire, or warning device undetected. Moved to an observation point that offered cover and concealment and was close enough to gather required information. Gathered data which answered intelligence requirements. Withdrew from area undetected. All information of value was reported to OPFOR headquarters.

**TASK:** Conduct Electronic Warfare (34-OPFOR-1012)

**CONDITION:** OPFOR employs collection and direction finding assets (ground and air), to monitor and locate enemy forces.

**STANDARD:** The positions of enemy command, intelligence, and logistics units were located. The locations of the positions were forwarded to OPFOR headquarters. Jamming signals were used against enemy radio receivers. Enemy radio nets were monitored and all information of intelligence value was reported to OPFOR HQ.

TASK: Conduct Air Attacks (34-OPFOR-1006)

**CONDITION:** OPFOR elements in the rear area have forwarded the coordinates of enemy facilities/elements. OPFOR aircraft have been dispatched to attack enemy installations or convoys.

**STANDARD:** Support sites, command and control facilities, and/or convoys were located. Attack runs on designated targets were conducted. Enemy equipment, supplies, and vehicles were destroyed and enemy personnel were killed.

**TASK:** Disrupt Enemy Movement and Operations Using Tactical Nuclear Weapons (34-OPFOR-1002)

**CONDITION:** Orders have been received to use tactical nuclear weapons in the enemy's rear. Key locations have been identified.

**STANDARD:** Tactical nuclear missiles were delivered on target. Movement of equipment and supplies was disrupted or delayed to forward areas. Enemy equipment and supplies were destroyed. A high rate of nuclear casualties was inflicted among enemy troops.

TASK: Conduct Hasty Ambush (34-OPFOR-1003)

**CONDITION:** OPFOR element is moving in a concealed area when an enemy element is reported moving along an adjacent route.

**STANDARD:** The ambush site was prepared before the arrival of enemy element. The enemy force was surprised and casualties were inflicted within the designated kill zone. Delayed enemy march element from reaching its specified destination. Withdrew, on order, within two minutes of ambush initiation. Reported results of mission to headquarters.

TASK: Conduct Raid (34-OPFOR-1009)

**CONDITION:** OPFOR element has occupied an objective rally point and has orders to conduct a raid on a rear area base.

**STANDARD:** Enemy forces were surprised. Assaulted enemy support base and accomplished assigned tasks. Specified equipment and supplies were destroyed. Decisive engagement was avoided. All personnel were withdrawn from the area within the prescribed time. The collected intelligence data satisfied the Priority Intelligence Requirements.

**TASK:** Disrupt Enemy Movement and Operations Using Persistent and Non-Persistent Chemical Weapons (34-OPFOR-1001)

**CONDITION:** Conventional artillery weapons or aircraft are available to deliver chemical weapons. Routes and key bases in the rear area have been selected.

**STANDARD:** Chemical agents were delivered into targeted areas. The movement of enemy supplies and equipment to forward areas was delayed by disrupting command and control systems. Enemy movement was successfully channeled into predesignated ambush areas. Enemy supplies and equipment were contaminated. A high rate of casualties were inflicted on enemy forces.

ARTEP 34-398-30-MTP

ELEMENTS: THREE C&J PLT HQ EW PLT HQ EW PLATOON HQ COMPANY HEADQUARTERS AIR RECON PLATOON HQ

TASK: Perform Risk Manageme	nt Procedures (71-3-C23	31.34	-0001	)				
( <u>FM 100-14</u> )	(154-R-6667)	(AR 385-10)						
ITERATION:		1	2	3	4	5	М	(Circle)
COMMAND	ER/LEADER ASSESSME	NT:		Т	Ρ	U		(Circle)

**CONDITIONS:** Unit is deployed performing its combat mission. Some iterations of this task should be performed in MOPP4.

**TASK STANDARDS:** All leaders and soldiers were aware of all potential safety problems inherent in the conduct of the mission. Appropriate measures were taken to minimize risks. All risks taken were necessary to accomplish training objectives. Company trained to standard and did not take shortcuts that endangered unit members.

TASK STEPS AND PERFORMANCE MEASURES	GO	NO-GO
<ul> <li>* 1. Commander identifies risk/safety hazards.</li> <li>a. Analyze OPLAN/FRAGO/OPORD for specified and implied missions (tasks).</li> <li>b. Integrate safety into every phase of the planning process.</li> <li>c. Assess risks before issuing a FRAGO when missions or conditions change.</li> </ul>		
<ul> <li>* 2. Evaluate risk/safety hazards identified in the operation.</li> <li>a. Compare the risk to the acceptable level of risk in the commander's intent based on the stated training objective.</li> <li>b. Determine the likelihood of equipment and personnel losses from accidents.</li> <li>c. Describe the operation in terms of high, medium, or low risk.</li> <li>d. Prepare courses of action that minimize accidental losses.</li> </ul>		
<ul> <li>* 3. Eliminate or reduce risk/safety hazards.</li> <li>a. Choose course of action that maximizes the operation and minimizes risk.</li> <li>b. Develop procedures that reduce risk/safety hazards.</li> <li>c. Prescribe safety/protective equipment.</li> <li>d. Brief elements prior to all operations.</li> </ul>		
<ul> <li>4. Carry out safety procedures. <ul> <li>a. Receive safety briefings prior to all operations.</li> <li>b. Practice safety procedures during all mission rehearsals.</li> <li>c. Make on the spot safety corrections.</li> </ul> </li> <li>NOTE: Safety is a part of realism and realism includes building safety into training so that safe practices, which eliminate accidents, become second nature during war.</li> <li>FM 100-5 emphasizes the need for boldness and that commanders must take "risks and tenaciously press soldiers and systems" as an imperative. However, such an imperative is founded on the premise that protecting the force to the maximum possible ensures winning the battle.</li> </ul>		

TASK PERFORMANCE / EVALUATION SUMMARY BLOCK							
ITERATION	1	2	3	4	5	М	TOTAL
TOTAL TASK STEPS EVALUATED							
TOTAL TASK STEPS "GO"							
TRAINING STATUS "GO"/"NO-GO"							

## SUPPORTING INDIVIDUAL TASKS

Task Number	Task Title	References
850-001-2000(SL2)	Employ Accident Prevention Measures and	STP 21-24-SMCT
	Risk Mgt Process	
850-001-3001(SL3)	Control Mission Safety Hazard	STP 21-24-SMCT
850-001-4001(SL4)	Integrate Risk Mgt Into Platoon	STP 21-24-SMCT

# SUPPORTING COLLECTIVE TASKS: NONE

### OPFOR TASKS AND STANDARDS: NONE

#### ELEMENTS: COMPANY HEADQUARTERS THREE C&J PLT HQ EW PLT HQ AIR RECON PLATOON HQ EW PLATOON HQ

**TASK:** Establish and Operate a Single Channel Voice Radio Net with Single Channel Ground and Airborne Radio System (SINCGARS) System Implementation Program (SIP) (11-2-C302.34-0001)

( <u>FM 24-18</u> ) (FM 24-33) (FM 3-4)		(FM 20-3) (FM 24-1) (FM 24-35) (FM 24-35-1) (FM 3-5)							
	ITERATION:		1	2	3	4	5	М	(Circle)
COMMANDER/LEADER ASSESSMENT:				Т	Р	U		(Circle)	

**CONDITIONS:** The element is tactically deployed and must establish the communications networks. Operators were briefed and issued signal operating instructions/signal supplemental instructions (SOI/SSI) extracts, numerical cipher authenticated system, operations codes, and brevity lists. Situational hazards such as nuclear, biological, chemical (NBC) conditions; opposing forces (OPFOR), electronic warfare (EW), and directional finding ability exists. Some iterations of this task should be performed in MOPP4.

**TASK STANDARDS:** Operators establish and enter a radio net no later than the time prescribed in the Operation Plan/Operation Order (OPLAN/OPORD). The net is not compromised. Performance in MOPP 4 increases the time required to complete the task.

TASK STEPS AND PERFORMANCE MEASURES	GO	NO-GO
<ol> <li>The crew/operators install radio set for operation.</li> <li>a. Secure radios in mount.</li> <li>b. Connect audio accessories.</li> <li>c. Install antennas.</li> <li>d. Perform before operation PMCS.</li> </ol>		
<ul> <li>2. The crew/operators initializes SINCGARS SIP for single channel operations.</li> <li>a. Turns VAA Power Switch (CB1) to ON.</li> <li>b. Performs self-test by tuning FCTN switch to TST.</li> <li>c. Takes SINCGARS out of Packet (PCKT) mode. Sets SINCGARS FCTN switch to SQ ON. Presses DATA (4) key and CHG (&amp;) key to take SINCGARS SIP out of PCKT mode.</li> <li>d. Loads variables: <ul> <li>(1) Sets RT front panel switches as follows:</li> </ul> </li> </ul>		
<ul> <li>FCTN LD CHAN MAN MODE FH-M COMSEC CT</li> <li>(2) Turns Automated Net Control Device (ANCD) on.</li> <li>(3) Selects Radio and presses ENTER.</li> <li>(4) Selects Send and presses ENTER.</li> <li>(5) Selects Radio and presses ENTER.</li> <li>(6) Selects icon and presses ENTER.</li> <li>(7) Connects fill cable to RT J3 AUD/FILL connector and presses down arrow on ANCD.</li> <li>(8) Presses down arrow on ANCD.</li> </ul>		

TASK STEPS AND PERFORMANCE MEASURES	GO	NO-GO
<ul> <li>(9) Selects Y and presses ENTER.</li> <li>(10) Presses LOAD key on radio transmitter (RT) keypad.</li> <li>(11) Turns RT FCTN switch to SQ ON.</li> <li>(12) Steps CHAN switch through channels 1-6 and observes fills.</li> <li>e. Sets SINCGARS MODE switch to SC.</li> <li>f. Sets SINCGARS MODE switch to LD.</li> <li>g. Presses FREQ key.</li> <li>h. Presses CLR key.</li> <li>i. Enters assigned single channel frequency (5 digits) and presses STO key.</li> <li>j. Sets SINCGARS SIP FCTN switch to SQ ON and sets communications security (COMSEC) switch to CT.</li> <li>k. Enters assigned FM radio net.</li> <li>l. Sets up SINCGARS for operation in the Packet mode.</li> <li>(1) Uses RCU (2) key and CHG (7) key to put SINCGARS in RT mode.</li> <li>(2) Uses DATA (4) key and CHG (7) key to put SINCGARS in PCKT mode.</li> </ul>		
<ol> <li>Crew/operators makes initial entry into the net.</li> <li>a. Obtains appropriate call signs, suffixes, and frequencies from the SOI/SSI.</li> <li>b. Enters radio net.</li> <li>c. Authenticates when challenged by net control station (NCS).</li> </ol>		
<ul> <li>4. Crew/operator recognizes frequency interference.</li> <li>a. Recognizes jamming/interference.</li> <li>b. Determines if interference is internal or external.</li> <li>c. Determines if interference is intentional or unintentional.</li> </ul>		
<ol> <li>Crew/operator initiates prescribed Electronic Protect (EP) techniques.         <ul> <li>a. Continues operation.</li> <li>b. Increases transmit power.</li> <li>c. Tunes receiver for maximum signal.</li> <li>d. Relocates antenna.</li> <li>e. Requests frequency change.</li> <li>f. Reports suspected jamming to immediate supervisor.</li> <li>g. Submits meaconing, intrusion, jamming, and interference (MIJI) FEEDER report.</li> </ul> </li> </ol>		
<ul> <li>6. Crew/operator employs preventive electronic counter-countermeasures (ECCM) and radio procedures.</li> <li>a. Uses only approved radiotelephone procedures, as required by the SOI/SSI.</li> <li>b. Encrypts and decrypts grid coordinates using the SOI/SSI (not necessary in secure voice operation).</li> <li>c. Keeps length and number of transmissions to a minimum (not more than 20 seconds per transmission).</li> <li>d. Uses lowest power setting required to communicate with desired stations.</li> <li>e. Uses correct call signs and frequencies.</li> <li>f. Observes periods of radio "listening" silence.</li> <li>g. Adheres to net discipline.</li> </ul>		

TASK PERFORMANCE / EVALUATION SUMMARY BLOCK							
ITERATION 1 2 3 4 5 M TOTAL							
TOTAL TASK STEPS EVALUATED							
TOTAL TASK STEPS "GO"							
TRAINING STATUS "GO"/"NO-GO"							

## SUPPORTING INDIVIDUAL TASKS

Task Numbe	r
113-573-4003	

Task TitleENCODE AND DECODE MESSAGE USINGKTC 600(\*) TACTICAL OPERATIONS CODE

References

MOS E 31C 1

SUPPORTING COLLECTIVE TASKS: NONE

#### **OPFOR TASKS AND STANDARDS**

**TASK:** Conduct Electronic Warfare (34-OPFOR-1012)

**CONDITION:** OPFOR employs collection and direction finding assets (ground and air), to monitor and locate enemy forces.

**STANDARD:** The positions of enemy command, intelligence, and logistics units were located. The locations of the positions were forwarded to OPFOR headquarters. Jamming signals were used against enemy radio receivers. Enemy radio nets were monitored and all information of intelligence value was reported to OPFOR HQ.

#### **ELEMENTS:** THREE C&J PLT HQ COMPANY HEADQUARTERS EW PLT HQ AIR RECON PLATOON HQ **EW PLATOON HQ**

TASK: Install/Operate/Maintain a Single Channel Ground and Airborne Radio System (SINCGARS) Frequency Hopping (FH) Net (11-3-1102.34-0001)

iney inepping		1102101 0001)							
( <u>FM 24-18</u> )		(FM 20-3)			(F	M 24-1	9)		
(FM 24-33)		(FM 24-35)			(F	M 24-3	35-1)		
(FM 3-4)		(FM 3-5)							
	ITERATION:		1	2	3	4	5	М	(Circle)
	COMMANDER/L	EADER ASSESSN	IENT:		Т	Р	U		(Circle)

**CONDITIONS:** The team was briefed and has signal operating instructions/signal supplemental instructions extracts, appropriate loading devices with keys, maps, and grid coordinates. Subtasks one through four are accomplished in the motor pool or staging area prior to going to the field location. Some iterations of this task should be performed in MOPP4.

TASK STANDARDS: The single channel ground and airborne radio system radio sets were operational in accordance with the tactical SOP and the operation plan/operation order. Performance in MOPP-4 increases time required to complete the task.

TASK STEPS AND PERFORMANCE MEASURES	GO	NO-GO
SAFETY NOTE: Follow all appropriate safety guidelines and regulations. All COMMANDERS WHO USE THE OE-254/RC-292 ANTENNA FAMILIES MUST COMPLY WITH THE FOLLOWING: 1. Follow procedures outlined in TM 11-5985- 357-13. 2. Wear protective equipment when erecting and assembling the antennas (eye goggles, helmet, gloves). 3. Install element tip protectors (NSN: 5985-00-930- 7223) or other suitable tip caps (locally modified tennis balls, rubber tubing, etc.) over the tip ends as authorized in CECOM Message 031800Z Feb 89. 4. Prohibit unauthorized modifications (use of camouflage poles in lieu of the OE-254 mast sections). 5. Prohibit raising the antenna past its maximum safe height. 6. Inspect all OE-254 antenna masts for the presence of "through" cracks around the notch before and after erection. Remove all antenna masts from service if "through" cracks of 1/4 inch or greater are identified and order replacement masts. 7. Use a gin pole or other suitable device to lift the antenna feed cone with elements off the ground to erect. This will reduce the stress placed on the antenna during erection. 8. Do not place an individual under the antenna during the erection process. 9. Remove one upper mast section as authorized by CECOM message 101800Z Mar 90.		
<ul> <li>* 1. Check radios for completeness and operability. <ul> <li>a. Ensure vehicular and/or man pack systems are assembled correctly.</li> </ul> </li> <li>WARNING: High voltages exist at connector J1 on the mounting adapter. Be sure J1 is covered or capped when not in use. <ul> <li>b. Ensure operator has logged amp-hours (man pack only).</li> <li>c. Ensure preoperational preventive maintenance checks and services are completed.</li> </ul> </li> <li>CAUTION: RF energy is present near the antenna during transmission. Maintain at least 30 inches between vehicular antenna and personnel during transmission. An antenna tip cap must be in place on the antenna. Tie down the antenna so the distance from the ground to the tip cap is seven feet or more.</li> </ul>		
* 2. Select the site.		

TASK STEPS AND PERFORMANCE MEASURES	GO	NO-GO
<ul> <li>a. Select primary and alternate locations within the general site.</li> <li>b. Establish/maintain camouflage discipline.</li> <li>c. Ensure location provides effective use of terrain in an electronic warfare environment.</li> <li>d. Ensure location avoids interference from power lines and other friendly sources of frequency interference.</li> </ul>		
<ol> <li>Perform premission checks for single channel ground and airborne radio system frequency hopping cold-start net opening.         <ul> <li>a. Perform before operation preventive maintenance checks and services.</li> <li>b. Load transmission security key using AN/CYZ-10 (ANCD).</li> <li>c. Load hopset using AN/CYZ-10 (ANCD).</li> <li>d. Load traffic encryption key using KYK-13.</li> </ul> </li> </ol>		
<ul> <li>4. Net control station performs premission checks for single channel ground and airborne radio system frequency hopping cold-start net opening. <ol> <li>a. Performs preoperational preventive maintenance checks and services.</li> <li>b. Loads transmission security key and hopset using AN/CYZ-10 (ANCD).</li> <li>c. Loads hopset using AN/CYZ-10 (ANCD).</li> <li>d. Loads traffic encryption key using KYK-13.</li> <li>e. Loads frequency hopping sync time in accordance with signal operating instructions/signal supplemental instructions.</li> <li>f. Loads CUE frequency.</li> <li>g. Directs alternate net control station to load CUE frequency as required.</li> <li>h. Changes net identification in accordance with signal operating instructions/signal supplemental instructions.</li> </ol> </li> </ul>		
<ul> <li>5. Net control station opens net. <ul> <li>a. Issue net call in the secure mode on the MAN channel.</li> <li>b. Issue electronic counter countermeasures remote fill instructions and send electronic counter countermeasures remote fill.</li> <li>c. Set channel switch to hopset channel and issue net call.</li> <li>d. Open net.</li> <li>e. Reset channel switch to MAN and call missing net members.</li> <li>f. Repeat cold-start.</li> <li>g. Set function switch to SQ ON.</li> </ul> </li> </ul>		
<ul> <li>6. Enter net.</li> <li>a. Respond in correct sequence to net call.</li> <li>b. Store electronic counter countermeasures remote fill, set channel switch to hopset channel and function switch to SQ ON.</li> <li>c. Respond in correct sequence to net call.</li> <li>d. If electronic counter countermeasures remote fill missed or heard no communications on hopset channel, reset channel switch to MAN and function switch to LO.</li> <li>e. Respond in sequence to net control station call.</li> </ul>		
<ul> <li>7. Perform late net entry, CUE, and electronic counter countermeasures remote fill method. <ul> <li>a. Perform premission checks for frequency hopping cold-start.</li> <li>b. Load CUE frequency in accordance with signal operating instructions/signal supplemental instructions.</li> <li>c. Initiate CUE call.</li> <li>d. Report into net.</li> <li>e. Switch to MAN channel and conduct cold-start net opening.</li> </ul> </li> </ul>		

TASK STEPS AND PERFORMANCE MEASURES	GO	NO-GO
<ul> <li>8. Use proper radio procedures.</li> <li>a. Keep the length and number of transmissions to a minimum.</li> <li>b. Use the lowest power setting required to communicate.</li> <li>c. Use authorized call signs and frequencies.</li> <li>d. Observe periods of radio listening silence.</li> <li>e. Operate on a random schedule.</li> <li>f. Adhere to net discipline.</li> </ul>		
<ul> <li>9. Recognize different types of interference.</li> <li>a. Check RT SIG display when not transmitting if the display is constantly or intermittently higher than 1; discount antenna to determine if interference is internal or external.</li> <li>b. Notify maintenance of internal symptoms.</li> <li>c. Initiate electronic counter countermeasures for external symptoms.</li> </ul>		
<ul> <li>10. Initiate electronic counter countermeasures actions. <ul> <li>a. Continue to operate.</li> <li>b. Do not disclose in the clear the effectiveness of the jamming.</li> <li>c. Reduce transmission speed.</li> <li>d. Increase transmitter power.</li> <li>e. Relocate antenna.</li> <li>f. Prepare and forward MIJI FEEDER voice template message report to supervisor.</li> </ul> </li> </ul>		
<ul> <li>11. Extend the range of the radio station.</li> <li>a. Inspect OE-254 for serviceability.</li> <li>b. Install OE-254 antenna (team method).</li> <li>c. Accomplish the transaction from the whip to OE-254 without unnecessary interruption of service.</li> </ul>		
<ul> <li>12. The retrans team establishes a retransmission site. <ul> <li>a. Installs and connect OE-354.</li> <li>b. Performs pre operational preventive maintenance checks and services.</li> <li>c. Loads CMD NET MAN frequency in radio C.</li> <li>d. Loads CMD NET MAN and CUE frequencies in radio D.</li> <li>e. Loads transmission security key and traffic encryption key into both radios (external communications security only).</li> <li>f. Loads hopset and traffic encryption key into both radios (internal communications security only).</li> <li>g. CUEs late net entry using radio D.</li> <li>h. Stores electronic counter countermeasures remote fill in both radios.</li> <li>i. Charges radio D to RTS MAN and CUE frequencies and RTS net identification.</li> <li>j. Sets radios C and D function switches to retransmit.</li> </ul> </li> </ul>		
<ul> <li>13. Initiate net radio interface call. <ul> <li>a. Call the net radio interface operator on the net radio interface hopset channel or initiate a CUE call on the NCI CUE channel as required.</li> <li>b. Switch to net radio interface MAN channel.</li> <li>c. Establish communications on the net radio interface hopset channel.</li> <li>d. Identify telephone subscriber by call sign or telephone number.</li> </ul> </li> <li>14. Maintain single channel ground and airborne radio system net. <ul> <li>a. Perform preventive maintenance checks and services as required.</li> <li>b. Perform fault isolation as required.</li> </ul> </li> </ul>		

TASK STEPS AND PERFORMANCE MEASURES	GO	NO-GO
c. Perform user level maintenance as required.		
<ul> <li>d. Evacuate faulty equipment as required.</li> </ul>		
<ul> <li>Complete all necessary entries in maintenance records.</li> </ul>		
f. Report all uncorrected deficiencies to immediate supervisor.		
15. Net control station closes the net.		
<ol> <li>Call net and issue close down instructions.</li> </ol>		
<ul> <li>Receive acknowledgment in correct sequence.</li> </ul>		
c. Acknowledge net members.		
d. Perform after operation preventive maintenance checks and services.		

TASK PERFORMANCE / EVALUATION SUMMARY BLOCK							
ITERATION 1 2 3 4 5 M TOTAL							
TOTAL TASK STEPS EVALUATED							
TOTAL TASK STEPS "GO"							
TRAINING STATUS "GO"/"NO-GO"							

## SUPPORTING INDIVIDUAL TASKS

Task Number	Task Title	References
01-5700.01-0001	Communicate on a Tactical Radio	STP 21-II-MQS
		STP 21-I-MQS
01-5700.01-0002	Determine Call Signs, Frequencies, and Item Numbers	STP 21-II-MQS
		STP 21-I-MQS
01-5700.01-0003	Employ a Numeral Cipher Authentication System	STP 21-II-MQS
		STP 21-I-MQS
01-5767.02-0001	Conduct Electronic Counter-Counter Measures	STP 21-II-MQS
		STP 21-I-MQS
113-571-1022	PERFORM VOICE COMMUNICATIONS	STP 21-1-SMCT
113-573-8006	USE AN AUTOMATED SIGNAL OPERATION INSTRUCTION (SOI)	STP 21-24-SMCT
113-637-2001(SL1)	Communicate via a Tactical Radio	STP 21-1-SMCT
850-001-2000(SL2)	Employ Accident Prevention Measures and Risk Mgt Process	STP 21-24-SMCT
850-001-3001(SL3)	Control Mission Safety Hazard	STP 21-24-SMCT
850-001-4001(SL4)	Integrate Risk Mgt Into Platoon	STP 21-24-SMCT

# SUPPORTING COLLECTIVE TASKS: NONE

### **OPFOR TASKS AND STANDARDS**

**TASK:** Conduct Electronic Warfare (34-OPFOR-1012)

**CONDITION:** OPFOR employs collection and direction finding assets (ground and air), to monitor and locate enemy forces.

**STANDARD:** The positions of enemy command, intelligence, and logistics units were located. The locations of the positions were forwarded to OPFOR headquarters. Jamming signals were used against enemy radio receivers. Enemy radio nets were monitored and all information of intelligence value was reported to OPFOR HQ.

TASK: Disrupt Enemy Movement and Operations Using Tactical Nuclear Weapons (34-OPFOR-1002)

**CONDITION:** Orders have been received to use tactical nuclear weapons in the enemy's rear. Key locations have been identified.

**STANDARD:** Tactical nuclear missiles were delivered on target. Movement of equipment and supplies was disrupted or delayed to forward areas. Enemy equipment and supplies were destroyed. A high rate of nuclear casualties was inflicted among enemy troops.

**TASK:** Disrupt Enemy Movement and Operations Using Persistent and Non-Persistent Chemical Weapons (34-OPFOR-1001)

**CONDITION:** Conventional artillery weapons or aircraft are available to deliver chemical weapons. Routes and key bases in the rear area have been selected.

**STANDARD:** Chemical agents were delivered into targeted areas. The movement of enemy supplies and equipment to forward areas was delayed by disrupting command and control systems. Enemy movement was successfully channeled into predesignated ambush areas. Enemy supplies and equipment were contaminated. A high rate of casualties were inflicted on enemy forces.

TASK: Conduct Hasty Ambush (34-OPFOR-1003)

**CONDITION:** OPFOR element is moving in a concealed area when an enemy element is reported moving along an adjacent route.

**STANDARD:** The ambush site was prepared before the arrival of enemy element. The enemy force was surprised and casualties were inflicted within the designated kill zone. Delayed enemy march element from reaching its specified destination. Withdrew, on order, within two minutes of ambush initiation. Reported results of mission to headquarters.

TASK: Conduct Raid (34-OPFOR-1009)

**CONDITION:** OPFOR element has occupied an objective rally point and has orders to conduct a raid on a rear area base.

**STANDARD:** Enemy forces were surprised. Assaulted enemy support base and accomplished assigned tasks. Specified equipment and supplies were destroyed. Decisive engagement was avoided. All personnel were withdrawn from the area within the prescribed time. The collected intelligence data satisfied the Priority Intelligence Requirements.

#### ELEMENTS: COMPANY HEADQUARTERS THREE C&J PLT HQ EW PLT HQ AIR RECON PLATOON HQ EW PLATOON HQ

 
 TASK:
 Establish and Operate a Single Channel Voice Radio Net (11-3-C302.34-0001)

 (FM 24-18) (FM 24-33)
 (FM 24-1)
 (FM 24-19)

ITERATION:	1	2	3	4	5	М	(Circle)
COMMANDER/LEADER ASSESSM	IENT:		Т	Р	U		(Circle)

**CONDITIONS:** The element is tactically deployed, and must establish communications networks. Operators were briefed and issued signal operating instructions/signal supplemental instructions extracts, numerical cipher, authentication system, operations codes, and brevity lists. Situational hazards such as NBC conditions, opposing force, electronic warfare, and directional finding ability exists. Some iterations of this task should be performed in MOPP4.

**TASK STANDARDS:** Established and entered a radio net no later than the time prescribed in the operation order/operation plan. The net was not compromised. Performance in MOPP-4 increases the time required to complete the task.

TASK STEPS AND PERFORMANCE MEASURES	GO	NO-GO
<ol> <li>Install radio set for operation.         <ul> <li>a. Secure radios in mount.</li> <li>b. Connect audio accessories.</li> <li>c. Install antennas.</li> <li>d. Perform before operation preventive maintenance checks and services.</li> <li>e. Perform operational checks for radios.</li> </ul> </li> </ol>		
<ul> <li>2. Make initial entry into radio net(s).</li> <li>a. Obtain appropriate call signs, suffixes, and frequencies from signal operating instructions/signal supplemental instructions.</li> <li>b. Enter a radio net.</li> <li>c. Authenticate when challenged by net control station.</li> </ul>		
<ul> <li>3. Recognize frequency interference.</li> <li>a. Recognize jamming/interference.</li> <li>b. Determine if interference is internal or external.</li> <li>c. Determine if interference is intentional or unintentional.</li> </ul>		
<ul> <li>4. Initiate prescribed electronic counter countermeasures.</li> <li>a. Continue to operate.</li> <li>b. Increase transmitter power.</li> <li>c. Tune receiver for maximum signal.</li> <li>d. Relocate antenna.</li> <li>e. Request frequency change.</li> <li>f. Report suspected jamming to immediate supervisor.</li> <li>g. Submit MIJI FEEDER report.</li> </ul>		
<ol> <li>Employ preventive electronic counter countermeasures and radio procedures.</li> <li>a. Load appropriate key variables using the AN/CYZ-10 (ANCD).</li> </ol>		

TASK STEPS AND PERFORMANCE MEASURES	GO	NO-GO
<ul> <li>b. Use only approved radiotelephone procedures as required by signal operating instructions/signal supplemental instructions.</li> <li>c. Encrypt and decrypt grid coordinates using the signal operating instructions/signal supplemental instructions (not necessary in secure voice operation).</li> </ul>		
operation). d. Keep the length and number of transmissions to a minimum (not more than 20 seconds per transmission).		
<ul> <li>e. Use the lowest power setting possible to communicate with required stations.</li> </ul>		
<ol> <li>Use correct call signs and frequencies.</li> </ol>		
<ul> <li>g. Observe periods of radio listening silence.</li> </ul>		
h. Adhere to net discipline.		

TASK PERFORMANCE / EVALUATION SUMMARY BLOCK							
ITERATION 1 2 3 4 5 M TOTAL							
TOTAL TASK STEPS EVALUATED							
TOTAL TASK STEPS "GO"							
TRAINING STATUS "GO"/"NO-GO"							

## SUPPORTING INDIVIDUAL TASKS

Task Number	Task Title	References
01-5700.01-0001	Communicate on a Tactical Radio	STP 21-II-MQS
		STP 21-I-MQS
01-5700.01-0002	Determine Call Signs, Frequencies, and Item Numbers	STP 21-II-MQS
		STP 21-I-MQS
01-5700.01-0003	Employ a Numeral Cipher Authentication System	STP 21-II-MQS
		STP 21-I-MQS
113-573-4003	ENCODE AND DECODE MESSAGE USING KTC 600(*) TACTICAL OPERATIONS CODE	STP 34-96R14-SM-TG
		STP 34-96R14-SM-TG- PROPOS
113-573-4006	USE THE KTC 1400(*) NUMERAL CIPHER/AUTHENTICATION SYSTEM	STP 34-96R14-SM-TG
		STP 34-96R14-SM-TG- PROPOS
113-573-8006	USE AN AUTOMATED SIGNAL OPERATION INSTRUCTION (SOI)	STP 21-24-SMCT
113-637-2001(SL1)	Communicate via a Tactical Radio	STP 21-1-SMCT
850-001-2000(SL2)	Employ Accident Prevention Measures and Risk Mgt Process	STP 21-24-SMCT
850-001-3001(SL3)	Control Mission Safety Hazard	STP 21-24-SMCT
850-001-4001(SL4)	Integrate Risk Mgt Into Platoon	STP 21-24-SMCT

## SUPPORTING COLLECTIVE TASKS: NONE

#### **OPFOR TASKS AND STANDARDS**

**TASK:** Conduct Electronic Warfare (34-OPFOR-1012)

**CONDITION:** OPFOR employs collection and direction finding assets (ground and air), to monitor and locate enemy forces.

**STANDARD:** The positions of enemy command, intelligence, and logistics units were located. The locations of the positions were forwarded to OPFOR headquarters. Jamming signals were used against enemy radio receivers. Enemy radio nets were monitored and all information of intelligence value was reported to OPFOR HQ.

**TASK:** Disrupt Enemy Movement and Operations Using Tactical Nuclear Weapons (34-OPFOR-1002)

**CONDITION:** Orders have been received to use tactical nuclear weapons in the enemy's rear. Key locations have been identified.

**STANDARD:** Tactical nuclear missiles were delivered on target. Movement of equipment and supplies was disrupted or delayed to forward areas. Enemy equipment and supplies were destroyed. A high rate of nuclear casualties was inflicted among enemy troops.

**TASK:** Disrupt Enemy Movement and Operations Using Persistent and Non-Persistent Chemical Weapons (34-OPFOR-1001)

**CONDITION:** Conventional artillery weapons or aircraft are available to deliver chemical weapons. Routes and key bases in the rear area have been selected.

**STANDARD:** Chemical agents were delivered into targeted areas. The movement of enemy supplies and equipment to forward areas was delayed by disrupting command and control systems. Enemy movement was successfully channeled into predesignated ambush areas. Enemy supplies and equipment were contaminated. A high rate of casualties were inflicted on enemy forces.

TASK: Conduct Hasty Ambush (34-OPFOR-1003)

**CONDITION:** OPFOR element is moving in a concealed area when an enemy element is reported moving along an adjacent route.

**STANDARD:** The ambush site was prepared before the arrival of enemy element. The enemy force was surprised and casualties were inflicted within the designated kill zone. Delayed enemy march element from reaching its specified destination. Withdrew, on order, within two minutes of ambush initiation. Reported results of mission to headquarters.

TASK: Conduct Air Attacks (34-OPFOR-1006)

**CONDITION:** OPFOR elements in the rear area have forwarded the coordinates of enemy facilities/elements. OPFOR aircraft have been dispatched to attack enemy installations or convoys.

**STANDARD:** Support sites, command and control facilities, and/or convoys were located. Attack runs on designated targets were conducted. Enemy equipment, supplies, and vehicles were destroyed and enemy personnel were killed.

**ELEMENTS: COMPANY HEADQUARTERS** COMM SECTION THREE C&J PLT HQ THREE TRANS/ANAL TMS THREE VOICE COLL TMS THREE HF/VHF ECM TMS EW PLT HQ ANALYSIS SECTION FIVE EW TEAMS AIR RECON PLATOON HQ MSN PLANNING ELEMENT TWO GROUND CONTROL EL LAUNCH/RECOVERY SEC A/V SVC SPT SEC **EW PLATOON HQ** FOUR ELEC WARFARE TMS

TASK:	Install/Oper	rate/Maintain a Single	e Channel Voice F	Radio S	Statio	n (FM)	(11-	5-0102	2.34-00	001)
	( <u>FM 24-19</u> )	-	(FM 20-3)			(F	M 24-1	8)		
	(FM 24-33)		(FM 24-35)			(F	M 24-3	5-1)		
	(FM 3-4)		(FM 3-5)							
		ITERATION:		1	2	3	4	5	М	(Circle)
		COMMANDER/LEA	ADER ASSESSM	ENT:		Т	Ρ	U		(Circle)

**CONDITIONS:** The team was briefed and has the signal operating instructions/signal supplemental instructions extract, appropriate keying devices for secure speech operations, maps, and grid coordinates. Some iterations of this task should be performed in MOPP4.

**TASK STANDARDS:** The radio set was properly installed and fully operational in accordance with times specified in the operation plan/operation order. Performance in MOPP-4 increases time required to complete the task.

TASK STEPS AND PERFORMANCE MEASURES	GO	NO-GO
<ul> <li>* 1. Select site for equipment placement.</li> <li>a. Select site for antenna mast(s).</li> <li>b. Ensure location provides the best cover and concealment possible.</li> <li>c. Ensure location provides the best possible physical security.</li> <li>d. Ensure location provides access to at least one escape route from the opposing forces.</li> </ul>		
<ul> <li>2. Install radio set.</li> <li>a. Perform before operation preventive maintenance checks and services.</li> <li>b. Set assigned frequency.</li> <li>c. Make required settings.</li> <li>d. Check for proper cable connections.</li> <li>e. Load variables in required encryption devices.</li> </ul>		
<ul> <li>* 3. Prepare physical security plan.</li> <li>a. Establish/maintain physical security/control of communications security materials and documents containing essential elements of friendly information.</li> <li>b. Incorporate site defense into overall defense plan.</li> </ul>		

TASK STEPS AND PERFORMANCE MEASURES	GO	NO-GO
<ul> <li>4. Operate radio set.</li> <li>a. Use the lowest power setting possible to communicate with required stations.</li> <li>b. Establish contact.</li> <li>c. Properly enter net.</li> <li>d. Perform during operations preventive maintenance checks and services.</li> <li>e. Remote radio set if required.</li> </ul>		
<ul> <li>5. Extend the range of the radio station. (See safety note) <ul> <li>a. Select site for antenna installation.</li> <li>b. Install RC-292 or OE-254 antenna (team method).</li> <li>c. Ensure the number of antenna sections used for the radiating and ground plane elements conform to the operating frequency IAW the signal operating instructions/signal supplemental instructions when using RC-292 antenna.</li> <li>d. Accomplish the transition from whip to appropriate antenna without unnecessary interruption of service.</li> </ul> </li> </ul>		
<ul> <li>6. Install generator set if required. <ul> <li>a. Position generator set.</li> <li>b. Conduct pre operational checks.</li> <li>c. Roll canvas inward and up if required.</li> <li>d. Unpack cables and equipment if required.</li> <li>e. Ground generator.</li> <li>f. Establish fuel point.</li> <li>g. Establish fire point.</li> <li>h. Start generator.</li> <li>i. Accomplish transition to generator power without unnecessary interruption of communications.</li> <li>j. Attempt to reduce generator noise by sandbagging or other appropriate means.</li> </ul> </li> </ul>		
<ul> <li>7. Employ preventive electronic counter countermeasures techniques. <ul> <li>a. Preplan messages.</li> <li>b. Transmit quickly and precisely.</li> <li>c. Use low power when possible.</li> <li>d. Use antenna with shortest feasible range.</li> <li>e. Select site that will mask signal from enemy interception.</li> <li>f. Use proper radiotelephone operator procedures.</li> <li>g. Operate on a random schedule.</li> <li>h. Encrypt all essential elements of friendly information category data.</li> <li>i. Authenticate when using non secure communications means.</li> </ul> </li> </ul>		
<ul> <li>8. Implement remedial electronic counter countermeasures techniques. <ul> <li>a. Recognize jamming/interference.</li> <li>b. Determine if interference is from internal or external source.</li> <li>c. Determine if interferences is unintentional or intentional.</li> <li>d. Notify immediate supervisor of suspected jamming.</li> <li>e. Continue to operate.</li> <li>f. Increase transmitter power.</li> <li>g. Reroute traffic using alternate means.</li> <li>h. Relocate antenna.</li> <li>i. Request change of frequency.</li> <li>j. Submit MIJI FEEDER voice template message report.</li> </ul> </li> </ul>		

TASK STEPS AND PERFORMANCE MEASURES	GO	NO-GO
9. Assume the duties of net control station.		
a. Initiate net call.		
b. Control entry and departure of stations in the net.		
c. Monitor the net and correct errors in operating procedures.		
d. Impose or lift listening silence.		
e. Close the net.		
10. Maintain radio equipment.		
a. Perform preventive maintenance checks and services as required.		
b. Perform fault isolation as required.		
c. Perform user level maintenance as required.		
d. Evacuate faulty equipment as required.		
e. Complete all necessary entries in maintenance records.		
f. Report all uncorrected deficiencies to immediate supervisor.		

TASK PERFORMANCE / EVALUATION SUMMARY BLOCK							
ITERATION	1	2	3	4	5	М	TOTAL
TOTAL TASK STEPS EVALUATED							
TOTAL TASK STEPS "GO"							
TRAINING STATUS "GO"/"NO-GO"							

## SUPPORTING INDIVIDUAL TASKS

Task Number	Task Title	References
01-5700.01-0001	Communicate on a Tactical Radio	STP 21-II-MQS
		STP 21-I-MQS
01-5700.01-0002	Determine Call Signs, Frequencies, and Item Numbers	STP 21-II-MQS
		STP 21-I-MQS
01-5700.01-0003	Employ a Numeral Cipher Authentication System	STP 21-II-MQS
		STP 21-I-MQS
113-573-4003	ENCODE AND DECODE MESSAGE USING KTC 600(*) TACTICAL OPERATIONS CODE	STP 34-96R14-SM-TG
		STP 34-96R14-SM-TG- PROPOS
113-573-4006	USE THE KTC 1400(*) NUMERAL CIPHER/AUTHENTICATION SYSTEM	STP 34-96R14-SM-TG
		STP 34-96R14-SM-TG-
		PROPOS
113-573-8006	USE AN AUTOMATED SIGNAL OPERATION INSTRUCTION (SOI)	STP 21-24-SMCT
113-637-2001(SL1)	Communicate via a Tactical Radio	STP 21-1-SMCT
850-001-2000(SL2)	Employ Accident Prevention Measures and Risk Mgt Process	STP 21-24-SMCT
850-001-3001(SL3)	Control Mission Safety Hazard	STP 21-24-SMCT
850-001-4001(SL4)	Integrate Risk Mgt Into Platoon	STP 21-24-SMCT

## SUPPORTING COLLECTIVE TASKS: NONE

#### **OPFOR TASKS AND STANDARDS**

**TASK:** Conduct Electronic Warfare (34-OPFOR-1012)

**CONDITION:** OPFOR employs collection and direction finding assets (ground and air), to monitor and locate enemy forces.

**STANDARD:** The positions of enemy command, intelligence, and logistics units were located. The locations of the positions were forwarded to OPFOR headquarters. Jamming signals were used against enemy radio receivers. Enemy radio nets were monitored and all information of intelligence value was reported to OPFOR HQ.

TASK: Disrupt Enemy Movement and Operations Using Tactical Nuclear Weapons (34-OPFOR-1002)

**CONDITION:** Orders have been received to use tactical nuclear weapons in the enemy's rear. Key locations have been identified.

**STANDARD:** Tactical nuclear missiles were delivered on target. Movement of equipment and supplies was disrupted or delayed to forward areas. Enemy equipment and supplies were destroyed. A high rate of nuclear casualties was inflicted among enemy troops.

**TASK:** Disrupt Enemy Movement and Operations Using Persistent and Non-Persistent Chemical Weapons (34-OPFOR-1001)

**CONDITION:** Conventional artillery weapons or aircraft are available to deliver chemical weapons. Routes and key bases in the rear area have been selected.

**STANDARD:** Chemical agents were delivered into targeted areas. The movement of enemy supplies and equipment to forward areas was delayed by disrupting command and control systems. Enemy movement was successfully channeled into predesignated ambush areas. Enemy supplies and equipment were contaminated. A high rate of casualties were inflicted on enemy forces.

TASK: Conduct Hasty Ambush (34-OPFOR-1003)

**CONDITION:** OPFOR element is moving in a concealed area when an enemy element is reported moving along an adjacent route.

**STANDARD:** The ambush site was prepared before the arrival of enemy element. The enemy force was surprised and casualties were inflicted within the designated kill zone. Delayed enemy march element from reaching its specified destination. Withdrew, on order, within two minutes of ambush initiation. Reported results of mission to headquarters.

## **ELEMENT: COMPANY HEADQUARTERS**

TASK: Operate the Con	npany Command Post (17-2-3	808.34	0002	)				
( <u>FM 100-34-1</u> )	(FM 100-1)			(F	M 100	-34)		
(FM 100-5)	(FM 34-35)							
ITEF	RATION:	1	2	3	4	5	М	(Circle)
COM	MANDER/LEADER ASSESS	MENT:		т	Р	U		(Circle)

**CONDITIONS:** The company is conducting tactical operations. The company command post has all equipment and supplies in accordance with the OPORD/FRAGO, company standing operating procedures, and/or commander's guidance. Additional combat support and combat service support assets are available to sustain operations. Threat contact is possible. Some iterations of this task should be performed in MOPP4.

**TASK STANDARDS:** Command post personnel performed all assigned tasks in accordance with the OPORD/FRAGO/SOP, and/or commander's guidance. It conducted command post operations, regardless of the tactical situation, while either moving or stationary. It maintained situational awareness by receiving, processing, recording, plotting, tracking, and reporting information to the company commander, company elements, and/or the company's higher headquarters, as necessary. If available, the company used digital communications equipment as necessary, or as directed, to accomplish the mission.

TASK STEPS AND PERFORMANCE MEASURES	GO	NO-GO
<ul> <li>* 1. Executive officer or commander directs movement of company command post.</li> <li>a. Positions command post where it can maintain communications with higher units and subordinate elements.</li> <li>b. Displaces, as necessary, to maintain communications throughout operation.</li> <li>c. Employs appropriate movement techniques, based on terrain, visibility, and probability of threat contact.</li> <li>d. Occupies position providing good cover, concealment, and limited access to civilian population unless mission dictates otherwise.</li> <li>e. Establishes camouflage and local security.</li> </ul>		
<ul> <li>f. Establishes communications with higher headquarters and subordinate elements (FM voice/digital).</li> <li>g. Conducts rehearsals of defense plans, including occupation of fighting positions covering possible avenues of approach.</li> <li>h. Reconnoiters and prepares alternate site for command post and as many subsequent command post sites as required.</li> <li>i. Rehearses movement to alternate and subsequent command post sites.</li> </ul>		
<ol> <li>XO/commander and command post personnel monitor operations and maintain situational awareness from company command post.         <ul> <li>a. Operates as net control station for troop command net.</li> <li>b. Monitors company and battalion radio nets (company command, battalion command, battalion operations and intelligence, and enters the battalion administrative/logistics net, as needed.</li> <li>c. Manages flow of information between company and battalion.</li></ul></li></ol>		

TASK STEPS AND PERFORMANCE MEASURES	GO	NO-GO
(2) Provides commander and subordinate leaders with periodic updates of		
friendly/threat units to the front, flanks, and rear and information on civilian personnel and activities.		
(3) Reports unit location(s) in a secure manner when required (FM		
voice/digital).		
(4) Records and plots all spot reports and forwards them to battalion		
command post. (5) Processes information, prepares and submits all reports in accordance		
with SOP to higher headquarters (FM voice/digital).		
(6) Forwards battalion orders and other critical information to company		
commander.		
<ul><li>(7) Distributes air attack warnings to all company elements.</li><li>(8) Maintains accurate status reports for all subordinate elements (e.g.,</li></ul>		
combat power and maintenance status, classes of supply, pre-combat inspection completion).		
d. Performs troop nuclear, biological, chemical defense activities.		
<ol> <li>Distributes nuclear, biological, and chemical attack warnings to all company elements.</li> </ol>		
(2) Supervises radiological monitoring, chemical detection, and decontamination operations.		
<ul> <li>Assisted by company 1SG, plans and coordinates combat service support for the company.</li> </ul>		
3. Command post reacts to indirect fire.		
NOTE: Items such as camouflage nets and wire lines are not recovered at this time.		
a. Don masks.		
b. Button up. c. Move out of impact area.		
d. Occupy alternate or subsequent command post site, as necessary.		
<ul> <li>Re-establish communications with subordinate elements and battalion command post and continues to monitor operations.</li> </ul>		
4. Command post group defends the command post.		
<ul> <li>a. Establishes local security.</li> <li>b. Engages attacking threat forces with appropriate direct fire weapons.</li> </ul>		
<ul> <li>c. Submits spot report to company commander and battalion command post.</li> <li>d. Disengages and moves on covered and concealed route to subsequent command post site.</li> </ul>		

TASK PERFORMANCE / EVALUATION SUMMARY BLOCK							
ITERATION	1	2	3	4	5	М	TOTAL
TOTAL TASK STEPS EVALUATED							
TOTAL TASK STEPS "GO"							
TRAINING STATUS "GO"/"NO-GO"							

### SUPPORTING INDIVIDUAL TASKS

Task Number 01-5700.02-0001

Task TitleEnforce Platoon and CompanyCommunications Security Measures

References STP 21-II-MQS

STP 21-I-MQS

## SUPPORTING INDIVIDUAL TASKS

Task Number	Task Title	References
01-9017.02-0002	Conduct a Battle Analysis	STP 21-II-MQS
		STP 21-I-MQS
03-0170.01-1005	Perform Wartime Strength Accounting at Unit	STP 21-II-MQS
	Level	
004 500 4040(01 4)		STP 21-I-MQS
031-503-1018(SL1)	REACT TO NUCLEAR HAZARD OR ATTACK	STP 21-1-SMCT
031-503-1019(SL1)	REACT TO CHEMICAL OR BIOLOGICAL	STP 21-1-SMCT
031-503-3005(SL2)	HAZARD OR ATTACK SUBMIT NBC 1 REPORT	STP 21-24-SMCT
031-503-3008(SL2)	IMPLEMENT MISSION-ORIENTED	STP 21-24-SMCT STP 21-24-SMCT
031-303-3000(OLZ)	PROTECTIVE POSTURE	011 21-2 <del>4</del> -01001
031-503-4002(SL2)	SUPERVISE UNIT PREPARATION FOR	STP 21-24-SMCT
001 000 1002(022)	NBC ATTACK	011 21 21 01101
031-506-1053(SL2)	<b>REPORT NBC INFORMATION USING NBC 4</b>	STP 21-24-SMCT
,	REPORT	
03-9001.13-0001	Solve Problems Using the Military Problem	STP 21-II-MQS
	Solving Process	
		STP 21-I-MQS
03-9001.14-0002	Motivate Subordinates to Accomplish Unit	STP 21-II-MQS
	Missions	
		STP 21-I-MQS
04-5030.00-2006	Supervise Unit Response to a Chemical or	STP 21-II-MQS
	Biological Attack	
04-5030.00-2007	Supervise Unit Despense to Nuclear Attack or	STP 21-I-MQS STP 21-II-MQS
04-5050.00-2007	Supervise Unit Response to Nuclear Attack or Radiological Hazard	31F 21-11-101Q3
	Naulological Hazaru	STP 21-I-MQS
052-196-3065	PREPARE A ROUTE RECONNAISSANCE	STP 21-24-SMCT
002 100 0000	OVERLAY	
071-326-0515	SELECT A MOVEMENT ROUTE USING A	STP 21-24-SMCT
	MAP	
071-326-3013(SL3)	CONDUCT A TACTICAL ROAD MARCH	STP 21-24-SMCT
071-326-5805(SL3)	Conduct a Route Reconnaissance Mission	STP 21-24-SMCT
071-329-1006(SL1)	Navigate from One Point on the Ground to	STP 21-1-SMCT
	Another Point While Dismounted	
071-329-1019(SL2)	Use a Map Overlay	STP 21-24-SMCT
071-329-1030(SL1)	Navigate from One Point on the Ground to	STP 21-1-SMCT
074 001 0000	Another Point While Mounted	
071-331-0820	ANALYZE TERRAIN	STP 21-24-SMCT STP 21-24-SMCT
071-332-5000(SL3) 071-332-5021(SL3)	Prepare an Operation Overlay Prepare a Situation Map	STP 21-24-SMCT
301-371-1000(SL1)	REPORT INTELLIGENCE INFORMATION	STP 21-1-SMCT
301-371-1050(SL1)	IMPLEMENT OPERATIONS SECURITY	STP 21-1-SMCT
001 011 1000(021)	(OPSEC) MEASURES	
441-091-1040	VISUALLY IDENTIFY THREAT AIRCRAFT	STP 21-24-SMCT
441-091-3000(SL3)	Supervise the Implementation of Air Defense	STP 21-24-SMCT
	Measures	
551-721-3352	DIRECT CONVOY DEFENSE OPERATIONS	STP 21-24-SMCT
551-721-3359	PREPARE A STRIP MAP	STP 21-24-SMCT
551-721-4326(SL4)	PERFORM DUTIES AS CONVOY	STP 21-24-SMCT
	COMMANDER	
551-88M-0001(SL3)	Lead a Convoy Serial/March Unit	STP 21-24-SMCT
805C-PAD-2060(SL2	Report Casualties	STP 21-24-SMCT

#### SUPPORTING INDIVIDUAL TASKS

Task Number	Task Title	References
850-001-2000(SL2)	Employ Accident Prevention Measures and Risk Mgt Process	STP 21-24-SMCT
850-001-3001(SL3)	Control Mission Safety Hazard	STP 21-24-SMCT
850-001-4001(SL4)	Integrate Risk Mgt Into Platoon	STP 21-24-SMCT
O4-3303.02-0040	Navigate with a Compass and Map	STP 21-II-MQS
		STP 21-I-MQS
S1-9011.07-0001	Describe the Brigade Fight	STP 21-II-MQS
		STP 21-I-MQS
S1-9060.00-3000	Conduct Company and Battalion Operations According to the Laws of War	STP 21-II-MQS
		STP 21-I-MQS

#### SUPPORTING COLLECTIVE TASKS: NONE

#### **OPFOR TASKS AND STANDARDS**

**TASK:** Disrupt Enemy Movement and Operations Using Tactical Nuclear Weapons (34-OPFOR-1002)

**CONDITION:** Orders have been received to use tactical nuclear weapons in the enemy's rear. Key locations have been identified.

**STANDARD:** Tactical nuclear missiles were delivered on target. Movement of equipment and supplies was disrupted or delayed to forward areas. Enemy equipment and supplies were destroyed. A high rate of nuclear casualties was inflicted among enemy troops.

TASK: Conduct Aerial Reconnaissance (34-OPFOR-1007)

**CONDITION:** OPFOR HQ requires intelligence on the location and identification of enemy elements. Aircraft is dispatched to take photographs and conduct a visual inspection of enemy area.

**STANDARD:** Located and photographed enemy positions in assigned sectors, to include: support and storage bases and command and control facilities. Visual checks were conducted when possible. The enemy was not engaged. Priority Intelligence Requests and other Information Requirements were reported to OPFOR HQ.

**TASK:** Disrupt Enemy Movement and Operations Using Persistent and Non-Persistent Chemical Weapons (34-OPFOR-1001)

**CONDITION:** Conventional artillery weapons or aircraft are available to deliver chemical weapons. Routes and key bases in the rear area have been selected.

**STANDARD:** Chemical agents were delivered into targeted areas. The movement of enemy supplies and equipment to forward areas was delayed by disrupting command and control systems. Enemy movement was successfully channeled into predesignated ambush areas. Enemy supplies and equipment were contaminated. A high rate of casualties were inflicted on enemy forces.

TASK: Conduct Electronic Warfare (34-OPFOR-1012)

**CONDITION:** OPFOR employs collection and direction finding assets (ground and air), to monitor and locate enemy forces.

**STANDARD:** The positions of enemy command, intelligence, and logistics units were located. The locations of the positions were forwarded to OPFOR headquarters. Jamming signals were used against enemy radio receivers. Enemy radio nets were monitored and all information of intelligence value was reported to OPFOR HQ.

TASK: Conduct Hasty Ambush (34-OPFOR-1003)

**CONDITION:** OPFOR element is moving in a concealed area when an enemy element is reported moving along an adjacent route.

**STANDARD:** The ambush site was prepared before the arrival of enemy element. The enemy force was surprised and casualties were inflicted within the designated kill zone. Delayed enemy march element from reaching its specified destination. Withdrew, on order, within two minutes of ambush initiation. Reported results of mission to headquarters.

TASK: Conduct Air Attacks (34-OPFOR-1006)

**CONDITION:** OPFOR elements in the rear area have forwarded the coordinates of enemy facilities/elements. OPFOR aircraft have been dispatched to attack enemy installations or convoys.

**STANDARD:** Support sites, command and control facilities, and/or convoys were located. Attack runs on designated targets were conducted. Enemy equipment, supplies, and vehicles were destroyed and enemy personnel were killed.

TASK: Conduct Sniper Operations (34-OPFOR-1005)

**CONDITION:** OPFOR element has received a sniper mission from headquarters. Snipers are assigned missions in the enemy rear area along major supply routes and near support sites.

**STANDARD:** Infiltrated enemy area of operations and set up a well concealed location. Vehicle drivers or personnel on foot were engaged with short bursts of semiautomatic fire. Selected targets were killed or wounded. Prevented position from being discovered and evacuated the area without being detected. Results of the operation were reported to OPFOR headquarters.

TASK: Conduct Raid (34-OPFOR-1009)

**CONDITION:** OPFOR element has occupied an objective rally point and has orders to conduct a raid on a rear area base.

**STANDARD:** Enemy forces were surprised. Assaulted enemy support base and accomplished assigned tasks. Specified equipment and supplies were destroyed. Decisive engagement was avoided. All personnel were withdrawn from the area within the prescribed time. The collected intelligence data satisfied the Priority Intelligence Requirements.

ELEMENTS: THREE C&J PLT HQ EW PLT HQ AIR RECON PLATOON HQ EW PLATOON HQ COMPANY HEADQUARTERS

**TASK:** Conduct Troop-Leading Procedures (17-3-0065.34-0001)

ITERATION:	1	2	3	4	5	М	(Circle)
COMMANDER/LEADER ASSESS	IENT:		Т	Р	U		(Circle)

**CONDITIONS:** The platoon has received an OPORD/FRAGO/WARNO from the commander. It has a map with overlays, graphic control measures and applicable standing operating procedures. The order specifies the time of movement and describes the enemy situation. The platoon has conducted linkup with any attachments. Time is available to conduct troop-leading procedures. Some iterations of this task should be performed in MOPP4.

**TASK STANDARDS:** The platoon was prepared to move by the time specified in the order with operational weapons, equipment, and basic load of supplies as specified by the order/platoon leader. All personnel could explain the higher unit mission, the higher commander's intent, the platoon mission, and their specific tasks and duties to support the mission. All attachments were received, briefed, and inspected.

TASK STEPS AND PERFORMANCE MEASURES	GO	NO-GO
NOTE: The format used in this training and evaluation outline (T&EO) to outline task steps and performance measures parallels the eight steps of troop-leading procedures. Steps are generally conducted concurrently rather than sequentially. In addition, troop-leading procedures must be adapted to the factors of mission, enemy, troops, terrain, time available, and civilian considerations (METT-TC) that affect the platoon's area of operations, especially the time available for planning and preparation. The platoon leader may have to abbreviate, combine, or even eliminate steps as the situation dictates.		
Although the platoon leader holds ultimate responsibility for troop-leading procedures, the platoon sergeant (PSG) assists with and/or conducts many activities within the process.		
<ul> <li>* 1. Platoon leader/PSG receives and analyzes the mission.</li> <li>a. Receives the mission from the commander.</li> <li>(1) Obtains clarification of all aspects of mission from the commander (commander's intent/implied tasks).</li> <li>(2) Coordinates with higher headquarters, adjacent units, and combat support elements (including sensor support).</li> <li>(3) Disseminates all pertinent information contained in the WARNO, and/or disseminates initial WARNO as quickly as possible.</li> <li>b. Analyzes the mission.</li> <li>(1) Conducts initial METT-TC analysis, focusing on mission and time requirements.</li> <li>NOTE: Refer to performance measure 3b for details of METT-TC analysis.</li> <li>(2) Develops reverse planning schedule to ensure all tasks can be accomplished.</li> <li>NOTE: Platoon leader/PSG use approximately 1/3 of available time for planning, to include issuing the OPORD. They allocate the remaining 2/3 time to vehicle commanders to plan and prepare for the upcoming mission.</li> </ul>		

TASK STEPS AND PERFORMANCE MEASURES	GO	NO-GO
<ul> <li>* 2. Platoon leader/PSG/section leaders issue the WARNO(s), including, at a minimum, the following information:</li> <li>NOTE: The platoon leader or PSG issues the initial WARNO as soon as possible after receiving the mission so vehicle commanders/section leaders can start their planning and preparation. He issues subsequent WARNOs as more information becomes available or as the situation changes. <ul> <li>a. Task organization of the platoon;</li> <li>b. Situation;</li> <li>c. Operational graphics;</li> <li>d. Time and nature of the operation;</li> <li>e. Intelligence/human intelligence objectives;</li> <li>f. The earliest time of movement;</li> <li>g. The time and place the OPORD will be issued;</li> <li>h. Delegation/assignment of preparatory tasks to the platoon leader, PSG, vehicle commanders, and section leaders. These include, but are not limited to, the following;</li> <li>(1) Graphics production.</li> <li>(2) Development of terrain model.</li> <li>(3) Coordination requirements.</li> <li>(4) Combat service support requirements.</li> </ul> </li> </ul>	GO	NO-GO
<ul> <li>(5) Precombat checks and inspections.</li> <li>(6) Rehearsals.</li> <li>* 3. Platoon leader makes a tentative plan.</li> <li>NOTE: The scope of the platoon leader's activities in this troop-leading step is directly affected by the amount of detail and instruction in the commander's OPORD. The OPORD normally will specify the platoon plan and maneuver requirements. The platoon leader is then responsible for analyzing the commander's plan and scheme of maneuver and adapting them to the platoon level. However, the platoon leader must be prepared to develop his plan with a minimum of information and direction from the commander. This involves a detailed METT-TC analysis (as outlined in performance measure 3b of this T&amp;EO) and development of platoon tasks and courses of action (COA).</li> <li>a. If the commander's OPORD specifies the platoon plan, reviews and analyzes platoon tasks as developed in the commander's scheme of maneuver.</li> </ul>		
<ul> <li>(1) Reviews the platoon's role in the scheme of maneuver in relation to the factors of METT-TC.</li> <li>(2) Identifies critical METT-TC considerations that affect the platoon plan.</li> <li>NOTE: These considerations may have been addressed in the OPORD.</li> <li>(3) Based on METT-TC considerations, identifies deficiencies and/or issues in the plan and reports them to the commander.</li> <li>(4) Adjusts reverse planning schedule as required.</li> </ul>		
<ul> <li>b. If the commander's OPORD does not provide a detailed platoon plan/scheme of maneuver and time is available, conducts a detailed METT-TC analysis.</li> <li>(1) Platoon leader performs mission analysis and identifies the following: <ul> <li>(a) Mission and intent of the commander two levels up;</li> <li>(b) Specified tasks;</li> <li>(c) Implied tasks.</li> </ul> </li> </ul>		

<ul> <li>(2) Platoon leader performs enemy analysis and identifies the following:</li> <li>(a) Current and/or probable enemy locations;</li> <li>(b) Enemy's composition and composition;</li> </ul>	
(b) Enomy's composition and conshilition:	
(b) Enemy's composition and capabilities;	
<ul> <li>(c) Enemy's most probable COA.</li> <li>(2) Plotoen loader performs terrain and weather applying and identifies the</li> </ul>	
(3) Platoon leader performs terrain and weather analysis and identifies the following:	
(a) Location of all existing and reinforcing obstacles and determines	
how they will affect maneuver and how the platoon can use them	
to its advantage;	
(b) Most likely locations for enemy-emplaced obstacles and	
determines how the platoon can maneuver around or breach them;	
<ul> <li>(c) Most advantageous avenues of approach for both the enemy and the platoon;</li> </ul>	
<ul> <li>(d) Key terrain and determines how it can be used by the platoon to support the mission;</li> </ul>	
(e) Positions from which enemy can observe and engage platoon;	
<ul> <li>(f) Positions from which the platoon can effectively observe and engage the enemy;</li> </ul>	
<ul> <li>(g) Routes and natural firing positions within area of operations that offer effective cover and concealment;</li> </ul>	
(h) Effects of current and expected weather on smoke or nuclear,	
biological, and chemical operations.	
<ul><li>(i) Effects of recent weather conditions on the area of operations;</li><li>(j) Effects of weather and light conditions on future operations,</li></ul>	
including effects on personnel, equipment, and vehicles.	
(4) Platoon leader performs personnel and equipment analysis and	
identifies the following:	
<ul> <li>(a) Platoon's supply status (ammunition, fuel, and other necessary items);</li> </ul>	
(b) Present condition of vehicles, equipment, and personnel;	
(c) Present state of training and morale of the platoon;	
(d) Amount of sleep personnel have had or will be able to get prior to	
the mission; (e) Attachments that the platoon has and/or needs to accomplish the	
mission.	
<ul><li>(5) Platoon leader performs time analysis and identifies the following:</li><li>(a) Movement times and other milestones specified in the</li></ul>	
WARNO/OPORD/FRAGO, including likely times the enemy may	
conduct operations;	
(b) Effects of weather on movement times;	
(c) Effects of nuclear, biological, and chemical operations on	
movement times;	
(d) Priorities of work the platoon can accomplish in the time available	
prior to start of the mission; (e) A revised time line that will enable the platoon to accomplish all	
necessary tasks.	
NOTE: The platoon leader uses backward planning to refine the tentative time line.	
c. Incorporates products developed in the intelligence preparation of the	
battlefield process into the METT-TC analysis.	

TASK STEPS AND PERFORMANCE MEASURES	GO	NO-GO
<ul> <li>d. Using results of the METT-TC analysis and intelligence preparation of the battlefield process, develops one or more platoon COAs that address all</li> </ul>		
specified, implied, and essential tasks.		
NOTE: COAs are developed and presented using the OPORD format.		
e. Identifies reconnaissance requirements.		
<ul> <li>f. Identifies additional coordination requirements.</li> <li>g. Evaluates advantages and disadvantages of each COA and makes</li> </ul>		
tentative selection of most favorable COA.		
NOTE: Final selection of the COA to be used in the operation is made when the		
platoon leader completes his plan. Refer to task step 6 of this T&EO.		
<ul> <li>Adjusts reverse planning schedule as required to incorporate the selected COA.</li> </ul>		
* 4. Platoon leader/PSG initiates movement (in accordance with the		
WARNO/OPORD/FRAGO and/or unit SOP). a. Directs platoon to assume the appropriate readiness condition level.		
b. Dispatches quartering party, as necessary.		
c. Directs platoon to begin priorities of work.		
<ul> <li>Designates a leader to conduct a time-distance check of the route to the start point.</li> </ul>		
<ul> <li>e. Positions the platoon in an advantageous location to prepare for the upcoming mission.</li> </ul>		
5. Platoon conducts reconnaissance.		
<ul> <li>Conducts ground, air, or map reconnaissance in accordance with METT- TC.</li> </ul>		
NOTE: At a minimum, platoon leader and other leaders conduct a map		
reconnaissance focusing on terrain analysis.		
b. Confirms the initial march route to the line of departure, start point, or initial		
positions; if possible, checks some of the area beyond the line of departure. c. Platoon leader/PSG adjusts the tentative plan based on results of the		
reconnaissance.		
* 6. Platoon leader completes the plan.		
<ul> <li>Selects best available COA based on METT-TC analysis and</li> </ul>		
reconnaissance.		
<ul><li>b. Completes details of how the platoon will accomplish each task.</li><li>c. Develops platoon graphics to further define his area of responsibility and to</li></ul>		
aid in command and control of the platoon, as necessary.		
d. Integrates the fire support plan into platoon operations to support the		
scheme of maneuver.		
e. Develops a communications plan.		
<ol> <li>Integrates combat support and combat service support elements into the plan.</li> </ol>		
g. Based on information from the commander and subsequent		
reconnaissance, continues to update the plan and ensures the plan		
complies with the commander's OPORD/FRAGO.		
* 7. Platoon leader and PSG issue the order.		
NOTE: Units may wish to develop an OPORD checklist to allow a detailed evaluation		
of this leader task step. Refer to FM 17-15 or SOP for items that can be included in		
such a checklist.		
<ul> <li>a. Use the five-paragraph OPORD format.</li> <li>b. Depending on METT-TC factors, use one of the following methods to</li> </ul>		
enhance understanding of the order:		

TASK STEPS AND PERFORMANCE MEASURES	GO	NO-GO
<ul> <li>(1) Issue order from a vantage point overlooking the actual terrain to be used for the mission;</li> <li>(2) Issue order using a terrain model that depicts the area of operations;</li> </ul>		
<ul><li>(3) Issue order using a map and overlay.</li><li>(4) Issue order using a map and overlay.</li></ul>		
<ul> <li>c. Ensure vehicle commanders/section leaders have posted all overlays on their maps and that overlays match the platoon leader's overlay.</li> <li>d. Ensure vehicle commanders/section leaders understand the intent of the</li> </ul>		
commander two levels up.		
<ul><li>e. Ensure vehicle commanders/section leaders understand the enemy and friendly situations as well as all tasks for which they are responsible.</li><li>f. Use confirmation briefings to ensure vehicle commanders understand the order.</li></ul>		
<ol> <li>* 8. Platoon leader/PSG/vehicle commanders supervise and refine platoon preparations.</li> </ol>		
NOTE: The activities covered in this task step begin immediately upon receipt of the OPORD and continue concurrently with the other troop-leading steps.		
<ul> <li>Vehicle commanders brief crews on the platoon mission based on platoon leader's OPORD.</li> </ul>		
<ul> <li>b. Platoon leader conducts back briefs and rehearsals.</li> <li>(1) Conducts crew back briefs to ensure all crewmen have been briefed by their vehicle commander and each crew's plan complies with the platoon leader's concept of the operation.</li> </ul>		
(2) Conducts a platoon rehearsal (full-force or reduced-force, depending on available time and resources) based on the following criteria:		
<ul> <li>(a) Rehearsals can be conducted on the actual terrain to be used in the operation or by means of a terrain model, sand table, rock drill, or map;</li> </ul>		
<ul> <li>(b) Rehearsals include any attachments and integrate combat support/combat service support elements;</li> <li>(c) At a minimum, rehearsals cover key events such as actions on</li> </ul>		
expected contact and actions at the objective.		
<ul> <li>c. PSG directs and supervises resupply operations.</li> <li>d. Vehicle commanders supervise each crew's precombat checks. Checks include, but are not limited to, the following:</li> </ul>		
(1) Before-operations preventive maintenance checks and services are conducted for vehicles, weapon systems, communications, and puplear biological, and chemical agripment.		
<ul><li>nuclear, biological, and chemical equipment;</li><li>(2) Preventive maintenance checks and services deficiencies are reported to maintenance and/or repaired, if possible;</li></ul>		
<ul><li>(3) Prefire checks are conducted for all weapon systems;</li><li>(4) Weapon systems are boresighted, if applicable;</li></ul>		
<ul><li>(5) Machine guns are test-fired, if possible;</li><li>(6) Each vehicle is loaded IAW the unit load plan/unit SOP;</li></ul>		
<ul><li>(7) All required items are resupplied, including the following;</li><li>(a) Rations.</li></ul>		
<ul><li>( b) Water.</li><li>( c) Petroleum, oils, and lubricants.</li><li>( d) Ammunition and pyrotechnics.</li></ul>		
<ul><li>(e) Batteries for all equipment.</li><li>(8) If METT-TC allows, vehicles are camouflaged to match the area of operations;</li></ul>		

TASK STEPS AND PERFORMANCE MEASURES	GO	NO-GO
<ul> <li>(9) Platoon members are in correct uniform;</li> <li>(10) Each soldier's knowledge of the plan is tested to ensure he knows the commander's and platoon leader's intent;</li> <li>(11) Status of precombat checks is reported to the PSG.</li> <li>e. Platoon leader/PSG/designated representatives conduct precombat inspection to ensure crews have completed all required precombat checks.</li> <li>(1) PSG identifies key inspection areas/items (based on METT-TC) and develops precombat inspection plan.</li> <li>(2) Platoon leader/PSG assign areas of responsibility for the precombat inspection.</li> <li>(3) PSG determines time line for precombat inspection requirements.</li> <li>(4) PSG/designated representatives inspect required areas/items to ensure they are present, functional, clean, and/or complete.</li> <li>(5) Platoon leader inspects selected areas/items to ensure they are present, functional, clean, and/or complete.</li> <li>(6) Platoon leader tests soldiers'/leaders' knowledge of the mission.</li> <li>f. Platoon leader tests soldiers'/leaders' knowledge of the mission.</li> <li>f. Platoon leader for a FRAGO from higher headquarters, continue to execute the mission, making any adjustments as directed in the FRAGO.</li> </ul>		
OR		
(2) Upon change of mission, conduct troop-leading procedures and execute new mission.		

TASK PERFORMANCE / EVALUATION SUMMARY BLOCK							
ITERATION	1	2	3	4	5	М	TOTAL
TOTAL TASK STEPS EVALUATED							
TOTAL TASK STEPS "GO"							
TRAINING STATUS "GO"/"NO-GO"							

### SUPPORTING INDIVIDUAL TASKS

Task Number	Task Title	References
01-5700.02-0001	Enforce Platoon and Company	STP 21-II-MQS
	Communications Security Measures	
		STP 21-I-MQS
01-7200.75-0100	Conduct Convoy Operations	STP 21-II-MQS
		STP 21-I-MQS
01-7300.75-0500	Plan Convoy Operations	STP 21-II-MQS
		STP 21-I-MQS
01-9001.17-0002	Develop a Cohesive Platoon Sized	STP 21-II-MQS
	Organization	
	5	STP 21-I-MQS
01-9001.19-0001	Take Charge of a Platoon or Equivalent	STP 21-II-MQS
	Organization	
	5	STP 21-I-MQS

### SUPPORTING INDIVIDUAL TASKS

		<b>D</b> (
Task Number	Task Title	References
01-9017.02-0002	Conduct a Battle Analysis	STP 21-II-MQS
		STP 21-I-MQS
03-0170.01-1005	Perform Wartime Strength Accounting at Unit Level	STP 21-II-MQS
		STP 21-I-MQS
03-9001.11-0002	Establish a Positive Command Climate	STP 21-II-MQS
00 0001111 0002		STP 21-I-MQS
03-9001.12-0002	Communicate Effectively	STP 21-II-MQS
00 0001112 0002		STP 21-I-MQS
03-9001.14-0002	Motivate Subordinates to Accomplish Unit	STP 21-II-MQS
00 0001114 0002	Missions	
		STP 21-I-MQS
03-9001.16-0002	Develop Subordinate Leaders in a Platoon or	STP 21-II-MQS
00 0001110 0002	Equivalent Sized Organization	
		STP 21-I-MQS
03-9003.02-0001	Manage Accident Risk in Unit Operations	STP 21-II-MQS
00 0000102 0001		STP 21-I-MQS
03-9003.03-0001	Supervise the Management of Accident Risk	STP 21-II-MQS
	in Unit Operations	
		STP 21-I-MQS
04-3303.02-0014	Prepare Platoon or Company Combat Orders	STP 21-II-MQS
01 0000102 0011		STP 21-I-MQS
04-3303.02-0037	Navigate While Mounted	STP 21-II-MQS
		STP 21-I-MQS
04-5030.00-2006	Supervise Unit Response to a Chemical or	STP 21-II-MQS
	Biological Attack	•••• =• •••• <b>••</b> •
		STP 21-I-MQS
04-5030.00-2007	Supervise Unit Response to Nuclear Attack or	STP 21-II-MQS
	Radiological Hazard	
	ő	STP 21-I-MQS
04-5030.00-2008	Prepare and Submit Nuclear, Biological, or	STP 21-II-MQS
	Chemical 1 Report	
		STP 21-I-MQS
04-5030.00-2013	Implement Mission-Oriented Protective	STP 21-II-MQS
	Posture Based on Threat or Direction	
		STP 21-I-MQS
04-5030.00-2017	Prepare for Nuclear, Biological, or Chemical	STP 21-II-MQS
	Attack	
		STP 21-I-MQS
850-001-2000(SL2)	Employ Accident Prevention Measures and	STP 21-24-SMCT
050 004 0004 (01 0)	Risk Mgt Process	
850-001-3001(SL3)	Control Mission Safety Hazard	STP 21-24-SMCT
850-001-4001(SL4)	Integrate Risk Mgt Into Platoon	STP 21-24-SMCT
O4-3303.02-0040	Navigate with a Compass and Map	STP 21-II-MQS
04 0044 07 0004		STP 21-I-MQS
S1-9011.07-0001	Describe the Brigade Fight	STP 21-II-MQS
00 0004 40 0000	Minimize Complet Office	STP 21-I-MQS
S3-9001.18-0002	Minimize Combat Stress	STP 21-II-MQS
00 0000 00 4000		STP 21-I-MQS
S3-9060.00-1000	Conduct Small Unit Combat Operations	STP 21-II-MQS
	According to the Law of War	STP 21-I-MQS
		OTE ZTHEWIGO

## SUPPORTING COLLECTIVE TASKS: NONE

#### **OPFOR TASKS AND STANDARDS**

**TASK:** Conduct Aerial Reconnaissance (34-OPFOR-1007)

**CONDITION:** OPFOR HQ requires intelligence on the location and identification of enemy elements. Aircraft is dispatched to take photographs and conduct a visual inspection of enemy area.

**STANDARD:** Located and photographed enemy positions in assigned sectors, to include: support and storage bases and command and control facilities. Visual checks were conducted when possible. The enemy was not engaged. Priority Intelligence Requests and other Information Requirements were reported to OPFOR HQ.

TASK: Conduct Air Attacks (34-OPFOR-1006)

**CONDITION:** OPFOR elements in the rear area have forwarded the coordinates of enemy facilities/elements. OPFOR aircraft have been dispatched to attack enemy installations or convoys.

**STANDARD:** Support sites, command and control facilities, and/or convoys were located. Attack runs on designated targets were conducted. Enemy equipment, supplies, and vehicles were destroyed and enemy personnel were killed.

ELEMENTS: THREE C&J PLT HQ EW PLT HQ COMPANY HEADQUARTERS COMPANY AIR RECON PLATOON HQ EW PLATOON HQ

 TASK:
 Conduct a Convoy
 (55-2-C324.34-0001)
 (FM 9-16)
 (FM 9-16)</t

ITERAT	ION:	1	2	3	4	5	М	(Circle)
COMMA	NDER/LEADER ASSES	SMENT:		Т	Ρ	U		(Circle)

**CONDITIONS:** An operation order requires the element to move and conduct operations at a new location. The operations order provides the new location. Threat mounted forces up to company size have been operating in the area through which the route passes. The company standing operating procedures with movement readiness levels and the current load plans are available. The convoy is performed during daylight and darkness, including blackout conditions. Radio and visual signals will be used for convoy control. Column may conduct halts. Some iterations of this task should be performed in MOPP4.

**TASK STANDARDS:** The company conducted the convoy and arrived at its new location by the time specified in the operations order. Time required to conduct the convoy increases when conducting task in MOPP-4.

TASK STEPS AND PERFORMANCE MEASURES	GO	NO-GO
<ul> <li>* 1. Company commander conducts a map reconnaissance using all available positional/navigational and terrain analysis capabilities to include space based assets. <ul> <li>a. Identifies start point.</li> <li>b. Identifies locations of friendly units.</li> <li>c. Identifies potential ambush sites.</li> <li>d. Identifies check points.</li> <li>e. Identifies sites for scheduled halts.</li> <li>f. Identifies release point.</li> </ul> </li> </ul>		
<ul> <li>2. Reconnaissance party conducts a route reconnaissance using all available positional/navigational and mapping capabilities available. <ul> <li>a. Wears designated MOPP gear.</li> <li>b. Activates automatic chemical alarm.</li> <li>c. Monitors radiation monitoring devices.</li> <li>d. Verifies map information.</li> <li>e. Lists capacities of bridges and underpasses.</li> <li>f. Lists locations of culverts, ferries, forging areas, steep grades, and possible ambush sites.</li> <li>g. Prepares map overlay.</li> <li>h. Computes travel time.</li> <li>i. Prepares strip map.</li> </ul> </li> </ul>		
<ul> <li>* 3. Convoy commander coordinates for required support with higher headquarters.</li> <li>a. Coordinates for military police.</li> <li>b. Coordinates for medical support.</li> <li>c. Coordinates for fire support.</li> <li>d. Coordinates for engineer support.</li> </ul>		

TASK STEPS AND PERFORMANCE MEASURES	GO	NO-GO
e. Coordinates for maintenance contact team support.		
f. Coordinates for additional requirements.		
4. Prepare vehicles and equipment.		
a. Perform preventive maintenance checks and services.		
b. Correct minor deficiencies.		
c. Report major deficiencies.		
d. Harden vehicles using sandbags and/or other authorized materials.		
e. Cover unit identification markings on vehicles and personnel.		
f. Cover or remove reflective surfaces.		
g. Place antennas at lowest height.		
h. Turn radio volumes and squelches to lowest setting consistent with		
operational requirements.		
* 5. Convoy commander organizes convoy.		
a. Assigns cargo vehicle positions.		
b. Assigns control vehicles without setting a pattern.		
c. Assigns recovery vehicle(s) position.		
d. Assigns hardened vehicle(s) near the head of the convoy.		
e. Assigns passenger locations.		
f. Assigns air guards.		
g. Organizes trail party element.		
h. Provides vehicle position listings to trail party leader.		
* 6. Convoy commander briefs convoy personnel.		
a. Briefs strip maps to each vehicle driver.		
b. Briefs convoy chain of command.		
c. Briefs convoy route.		
d. Prescribes the rate of march and catch up speed.		
e. Briefs convoy intervals.		
f. Identifies scheduled halts.		
<ul> <li>Briefs accident and breakdown procedures.</li> </ul>		
<ul> <li>Briefs immediate action security measures.</li> </ul>		
<ol> <li>Briefs blackout condition procedures.</li> </ol>		
j. Identifies location of medical support.		
<ul> <li>Identifies location of maintenance support.</li> </ul>		
I. Briefs communication procedures.		
m. Provides location and identification of destination.		
7. Cross start point.		
a. Cross at specified time.		
<ul> <li>b. Verify the vehicles which have crossed the start point.</li> </ul>		
c. Forward start point crossing report to the convoy commander when the		
entire unit has passed the start point.		
* 8. Convoy commander provides convoy information to higher headquarters.		
a. Reports start point crossing time.		
<ul> <li>Reports checkpoint(s) clearance when crossed.</li> </ul>		
c. Reports data that conflicts with maps.		
<ul> <li>d. Employs correct signal operating instructions codes in all transmissions.</li> <li>e. Reports release point crossing time.</li> </ul>		
9. Maintain march discipline.		
a. Maintain designated march speed.		
<ul> <li>b. Maintain proper vehicle interval.</li> <li>c. Cross checkpoints as scheduled.</li> </ul>		
	I	

TASK STEPS AND PERFORMANCE MEASURES	GO	NO-GO
<ul> <li>d. React correctly to convoy commander's signals.</li> <li>e. Maintain security throughout movement and during halts.</li> </ul>		
<ol> <li>Conduct scheduled halt(s).</li> <li>a. Stop column at prescribed time.</li> </ol>		
b. Maintain prescribed vehicular interval.		
c. Move vehicles off road.		
<ul><li>d. Establish local security.</li><li>e. Perform preventive maintenance checks and services.</li></ul>		
f. Inspect vehicle loads.		
g. Depart at specified times.		
11. Conduct unscheduled halt(s).		
<ul><li>a. Alert march column.</li><li>b. Report stoppage to higher headquarters.</li></ul>		
c. Maintain prescribed vehicular interval.		
d. Establish local security.		
e. Report resumption of march to higher headquarters.		
12. Move under blackout conditions.		
<ul><li>a. Provide visual adjustment period.</li><li>b. Prepare vehicles for blackout conditions.</li></ul>		
c. Maintain prescribed vehicle distances.		
d. Wear night vision goggles (specified personnel).		
<ul> <li>e. Wear regular eye protection goggles.</li> <li>f. Employ ground guides during poor visibility periods.</li> </ul>		
<ol> <li>Trail party recovers disabled vehicles.</li> <li>a. Inspects disabled vehicle.</li> </ol>		
b. Repairs disabled vehicle when possible.		
c. Tows vehicles.		
d. Reports vehicle status to convoy commander.		
<ul><li>14. Move through urban areas.</li><li>a. Identify weight, height, and width restrictions.</li></ul>		
b. Employ close column formation.		
c. Obey traffic control directions.		
d. Employ direction guides at critical intersections.		
15. Cross release point.		
<ul><li>a. Cross at specified time.</li><li>b. Verify the vehicles which crossed the release point.</li></ul>		
c. Forward crossing report to higher headquarters.		

TASK PERFORMANCE / EVALUATION SUMMARY BLOCK							
ITERATION	1	2	3	4	5	М	TOTAL
TOTAL TASK STEPS EVALUATED							
TOTAL TASK STEPS "GO"							
TRAINING STATUS "GO"/"NO-GO"							

# SUPPORTING INDIVIDUAL TASKS

Task Number	Task Title	References
01-7200.75-0100	Conduct Convoy Operations	STP 21-II-MQS
		STP 21-I-MQS
01-7300.75-0500	Plan Convoy Operations	STP 21-II-MQS
04 0004 40 0000	Tales Obanna af a Campany Staff Castian an	STP 21-I-MQS
01-9001.19-0002	Take Charge of a Company, Staff Section, or Equivalent Sized Organization	STP 21-II-MQS
		STP 21-I-MQS
031-503-3008(SL2)	IMPLEMENT MISSION-ORIENTED	STP 21-24-SMCT
	PROTECTIVE POSTURE	
03-4651.90-0001	Supervise Training and Licensing of Unit	STP 21-II-MQS
	Equipment Operators	STP 21-I-MQS
03-4966.90-0010	Supervise Preventive Maintenance Checks	STP 21-II-MQS
00 4000.00 0010	and Services	
		STP 21-I-MQS
03-4995.90-0010	Direct Vehicle and Equipment Recovery	STP 21-II-MQS
	Operations	
03-9003.02-0001	Manage Accident Risk in Unit Operations	STP 21-I-MQS STP 21-II-MQS
03-9003.02-0001	Manage Accident Misk in Onit Operations	STP 21-I-MQS
03-9003.03-0001	Supervise the Management of Accident Risk	STP 21-II-MQS
	in Unit Operations	
		STP 21-I-MQS
04-5030.00-2013	Implement Mission-Oriented Protective Posture Based on Threat or Direction	STP 21-II-MQS
		STP 21-I-MQS
071-326-5502(SL2)	Issue a Fragmentary Order	STP 21-24-SMCT
071-326-5503(SL2)	Issue a Warning Order	STP 21-24-SMCT
071-326-5505(SL2)	Issue an Oral Operation Order	STP 21-24-SMCT
071-326-5805(SL3)	Conduct a Route Reconnaissance Mission	STP 21-24-SMCT
071-329-1030(SL1)	Navigate from One Point on the Ground to	STP 21-1-SMCT
071-710-0006(SL1)	Another Point While Mounted	STP 21-1-SMCT
091-CLT-4029(SL2)	Plan Use of Night Vision Devices Supervise Preventive Maintenance Checks	STP 21-24-SMCT
091-021-4029(022)	and Services (PMCS)	511 21-24-51001
113-637-2001(SL1)	Communicate via a Tactical Radio	STP 21-1-SMCT
151-357-0001(SL4)	Supervise CSS Functions During Platoon Operations	STP 21-24-SMCT
441-091-3000(SL3)	Supervise the Implementation of Air Defense	STP 21-24-SMCT
441 001 0000(OL0)	Measures	
551-721-4326(SL4)	PERFORM DUTIES AS CONVOY	STP 21-24-SMCT
	COMMANDER	
551-88M-0001(SL3)	Lead a Convoy Serial/March Unit	STP 21-24-SMCT
551-88M-0005(SL1)	Operate a Vehicle in a Convoy	STP 21-1-SMCT
850-001-2000(SL2)	Employ Accident Prevention Measures and Risk Mgt Process	STP 21-24-SMCT
850-001-3001(SL3)	Control Mission Safety Hazard	STP 21-24-SMCT
850-001-4001(SL4)	Integrate Risk Mgt Into Platoon	STP 21-24-SMCT
O4-3303.02-0040	Navigate with a Compass and Map	STP 21-II-MQS
	· ·	STP 21-I-MQS

## SUPPORTING COLLECTIVE TASKS: NONE

#### **OPFOR TASKS AND STANDARDS**

TASK: Conduct Hasty Ambush (34-OPFOR-1003)

**CONDITION:** OPFOR element is moving in a concealed area when an enemy element is reported moving along an adjacent route.

**STANDARD:** The ambush site was prepared before the arrival of enemy element. The enemy force was surprised and casualties were inflicted within the designated kill zone. Delayed enemy march element from reaching its specified destination. Withdrew, on order, within two minutes of ambush initiation. Reported results of mission to headquarters.

**TASK:** Conduct Deliberate Ambush (34-OPFOR-1004)

**CONDITION:** OPFOR element is operating along an enemy major supply route. Intelligence has reported an enemy convoy approaching the element. Headquarters has ordered complete destruction of the march element. The march element is approximately fifteen minutes from the ambush point. OPFOR element possesses automatic weapons, anti-armor weapons, and command detonated mines.

**STANDARD:** Prepared ambush site before arrival of enemy convoy. Surprised enemy forces. Forced enemy march element to halt in kill zone. Killed, wounded, or captured enemy personnel and destroyed all vehicles and equipment. Consolidated and withdrew from the area on order. Results of the mission were reported to headquarters.

TASK: Conduct Sniper Operations (34-OPFOR-1005)

**CONDITION:** OPFOR element has received a sniper mission from headquarters. Snipers are assigned missions in the enemy rear area along major supply routes and near support sites.

**STANDARD:** Infiltrated enemy area of operations and set up a well concealed location. Vehicle drivers or personnel on foot were engaged with short bursts of semiautomatic fire. Selected targets were killed or wounded. Prevented position from being discovered and evacuated the area without being detected. Results of the operation were reported to OPFOR headquarters.

**TASK:** Conduct Air Attacks (34-OPFOR-1006)

**CONDITION:** OPFOR elements in the rear area have forwarded the coordinates of enemy facilities/elements. OPFOR aircraft have been dispatched to attack enemy installations or convoys.

**STANDARD:** Support sites, command and control facilities, and/or convoys were located. Attack runs on designated targets were conducted. Enemy equipment, supplies, and vehicles were destroyed and enemy personnel were killed.

TASK: Conduct Aerial Reconnaissance (34-OPFOR-1007)

**CONDITION:** OPFOR HQ requires intelligence on the location and identification of enemy elements. Aircraft is dispatched to take photographs and conduct a visual inspection of enemy area.

**STANDARD:** Located and photographed enemy positions in assigned sectors, to include: support and storage bases and command and control facilities. Visual checks were conducted when possible. The enemy was not engaged. Priority Intelligence Requests and other Information Requirements were reported to OPFOR HQ.

TASK: Conduct Electronic Warfare (34-OPFOR-1012)

**CONDITION:** OPFOR employs collection and direction finding assets (ground and air), to monitor and locate enemy forces.

**STANDARD:** The positions of enemy command, intelligence, and logistics units were located. The locations of the positions were forwarded to OPFOR headquarters. Jamming signals were used against enemy radio receivers. Enemy radio nets were monitored and all information of intelligence value was reported to OPFOR HQ.

**TASK:** Disrupt Enemy Movement and Operations Using Tactical Nuclear Weapons (34-OPFOR-1002)

**CONDITION:** Orders have been received to use tactical nuclear weapons in the enemy's rear. Key locations have been identified.

**STANDARD:** Tactical nuclear missiles were delivered on target. Movement of equipment and supplies was disrupted or delayed to forward areas. Enemy equipment and supplies were destroyed. A high rate of nuclear casualties was inflicted among enemy troops.

TASK: Attack (34-OPFOR-1010)

**CONDITION:** Enemy rear area support base has been located. PIR's and other intelligence requirements have been obtained by OPFOR patrols. Element has automatic and anti-armor weapons, and light mortars. Element is approximately the size of two platoons.

**STANDARD:** An attack plan was developed. An attack was initiated using a scheme of maneuver that exploited enemy flanks, gaps, and weaknesses. Covered and concealed routes were used to approach enemy areas. Employed indirect fire to support attack. Penetrated enemy defenses. Destroyed equipment and supplies, inflicted casualties, isolated the support base, and blocked reinforcements. The enemy unit was forced to displace.

TASK: Conduct Raid (34-OPFOR-1009)

**CONDITION:** OPFOR element has occupied an objective rally point and has orders to conduct a raid on a rear area base.

**STANDARD:** Enemy forces were surprised. Assaulted enemy support base and accomplished assigned tasks. Specified equipment and supplies were destroyed. Decisive engagement was avoided. All personnel were withdrawn from the area within the prescribed time. The collected intelligence data satisfied the Priority Intelligence Requirements.

TASK: Maintain Contact (34-OPFOR-1011)

**CONDITION:** OPFOR element is tactically engaged with enemy base defense forces. Enemy forces are withdrawing under pressure.

**STANDARD:** The enemy forces were engaged decisively. As the enemy withdrew, the unit or force advanced maintaining contact.

**TASK:** Disrupt Enemy Movement and Operations Using Persistent and Non-Persistent Chemical Weapons (34-OPFOR-1001)

**CONDITION:** Conventional artillery weapons or aircraft are available to deliver chemical weapons. Routes and key bases in the rear area have been selected. **STANDARD:** Chemical agents were delivered into targeted areas. The movement of enemy supplies and equipment to forward areas was delayed by disrupting command and control systems. Enemy movement was successfully channeled into predesignated ambush areas. Enemy supplies and equipment were contaminated. A high rate of casualties were inflicted on enemy forces.

.

ELEMENTS: THREE C&J PLT HQ EW PLT HQ EW PLATOON HQ COMPANY COMPANY HEADQUARTERS AIR RECON PLATOON HQ

TASK: Maintain Operati	ons Security (71-3-C23	32.34-0001)						
( <u>AR 530-1</u> )	(AR 380	·5)		(F	FM 19-3	30)		
(FM 20-3)	(FM 24-1	8)		· ·	FM 34-6	,		
(FM 34-62)	(TM 11-5	(TM 11-5810-256-OP-2) (TM 11-5810-256-OP-5)			)			
ITEF	RATION:	1	2	3	4	5	М	(Circle)
COMMANDER/LEADER ASSESSMENT:			т	Р	U		(Circle)	

**CONDITIONS:** The element is operating where it can be detected by the enemy. The enemy can employ electronic warfare (EW) measures while also utilizing air and ground reconnaissance. The enemy can use the local populace and enemy intelligence agencies. Some iterations of this task should be performed in MOPP4.

**TASK STANDARDS:** The element prevented the enemy from learning its strength, dispositions, and intentions. The element prevented the enemy from learning any essential elements of friendly information (EEFI). The element prevented the enemy from surprising its main body.

TASK STEPS AND PERFORMANCE MEASURES	GO	NO-GO
<ul> <li>* 1. Implement operations security (OPSEC) protective measures.</li> <li>a. Ensure OPSEC measures are properly implemented.</li> <li>b. Ensure OPSEC is integrated in all operations and activities.</li> <li>c. Maintain awareness of all activities that are OPSEC sensitive.</li> </ul>		
<ul> <li>* 2. Check or perform information security measures.</li> <li>a. Control information on a need-to-know basis.</li> <li>b. Prohibit fraternization with civilians (as applicable).</li> <li>c. Conduct alert, deployment preparation, and loading to minimize detection.</li> <li>d. Ensure maps contain only minimum essential information.</li> <li>e. Inspect and give briefings to ensure personnel do not carry details of military activities in personal materials such as letters, diaries, notes, drawings, sketches, or photographs.</li> <li>f. Sanitize all planning areas and positions before departure.</li> </ul>		
<ul> <li>3. Perform camouflage discipline.</li> <li>a. Use natural concealment and natural camouflage materials, whenever possible, to prevent ground and air observation.</li> <li>b. Move on covered and concealed routes.</li> <li>c. Cover all reflective surfaces and unit markings with non-reflective material such as cloth, mud, or camouflage stick.</li> <li>d. Cover or remove all vehicle markings.</li> </ul>		
<ul> <li>4. Camouflage individual positions and equipment to prevent detection from 35 meters or greater and camouflage vehicles and crew served weapons to prevent detection from 100 meters or greater. <ul> <li>a. Ensure foliage is not stripped near positions.</li> <li>b. Camouflage earth berms.</li> <li>c. Ensure that camouflage nets (if used) are hung properly.</li> </ul> </li> </ul>		

TASK STEPS AND PERFORMANCE MEASURES	GO	NO-GO
<ul> <li>d. Avoid crossing near footpaths, trails, and roads, where possible.</li> <li>e. Erase tracks leading into the positions.</li> <li>f. Make sure vehicles parked in shadows are moved as shadows shift.</li> <li>g. Replace and replenish camouflage as needed.</li> <li>h. Avoid movement in the area to prevent ground and air detection.</li> </ul>		
<ul> <li>5. Net control station enforces communications procedures. <ul> <li>a. Enforce signal operating instructions (SOI) procedures (challenge, authentication and decode, call signs, and frequencies).</li> <li>b. Enforce approved radio procedures.</li> <li>c. Enforce communications security procedures (short transmissions, lowest power settings possible, directional antennas, avoid transmission patterns, maintain radio silence, as directed).</li> </ul> </li> </ul>		
<ol> <li>Employ communications security.         <ul> <li>Use SOI procedures (challenge, authentication and decode, call signs, and frequencies).</li> <li>Use approved radio procedures.</li> <li>Use communications security procedures (short transmissions, lowest power setting possible, directional antennas, avoid transmission patterns, maintain radio silence, as directed).</li> <li>Employ electronic counter-counter measures (ECCM) procedures for operations during jamming.</li> <li>Uses messenger and wire to the maximum extent.</li> <li>Uses visual signals IAW the unit's tactical standing operating procedures.</li> </ul> </li> </ol>		
<ul> <li>7. Employ physical security measures. <ul> <li>a. Establish observation posts.</li> <li>b. Use counter reconnaissance patrols.</li> <li>c. Employ stand-to procedures.</li> <li>d. Emplace mines and obstacles.</li> <li>e. Tie in with adjacent units (coordination and fire).</li> <li>f. Use challenge and password.</li> <li>g. Limit access into the element area.</li> <li>h. Safeguard weapons, ammunition, sensitive items, and classified documents.</li> <li>i. Employ air guards.</li> <li>j. Use noise and light discipline.</li> <li>k. Use proper litter discipline.</li> </ul> </li> </ul>		

TASK PERFORMANCE / EVALUATION SUMMARY BLOCK							
ITERATION	1	2	3	4	5	М	TOTAL
TOTAL TASK STEPS EVALUATED							
TOTAL TASK STEPS "GO"							
TRAINING STATUS "GO"/"NO-GO"							

"\*" indicates a leader task step.

## SUPPORTING INDIVIDUAL TASKS

Task Number 052-191-1361(SL1)

Task Title CAMOUFLAGE YOURSELF AND YOUR STP 21-1-SMCT INDIVIDUAL EQUIPMENT

References

### SUPPORTING INDIVIDUAL TASKS

Task Number	Task Title	References
052-191-1362(SL1)	CAMOUFLAGE EQUIPMENT	STP 21-1-SMCT
052-195-3066(SL3)	DIRECT CONSTRUCTION OF NONEXPLOSIVE OBSTACLES	STP 21-24-SMCT
071-331-0815(SL1)	Practice Noise, Light, and Litter Discipline	STP 21-1-SMCT
113-637-2001(SL1)	Communicate via a Tactical Radio	STP 21-1-SMCT
301-371-1050(SL1)	IMPLEMENT OPERATIONS SECURITY (OPSEC) MEASURES	STP 21-1-SMCT
551-721-4326(SL4)	PERFORM DUTIES AS CONVOY COMMANDER	STP 21-24-SMCT
551-88M-0001(SL3)	Lead a Convoy Serial/March Unit	STP 21-24-SMCT

## SUPPORTING COLLECTIVE TASKS: NONE

#### **OPFOR TASKS AND STANDARDS**

TASK: Conduct Sniper Operations (34-OPFOR-1005)

**CONDITION:** OPFOR element has received a sniper mission from headquarters. Snipers are assigned missions in the enemy rear area along major supply routes and near support sites.

**STANDARD:** Infiltrated enemy area of operations and set up a well concealed location. Vehicle drivers or personnel on foot were engaged with short bursts of semiautomatic fire. Selected targets were killed or wounded. Prevented position from being discovered and evacuated the area without being detected. Results of the operation were reported to OPFOR headquarters.

**TASK:** Conduct Aerial Reconnaissance (34-OPFOR-1007)

**CONDITION:** OPFOR HQ requires intelligence on the location and identification of enemy elements. Aircraft is dispatched to take photographs and conduct a visual inspection of enemy area.

**STANDARD:** Located and photographed enemy positions in assigned sectors, to include: support and storage bases and command and control facilities. Visual checks were conducted when possible. The enemy was not engaged. Priority Intelligence Requests and other Information Requirements were reported to OPFOR HQ.

**TASK:** Gather Intelligence (34-OPFOR-1008)

**CONDITION:** OPFOR elements, operating in the rear area, are planning attacks on enemy bases. Information is needed before plans are finalized.

**STANDARD:** All Priority Intelligence Requests and other intelligence requirements were identified. Passed through any outpost, defensive wire, or warning device undetected. Moved to an observation point that offered cover and concealment and was close enough to gather required information. Gathered data which answered intelligence requirements. Withdrew from area undetected. All information of value was reported to OPFOR headquarters.

TASK: Conduct Raid (34-OPFOR-1009)

**CONDITION:** OPFOR element has occupied an objective rally point and has orders to conduct a raid on a rear area base.

**STANDARD:** Enemy forces were surprised. Assaulted enemy support base and accomplished assigned tasks. Specified equipment and supplies were destroyed. Decisive engagement was avoided. All personnel were withdrawn from the area within the prescribed time. The collected intelligence data satisfied the Priority Intelligence Requirements.

**TASK:** Conduct Electronic Warfare (34-OPFOR-1012)

**CONDITION:** OPFOR employs collection and direction finding assets (ground and air), to monitor and locate enemy forces.

**STANDARD:** The positions of enemy command, intelligence, and logistics units were located. The locations of the positions were forwarded to OPFOR headquarters. Jamming signals were used against enemy radio receivers. Enemy radio nets were monitored and all information of intelligence value was reported to OPFOR HQ.

**TASK:** Conduct Terrorist and Saboteur Attacks (34-OPFOR-1013)

**CONDITION:** OPFOR dispatches small team(s) into enemy rear area to disrupt support operations.

**STANDARD:** Rear support bases and command and control facilities were located. Rear area support operations were delayed and disrupted. Rear area bases were infiltrated to conduct sabotage and terrorist activities. Supplies and equipment were destroyed and casualties were inflicted.

TASK: Conduct Air Attacks (34-OPFOR-1006)

**CONDITION:** OPFOR elements in the rear area have forwarded the coordinates of enemy facilities/elements. OPFOR aircraft have been dispatched to attack enemy installations or convoys.

**STANDARD:** Support sites, command and control facilities, and/or convoys were located. Attack runs on designated targets were conducted. Enemy equipment, supplies, and vehicles were destroyed and enemy personnel were killed.

**TASK:** Disrupt Enemy Movement and Operations Using Persistent and Non-Persistent Chemical Weapons (34-OPFOR-1001)

**CONDITION:** Conventional artillery weapons or aircraft are available to deliver chemical weapons. Routes and key bases in the rear area have been selected.

**STANDARD:** Chemical agents were delivered into targeted areas. The movement of enemy supplies and equipment to forward areas was delayed by disrupting command and control systems. Enemy movement was successfully channeled into predesignated ambush areas. Enemy supplies and equipment were contaminated. A high rate of casualties were inflicted on enemy forces.

## **CHAPTER 6**

## External Evaluation

6-1. <u>General</u>. Evaluations are conducted to evaluate the unit's ability to perform its mission. This chapter is a guide for preparing evaluations. Using units may modify the evaluation, based on METT-TC and other considerations as deemed appropriate by the commander. Selected T&EOs in Chapter 5 are used for evaluation which involves the total unit, employs a realistic OPFOR and the use of MILES. At the end of the evaluation, the commander can identify the strengths and weaknesses of their unit. These strengths and weaknesses are the basis for future training and resource allocations.

6-2. <u>Preparing the Evaluation</u>. The commander must standardize evaluation procedures to accurately measure the unit's capabilities.

a. Preparing the evaluation instrument. The scenario the unit selects contains the missions as well as the appropriate tasks necessary to develop the scenario and execute the evaluation. Selective tailoring is required because it is not possible to evaluate every task. The following procedures are suggested for developing the evaluation:

(1) Identify the missions to evaluate for each echelon or element. Record the selected missions on a Unit Proficiency Worksheet, Figure 6-1.

(2) List each mission on a Task Summary Sheet, Figure 6-2.

(3) Select the tasks to evaluate for each mission. List the selected tasks on the Task Summary Sheets.

(4) Compile the selected missions and tasks in the order they logically occur in the detailed scenario. Group the selected mission and tasks in parts for continuous operations for a sample evaluation scenario. Parts can be interrupted at logical points to assess MILES casualties and conduct in-process AARs.

b. Forecasting the requisitioning resources. Adequate training ammunition, equipment, and supplies must be forecast and requisitioned. The evaluating HQ will prepare its own consolidated support requirements.

c. Selecting and preparing the field evaluation site. Required size, type of terrain, OPFOR requirements, and the administrative requirements are the basis for site selection. The OPFOR is positioned according to threat doctrine. The site must provide space for the administrative area required to support the evaluation.

d. Planning indirect fire simulation. Because it greatly influences the outcome of battles, reaction to indirect fire is an important consideration of the evaluation. Indirect fire simulation requires considerable planning to achieve realism.

(1) The fire marker control system outlined in TC 25-6 is a recommended method of simulating indirect fire. Due to the amount of required resources, this method may be difficult to support.

(2) The commander may use the evaluation control HQ method or the simulation without OPFOR method to evaluate the unit's ability to react to indirect fire. If the evaluation control HQ method is used, the OPFOR will initiate a call for fire to the evaluation control HQ which will simulate a tactical Fire Direction Control (FDC). The evaluation control HQ would then relay the delivery data to an OC who would mark the impact of the rounds with artillery simulators and assess appropriate casualties. If an OPFOR is not used, the O/C may ignite artillery simulators and observe the unit's reactions. The FM 25-Series provides assessment and computation tables which can be used to determine casualties. Indirect fire simulation must be realistic and limited to what the unit could reasonably expect under combat conditions.

	Unit:					Date:
No.	Unit Mission/Task	Section/ Squad	Section/ Squad	Section/ Squad	Section/ Squad	Unit Overall Rating & Remarks
		GO NO-GO	GO NO-GO	GO NO-GO	GO NO-GO	
		GO	GO	GO	GO	
		NO-GO	NO-GO	NO-GO	NO-GO	
		GO	GO	GO	GO	
		NO-GO	NO-GO	NO-GO	NO-GO	
		GO	GO	GO	GO	
		NO-GO	NO-GO	NO-GO	NO-GO	
		GO	GO	GO	GO	
		NO-GO	NO-GO	NO-GO	NO-GO	
		GO	GO	GO	GO	
		NO-GO	NO-GO	NO-GO	NO-GO	
		GO	GO	GO	GO	
		NO-GO	NO-GO	NO-GO	NO-GO	
		GO	GO	GO	GO	
		NO-GO	NO-GO	NO-GO	NO-GO	

Figure 6-1. Example Unit Proficiency Worksheet.

	SUMMARY SHEET				
MISSION:					
TASK TITLES	T&EO NUMBER	EVALUATIONGONO GO			
IASK IIILES	T&EO NUMBER	60	NUGU		
Observe	er/Controller's Signature:				
NOTE: A separate task summary sheet will be pre	pared for each mission evaluated. Obs	erver/Controll	er's comments		
may be placed on an enclosure to the task summary	y sneet.				

Figure 6-2. Example Task Summary Sheet.

# 6-3. Selecting and Training the Observer Controllers (OC).

a. O/Cs must know the unit's missions, organization, equipment, and employment. Senior O/C should be at least equal in rank to the unit commander and have successfully performed in that specific or similar command position.

b. The following are minimum rank and experience requirements for O/Cs:

(1) Company O/C will be an officer with company command experience.

(2) Platoon or section O/Cs will be LT or NCO with platoon or section experience.

(3) Recorder will be an officer or NCO at the evaluation control headquarters who receives "kill" information or results and time data from the O/Cs.

c. O/Cs standardize administration of the evaluation by understanding the following functional areas:

(1) Evaluation Design. Each part is designed to evaluate specific missions or tasks within the overall scenario. O/Cs must thoroughly understand the evaluation and correctly implement it.

(2) MILES. Each O/C, regardless of position, must have full knowledge of the unit's weapons and vehicles and must also thoroughly understand the MILES system being used. The unit commander is responsible for ensuring that all MILES equipment is functional before each part of the scenario.

(3) Evaluation Control System. This system ensures that the evaluation is administered in a consistent and standardized manner and that correct data is collected for the final evaluation. It includes the following elements:

- (a) Rules of engagement.
- (b) O/C duties and responsibilities.
- (c) Communication systems.
- (d) Evaluation data collection plan.

6-4. <u>Selecting and Training the OPFOR</u>. The selection and training of the OPFOR is crucial to the success of a standardized evaluation. The OPFOR provides one of the control measures that influences the conditions under which the evaluation is administered. The unit should face an opponent who realistically resembles the threat in strength, weapons, and skill.

a. Selection. Any qualified Skill Level 1 or 2 soldier can serve as OPFOR. Ideally, they should be a small cohesive unit under the control of their leader or commander.

b. Training. The OPFOR must understand the following six major areas:

(1) Installation and operation of the MILES devices.

(2) Rules of engagement.

(3) Threat small unit tactics.

(4) Training scenarios.

(5) OPFOR weapons and equipment, if available.

(6) Safety.

c. OPFOR Strength.

(1) Offense. Using MILES, the unit should outnumber the OPFOR three to one if an attack is to be successful. If the OPFOR is stronger than this ratio, only the most exceptional unit will be successful. They must be armed with weapons capable of defeating any of the unit's assets. As a general rule, the OPFOR should be strong enough to offer the unit a realistic challenge, but one that the unit can defeat when proper tactics are employed.

(2) Defense. The OPFOR, at a minimum, should have a three-to-one ratio of superiority, because anything less will not have sufficient weapons and ammunition to conduct a successful attack. They must be more than merely a series of targets to be destroyed. The OPFOR should be allowed to plan their own attack for each mission and not be forced into a "canned" attack that all units will quickly defeat. Once the OPFOR establishes their plan, they must use the same plan for all other like units for that event in order to maintain the objectivity and standardization of the evaluation.

6-5. <u>Conducting the evaluation</u>. Evaluations are divided into three distinct areas. Each area requires a different degree of preparation and coordination.

a. Pre evaluation.

(1) The senior O/C and all other O/Cs must recon the evaluation area to know the unit's boundaries, disposition of the OPFOR, and the most likely avenues of approach throughout the field evaluation site's area of operation.

(2) The unit must prepare an OPORD and FRAGO to control the exercise. An order is prepared for each mission in the evaluation scenario. These can be prepared by using the skeleton orders contained in the STXs contained in Chapter 4.

(3) Unit preparatory activities include installation and troubleshooting of MILES equipment, loading vehicles, conducting inspections, and performing other logistics and administrative actions, as required.

(4) The OPFOR is placed in position and briefed while the unit is conducting its preparatory activities.

(5) In this evaluation scenario, the unit is issued a movement order to move to an assembly area. When the assembly area has been occupied, the OPORD is issued. The O/Cs should make an equipment functions check after the unit occupies the assembly area and after the unit leaders have issued their instructions.

## b. Evaluation.

(1) The evaluation team controls the evaluation in two ways. First, it uses measures established in both the movement order and in paragraphs 3 and 5 in the OPORD or FRAGO. Second, the team controls the evaluation through the team commander (simulated by the senior O/C for this evaluation), on the team net. The team does not control in the traditional sense, instead it accompanies the unit as observers. Only the senior O/C has direct verbal contact with the unit commander. All other O/Cs do not speak to, aid, advise, point out positions, or in any way influence the unit's performance, except for a possible or actual safety issue or emergency. O/Cs are neutral throughout the evaluation.

(2) Once the senior O/C issues the OPORD and movement order, the unit commander executes the events and actions prescribed in the first part of the evaluation scenario within the estimated time. From this point on, all successive parts begin with a FRAGO.

(3) The senior O/C terminates a part when the unit has completed all the events and actions in a particular area or has suffered so many casualties or damage that the part cannot be completed. The O/C must record the reasons for the termination in the margin of the O/C's Task Summary Sheets and report his action to the evaluation control headquarters. In the sample evaluation scenario, the completion of each event or action is indicated by "conducting sustainment operations". During this period, the senior O/C will direct the unit to remain in position while "replacements" (personnel and equipment designated as killed or destroyed), are sent forward to reconstitute the unit. At this time, O/C must perform the following actions:

(a) Inspect all MILES equipment, record "kill" codes and reset equipment. Any damaged or inoperative MILES equipment is replaced.

(b) Resolve all casualty data to determine the time, place, number, and cause of casualties. This information is reported to the recorder in the evaluation control headquarters.

(c) Debrief the unit to resolve questions. Afterwards, the senior O/C directs the unit to continue its mission after it receives a FRAGO or OPORD for the next part.

- (4) These guidelines should be followed by the O/Cs.
  - (a) Report major "kills" (vehicles, groups).

(b) Report major weapons fired. Together with reporting major kills, this is the best method for determining direct fire effectiveness. Both significant firings and hits are reported to the evaluation control headquarters.

(c) Enforce rules of engagement.

(d) Observe critical tactical events of time. O/Cs must spot and record any action that might have an effect on later performance or mission outcome.

(e) Record travel routes and unit's location.

(f) Inform OPFOR controllers of the unit's location, direction, and intent. This is necessary to enable OPFOR action to be controlled in accordance with the desired sequence of events.

(g) Enforce safety.

(h) Terminate mission.

c. Post evaluation. After the evaluation is terminated, the unit moves to an assembly area and performs the following actions:

(1) The unit O/C debriefs subordinate O/Cs and compiles all data (evaluator packets), for the evaluation.

(2) The unit O/C must complete the task summary sheets.

(3) The unit O/C must turn in all completed O/C packets (with the O/C scoring system), to control headquarters for recording and analysis.

(4) The unit O/C must conduct an AAR of the unit's performance.

(5) Each element O/C should conduct an AAR of his element's performance.

# 6-6. <u>Recording External Evaluation Information</u>.

a. The evaluating HQ develops the data recording instruments for the OCs. The Unit Data Sheet, Figure 6-3, documents demographic information which may reflect on a unit's performance. The Environmental Data Sheet, Figure 6-4, documents weather information in order to compare missions under differing environmental conditions. The Personnel and Equipment Loss Report, Figure 6-5, documents information that may affect the unit's degree of success during engagements with the OPFOR.

b. The senior O/C has the overall responsibility for preparation of the external evaluation. This evaluation is based on his own findings and his subordinate O/C's input. Subordinate O/Cs use the task evaluation criteria (T&EO from Chapter 5 and

Task Summary Sheets), to determine overall proficiency in their particular areas. The senior O/C compiles the external evaluation results as prescribed by the evaluating commander. Deviations from the task standard assessed by the company O/C may be addressed in the senior O/C comments portion of the Unit Proficiency Worksheet.

	UNIT DAT.	A SHEET				
1. UNIT DESIGNATION:				DATE:		
	2. UNIT LEADERS: (CIRCLE MOST CORRECT ANSWER)					
POSITION	RANK		TIME	N UNIT (N	IONTHS)	
PLATOON LEADER	1LT/2LT	1-3	4-6	7-12	13-18	<u>&gt;</u> 19
PLATOON SERGEANT	SFC/SSG	1-3	4-6	7-12	13-18	<u>&gt;</u> 19
1ST SQUAD LEADER	SSG/SGT	1-3	4-6	7-12	13-18	<u>&gt;</u> 19
2ND SQUAD LEADER	SSG/SGT	1-3	4-6	7-12	13-18	<u>&gt;</u> 19
3RD SQUAD LEADER	SSG/SGT	1-3	4-6	7-12	13-18	<u>&gt;</u> 19
3. UNIT STRENGTH (EXCLUDI	NG LEADERS):					
5. COMMENTS:						
OBSERVER CONTROLLER'S SIG	GNATURE:					

Figure 6-3. Example Platoon Unit Data Sheet.

	ENVIRONMENTAL DATA SHEET					
	NUMBER AND		:			
	E EXERCISE ST					
	E EXERCISE EN		priate description	.)		
I. WEAIN	ER CONDITION	S. (Circle appro	opriate description	()		
Clear	Partly Cloudy	Cloudy	Hazy	Rain	Snow	Fog
Other:						
Temperature						
2. GROUN	D CONDITIONS	: (Circle approp	riate description)			
Dry	Wet	Ice	Snow			
Other:						
3. LIGHT C	CONDITIONS: (	Circle appropriat	te description)			
Day	Night					
Moon Phase	:	1/4	1/2	3/4	Full	
Average Rat	nge of Visibility I	Oue to Light:				
4. TERRAI	N: (Circle approp	priate descriptior	1)			
Flat	Rolling	Mountains	Jungle	Desert	Urban	Arctic
Other:						
Top Soil:	Sandy	Rocky	Clay	Other:		
Average Ran	nge of Visibility I	Oue to Terrain:				
5. REMAR	KS:					

Figure 6-4. Example Environmental Data Sheet.

Mission Title or	PERSONNEL AND E Date/Time of			Enior Jl-:	Enama
Mission Title or Task Number	Date/Time of Enemy Contact	Friendly KIA/WIA	Enemy KIA/WIA	Friendly Vehicles	Enemy Vehicles
		-		Destroyed	Destroyed
		_			
		_			
		_			
		+			+
	-				
COMMENTS:					

Figure 6-5. Example Personnel and Equipment Loss Report.

## 6-7. After Action Reviews.

a. General. At the completion of each evaluation part, the AAR leader provides feedback to the unit in order to increase and reinforce learning.

b. Feedback. Because all members of the unit participate in an AAR, each member becomes a source of feedback. This provides a richer "data base" for key points. The AAR leader will draw information from each member which becomes an important part of the discussion. This information is the basis for discussing alternate courses of action.

c. Preparing the AAR. AAR preparation involves five steps:

(1) Review training orders and objectives. Training objectives are the focus of the discussion of the exercise results. The FRAGOs and OPORDs included in the exercise design implement these objectives. The O/C should be familiar with the objectives, FRAGOs and OPORDs so that he can note orders given by leaders of the evaluated unit and its subordinate elements that either implement these objectives or deviate from them.

(2) Observe the exercise. This is an active process. The emphasis is on noting those actions that make the difference between the unit's success or failure. The O/C does not need to remain close to the unit leader, since more can be seen from high ground near the lead element's location or along the unit's route of march. Because unit orders identify important activities and checkpoints, the O/C must be present when the commander issues the order. The O/C should position himself where he can best observe anticipated critical events. Examples of critical events include:

- (a) Conducting a road march.
- (b) Crossing a radiologically contaminated area.
- (c) Performing unit supply operations.
- (d) Responding to an NBC attack.

(3) Select the site and assemble the participants. After the exercise, select a site for the AAR. If possible, hold the AAR where the majority of action occurred, where most of the critical events took place (normally where the OPFOR was positioned), or where the terrain can be observed. Usually, the OPFOR or unit objectives are suitable for assembling the players and conducting the AAR.

(4) Debrief the O/Cs. While the units are moving to the selected site, the O/Cs should be debriefed. The senior O/C must have a complete understanding of what happened in the exercise. The fourth step in AAR preparation is to obtain a detailed description of the exercise's events in the order in which they occurred.

(5) Review the events. After the senior O/C has a sound understanding of what happened during the exercise, he reviews the events which are ranked in terms of their relevance to the training objectives and their contributions to the exercise outcome. He selects as many events as can be covered in detail during the time allowed for the AAR and places them in chronological order.

d. Conducting the AAR. Conducting the AAR requires five steps:

(1) Organize the participants. When the O/C and AAR leader assembles the participants, he groups them according to their organization in the exercise. Each subordinate element's O/C is with the element for which he is responsible.

(2) State the training objectives. The AAR leader makes a brief statement of the training objectives for the exercise. These are described as specifically as possible. He states any additional teaching points that he intends to cover during the AAR. These should be limited to three or four key points in order to keep the AAR focused and prevent it from becoming excessively long.

(3) Lead the discussion. The AAR leader guides the discussion of the events in their order of occurrence. Diagrams help players visualize the exercise development. The AAR leader starts by sketching the main terrain features and, as the AAR proceeds, have the participants draw routes of advance, objectives, and locations of engagements. Each event is discussed in detail to make teaching points about the unit's performance during the event. In an effective AAR, the AAR leader should:

- (a) Avoid giving a critique or lecture.
- (b) Guide the discussion by asking leading questions.
- (c) Suggest the players describe what occurred in their own terms.

(d) Suggest the players discuss not only what happened, but how it happened and how it could be done better.

(e) Focus the discussion to ensure that important tactical lessons are made explicit.

(f) Relate events to subsequent results.

(g) Avoid detailed examination of events not directly related to major training objectives.

(h) Encourage the participants to use diagrams to illustrate teaching points and to show routes, phase lines and objectives.

(i) Prohibit players form offering self-serving excuses for inappropriate tactical actions.

(4) Review the sequence of the events associated with the hazards of the risk assessment made prior to the exercise.

(a) Were effective controls put in place to avoid accidents.

(b) Was training realism reduced through artificial control measures.

(c) Were all participants aware of hazards down to the lowest level.

(d) Did any hazard present itself that was not identified, and what was done to overcome it.

(e) Discuss each incident of fratricide or near fratricide and how it can be avoided in the future.

(5) Summarize key points. The AAR leader briefly summarizes teaching points in terms of training objectives covered in the AAR. After the summary, he can have a private conversation with the unit commander regarding his strengths and weaknesses, and what he can do to improve his performance and that of his unit. A good AAR leader:

(a) Maintains order and discipline.

(b) Reviews the training objectives.

(c) Addresses important events are as they occurred and how the unit could have done them better. During the discussion, the leader avoids a detailed examination of events not directly related to the training objective.

(d) Traces the chain of events so all participants understand the results of mistakes. One mistake is often the partial cause of another.

(e) Clearly relates tactical events to teaching points.

(f) Involves participants in the discussion.

(g) Clearly and concisely gives summary and new training objectives.

(h) Reinforces points by using sketches, diagrams, or terrain models in the

AAR.

e. Reference materials for conducting an AAR are TC 25-6, TC 25-20, and FM 25-101.

## APPENDIX A - COMBINED ARMS TRAINING STRATEGIES

A-1. <u>Unit Training Strategies</u>. This appendix explains the strategy organization and how to use it. The unit training portion of the Combined Arms Training Strategy (CATS) is a series of separately generated training strategies. CATS are designed to be descriptive, not prescriptive training strategies for commanders. These strategies describe the events, frequencies, and prerequisite gates recommended to train to standard. As part of the unit training strategy development process, TRADOC established a standard format to depict unit training strategies. The unit training strategy is a descriptive strategy for training and sustaining soldier and collective task proficiency. The tasks to be trained are based on the unit's METL and commander's assessment. Unit CATS can be found on the Internet at http://usaic.hua.army.mil/112web/aics/aics%20web/mission4.htm.

A-2. <u>Using the Combined Arms Training Strategy Matrices</u>. Generally, the leader using the matrices for planning will have a METL (or other list of critical tasks in which his unit must be proficient) and will be looking for guidance about appropriate training methods. The key to using CATS for unit training management is understanding the strategy and its various components. The strategy is organized by functional area and echelon to be trained. It has eight interactive components, expressed as columns in a matrix format. An example matrix for one mission/task is at Table A-1.

- **Task:** This is the CATS task selection for the element to train in support of the battlefield mission listed above the Table.
- **Supporting Tasks:** This is a list of those MTP collective T&EOs that the element must attain and sustain proficiency in to support the CATS task selection and mission.
- **Frequency:** This indicates the interval and number of times a year that this CATS task selection should be trained in order to attain and sustain T1 combat readiness.
- **Types of Events:** This suggests a training event or events (from Classroom training to an Exeval FTX) that the unit can use to train the task.
- **Training Audience:** This indicates the unit elements and/or individuals that this CATS task selection is designed for.
- Means (Event) (TADSS): This entry further describes this training event by selecting from the Types of Events that this CATS Task Selection is designed for.
- **Title:** This is the title of the training event, as it might be depicted in a unit training schedule), for the CATS task selection.

- **Estimated Duration:** This depicts the suggested duration of the training event in hours (in this case Sergeant's Time training).
- **Replication of Conditions (A-D):** This entry shows a means quality rating, related to the cost and realism of the event/medium. When choosing events and media, you will have to balance the resource costs of different training media against the needs for realism and repetition. Generally, as your unit becomes more proficient, realism should increase.
  - An "A" level means is identified as a CTC deployment and training activity.
  - A "B" level means is described as a well assigned home station training exercise.
  - A "C" level means is described as a partial task training exercise.
  - A "D" level means is described as a subtask training exercise.
- Multi-echelon Training: This is the simultaneous conduct of different exercises by the unit, or the training of different tasks by elements of the unit. Multi-echelon training occurs whenever collective training is conducted (FM 25-100). Units should structure events to allow the integration of required task training and proficiency (through gate tasks) by each element of the audience and, to permit vertical linkage of unit training strategies.
- **Critical Training Gates:** These gates facilitate efficient use of training time and other resources during scheduled events. They provide those tasks critical to effective and safe training.
- **Resources:** This identifies to the training and resource manager the Class III, VI, and VII resources expended as a cost of the training event.
- **Comments:** The purpose of this section of CATS is to provide descriptive guidance on the purpose of the task selection, the expected outcome of the training event, and execution guidance.
  - **Purpose Statement:** A description of the rationale for including the event in the overall training strategy for the task. It also provides the basis for describing the event's training objectives.
  - **Outcome Statement:** A description of the event in terms of proficiencies that the unit should achieve by training in the event. The outcome is described by the endstate proficiency in tasks trained.

Supp

• **Execution Guidance:** A description of information and coordinating instructions related to training the task (task selection) in the event.

#### MOVE

**Task:** Conduct Tactical Movement (34-TS-2004)

#### Supporting Task(s):

07-3-C211.34-0001	MOVE TACTICALLY
07-3-C227.34-0001	PERFORM A TACTICAL ROAD MARCH
07-3-C228.34-0001	OCCUPY ASSEMBLY AREA
07-3-C229.34-0001	PERFORM PASSAGE OF LINES
55-2-C324.34-0001	CONDUCT A CONVOY

Frequency: Monthly (12)

Types of Events: SGT Time, STX

Training Audience: COMPANY, COMPANY HEADQUARTERS, ANAL & TECH CNTL SEC, INTEL & SURVL PLT HQ, CI TEAM, INTERR TEAM, REMBASS TEAM, GSR SQUAD, CGS TEAM

Means (Event) (TADSS): 2 - Company SGT Time

**Title:** SGT Time for Conduct Tactical Movement (34357A100)

Estimated Duration: 4 Hours

Replication of Conditions (A-D): C - Gate quality for task or echelon

#### **Multi-echelon Training:**

**Critical Training Gates:** 

**Resources:** 

Comments: (Includes purpose of event; outcome supported; execution guidance about execution of the event; constraints posed by TADSS/et al)

**PURPOSE:** Train all team, section, or platoon personnel to a basic level of proficiency in common tactical movement and assembly area tasks.

OUTCOME: All team, section, or platoon personnel can perform common tactical movement and assembly area tasks.

**EXECUTION GUIDANCE:** Sergeant's Time is used by NCO leaders, as required, for initial training, refresher training, and/or sustainment training to gain and maintain proficiency in tactical movement and assembly area tasks the leader singles out for concentrated attention. Typically, Sergeant's Time training is conducted at the team, section, or platoon level, 4 hours weekly, on a variety of METL, common, and MOS specific tasks. The NCO identifies specific tasks to be trained, participating personnel, and frequency of training based on personnel turnover and a training assessment. Relevant Army doctrinal and training publications and the unit TSOP provide detailed information on the tasks, conditions, and standards used in organizing this training. Whenever possible, Sergeant's Time should be "hands on" performance-oriented exercises employing the systems, equipment, and communications necessary to accomplish the assigned tasks. NCOs should tailor conditions to the appropriate level of training, adding progressively more difficult conditions to increase the challenge as proficiency increases. The three stages of training (initial training, refresher training and sustainment training) can occur separately or in combination, with soldiers and units progressing to sustainment training as soon as standards are met.

Table A-1. Example CATS Task Matrix

## **APPENDIX B - BATTLEFIELD OPERATING SYSTEMS**

A commander uses the BOS to organize battle tasks. The seven BOS are the major functions which occur on the battlefield. The BOS must be synchronized to ensure total combat power is coordinated and directed toward accomplishing the wartime mission. They can be used to identify operational deficiencies and to focus attention on training.

All BOS are not equal in all operations, nor do they apply for all tasks. BOS are listed in the following sequence as they would appear in a five-paragraph field order:

B-1. <u>Intelligence</u>. Knowledge of the enemy, weather, and geographical features required by a commander in planning and conducting combat operations. It is derived from an analysis of information on the enemy's capabilities, intentions, vulnerabilities, and the environment.

a. <u>Collect information</u>. To obtain information in any manner.

b. <u>Process Information</u>. To convert information into intelligence through collation, evaluation, analysis, integration, and interpretation.

c. <u>Prepare Intelligence Reports</u>. To develop and produce standard reports and Intelligence Preparation of the Battlefield products for the commander's use to report intelligence or information; to task intelligence assets; or to receive information, intelligence orders, or instructions.

B-2. <u>Maneuver</u>. The employment of forces on the battlefield through movement and direct fire in combination with fire support or fire potential, to achieve a position of advantage, in order to accomplish the mission. This includes direct fire systems (e.g., small arms, tank guns, and attack helicopter fires).

a. <u>Move</u>. To position or reposition forces (units and equipment) relative to the enemy to secure or retain positional advantage making full use of terrain and formation. It is the dynamic element of combat--the means of concentrating forces at the critical point to achieve the surprise, psychological shock, physical momentum, and moral dominance which enables smaller forces to defeat larger ones. Units supporting combat maneuver units are included since they are expected to go wherever the combat units go. NOTE: Movement of cargo, equipment, and personnel is covered under the Combat Service Support BOS.

b. <u>Engage Enemy</u>. To enter into conflict or combat on the ground with the enemy using direct fire or close combat. NOTE: Air targets are covered in the Air Defense BOS.

c. <u>Control Terrain</u>. To dominate an area to prevent enemy occupation of the position through fire, fire potential, or occupation of the terrain.

B-3. <u>Fire Support</u>. The collection and coordinated use of target acquisition data, indirect fire weapons, armed aircraft (less attack helicopters), and other lethal and nonlethal means against ground targets in support of maneuver force operations. It includes artillery, mortar, and other non line-of-sight fires, naval gunfire, Combat Aviation Squadron, and electronic countermeasures.

a. <u>Process Ground Targets</u>. To select targets and match the appropriate response to them, taking account of operational requirements and capabilities.

b. <u>Engage Ground Targets</u>. To enter into conflict with the enemy using fire support systems.

c. Integrate Fire Support.

B-4. <u>Mobility, Countermobility, and Survivability</u>. The capability of the force that permits freedom of movement, relative to the enemy, while retaining the ability to fulfill its primary mission. It also includes those measures the force takes to remain viable and functional by seeking protection from the effects of enemy weapon systems and natural occurrences.

a. <u>Provide Mobility</u>. To provide freedom of movement for personnel and equipment on the battlefield without delays due to terrain or obstacles.

b. <u>Provide Countermobility</u>. To delay, channel, or stop offensive movement by the enemy in order to destroy his forces directly or indirectly by enhancing the effectiveness of friendly indirect and direct weapon systems.

c. <u>Enhance Survivability</u>. To protect personnel, equipment, and supplies from enemy systems and natural occurrences while simultaneously deceiving the enemy.

B-5. <u>Air Defense</u>. All measures designed to nullify or reduce the effectiveness of attack by hostile aircraft or missiles after they are airborne.

a. <u>Processing Air Targets</u>. To select targets and match the appropriate response to them, taking into account operational requirements and capabilities.

b. <u>Attack Enemy Air Targets</u>. To intercept, engage, destroy, or neutralize enemy aircraft and missiles in flight.

c. <u>Deny Airspace</u>. To prevent enemy use of airspace through fire potential or other means without direct attack of air targets (e.g., deliberate smoke, barrage balloons).

d. Integrate Air Defense Fire.

B-6. <u>Combat Service Support</u>. The support and assistance provided to sustain forces, primarily in the field of logistics, personnel services, and health services.

a. <u>Arm</u>. To provide munitions to weapons systems. This encompasses all types of ammunition to include mines and demolition munitions.

b. <u>Fuel</u>. To provide fuel and petroleum products (petroleum, oils, and lubricants) to weapons systems and other equipment.

c. <u>Fix</u>. To preserve the availability of weapons systems and equipment. It includes the provision of repair parts and end items at the right place and time, and all actions taken before, during, and after the battle to keep equipment operational.

d. <u>Man The Force</u>. To provide all support to the individual soldier as well as provide healthy, fit soldiers to units.

e. <u>Distribute</u>. To provide the various classes of supply to military units by employing transportation and supply services.

f. <u>Provide Sustainment Engineering</u>. To repair and construct facilities and lines of communications.

g. <u>Provide MP Support</u>. To provide Enemy Prisoner of War collection, evacuation, internment; and to enforce military law and order.

B-7. <u>Command and Control (C2)</u>. The exercise of authority and direction by a properly designated commander over an assigned force in the accomplishment of the mission. Leaders perform C2 functions through an arrangement of personnel, facilities, and procedures employed by a commander in planning, directing, coordinating, and controlling forces and operations in the accomplishment of the mission.

a. <u>Acquire and Communicate Information and Maintain Status</u>. To gain possession of information on the mission, enemy forces, friendly troops, terrain, and weather, by or for the commander or his staff, to translate that information into usable form and to retain and disseminate it.

b. <u>Assess Situation</u>. To continuously evaluate information received through reports or the personal observations of the leader or commander to decide whether different actions are required from those that would result from the most recent orders issued.

c. <u>Determine Actions</u>. To conduct the continuous process of making estimates and decisions for assigned or projected tasks. This function involves a detailed and systematic examination of all aspects of contemplated operations including deciding to alter planned or ongoing actions. This function also includes the formulation of the commander's concept and intent.

d. <u>Direct and Lead Subordinate Forces</u>. To provide direction to subordinate forces so they understand and contribute effectively and efficiently to the attainment of the commander's concept and intent. This function includes the preparation and completion of orders.

e. Employ Tactical Command, Control, and Communication Countermeasures (C3CM).

## GLOSSARY

Section I Abbreviations	
1SG	First Sergeant
A/SPOE	Aerial/Seaport of Embarkation
AA	Avenue of Approach; Assembly Area
AC	Active Component; Assistant Commandant
ACE	Air Combat Element (NATO); Analysis and Control Element; Aviation Combat Element (USMC)
ACR	Armored Cavalry Regiment
ACT	Analysis Control Team
AD	Air Defense; Armored Division
Admin	Administrative
AE	Aerial Exploitation
AER	Army Emergency Relief
AF	Audio Frequency
AG	Adjutant General
AI	Air Interdiction; Area of Interest
AIM	Air Intercept Missile
Alt	Altitude; Alternate
AN	Annually
Anal	Analysis
ANC	Army Nurse Corps
AP	Antipersonnel
APOD	Aerial Port of Debarkation
APOE	Aerial Port of Embarkation
Аррі	Application
AR	Army regulation; Armor
ASAS	All-Source Analysis System

AT	Antiterrorism; Antitank
ATF	Amphibious Task Force
ΑΤΟ	Air Tasking Order
AUEL	Automated Unit Equipment List
AV	Audiovisual
В	Biological (Graphics)
BC	Battle Command
BF	Beginning of Radioactive Fallout
BSA	Brigade Support Area
C	Chemical (Graphics)
C&A	Collection and Availabilities
C&J	Collection and Jamming
CA	Combat Assessment, Civil Affairs, Canada
Cal	Caliber
Capt	Captured
Capt Cas	Captured Casualty
-	
Cas	Casualty
Cas CB	Casualty Chemical, Biological
Cas CB CC	Casualty Chemical, Biological Chemical Corps; Communication Central
Cas CB CC CD	Casualty Chemical, Biological Chemical Corps; Communication Central Chemical Defense; Counterdrug; Chad
Cas CB CC CD CE	Casualty Chemical, Biological Chemical Corps; Communication Central Chemical Defense; Counterdrug; Chad Command Element; Communications Electronics
Cas CB CC CD CE CECOM	Casualty Chemical, Biological Chemical Corps; Communication Central Chemical Defense; Counterdrug; Chad Command Element; Communications Electronics Communications Electronics Command
Cas CB CC CD CE CECOM CED	Casualty Chemical, Biological Chemical Corps; Communication Central Chemical Defense; Counterdrug; Chad Command Element; Communications Electronics Communications Electronics Command Captured Enemy Documents
Cas CB CC CD CE CECOM CED CF	Casualty Chemical, Biological Chemical Corps; Communication Central Chemical Defense; Counterdrug; Chad Command Element; Communications Electronics Communications Electronics Command Captured Enemy Documents Correlation Factor; Career Field
Cas CB CC CD CE CECOM CED CF CG	Casualty Chemical, Biological Chemical Corps; Communication Central Chemical Defense; Counterdrug; Chad Command Element; Communications Electronics Communications Electronics Command Captured Enemy Documents Correlation Factor; Career Field Commanding General
Cas CB CC CD CE CECOM CED CF CG	Casualty Chemical, Biological Chemical Corps; Communication Central Chemical Defense; Counterdrug; Chad Command Element; Communications Electronics Communications Electronics Command Captured Enemy Documents Correlation Factor; Career Field Commanding General Color Graphics Adapter

CHATS	Counterintelligence/Human Intelligence Automated Tool Set
Chem	Chemical
CI	Counterintelligence; Combat Intelligence; Chili
Cir	Circular
СМ	Collection Management; Centimeter
CMD	Command
со	Company Commander; Colombia
COA	Course of Action
Coll	Collection
Comm	Communications
CON	Confidential
Const	Construction
Cont	Continued
CONUS	Continental United States
СР	Command Post
CR	Carriage Return
CS	Combat Support; Costa Rica
CSS	Combat Service Support
СТ	Counter terrorism
СТА	Consolidated Training Activities
CTL	Critical Task List
CTRL	Control
CU	Cuba
D	Dental (Graphics)
DA	Department of the Army; Direct Action; Denmark
DA Form	Department of the Army Form
DA Pam	Department of the Army Pamphlet

DC	Dental Corps; Direct Current
DD	Defense Department
DE	Directed Energy
Dec	December; Decrease
Decon	Decontamination
DEL	Deployment Equipment List
Demo	Demolition; Demonstration
Dest	Destroy
Det	Detachment
DF	Direction Finding
DIN	Deutsche Industry Norm
DISSEM	Dissemination
Dist	Distinguishing
DO	Delivery Order
Doc	Document
DS	Direct Support
DS2	Decontaminating Solution #2
DZST	Drop Zone Survey Team
E	East
e.g.	For example
EA	Engagement Area; Electronic Attack; Emergency Action
EAD	Echelons Above Division
EC	Ecuador
ECC	
ECC	Enemy Collector Characteristics
ECCM	Enemy Collector Characteristics Electronic Counter-Countermeasures
ECCM	Electronic Counter-Countermeasures
ECCM Ed	Electronic Counter-Countermeasures Education

EF	End of radioactive Fallout
Eff	Effective
EG	Egypt
EI	Ireland, Erin
ELEM	Element
EN	Engineer (Unit designations; Graphics)
EO	Executive Order
EP	Electronic Protection
EPLRS	Enhanced Position Location and Reporting System
EPW	Enemy Prisoner of War
Equip	Equipment
ER	Evaluation Report; Exploitation Requirement
ES	Electronic Support; El Salvador
ET	Embedded Training
etc.	Et cetera
EW	Electronic Warfare
Ext	External
F	Fahrenheit
FA	Field Artillery
FB	Fire Base
FBCB2	Force XXI Battle Command Brigade and Below
FC	Functional Course
FH	Field Hospital
FI	Finance Corps
Fig	Figure
FM	Field Manual; Frequency Modulated/Modulation
FO	Forward Observer
FP	Functional Proponent

FPF	Final Protective Fire
FR	France
Frag	Fragmentation
FRAGO	Fragmentary Order
Freq	Frequency
FSO	Fire Support Officer
FST	Field Sanitation Team
G	Nerve agent
GA	The symbol for the nerve agent tabun. See FM 3-9.
GE	Germany
Gen	General
GI	Government Issue
GPS	Global Positioning System
GR	Greece
GRREG	Graves Registration
GS	General Support
GTA	Graphic Training Aid
н	The symbol for Levinstein mustard, a blister agent. See FM 3-9.
НА	Haiti; Holding Area; Humanitarian Assistance
HE	high explosive
Hel	Helicopter
HF	High Frequency
HMMWV	High-Mobility Multipurpose Wheeled Vehicle
НО	Honduras
Hos	Hostile
How	Howitzer
HP	Hewlett Packard
НРТ	High-Payoff Target

HQ	Headquarters
HU	Hungary
HUMINT	Human Intelligence
IA	Imagery Analyst
IAW	In Accordance With
IC	Iceland
ICOM	Internal COMSEC
ID	Identification; Infantry Division
IEDK	Individual Equipment Decontamination Kit
IES	Imagery Exploitation System
IF	Intermediate Frequency
IG	Inspector General
II	Imagery Intelligence
IMI	Interactive Multimedia Instruction
IMINT	Imagery Intelligence
IN	India; Infantry
INC	Increase; Incorporated
Init	Initialize
Intel	Intelligence
ю	Information Operations; Information Objective
IP	Infrared-Passive sensor; Internet Protocol
IPB	Intelligence Preparation of the Battlefield
IR	Information Requirements; Infrared, thermal; Iran
IREMBASS	Improved Remotely Monitored Battlefield Sensor System
п	Italy
ІТО	Invitational Travel Orders; Installation Transportation Officer
IV	Intravenous
КО	Contracting Officer

L	Light infantry (Graphics)
LAN	Local Area Network
Lat	Latitude
LD	Line of Departure
Ldr	Leader
LE	Lebanon
LEA	Law Enforcement Agency
LG	Latvia
LI	Low Intensity
LLVI	Low-Level Voice Intercept
LO	Lubrication Order; Law and Order; Slovakia
LOB	Line of Bearing
LOD	Line of Demarcation
LOGPAC	Logistics Package
LRU	Line Replaceable Unit
LY	Libya
LZ	Landing Zone
Μ	Mechanized (Graphics)
Maint	Maintenance
Man	Manual
Мах	Maximum
MC	Mission Commander; Medical Corps
MCS	Maneuver Control System; Master Control Station; Master Control Set
MD	Moldavia; Medium Division; Medical Doctor
METT-TC	Mission, Enemy, Terrain, Troops-Time and Civilian considerations
MGT	Management
МІ	Military Intelligence
MIJI	Meaconing, Interference, Jamming, and Intrusion

Mil	Military
МІТТ	Mobile Integrated Tactical Terminal
ММ	Millimeter
МО	Monthly
МОРР	Mission-Oriented Protective Posture
Mort	Mortar
MOS	Military Occupational Specialty
MP	Military Police
MQS	Military Qualification Standards
MS	Methyl Salicylate
MSR	Main Supply Route
MST	Maintenance Support Team
MT	Megaton
MTF	Medical Treatment Facility
MU	Oman
MWR	Morale, Welfare, and Recreation
МХ	Mexico
Ν	Native; North; No
ΝΑ	Not Applicable
ΝΑΤΟ	North Atlantic Treaty Organization
NBC	Nuclear, Biological, Chemical
NCO	Non-Commissioned Officer
NCOIC	Non-Commissioned Officer In Charge
NE	New Emitters
NET	New Equipment Training
NG	National Guard
NI	Nigeria
NO	Norway; Number

NOMIN	Nomination; Nomenclature
NRI	Net Radio Interface
NSN	Nonstandard Number; National Stock Number
NU	Nicaragua
ОВ	Order of Battle
oc	Observer Controller
OD	Olive Drab
OIC	Officer in Charge
OP	Observation Post
OPER	Operation
OPFOR	Opposing Force
OPLAN	Operation Plan
OPORD	Operation Order
Ops	Operations
OPSEC	Operations Security
OR	Operational Order
ORD	Operational Requirements Document
Org	Organization
ОТ	Observer-Target
Ρ	Pass
ΡΑ	Paraguay; Public Affairs
PAC	Personnel Administration Center
PB	Particle Beam; Property Book
PC	Personal Computer; Politically Correct
PD	Point of Departure
PDDE	Power-Driven Decontamination Equipment
PE	Peru
Pers	Personnel

PIR	Priority Intelligence Requirements
PL	Phase Line; Poland
PLGR	Precision Lightweight GPS Receiver
PLL	Prescribed Load List
Plt	Platoon
РМ	Provost Marshal; Preventive Maintenance; Project/Program Manager; Panama
PMCS	Preventive Maintenance Checks and Services
РО	Portugal
POC	Point of Contact; Platoon Operations Center
POD	Port of Debarkation
POE	Port of Embarkation
POI	Program of Instruction
POL	Petroleum, Oil, and Lubricants
РОМ	Preparation for Overseas Movement; Program Objective Memorandum
Pos	Position
Pos/Nav	Positional/Navigational
PP	Passage Point
Pract	Practice
Proc	Processing; Procedure
PS	Personnel Services
PSA	Port Support Activity
PSE	Psychological operations Support Element
PSG	Platoon Sergeant
РТ	Physical Training
Pub	Publication
PW	Prisoner of War
PWR	Power

R	Reinforcing
RA	Regular Army
RAG	Regimental Artillery Group
RATT	Radio teletype
RC	Reserve Component
RD	Radius of Damage
RDF	Radio Direction Finding
REAR	Rear command post (Graphics)
REC	Radio Electronic Combat
Recon	Reconnaissance
Ref	Reference
Reg	Regiment
REMBASS	Remotely Monitored Battlefield Sensor System
RES	Radiation Exposure Status
Retrans	Retransmission
RF	Reserve Forces; Radio Frequency
RI	Request for Information
RI RM	Request for Information Risk Management; Reparable Management
RM	Risk Management; Reparable Management
RM RO	Risk Management; Reparable Management Romania
RM RO ROM	Risk Management; Reparable Management Romania Refuel on the Move
RM RO ROM RP	Risk Management; Reparable Management Romania Refuel on the Move Republic of Philippines; Release Point
RM RO ROM RP RQ	Risk Management; Reparable Management Romania Refuel on the Move Republic of Philippines; Release Point Puerto Rico
RM RO ROM RP RQ RR	Risk Management; Reparable Management Romania Refuel on the Move Republic of Philippines; Release Point Puerto Rico Recoilless Rifle
RM RO ROM RP RQ RR RS	Risk Management; Reparable Management Romania Refuel on the Move Republic of Philippines; Release Point Puerto Rico Recoilless Rifle Russia; Radiation Status
RM RO ROM RP RQ RR RS RTD	Risk Management; Reparable Management Romania Refuel on the Move Republic of Philippines; Release Point Puerto Rico Recoilless Rifle Russia; Radiation Status Returned

S2	Battalion Intelligence Officer
S3	Battalion Operations Officer
S4	Battalion Supply Officer
SA	Saudi Arabia; Staging Area
SAEDA	Subversion and Espionage Directed Against the Army
SAF	Semi-automated Force
SB	Supply Bulletin; Sustaining Base
SBF	Support by Fire
SCIF	Sensitive Compartmented Information Facility
Sec	Section; Second
Sel	Select
Ser	Serial
SI	Slovenia
SIGINT	Signals Intelligence
SINCGARS	Single-Channel Ground and Airborne Radio System
SIR	Specific Information Requirement
SM	Soldier's Manual; Service Member
SMCT	Soldier's Manual of Common Tasks
SO	Special Operations; Somalia
SOI	Signal Operating Instructions
SOP	Standing Operating Procedures
SP	Start Point; Strongpoint; Self-Propelled; Spain
SPIRIT	Special Purpose Integrated Remote Intelligence Terminal
SPOD	Seaport of Debarkation
SPOE	Seaport of Embarkation
SR	Supply Route
SS	Single Source; Sense Switch
SSI	Special Skill Identifier; Signal Supplemental Instructions

SSO	Special Security Office
ST	SEAL Team
STB	Sub Tropical Bleach
STP	Soldier Training Publication
SU	Sudan
Suppl	Supplement
Surv	Surveillance
Sust	Sustainment
SY	Syria
SYS	System
т	Troops
T&A	Transcription and Analysis
T&E	Test and Evaluation; Traversing and Elevating
T&EO	Training and Evaluation Outline
ТА	Target Area
TAC	Tactical command post; Tactical (artillery, naval gunfire, and close air support) (graphics)
TACREP	Tactical Report
ТВ	Technical Bulletin; TRAILBLAZER
тс	Technical Coordinator; Training Circular
ТЕ	Tactical Exploitation
TEC	Training Extension Course
Tech	Technical
TECHDOC	Technical Document
TES	Tactical Exploitation System
TF	Task Force
TG	Trainer's Guide; Training Guidance
ті	Tajikistan
TIG	Time in Grade

TIGER	Tactical Intelligence Generation and Evaluation Relay
ΤΙΟ	Training Information Outline
TL	Target Language
то	Training Orders; Theater of Operations; Training Observation
TR	TRADOC Regulation
Trans	Transportation; Transcription
TS	Tunisia; Top Secret
TSEC	Telecommunications Security; Transmission Security (label)
TSO	Training Standards Officer
TSOP	Tactical Standing Operating Procedures
U.S.	United States
UAV	Unmanned Aerial Vehicle
UCMJ	Uniform Code of Military Justice
UMC	Unit Movement Coordinator
UP	Ukraine
UP US	Ukraine United States
US	United States
US USMTF	United States United States Message Text Format
US USMTF USSID	United States United States Message Text Format United States Signal Intelligence Directive
US USMTF USSID V	United States United States Message Text Format United States Signal Intelligence Directive Veterinary (Graphics)
US USMTF USSID V VE	United States United States Message Text Format United States Signal Intelligence Directive Veterinary (Graphics) Venezuela
US USMTF USSID V VE Veh	United States United States Message Text Format United States Signal Intelligence Directive Veterinary (Graphics) Venezuela Vehicle
US USMTF USSID V VE Veh VHF	United States United States Message Text Format United States Signal Intelligence Directive Veterinary (Graphics) Venezuela Vehicle Very High Frequency
US USMTF USSID V VE Veh VHF	United States United States Message Text Format United States Signal Intelligence Directive Veterinary (Graphics) Venezuela Vehicle Very High Frequency Visual Information
US USMTF USSID V VE Veh VHF VIF	United States United States Message Text Format United States Signal Intelligence Directive Veterinary (Graphics) Venezuela Vehicle Very High Frequency Visual Information
US USMTF USSID V VE Veh VHF VI Vol	United States United States Message Text Format United States Signal Intelligence Directive Veterinary (Graphics) Venezuela Vehicle Very High Frequency Visual Information Volume

Ζ

Zulu time

Section II Terms

**"T P U"** Trained, Practice needed, Untrained

#### Automated Systems Approach to Training (ASAT)

The automated system for developing training.

Claymore M18A1 antipersonnel mine

#### **Collective task**

A clearly defined, discrete, and measurable activity, action, or event (i.e., task) which requires organized team or unit performance and leads to accomplishment of a mission or function. A collective task is derived from unit missions or higher level collective tasks. Task accomplishment requires performance of procedures composed of supporting collective or individual tasks. A collective task describes the exact performance a group must perform in the field under actual operational conditions.

#### Cue

A word, situation, or other signal for action. An initiating cue is a signal to begin performing a task or task performance step. An internal cue is a signal to go from one element of a task to another. A terminating cue indicates task completion.

#### GO/NO-GO

This is a pass-fail criterion of evaluation whereby the soldier cannot be "partially correct." The soldier either meets the standard or does not meet the standard.

### HD

The symbol for distilled Levinstein mustard, a blister agent. See FM 3-9.

#### Mean

Arithmetic average calculated by adding up all scores and dividing by the number of answers.

#### Procedure

A standard and detailed course of action that describes how to perform a task.

### REFERENCES

## **Required Publications**

Required publications are sources that users must read in order to understand or to comply with this publication.

Army Regulations	
AR 30-21 (FM 10-60)	THE ARMY FIELD FEEDING SYSTEM 24 September 1990
AR 350-41	TRAINING IN UNITS 19 March 1993
AR 600-8-1	ARMY CASUALTY OPERATIONS/ ASSISTANCE/ INSURANCE 20 October 1994
Army Training and Evaluatio	n Program
ARTEP 34-398-10-DRILL	CREW DRILLS FOR THE AN/TSQ-138, TRAILBLAZER, SPECIAL PURPOSE DETECTION SYSTEM 4 February 1992
Department of Army Forms	
DA FORM 2662-R	UNITED STATES ARMY EPW IDENTITY CARD (LRA) May 1982
DA FORM 5976	ENEMY PRISONER OF WAR (EPW) CAPTURE TAG [Rescinded by AR 190-8, October 1997]
Department of Army Pamphl	ets
DA PAM 360-525	FAMILY ASSISTANCE HANDBOOK FOR MOBILIZATION 1 January 1984 [Rescinded by DA PAM 25-30, July 1996]
DA PAM 600-63-10	STRESS MANAGEMENT MODULE FOR "FIT TO WIN" PROGRAM 1 September 1987
DA PAM 710-2-1	USING UNIT SUPPLY SYSTEM (MANUAL PROCEDURES) 31 December 1997
Field Manuals	
FM 1 (FM 100-1)	THE ARMY 14 June 2001
FM 3-0 (FM 100-5)	OPERATIONS 14 June 2001
FM 3-4	NBC PROTECTION 29 May 1992
FM 3-5	NBC DECONTAMINATION 17 November 1993
FM 3-05.102 (FM 34-36)	ARMY SPECIAL OPERATIONS FORCES INTELLIGENCE 31 August 2001
FM 3-100	NBC OPERATIONS 8 May 1996
FM 4-25.12 (FM 21-10-1)	UNIT FIELD SANITATION TEAM 25 January 2002
FM 5-34	ENGINEER FIELD DATA 30 August 1999
FM 5-100	ENGINEER OPERATIONS 27 February 1996
FM 5-102	COUNTERMOBILITY 14 March 1985
FM 7-7	THE MECHANIZED INFANTRY PLATOON AND SQUAD (APC) 15 March 1985
FM 7-8	INFANTRY RIFLE PLATOON AND SQUAD 22 April 1992
FM 7-20	THE INFANTRY BATTALION 6 April 1992
FM 10-15	BASIC DOCTRINE MANUAL FOR SUPPLY AND STORAGE 12 December 1990
FM 10-27	GENERAL SUPPLY IN THEATERS OF OPERATIONS 20 April 1993

FM 10-27-4	ORGANIZATIONAL SUPPLY AND SERVICES FOR UNIT LEADERS 14 April 2000
FM 10-60	Superceded by AR 30-21
FM 10-63-1	GRAVES REGISTRATION HANDBOOK [Rescinded DA PAM 25-30, October 1996]
FM 10-500-7	AIRDROP DERIGGING AND RECOVERY PROCEDURES 20 September 1994
FM 11-32	COMBAT NET RADIO OPERATIONS 15 October 1990
FM 11-50	COMBAT COMMUNICATIONS WITHIN THE DIVISION (HEAVY AND LIGHT) 4 April 1991
FM 17-95 (FM 17-95-10)	CAVALRY OPERATIONS 24 December 1996
FM 17-95-10	Superceded by FM 17-95
FM 17-97	CAVALRY TROOP 3 October 1995
FM 17-98	SCOUT PLATOON 9 September 1994
FM 20-3	CAMOUFLAGE, CONCEALMENT AND DECOYS 30 August 1999
FM 21-10	FIELD HYGIENE AND SANITATION 21 June 2000
FM 21-10-1	Superceded by FM 4-25.12
FM 21-11	FIRST AID FOR SOLDIERS 27 October 1988
FM 21-18	FOOT MARCHES 1 June 1990
FM 22-51(FM 26-2)	LEADERS' MANUAL FOR COMBAT STRESS CONTROL
	29 September 1994
FM 23-67	MACHINE GUN, 7.62-MM M60 29 February 1984
FM 24-1	SIGNAL SUPPORT IN THE AIRLAND BATTLE 15 October 1990
FM 24-18	TACTICAL SINGLE-CHANNEL RADIO COMMUNICATIONS TECHNIQUES 30 September 1987
FM 24-19	RADIO OPERATOR'S HANDBOOK 24 May 1991
FM 24-33	COMMUNICATIONS TECHNIQUES: ELECTRONIC COUNTER- COUNTERMEASURES 17 July 1990
FM 24-35	SIGNAL OPERATION INSTRUCTIONS "THE SOI" 26 October 1990
FM 24-35-1	SIGNAL SUPPLEMENTAL INSTRUCTIONS 2 October 1990
FM 26-2	Superceded by FM 22-51
FM 34-1	INTELLIGENCE AND ELECTRONIC WARFARE OPERATIONS
	27 September 1994
FM 34-3	INTELLIGENCE ANALYSIS 15 March 1990
FM 34-8	COMBAT COMMANDER'S HANDBOOK ON INTELLIGENCE [Rescinded by DA PAM 25-30, January 2002]
FM 34-10	DIVISION INTELLIGENCE AND ELECTRONIC WARFARE OPERATIONS 25 November 1986
FM 34-10-2	INTELLIGENCE AND ELECTRONIC WARFARE (IEW) EQUIPMENT HANDBOOK 13 July 1993 [Rescinded by DA PAM 25-30, July 1999]
FM 34-13	MILITARY INTELLIGENCE (MI) BATTALION, COMBAT ELECTRONIC WARFARE INTELLIGENCE (CEWI) (DIV) LEADER'S HANDBOOK FOR PLATOONS AND TEAMS 15 April 1983
FM 34-35	ARMORED CAVALRY REGIMENT AND SEPERATE BRIGADE INTELLIGENCE AND ELECTRONIC WARFARE OPERATIONS
EM 24 26	12 December 1990 [Rescinded by DA PAM 25-30, July 1999]
FM 34-36	Superceded by FM 305.102

FM 34-40-3	TACTICAL SIGNALS INTELLIGENCE (SIGINT) ANALYSIS OPERATIONS 21 May 1991
FM 34-40-7	Superceded by FM 34-45
FM 34-40-9	DIRECTION FINDING OPERATIONS 29 August 1991
FM 34-45 (FM 34-40-7)	TACTICS, TECHNIQUES AND PROCEDURES FOR ELECTRONIC ATTACK 9 June 2000
FM 34-80	BRIGADE AND BATTALION INTELLIGENCE AND ELECTRONIC WARFARE OPERATIONS 15 April 1986
FM 55-10	MOVEMENT CONTROL 9 February 1999
FM 55-30	ARMY MOTOR TRANSPORT UNITS AND OPERATIONS 27 June 1997
FM 100-1	Superceded by FM-1
FM 100-5	Superceded by FM 3-0
FM 100-14	RISK MANAGEMENT 23 April 1998
FM 100-17	MOBILIZATION, DEPLOYMENT, REDEPLOYMENT, DEMOBILIZATION 28 October 1992
FM 100-17-3	RECEPTION, STAGING, ONWARD MOVEMENT, AND INTEGRATION 17 March 1999
FM 100-25	DOCTRINE FOR ARMY SPECIAL OPERATIONS FORCES
	1 August 1999
FM 100-34	COMMAND AND CONTROL (will be published as FM 6-0)
FM 100-34-1	TACTICS, TECHNIQUES, AND PROCEDURES FOR COMMAND POST OPERATIONS (to be published)
FM 100-55	RECONNAISSANCE OPERATIONS (will be published as FM 3-55)
Graphic Training Aids	
GTA 5-2-XX-10	DESTROY EQUIPMENT TO PREVENT ENEMY USE
Other Product Types	
ARM PH-32	NBC REFERENCE GUIDE
HANDBOOK REF 97-1	UNIT MOVEMENT OFFICER HANDBOOK
STANAG 2084	HANDLING AND REPORTING OF CAPTURED ENEMY EQUIPMENT AND DOCUMENTS
Soldier Training Publications	
STP 7-11B24-SM-TG	SOLDIER'S MANUAL, SKILL LEVELS 1/2/3/4 AND TRAINERS GUIDE,
31F 7-11B24-300-1G	CMF11, INFANTRY
STP 21-1-SMCT	SOLDIER'S MANUAL OF COMMON TASKS (SMCT) SKILL LEVEL 1
	1 October 1994
STP 21-24-SMCT	SOLDIER'S MANUAL OF COMMON TASKS (SMCT) SKILL LEVEL 2-4 1 October 1992
STP 34-96R14-SM-TG	SOLDIER'S MANUAL SKILL LEVELS 1/2/3/4 AND TRAINER'S GUIDE, MOS 96R, GROUND SURVEILLANCE SYSTEMS OPERATOR
	30 September 1992
STP 34-97E1-SM	SOLDIER'S MANUAL, MOS 97E, INTERROGATOR SKILL LEVEL 1
	27 June 1990
STP 34-97E24-SM-TG	SOLDIER'S MANUAL SKILL LEVELS 2/3/4 AND TRAINER'S GUIDE MOS 97E INTERROGATOR 27 June 1990
Supply Bulletins	
SUPPLY UPDATE	UNIT SUPPLY UPDATE
· - · - · · -	

SUPPLY UPDATE SB 708-48 UPDATE 13 UPDATE 2-14	UNIT SUPPLY UPDATE SB 708-48 UNIT SUPPLY UPDATE Superceded by EM 0001, July 1999
Technical Manuals	
TM 11-5820-401-10-1	OPERATOR'S MANUAL FOR RADIO SETSAN/VRC-49
(TM 11-5820-401-12)	15 January1986
TM 11-5820-401-12	Superceded by TM 11-5820-401-10-1
Training Aids 5660-00-921-5561	CONCERTINA TAPE
Training Support Packages	
TSP 101-Y-0003	SUPERVISE SUPPLY OPERATIONS AT THE COMPANY LEVEL 1 January 1999
TSP 158-M-1385	IMPLEMENT MEASURES TO REDUCE OPERATIONAL STRESS 21 June 1998

#### **Related Publications**

Related publications are sources of additional information. They are not required in order to understand this publication.

Army Regulations PREVENTIVE MEDICINE 15 October 1990 AR 40-5 AR 190-13 (AR 380-20) THE ARMY PHYSICAL SECURITY PROGRAM 30 September 1993 AR 200-1 ENVIRONMENTAL PROTECTION AND ENHANCEMENT 21 February 1997 AR 220-1 UNIT STATUS REPORTING 30 November 2001 AR 380-5 DEPARTMENT OF THE ARMY INFORMATION SECURITY PROGRAM 29 September 2000 AR 380-20 Superceded by AR 190-13 AR 381-20 THE U.S. ARMY COUNTERINTELLIGENCE PROGRAM 15 November 1993 AR 385-10 THE ARMY SAFETY PROGRAM 23 May 1988 AR 530-1 OPERATIONS SECURITY (OPSEC) 3 March 1995 ARMY LOGISTICS READINESS AND SUSTAINABILITY AR 700-138 16 September 1997 INVENTORY MANAGEMENT: SUPPLY POLICY BELOW THE AR 710-2 WHOLESALE LEVEL 31 October 1997

#### **Army Training and Evaluation Program**

ARTEP 34-113-11 Superceded by ARTEP 34-114-30-MTP, ARTEP 34-117-30-MTP, ARTEP 34-143-30, ARTEP 34-144-30-MTP, ARTEP 34-355-MTP, ARTEP 34-357-30-MTP, ARTEP 34-358-30-MTP, ARTEP 34-387-30-MTP, ARTEP 34-388-30-MTP, ARTEP 34-393-30-MTP, ARTEP 34-396-30-MTP, ARTEP 34-397-30-MTP, ARTEP 34-398-30-MTP, ARTEP 34-399-10-MPT, and ARTEP 34-414-30-MTP

ARTEP 34-113-12-MTP	MILITARY INTELLIGENCE COLLECTIVE TRAINING STANDARDS
ARTEP 34-114-30-MTP	14 January 1999 MISSION TRAINING PLAN FOR THE MILITARY INTELLIGENCE
ARTEP 34-117-30-MTP	COMPANY (ARMORED CAVALRY REGIMENT) (to be published) MISSION TRAINING PLAN FOR THE SURVEILLANCE TROOP OF THE INITIAL BRIGADE COMBAT TEAM (to be published)
ARTEP 34-144-30-MTP	MISSION TRAINING PLAN FOR THE MILITARY INTELLIGENCE COMPANY, SEPARATE BRIGADE (to be published)
ARTEP 34-353-30-MTP	MISSION TRAINING PLAN FOR THE MILITARY INTELLGIENCE COMPANY, SEPARATE INFANTRY BRIGADE (ARCTIC) (to be published)
ARTEP 34-355-MTP	MISSION TRAINING PLAN FOR THE MILITARY INTELLIGENCE
ARTEP 34-358-30-MTP	BATTALION OF THE JOINT CONTINGENCY FORCE (to be published) MISSION TRAINING PLAN FOR THE GENERAL SUPPORT MILITARY INTELLIGENCE COMPANY (LIGHT/AIRBORNE/AIR ASSAULT) (to be published)
ARTEP 34-388-30-MTP	MISSION TRAINING PLAN FOR THE GENERAL SUPPORT MILITARY
ARTEP 34-398-30-MTP	INTELLIGENCE COMPANY (DIGITIZED) (to be published) MISSION TRAINING PLAN FOR THE GENERAL SUPPORT MILITARY INTELLIGENCE COMPANY (HEAVY) (to be published)
Department of Army Forms	
DA FORM 1155	WITNESS STATEMENT June 1966
DA FORM 1156	CASUALTY FEEDER REPORTS June 1966
DA FORM 1971-2-R	CHEMICAL DATA SHEET MONITORING OR SURVEY September 1986
DA FORM 2028	RECOMMENDED CHANGES TO PUBLICATIONS AND BLANK FORMS
	1 February 1974
Department of Army Pamphl	
Department of Army Pamphi DA PAM 738-750	FUNCTIONAL USER'S MANUAL FOR THE ARMY MAINTENANCE
	FUNCTIONAL USER'S MANUAL FOR THE ARMY MAINTENANCE
DA PAM 738-750	FUNCTIONAL USER'S MANUAL FOR THE ARMY MAINTENANCE
DA PAM 738-750	FUNCTIONAL USER'S MANUAL FOR THE ARMY MAINTENANCE MANAGEMENT SYSTEM (TAMMS) 1 August 1994
DA PAM 738-750	FUNCTIONAL USER'S MANUAL FOR THE ARMY MAINTENANCE MANAGEMENT SYSTEM (TAMMS) 1 August 1994 CHEMICAL AND BIOLOGICAL CONTAMINATION AVOIDANCE
DA PAM 738-750 Field Manuals FM 3-3	FUNCTIONAL USER'S MANUAL FOR THE ARMY MAINTENANCE MANAGEMENT SYSTEM (TAMMS) 1 August 1994 CHEMICAL AND BIOLOGICAL CONTAMINATION AVOIDANCE 29 September 1994
DA PAM 738-750 Field Manuals FM 3-3 FM 3-19	FUNCTIONAL USER'S MANUAL FOR THE ARMY MAINTENANCE MANAGEMENT SYSTEM (TAMMS) 1 August 1994 CHEMICAL AND BIOLOGICAL CONTAMINATION AVOIDANCE 29 September 1994 NBC RECONNAISSANCE 19 November 1993
DA PAM 738-750 Field Manuals FM 3-3 FM 3-19 FM 3-19.30 (FM 19-30)	FUNCTIONAL USER'S MANUAL FOR THE ARMY MAINTENANCE MANAGEMENT SYSTEM (TAMMS) 1 August 1994 CHEMICAL AND BIOLOGICAL CONTAMINATION AVOIDANCE 29 September 1994 NBC RECONNAISSANCE 19 November 1993 PHYSICAL SECURITY 8 January 2001
DA PAM 738-750 Field Manuals FM 3-3 FM 3-19 FM 3-19.30 (FM 19-30) FM 3-20.15 (FM 17-15)	FUNCTIONAL USER'S MANUAL FOR THE ARMY MAINTENANCE MANAGEMENT SYSTEM (TAMMS) 1 August 1994 CHEMICAL AND BIOLOGICAL CONTAMINATION AVOIDANCE 29 September 1994 NBC RECONNAISSANCE 19 November 1993 PHYSICAL SECURITY 8 January 2001 TANK PLATOON 1 November 2001
DA PAM 738-750 Field Manuals FM 3-3 FM 3-19 FM 3-19.30 (FM 19-30) FM 3-20.15 (FM 17-15) FM 3-50	FUNCTIONAL USER'S MANUAL FOR THE ARMY MAINTENANCE MANAGEMENT SYSTEM (TAMMS) 1 August 1994 CHEMICAL AND BIOLOGICAL CONTAMINATION AVOIDANCE 29 September 1994 NBC RECONNAISSANCE 19 November 1993 PHYSICAL SECURITY 8 January 2001 TANK PLATOON 1 November 2001 SMOKE OPERATIONS 4 December 1990
DA PAM 738-750 Field Manuals FM 3-3 FM 3-19 FM 3-19.30 (FM 19-30) FM 3-20.15 (FM 17-15) FM 3-50 FM 3-50-1	FUNCTIONAL USER'S MANUAL FOR THE ARMY MAINTENANCE MANAGEMENT SYSTEM (TAMMS) 1 August 1994 CHEMICAL AND BIOLOGICAL CONTAMINATION AVOIDANCE 29 September 1994 NBC RECONNAISSANCE 19 November 1993 PHYSICAL SECURITY 8 January 2001 TANK PLATOON 1 November 2001 SMOKE OPERATIONS 4 December 1990 SMOKE UNIT OPERATIONS (to be published) MAINTENANCE OPERATIONS AND PROCEDURES
DA PAM 738-750 Field Manuals FM 3-3 FM 3-19 FM 3-19.30 (FM 19-30) FM 3-20.15 (FM 17-15) FM 3-50 FM 3-50-1 FM 4-30.3 (FM 43-5)	FUNCTIONAL USER'S MANUAL FOR THE ARMY MAINTENANCE MANAGEMENT SYSTEM (TAMMS) 1 August 1994 CHEMICAL AND BIOLOGICAL CONTAMINATION AVOIDANCE 29 September 1994 NBC RECONNAISSANCE 19 November 1993 PHYSICAL SECURITY 8 January 2001 TANK PLATOON 1 November 2001 SMOKE OPERATIONS 4 December 1990 SMOKE UNIT OPERATIONS (to be published) MAINTENANCE OPERATIONS (to be published) MAINTENANCE OPERATIONS AND PROCEDURES 1 September 2000
DA PAM 738-750 Field Manuals FM 3-3 FM 3-19 FM 3-19.30 (FM 19-30) FM 3-20.15 (FM 17-15) FM 3-50 FM 3-50-1 FM 4-30.3 (FM 43-5) FM 6-22.5 (FM 22-9)	FUNCTIONAL USER'S MANUAL FOR THE ARMY MAINTENANCE MANAGEMENT SYSTEM (TAMMS) 1 August 1994 CHEMICAL AND BIOLOGICAL CONTAMINATION AVOIDANCE 29 September 1994 NBC RECONNAISSANCE 19 November 1993 PHYSICAL SECURITY 8 January 2001 TANK PLATOON 1 November 2001 SMOKE OPERATIONS 4 December 1990 SMOKE UNIT OPERATIONS (to be published) MAINTENANCE OPERATIONS (to be published) MAINTENANCE OPERATIONS AND PROCEDURES 1 September 2000 COMBAT STRESS 23 June 2000
DA PAM 738-750 Field Manuals FM 3-3 FM 3-19 FM 3-19.30 (FM 19-30) FM 3-20.15 (FM 17-15) FM 3-50 FM 3-50-1 FM 4-30.3 (FM 43-5)	FUNCTIONAL USER'S MANUAL FOR THE ARMY MAINTENANCE MANAGEMENT SYSTEM (TAMMS) 1 August 1994 CHEMICAL AND BIOLOGICAL CONTAMINATION AVOIDANCE 29 September 1994 NBC RECONNAISSANCE 19 November 1993 PHYSICAL SECURITY 8 January 2001 TANK PLATOON 1 November 2001 SMOKE OPERATIONS 4 December 1990 SMOKE UNIT OPERATIONS (to be published) MAINTENANCE OPERATIONS (to be published) MAINTENANCE OPERATIONS AND PROCEDURES 1 September 2000
DA PAM 738-750 Field Manuals FM 3-3 FM 3-19 FM 3-19.30 (FM 19-30) FM 3-20.15 (FM 17-15) FM 3-50 FM 3-50-1 FM 4-30.3 (FM 43-5) FM 6-22.5 (FM 22-9) FM 7-8 (FM 7-70)	FUNCTIONAL USER'S MANUAL FOR THE ARMY MAINTENANCE MANAGEMENT SYSTEM (TAMMS) 1 August 1994 CHEMICAL AND BIOLOGICAL CONTAMINATION AVOIDANCE 29 September 1994 NBC RECONNAISSANCE 19 November 1993 PHYSICAL SECURITY 8 January 2001 TANK PLATOON 1 November 2001 SMOKE OPERATIONS 4 December 1990 SMOKE UNIT OPERATIONS (to be published) MAINTENANCE OPERATIONS (to be published) MAINTENANCE OPERATIONS AND PROCEDURES 1 September 2000 COMBAT STRESS 23 June 2000 INFANTRY RIFLE PLATOON AND SQUAD 22 April 1992 THE INFANTRY RIFLE COMPANY 14 December 1990
DA PAM 738-750 Field Manuals FM 3-3 FM 3-19 FM 3-19.30 (FM 19-30) FM 3-20.15 (FM 17-15) FM 3-50 FM 3-50-1 FM 4-30.3 (FM 43-5) FM 6-22.5 (FM 22-9) FM 7-8 (FM 7-70) FM 7-10	FUNCTIONAL USER'S MANUAL FOR THE ARMY MAINTENANCE MANAGEMENT SYSTEM (TAMMS) 1 August 1994 CHEMICAL AND BIOLOGICAL CONTAMINATION AVOIDANCE 29 September 1994 NBC RECONNAISSANCE 19 November 1993 PHYSICAL SECURITY 8 January 2001 TANK PLATOON 1 November 2001 SMOKE OPERATIONS 4 December 1990 SMOKE UNIT OPERATIONS (to be published) MAINTENANCE OPERATIONS (to be published) MAINTENANCE OPERATIONS AND PROCEDURES 1 September 2000 COMBAT STRESS 23 June 2000 INFANTRY RIFLE PLATOON AND SQUAD 22 April 1992 THE INFANTRY RIFLE COMPANY 14 December 1990 Superceded by FM 7-8
DA PAM 738-750 Field Manuals FM 3-3 FM 3-19 FM 3-19.30 (FM 19-30) FM 3-20.15 (FM 17-15) FM 3-50 FM 3-50-1 FM 4-30.3 (FM 43-5) FM 6-22.5 (FM 22-9) FM 7-8 (FM 7-70) FM 7-10 FM 7-70	FUNCTIONAL USER'S MANUAL FOR THE ARMY MAINTENANCE MANAGEMENT SYSTEM (TAMMS) 1 August 1994 CHEMICAL AND BIOLOGICAL CONTAMINATION AVOIDANCE 29 September 1994 NBC RECONNAISSANCE 19 November 1993 PHYSICAL SECURITY 8 January 2001 TANK PLATOON 1 November 2001 SMOKE OPERATIONS 4 December 1990 SMOKE UNIT OPERATIONS (to be published) MAINTENANCE OPERATIONS (to be published) MAINTENANCE OPERATIONS AND PROCEDURES 1 September 2000 COMBAT STRESS 23 June 2000 INFANTRY RIFLE PLATOON AND SQUAD 22 April 1992 THE INFANTRY RIFLE COMPANY 14 December 1990
DA PAM 738-750 Field Manuals FM 3-3 FM 3-19 FM 3-19.30 (FM 19-30) FM 3-20.15 (FM 17-15) FM 3-50 FM 3-50-1 FM 4-30.3 (FM 43-5) FM 6-22.5 (FM 22-9) FM 7-8 (FM 7-70) FM 7-10 FM 7-70 FM 8-10	FUNCTIONAL USER'S MANUAL FOR THE ARMY MAINTENANCE MANAGEMENT SYSTEM (TAMMS) 1 August 1994 CHEMICAL AND BIOLOGICAL CONTAMINATION AVOIDANCE 29 September 1994 NBC RECONNAISSANCE 19 November 1993 PHYSICAL SECURITY 8 January 2001 TANK PLATOON 1 November 2001 SMOKE OPERATIONS 4 December 1990 SMOKE UNIT OPERATIONS (to be published) MAINTENANCE OPERATIONS (to be published) MAINTENANCE OPERATIONS AND PROCEDURES 1 September 2000 COMBAT STRESS 23 June 2000 INFANTRY RIFLE PLATOON AND SQUAD 22 April 1992 THE INFANTRY RIFLE COMPANY 14 December 1990 Superceded by FM 7-8 HEALTH SERVICE SUPPORT IN A THEATER OF OPERATIONS 1 March 1991
DA PAM 738-750 Field Manuals FM 3-3 FM 3-19 FM 3-19.30 (FM 19-30) FM 3-20.15 (FM 17-15) FM 3-50 FM 3-50-1 FM 4-30.3 (FM 43-5) FM 6-22.5 (FM 22-9) FM 7-8 (FM 7-70) FM 7-10 FM 7-70 FM 8-10 FM 9-16	FUNCTIONAL USER'S MANUAL FOR THE ARMY MAINTENANCE MANAGEMENT SYSTEM (TAMMS) 1 August 1994 CHEMICAL AND BIOLOGICAL CONTAMINATION AVOIDANCE 29 September 1994 NBC RECONNAISSANCE 19 November 1993 PHYSICAL SECURITY 8 January 2001 TANK PLATOON 1 November 2001 SMOKE OPERATIONS 4 December 1990 SMOKE UNIT OPERATIONS (to be published) MAINTENANCE OPERATIONS (to be published) MAINTENANCE OPERATIONS AND PROCEDURES 1 September 2000 COMBAT STRESS 23 June 2000 INFANTRY RIFLE PLATOON AND SQUAD 22 April 1992 THE INFANTRY RIFLE COMPANY 14 December 1990 Superceded by FM 7-8 HEALTH SERVICE SUPPORT IN A THEATER OF OPERATIONS 1 March 1991 Superceded FM 21-16
DA PAM 738-750 Field Manuals FM 3-3 FM 3-19 FM 3-19.30 (FM 19-30) FM 3-20.15 (FM 17-15) FM 3-50 FM 3-50-1 FM 4-30.3 (FM 43-5) FM 6-22.5 (FM 22-9) FM 7-8 (FM 7-70) FM 7-10 FM 7-70 FM 8-10	FUNCTIONAL USER'S MANUAL FOR THE ARMY MAINTENANCE MANAGEMENT SYSTEM (TAMMS) 1 August 1994 CHEMICAL AND BIOLOGICAL CONTAMINATION AVOIDANCE 29 September 1994 NBC RECONNAISSANCE 19 November 1993 PHYSICAL SECURITY 8 January 2001 TANK PLATOON 1 November 2001 SMOKE OPERATIONS 4 December 1990 SMOKE UNIT OPERATIONS (to be published) MAINTENANCE OPERATIONS (to be published) MAINTENANCE OPERATIONS AND PROCEDURES 1 September 2000 COMBAT STRESS 23 June 2000 INFANTRY RIFLE PLATOON AND SQUAD 22 April 1992 THE INFANTRY RIFLE COMPANY 14 December 1990 Superceded by FM 7-8 HEALTH SERVICE SUPPORT IN A THEATER OF OPERATIONS 1 March 1991
DA PAM 738-750 Field Manuals FM 3-3 FM 3-19 FM 3-19.30 (FM 19-30) FM 3-20.15 (FM 17-15) FM 3-50 FM 3-50-1 FM 4-30.3 (FM 43-5) FM 6-22.5 (FM 22-9) FM 7-8 (FM 7-70) FM 7-10 FM 7-70 FM 8-10 FM 9-16	FUNCTIONAL USER'S MANUAL FOR THE ARMY MAINTENANCE MANAGEMENT SYSTEM (TAMMS) 1 August 1994 CHEMICAL AND BIOLOGICAL CONTAMINATION AVOIDANCE 29 September 1994 NBC RECONNAISSANCE 19 November 1993 PHYSICAL SECURITY 8 January 2001 TANK PLATOON 1 November 2001 SMOKE OPERATIONS 4 December 1990 SMOKE UNIT OPERATIONS (to be published) MAINTENANCE OPERATIONS (to be published) MAINTENANCE OPERATIONS AND PROCEDURES 1 September 2000 COMBAT STRESS 23 June 2000 INFANTRY RIFLE PLATOON AND SQUAD 22 April 1992 THE INFANTRY RIFLE COMPANY 14 December 1990 Superceded by FM 7-8 HEALTH SERVICE SUPPORT IN A THEATER OF OPERATIONS 1 March 1991 Superceded FM 21-16 RECOVERY AND BATTLEFIELD DAMAGE ASSESSMENT AND REPAIR 3 October 1995 HANDLING OF DECEASED PERSONNEL IN THEATERS OF
DA PAM 738-750 Field Manuals FM 3-3 FM 3-19 FM 3-19.30 (FM 19-30) FM 3-20.15 (FM 17-15) FM 3-50 FM 3-50-1 FM 4-30.3 (FM 43-5) FM 6-22.5 (FM 22-9) FM 7-8 (FM 7-70) FM 7-10 FM 7-70 FM 7-70 FM 8-10 FM 9-16 FM 9-43-2 (FM 20-22)	FUNCTIONAL USER'S MANUAL FOR THE ARMY MAINTENANCE MANAGEMENT SYSTEM (TAMMS) 1 August 1994 CHEMICAL AND BIOLOGICAL CONTAMINATION AVOIDANCE 29 September 1994 NBC RECONNAISSANCE 19 November 1993 PHYSICAL SECURITY 8 January 2001 TANK PLATOON 1 November 2001 SMOKE OPERATIONS 4 December 1990 SMOKE UNIT OPERATIONS (to be published) MAINTENANCE OPERATIONS (to be published) MAINTENANCE OPERATIONS AND PROCEDURES 1 September 2000 COMBAT STRESS 23 June 2000 INFANTRY RIFLE PLATOON AND SQUAD 22 April 1992 THE INFANTRY RIFLE COMPANY 14 December 1990 Superceded by FM 7-8 HEALTH SERVICE SUPPORT IN A THEATER OF OPERATIONS 1 March 1991 Superceded FM 21-16 RECOVERY AND BATTLEFIELD DAMAGE ASSESSMENT AND REPAIR 3 October 1995

FM 10-500-1	AIRDROP SUPPORT OPERATIONS IN A THEATER OF OPERATIONS 19 June 1991
FM 12-6 (FM 12-15)	PERSONNEL DOCTRINE 9 September 1994
FM 12-15	Superceded by FM 12-6
FM 17-15	Superceded by FM 3-20.15
FM 19-30	Superceded by FM 3-19.30
FM 20-22	Superceded by FM 9-43-2
FM 20-400	MILITARY ENVIRONMENTAL PROTECTION 1 January 1998
FM 21-16 (FM 9-16)	UNEXPLODED ORDNANCE PROCEDURES 30 August 1994
FM 21-20	PHYSICAL FITNESS TRAINING 30 September 1992
FM 22-9	Superceded FM 6-22.5
FM 25-100	TRAINING THE FORCE 15 November 1988
FM 25-101	BATTLE FOCUSED TRAINING 30 September 1990
FM 34-2	COLLECTION MANAGEMENT AND SYNCHRONIZATION PLANNING 8 March 1994
FM 34-10-3	TRAILBLAZER OPERATIONS 29 March 1990
FM 34-10-15	TROJAN AN/FSQ-144(V) 15 August 1989
FM 34-60 (FM 34-62)	COUNTERINTELLIGENCE 3 October 1995
FM 34-62	Superceded by FM 34-60
FM 43-5	Superceded by FM 4-30.3
FM 44-8	COMBINED ARMS FOR AIR DEFENSE 1 June 1999
FM 44-30	Superceded by FM 44-80
FM 44-80 (FM 44-30)	VISUAL AIRCRAFT RECOGNITION 30 September 1996
FM 55-1	TRANSPORTATION OPERATIONS 3 October 1995
FM 55-9	UNIT AIR MOVEMENT PLANNING 5 April 1993
FM 55-12	Superceded by DOD 4500.9-R, pt III
FM 55-30 (FM 55-312)	ARMY MOTOR TRANSPORT UNIT AND OPERATIONS
	27 June 1997
FM 55-50	ARMY WATER TRANSPORT OPERATIONS 30 September 1993
FM 55-60	ARMY TERMINAL OPERATIONS 15 April 1996
FM 55-312	Superceded by FM 55-30
FM 57-38	PATHFINDER OPERATIONS 9 April 1993
FM 63-2 (FM 63-2-2)	TACTICS, TECHNIQUES AND PROCEDURES FOR FIELD ARTILLERY SURVEY 23 September 1993
FM 63-2-2	Superceded by FM 63-2
FM 71-1	TANK AND MECHANIZED INFANTRY COMPANY TEAM
<b>FI</b> <i>I I G</i> <b>G</b>	26 January 1998
FM 100-23	PEACE OPERATIONS 30 December 1994
FM 100-27	U.S. ARMY/U.S. AIR FORCE JOINT AIRBORNE AND TACTICAL AIRLIFT OPERATIONS 31 January 1985 [Rescinded by DA PAM 25-30, July 2001]
FM 101-5	STAFF ORGANIZATION AND OPERATIONS 31 May 1997
FM 101-5-1	OPERATIONAL TERMS AND GRAPHICS 30 September 1997
Simulators, Simulations	
CSTAR	COMBAT SYNTHETIC TRAINING ASSESSMENT RANGE 1 August 1999

### Soldier Training Publications

STP 3-54B2-SM	SOLDIER'S MANUAL SKILL LEVEL 2 CHEMICAL OPERATIONS SPECIALIST MOS 54B 3 October 1995
STP 3-54B2-4-SM-TG-PROP	SOLDIER'S MANUAL SKILL LEVEL 2 CHEMICAL OPERATIONS SPECIALIST MOS 54B 1 September 1998
STP 21-24-SMCT	SOLDIER'S MANUAL OF COMMON TASKS (SMCT) SKILL LEVEL 2-4 1 October 1992
STP 21-II-MQS	MILITARY QUALIFICATION STANDARDS (MQS) II MANUAL OF COMMON TASKS FOR LIEUTENANTS AND CAPTAINS 31 January 1991 [Rescinded DA PAM 25-30, July 2001]
STP 34-97B14-SM-TG	SOLDIER'S MANUAL SKILL LEVELS 1/2/3/4 AND TRAINER'S GUIDE, MOS 97B, COUNTERINTELLIGENCE ASSISTANT/AGENT 3 December 1991
Technical Manuals	
TM 11-5810-256-OP-2	Superceded by TM 11-5810-256-10-2, 11 August 1988
TM 11-5810-256-OP-5	OPERATING PROCEDURES FOR COMMUNICATIONS SECURITY EQUIPMENT TSEC/KY-57 IN RETRANS 12 May 1983
Training Circulars	
TC 12-16	PAC NONCOMMISSIONED OFFICER'S GUIDE 27 June 1991 [Rescinded by DA PAM 25-30, July 2001]
TC 25-6	FORCE ON FORCE COLLECTIVE TRAINING USING THE TACTICAL ENGAGEMENT SIMULATION TRAINING SYSTEM
	3 October 1995
TC 25-20	A LEADER'S GUIDE TO AFTER ACTION REVIEWS
	30 September 1993
Training Support Packages	
TSP 051-E-0006	ENFORCE COMPANY COMPLIANCE WITH HOST-NATION, FEDERAL, STATE, AND LOCAL ENVIRONMENTAL LAWS AND REGULATIONS

TSP 154-R-6667	SUPERVISE THE IMPLEMENTATION OF THE RISK MANAGEMENT
	PROCESS AT COMPANY LEVEL 20 May 1998

### QUESTIONNAIRE

MTP NUMBER \_\_\_\_\_

DATE \_\_\_\_\_

MTP TITLE \_\_\_\_\_

Request your recommendations to improve this training publication. To make it easier to make recommendations, a standard questionnaire has been provided for your use. Please answer all questions frankly and mail to:

COMMANDER USAIC&FH ATTN: ATZS-FDR-TA FT HUACHUCA, AZ 85613-6000.

# THE FOLLOWING QUESTIONS PERTAIN TO YOU.

- 1. What is your position (Commander, XO, 1SG, element leader)?
- 2. How long have you served in this position ?
- 3. How long have you spent in this unit?
- 4. What is your component? (circle one)

A. AC B. RC

- 5. Where is your major command? (circle one)
  - A. FORSCOM B. USAREUR C. USARPAC D. Eighth USA
  - E. Other (specify)\_\_\_\_\_

# THE FOLLOWING QUESTIONS ARE ABOUT THE MTP IN GENERAL.

6. How do you feel this document has affected training in your unit when compared to other training products?

- A. Has made training worse.
- B. Has made training better.
- C. Has had no effect on training.
- D. Do not know or do not have an opinion.
- 7. How easy is the document to use, compared to other training products?
  - A. More difficult.
  - B. Easier.
  - C. About the same.
  - D. Do not know or do not have an opinion.
- 8. What part of the MTP document was least useful?
  - A. Chapter 1, Unit Training.
  - B. Chapter 2, Training Matrix.
  - C. Chapter 3, Mission Outline.
  - D. Chapter 4, Training Exercises.
  - E. Chapter 5, Training and Evaluation Outlines.
  - F. Chapter 6, External Evaluation.
  - G. Do not know or have no opinion.
- 9. What part of the MTP document was most useful?
  - A. Chapter 1, Unit Training.
  - B. Chapter 2, Training Matrix.
  - C. Chapter 3, Mission Outline.

- D. Chapter 4, Training Exercises.
- E. Chapter 5, Training and Evaluation Outlines.
- F. Chapter 6, External Evaluation.
- G. Do not know or have no opinion.
- 10. What chapter of the MTP was the most difficult to understand?
  - A. Chapter 1, Unit Training.
  - B. Chapter 2, Training Matrix.
  - C. Chapter 3, Mission Outline.
  - D. Chapter 4, Training Exercises.
  - E. Chapter 5, Training and Evaluation Outlines.
  - F. Chapter 6, External Evaluation.
  - G. Do not know or have no opinion.
- 11. What was the easiest part of the MTP to understand?
  - A. Chapter 1, Unit Training.
  - B. Chapter 2, Training Matrix.
  - C. Chapter 3, Mission Outline.
  - D. Chapter 4, Training Exercises.
  - E. Chapter 5, Training and Evaluation Outlines.
  - F. Chapter 6, External Evaluation.
  - G. Do not know or have no opinion.

## THE FOLLOWING QUESTIONS PERTAIN TO THE TRAINING EXERCISE

12. The exercises are designed to prepare the unit to accomplish its mission. In your opinion, how well did they fulfill their intended purpose?

- A. They did not prepare the unit at all.
- B. They helped, but provided only 20% or less of my unit's training requirements.
- C. They helped, but provided only 21% to 50% of my unit's training requirements.
- D. They helped, but provided only between 51% to 80% of my unit's training requirements.
- E. They provided 81% or more of my unit's training requirements.

13. Would you recommend that any STX or FTX be added or deleted from the MTP (specify FTX or STX)? \_\_\_\_\_

14. What was the greatest problem you experienced with the exercises?

- A. Too many pages.
- B. Hard to read and understand.
- C. Needs more illustrations.
- D. Needs more information on how to set up the exercises.
- E. Needs more information on leader training.
- F. Needs more information on how to conduct the exercises.
- G. Needs more information on support and resources.
- H. Needs more information on normally attached elements.
- I. Does not interface well with other training products, such as battle drills.
- J. Do not know or have no opinion.
- 15. How many STXs or FTXs have you trained or participated in personally?\_\_\_\_\_

## THE FOLLOWING QUESTIONS APPLY TO CHAPTERS 5 AND 6.

- 16. What changes would you make to Chapter 5, Training and Evaluation Outlines?
  - A. Leave it out altogether.
  - B. Clarify how to use this chapter with the training exercise.
  - C. Clarify how to use this chapter with external evaluation.
  - D. The performance measures are too detailed.
  - E. The performance measures are not detailed enough.
  - F. The performance measures do not adequately address those elements that are normally attached in wartime.
  - G. Do not change, chapter is fine.
  - H. Do not know or have no opinion.
- 17. What changes would you make to Chapter 6, External Evaluation?
  - A. Leave it out altogether.
  - B. Clarify how to use this chapter with the training exercise.
  - C. Clarify how to use this chapter with the external evaluation.
  - D. Do not change, chapter is fine.
  - E. Do not know or have no opinion.

# 18. Additional comments:

ARTEP 34-398-30-MTP 23 December2002

By Order of the Secretary of the Army:

ERIC K. SHINSEKI General, United States Army Chief of Staff

Official:

Joel B. Hula

JOEL B. HUDSON Administrative Assistant to the Secretary of the Army 0305406

DISTRIBUTION: *Active Army, Army National Guard, and U.S. Army Reserve:* Distribute in accordance with initial distribution number 121554 requirements for ARTEP 34-397-30-MTP.

PIN: 080656-000